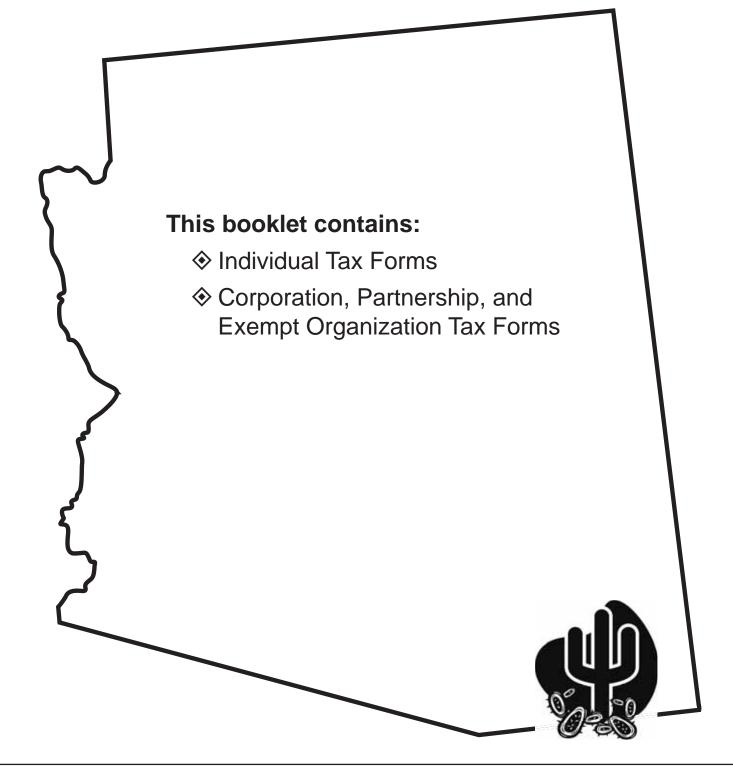
Arizona Booklet X VOLUME 1





CAUTION

The federal amounts that you use on your Arizona return may not be the same as the federal amounts from your federal tax return.

Each year the Arizona State Legislature considers if they will adopt changes made to the federal tax law during the prior year. These forms assume the Legislature will adopt all federal law changes made after January 1, 2012.

If you use the amounts from your 2012 federal tax return to complete your Arizona return and the Legislature does not adopt the 2012 federal changes, you may have to amend your return at a later date for any difference between Arizona and federal law. For more details, visit www.azdor.gov and click on the link for 2012 conformity.

QUICK AND EASY ACCESS TO TAX HELP AND FORMS

PERSONAL COMPUTER



You may use a personal computer and modem to get the forms and information you need. Here is a sample of what you will

find when you visit our web site at **www.azdor.gov**:

- Forms and Instructions
- Brochures
- Tax Rulings and Procedures
- Other General Tax Information

PHONE

Information by phone...



Individual and

Withholding Tax:

Hearing Impaired TDD User:

Phoenix (602) 542-4021 Toll-free from area codes 520 and 928.... (800) 397-0256

WALK-IN SERVICE

You may get forms and information at any of our offices.

We have offices at the following locations:

Phoenix 1600 West Monroe

Gilbert 275 East Germann Road Building 2, Suite 180

Tucson

400 West Congress

Did You Know? Tax software does all the hard work for you! The software: • Calculates Tax • Does the Math • Selects Forms and Schedules

- Makes Complex Returns Simple
- Checks for Errors Before You File
- E-Files the IRS and AZ Returns at the same time
- Gives Proof of E-Filing



Reasonable accommodations for any person with a disability can be made.



Notice

As a rule, the starting point for your Arizona return is your federal adjusted gross income. To take itemized deductions, you must start with the amount shown on the federal Schedule A. This is the case for 2012, except for changes Congress made to the federal tax code during 2012 and the following apply.

1. The changes affect how you figure your federal adjusted gross income.

AND/OR

2. The changes affect how you figure your itemized deductions.

When federal changes are made, Arizona legislature must adopt those changes if the Arizona starting points are to be kept the same. The legislature will address this issue when it is in session during 2013. We must publish these forms before this issue will be addressed by the legislature. When we went to print, Arizona had not yet adopted any federal tax law changes made after January 1, 2012.

What does this mean to you? It means that if any of the federal law changes made in 2012 apply to your 2012 return, you can opt to file your 2012 return using one of the following methods.

- 1. You can wait and file your 2012 return after this issue has been addressed.
 - To do this, you may need to ask for a filing extension. You must pay 90% of the tax due by the due date of the return before any extension.
- **2.** You can file your 2012 return assuming that the federal law changes will be adopted. The 2012 tax forms make this assumption.

If you opt for method 2, one of the following will apply.

- If Arizona adopts those changes, you do not have to do anything more.
- If Arizona does not adopt all those changes, you may need to amend your 2012 Arizona return. Your amended return will have to show the difference between the Arizona law and the federal law. If this happens, we will post more details on our Conformity to IRC webpage. To view this page go to http://www.azdor.gov and click on Legal Research on the left side, then click on Conformity to IRC. Generally, no penalties or interest will be assessed on these amended returns, if you follow the Department's instructions and pay any tax due when you file your original 2012 return and you file and pay the required amended return by the extended due date of your 2013 return.
- **3.** You can file your 2012 return assuming that we will not adopt the federal law changes. If you opt for this method, you will have to do the following.
 - You will have to research all of the federal changes made after January 1, 2012.
 - You will have to figure out if any of those changes apply to you.
 - You will have figure out how to make adjustments for those changes on your return.

If you opt for method 3, one of the following will apply.

- If Arizona does not adopt those changes, you do not have to do anything more.
- If Arizona adopts those changes, you may need to amend your 2012 Arizona return. Your amended
 return will have to show the difference between what you reported and what you should have
 reported. If this happens, we will post more details on our Conformity to IRC webpage. To view this
 page go to http://www.azdor.gov and click on Legal Research on the left side, then click on
 Conformity to IRC.

THIS PAGE INTENTIONALLY LEFT BLANK

VOLUME 1 CONTENTS

Individual Tax Forms

| 131 | Claim for Refund on Behalf of Deceased Taxpayer | 1 |
|-----------------------|---|-----|
| 140 Series Info | Items of Interest | 3 |
| 140 | Resident Personal Income Tax Return | 5 |
| 140 Schedule A | Itemized Deduction Adjustments | 31 |
| 140A | Resident Personal Income Tax Return (Short Form) | 33 |
| 140EZ | Resident Personal Income Tax Return (EZ Form) | 47 |
| 140PY | Part-Year Resident Personal Income Tax Return | 57 |
| 140PY Schedule A(PY) | Itemized Deductions for Part-Year Residents | 85 |
| 140PY Schedule A(PYN) | Itemized Deductions for Part-Year Residents With Nonresident Income | 89 |
| 140NR | Nonresident Personal Income Tax Return | 95 |
| 140NR Schedule A(NR) | Itemized Deductions for Nonresidents | 117 |
| 140ES | Individual Estimated Income Tax Payment (2013) | 119 |
| 140ET | Credit for Increased Excise Taxes | 123 |
| 140PTC | Property Tax Refund (Credit) Claim | 129 |
| 140X | Individual Amended Income Tax Return | 137 |
| 200 | Request for Innocent Spouse Relief and Separation of Liability and | |
| | Equitable Relief | 149 |
| 201 | Renter's Certificate of Property Taxes Paid | 159 |
| 202 | Personal Exemption Allocation Election | 161 |
| 204 | Application for Filing Extension (Individual) | 163 |
| 221 | Underpayment of Estimated Tax by Individuals | 165 |
| Tables | Tax Tables | 171 |
| /_ | | |

Disclosure (Power of Attorney) Form

| 285 | General Disclosure/Representation Authorization Form | 31 |
|-----|--|----|
|-----|--|----|

THIS PAGE INTENTIONALLY LEFT BLANK

VOLUME 1 CONTENTS

Corporation, Partnership, and Exempt Organization Tax Forms

| 51 | Combined or Consolidated Return Affiliation Schedule | . 185 |
|-----------------------|---|-------|
| 99/99T Info | Exempt Organization Information Sheet | 189 |
| 99 | Arizona Exempt Organization Annual Information Return | 191 |
| 99T | Arizona Exempt Organization Business Income Tax Return | . 199 |
| Corp. Info. | Corporate Income Tax Highlights | 209 |
| 120 | Arizona Corporation Income Tax Return | 211 |
| 120A | Arizona Corporation Income Tax Return (Short Form) | 231 |
| 120ES | Corporation Estimated Tax Payment (2013) | 245 |
| 120EXT | Application for Automatic Extension of Time to File Corporation, Partnership, | |
| | and Exempt Organization Returns | 247 |
| 120S | Arizona S Corporation Income Tax Return | 251 |
| 120S Schedule K-1(NR) | Nonresident Shareholder's Share of Income and Deductions | . 263 |
| 120W | Estimated Tax Worksheet for Corporations (2013) | 265 |
| 120X | Arizona Amended Corporation Income Tax Return | 271 |
| 122 | Authorization and Consent of Subsidiary Corporation to be Included in a | |
| | Consolidated Income Tax Return | 279 |
| 165 | Arizona Partnership Income Tax Return | 281 |
| 165 Schedule K-1 | Resident Partner's Share of Adjustment to Partnership Income | . 293 |
| 165 Schedule K-1(NR) | Arizona Nonresident and Out-of-State Partner's Share of Income and Deductions | . 295 |
| 220 | Underpayment of Estimated Tax by Corporations | 297 |
| Schedule ACA | Air Carrier Apportionment | 307 |

THIS PAGE INTENTIONALLY LEFT BLANK

VOLUME 2 CONTENTS

Tax Credit Forms

| 300 | Nonrefundable Corporate Tax Credits and Recapture | 309 |
|-------|---|---------|
| 301 | Nonrefundable Individual Tax Credits and Recapture | 315 |
| 304 | Enterprise Zone Credit | 321 |
| 305 | Environmental Technology Facility Credit | 331 |
| 306 | Military Reuse Zone Credit | 339 |
| 307 | Recycling Equipment Credit | 351 |
| 308 | Credit for Increased Research Activities | 353 |
| 308-I | Credit for Increased Research Activities - Individuals | 363 |
| 309 | Credit for Taxes Paid to Another State or Country | 373 |
| 310 | Credit for Solar Energy Devices | 385 |
| 312 | Agricultural Water Conservation System Credit | 389 |
| 315 | Pollution Control Credit | 393 |
| 318 | Credit for Taxes Paid for Coal Consumed in Generating Electrical Power | 397 |
| 319 | Credit for Solar Hot Water Heater Plumbing Stub Outs and | |
| | Electric Vehicle Recharge Outlets | 401 |
| 320 | Credit for Employment of TANF Recipients | 411 |
| 321 | Credit for Contributions to Charities That Provide Assistance to the Working Po | oor 419 |
| 322 | Credit for Contributions Made or Fees Paid to Public Schools | 423 |
| 323 | Credit for Contributions to Private School Tuition Organizations | 427 |
| 325 | Agricultural Pollution Control Equipment Credit | 433 |
| 331 | Credit for Donation of School Site | 437 |
| 332 | Credits for Healthy Forest Enterprises | 441 |
| 333 | Credit for Employing National Guard Members | 457 |
| 334 | Motion Picture Credits | 463 |
| 334-E | Transferee Notice of Transfer of Motion Picture Credits | 471 |
| 334-O | Transferor Notice of Transfer of Motion Picture Credits | 473 |
| 335 | Credit for Corporate Contributions to School Tuition Organizations | 475 |
| 336 | Credit for Solar Energy Devices - Commercial and Industrial Applications | 479 |
| 337 | Credit for Water Conservation System Plumbing Stub Outs | 487 |
| 338 | Credit for Investment in Qualified Small Businesses | 489 |
| 339 | Credit for Water Conservation Systems | 493 |
| 340 | Credit for Donations to the Military Family Relief Fund | 495 |
| 341 | Credit for Corporate Contributions to School Tuition Organizations for | |
| | Displaced Students or Students With Disabilities | 497 |

THIS PAGE INTENTIONALLY LEFT BLANK

VOLUME 2 CONTENTS

Tax Credit Forms (continued)

| 342 | Credit for Renewable Energy Industry | 501 |
|-----|---|-----|
| 343 | Renewable Energy Production Tax Credit | 505 |
| 344 | Solar Liquid Fuel Credit | 509 |
| 345 | Credit for New Employment | 513 |
| 346 | Additional Credit for Increased Research Activities for Basic Research Payments | 523 |
| 347 | Credit for Qualified Health Insurance Plans | 527 |
| 348 | Credit for Contributions to Certified School Tuition Organization - Individuals | 533 |

Fiduciary Tax Forms

| 141AZ | Arizona Fiduciary Income Tax Return | . 539 |
|------------------------|---|-------|
| 141AZ Schedule K-1 | Resident or Part-Year Resident Beneficiary's Share of Fiduciary Adjustment | . 555 |
| 141AZ Schedule K-1(NR) | Nonresident Beneficiary's Share of Income and Share of Fiduciary Adjustment | . 557 |
| 141AZ ES | Estate or Trust Estimated Income Tax Payment (2013) | 559 |
| 141AZ EXT | Application for Filing Extension (Fiduciary) | 561 |
| 210 | Notice of Assumption of Duties in a Fiduciary Capacity | . 563 |

Withholding Tax Forms

| A1-APR | Arizona Annual Payment Withholding Tax Return | . 565 |
|--------------|---|-------|
| A1-QRT | Arizona Quarterly Withholding Tax Return (2013) | . 571 |
| A1-WP | Payment of Arizona Income Tax Withheld (2013) | . 581 |
| A1-C | Arizona Charitable Withholding Statement (2013) | . 583 |
| A1-R | Arizona Withholding Reconciliation Return | . 587 |
| A1-E | Employer's Election to Not Withhold Arizona Taxes in December (2013) | . 591 |
| A-4 | Employee's Arizona Withholding Percentage Election and | |
| | Employee's Instructions (2013) | . 593 |
| Instructions | Employer's Instructions for Form A-4 | . 595 |
| A-4P | Annuitant's Request for Voluntary Arizona Income Tax Withholding (2013) | . 597 |
| A-4V | Voluntary Withholding Request for Arizona Resident | |
| | Employed Outside of Arizona (2013) | . 599 |
| WEC | Withholding Exemption Certificate (2013) | . 601 |
| WECI | Withholding Exemption Certificate, Native Americans (2013) | . 603 |
| WECM | Withholding Exemption Certificate for Military Spouses (2013) | . 605 |

THIS PAGE INTENTIONALLY LEFT BLANK

Claim for Refund on Behalf of Deceased Taxpayer Please print or type.

| \Box For tax year decedent was due a refund: <u>2,0,Y,Y</u> , 0 | OR □Other t | ax year en | | |] |
|---|--|---|---|--|--|
| ecedent's Name (last, first, middle initial) | | | 3 Decedent | t's Social Secu | rity No. |
| ame of Person Claiming Refund (last, first, middle initial) | | | 's Social Secu | urity or Federal | I.D. No. |
| ome Address of Person Claiming Refund - number and street, rural route | Apt. No. | REVENUE | ISE ONLY. DO | NOT MARK IN 1 | HIS AREA. |
| ty, Town or Post Office State Zip Code | | | | | |
| aimant's Relationship to Decedent | | 88 | | | |
| | box. | 81 | | 80 | |
| Court-appointed or certified personal representative. Attach a court certificate (issued after death) showing yo | ur appointmen | t. | | | |
| | | | | YES 10a 🔲 | NO □ |
| Has a personal representative been appointed for the estate | e of the decede | ent? | | 10b 🔲 | |
| | | | | 10c 🔲 | |
| | | | | 11 🔲 | |
| | | | | | |
| | are of Person Claiming Refund (last, first, middle initial) arme of Person Claiming Refund (last, first, middle initial) bree Address of Person Claiming Refund - number and street, rural route ty, Town or Post Office State Zip Code aimant's Relationship to Decedent Check the box that applies to you. Check only one Be sure to complete Part III below. Surviving spouse claiming a refund based on a joint retu Court-appointed or certified personal representative. Attach a court certificate (issued after death) showing yo Person other than 9a or 9b claiming refund for the deced See instructions and complete Part II below. tl: Complete Part II only if you checked box 9c in Part Did the decedent leave a will? Has a personal representative been appointed for the estate If you answered "No" on line 10b, will one be appointed? As the person claiming the refund for the decedent's estate, according to the laws of the state where the decedent was a If you answered "No" on line 11, a refund cannot be made u showing your appointment as personal representative or un | accedent's Name (last, first, middle initial) ame of Person Claiming Refund (last, first, middle initial) ame of Person Claiming Refund (last, first, middle initial) ame of Person Claiming Refund - number and street, rural route Apt. No. ty, Town or Post Office State Zip Code L aimant's Relationship to Decedent t: Check the box that applies to you. Check only one box. Be sure to complete Part III below. Court-appointed or certified personal representative. Attach a court certificate (issued after death) showing your appointmen Person other than 9a or 9b claiming refund for the decedent's estate. See instructions and complete Part II below. til: Complete Part II only if you checked box 9c in Part I above. Did the decedent leave a will? Has a personal representative been appointed for the estate of the deceded If you answered "No" on line 10b, will one be appointed? | are of Person Claiming Refund (last, first, middle initial) are of Person Claiming Refund (last, first, middle initial) are of Person Claiming Refund (last, first, middle initial) are of Person Claiming Refund (last, first, middle initial) are of Person Claiming Refund (last, first, middle initial) are of Person Claiming Refund - number and street, rural route Apt. No. REVENUE L Apt. No. REVENUE L Apt. No. REVENUE L Apt. No. Revenue L Revenue L | For tax year decedent was due a refund: 2.0.Y.Y. OR Other tax year ending: A.A. Secondart's Name (last, first, middle initial) | ame of Person Claiming Refund (last, first, middle initial) 5 Claimant's Social Security or Federal ome Address of Person Claiming Refund - number and street, rural route Apt. No. revenue USE ONLY. Do NOT MARK IN 1 ty, Town or Post Office State zip Code aimant's Relationship to Decedent aimant's Relationship to Decedent aimant's Relationship to Decedent BB et I: Check the box that applies to you. Check only one box. Be sure to complete Part III below. Surviving spouse claiming a refund based on a joint return. Court-appointed or certificat (issued after death) showing your appointment. Person other than 9a or 9b claiming refund for the decedent's estate. See instructions and complete Part II below. tII: Complete Part II only if you checked box 9c in Part I above. YES Did the decedent leave a will? 10a Has a personal representative been appointed for the estate of the decedent? 10b If you answered "No" on line 10b, will one be appointed? 10c If you answered "No" on line 10b, do not file this form. The personal representative must file for the refund. 11 As the person claiming the refund for the decedent's estate, will you yay out the refund according to the laws of the state where the decedent was a legal resident?< |

Part III

È

I request a refund of taxes overpaid by, or on behalf of, the decedent. Under penalties of perjury, I declare that the statements made on this form have been examined by me and to the best of my knowledge, they are true, correct and complete.

Signature of Person Claiming Refund

Date

Claim for Refund on **Behalf of Deceased Taxpayer**

For more information or help, call one of the numbers listed below.

| Phoenix | (602) 255-3381 (800) 352-4090 |
|--|----------------------------------|
| From area codes 520 and 928, toll-free | (800) 352-4090 |
| Hearing impaired TDD user | |
| Phoenix | (602) 542-4021 |
| From area codes 520 and 928, toll-free | (800) 397-0256 |

For tax rulings, tax procedures, tax forms and instructions, and other tax information, access our home page at www.azdor.gov.

Use of Form 131

Use Form 131 to claim a refund on behalf of a deceased taxpayer.

Who Must File

If you are claiming a refund on behalf of a deceased taxpayer, you must file Form 131. However, if the refund is issued in the name of the decedent, it may be cashed with the endorsement of the court appointed executor or the administrator of the estate.

Lines 1 through 8

Enter all of the information requested on lines 1 through 8.

Part I

Line 9a - Surviving Spouse

Check the box on line 9a if you are the surviving spouse who is claiming a refund on a joint income tax return you are filing with your deceased spouse. Attach the completed Form 131 to the front of your return when you file.

If you filed your return without Form 131 and you received a joint refund check that you cannot cash, you can return that check with Form 131 to us. We will issue a new check in your name. We will mail that new check to you.

If you are returning a previously issued check, send Form 131 along with the check issued in both your name and your deceased spouse's name to:

Arizona Department of Revenue PO Box 52138 Phoenix, AZ 85072-2138

Line 9b - Court Appointed or Certified **Personal Representative**

Check Box 9b only if you are the decedent's court-appointed personal representative claiming a refund for the decedent. You must attach a copy of the court certificate showing your appointment.

For purposes of this form, a personal representative is the executor or administrator of the decedent's estate as appointed or certified by the court. A copy of the decedent's will cannot be accepted as evidence that you are the personal representative.

Line 9c - Other

Check the box on line 9c if you are not the surviving spouse claiming a refund based on a joint return and there is no court appointed personal representative. You must also complete Part II. If you check the box on line 9c, you must have proof of death.

The proof of death is a copy of one of the following:

- The death certificate
- The formal notification from the appropriate government office (for example, Department of Defense) informing the next of kin of the decedent's death

Do not attach the proof of death to Form 131. Instead, keep it for your records and provide it if requested.

Example: Your father died on August 25. You are his sole survivor. Your father did not have a will and the court did not appoint a personal representative for his estate. Your father is entitled to a \$300 refund. To get the refund, you must complete and attach Form 131 to your father's final return. You should check the box on Form 131, line 9c, answer all the questions in Part II, and sign your name in Part III. You must also keep a copy of the death certificate or other proof of death for your records.

Part II

If you checked the box on line 9c, you must complete lines 10a through 11.

Part III

Make sure you sign and date Form 131 on Part III.

How to File Form 131

Attach Form 131 to the front of the income tax return that would have been filed if the decedent had lived.

Arizona Form 131

Items of Interest for 2012

2012 Standard Deduction Indexed for Inflation

For 2012, the standard deduction for a single taxpayer or a married taxpayer filing a separate return has increased from \$4,703 to \$4,833. The standard deduction for a head of household or a married couple filing a joint return has increased from \$9,406 to \$9,665.

Use Tax No Longer Reported on Income Tax Return

For 2012, taxpayers are no longer required to declare their non-business use tax liability on the individual income tax return. However, individuals are still required by law to report and pay any use tax for goods purchased from an out-of-state vendor that did not collect the use tax. For more information on how to report and pay a use tax liability, see the sheet, titled "*Have You Paid Your Use Tax – What's That?*" included in this booklet and on our website at www.azdor.gov.

Subtraction for Contributions to College Savings Plans

The subtraction from Arizona gross income for contributions to college savings plans was made permanent. The subtraction was to expire after tax year 2012.

Tax Treatment of Income or Loss from a Qualified Nonprofit Medical Marijuana Dispensaries

For taxpayers who are registered as an Arizona sole proprietorship with the Arizona Department of Health Services to operate in Arizona as a nonprofit medical marijuana dispensary, a subtraction is allowed for income from the dispensary that is included in the computation of the taxpayer's federal adjusted gross income. However, if the dispensary had a loss that is included in the computation of the federal adjusted gross income, the taxpayer must add back the amount of the loss.

The Citizens Clean Elections Fund Tax Reduction Repealed

The Clean Elections Tax Reduction was repealed effective August 2, 2012. The reduction allowed a taxpayer to designate \$5 (\$10 for married filing joint) of the tax to the Clean Elections Fund, and also reduce the tax amount by \$5 (\$10 for married filing joint).

Change Made to the Voluntary Refund Check-Off for the Aid to Education Fund

Beginning with 2012, a taxpayer may give some or the entire refund amount to the Aid to Education Fund. In prior years, a taxpayer was required to give 100% of the refund if making a gift.

Voluntary Refund Check-Off for Clean Elections Fund Repealed

A taxpayer can no longer make a voluntary gift to the Citizens Clean Elections Fund on the tax return.

Individual Amended Tax Return Now Year Specific

Beginning in 2012, a taxpayer is required to use the amended tax return, *AZ Form 140X*, for the specific year for which the taxpayer is amending.

Enterprise Zone Credit Repealed

The enterprise zone credit has been repealed effective June 30, 2011. Employment positions filled after June 30, 2011 do not qualify. Certain taxpayers may qualify to claim second and third year tax credits for 2012. Previously established credits may be carried forward for up to 5 consecutive taxable years. For more information, see Form 304.

Credit for Amount of Contributions to Private School Tuition Organization Indexed for Inflation

For 2012, the amount of the allowable credit for contributions to private school tuition organizations was adjusted for inflation purposes. The maximum credit for single taxpayers or heads of household increased from \$500 to \$503. For married taxpayers that file a joint return, the maximum credit amount increased from \$1,000 to \$1,006. For more information, see AZ Form 323.

New Credit for Qualified Health Insurance Plans

For taxable years beginning on or after January 1, 2012 through December 31, 2014, Arizona law provides a credit for employers who provide qualified health plans or contributions to health savings accounts (HSA) for its employees who are Arizona residents. For more information, see AZ Form 347.

New Credit for Contributions Made to Certified School Tuition Organizations

For tax years beginning on or after January 1, 2012, Arizona law provides a new individual income tax credit for voluntary cash contributions made to a certified school tuition organization. This new credit is in addition to the credit claimed on AZ Form 323. The maximum credit for single taxpayers or heads of households is \$500. For married taxpayers that file a joint return, the maximum credit is \$1,000. For more information, see AZ Form 348.

To claim a credit on AZ Form 348, the taxpayer **must** first claim the maximum credit allowed on AZ Form 323, Credit for Contributions to Private School Tuition Organizations.

New Additional Credit for Increased Research Activities for Basic Research Payments

A taxpayer that makes basic research payments to a university under the jurisdiction of the Arizona Board of Regents may qualify for this tax credit. The same basic research payment may be included on both Form 346 and Form 308-I (for individuals) as contract research expenses. For more information, see AZ Form 346.

Credit for Healthy Forest Enterprises Expanded and Extended

The credit for healthy forest enterprises has been extended through tax year 2024. The credit has been expanded to include training expenses for employees hired by the healthy forests enterprise. For more information, see AZ Form 332.

Credit for Contributions to Military Family Relief Fund

The income tax credit for contributions to the Military Family Relief Fund was extended for 6 years through tax year 2018. For more information, see AZ Form 340.

Credit for Contributions Made to the Citizens Clean Elections Fund Repealed

The credit for contributions made to the Citizens Clean Elections Fund was repealed effective August 2, 2012. For 2012, a taxpayer may claim a credit for the following:

- Donations made directly to the fund during 2012 but prior to August 2, 2012.
- A donation made to the fund on the taxpayer's 2011 income tax return filed prior to August 2, 2012.

THIS PAGE INTENTIONALLY LEFT BLANK

ARIZONA FORM

Resident Personal Income Tax Return



| | First Na | me and Middle Initial | | | Last Name | | Fotor | r Social Secur | ity No. |
|--------------------------|------------|---|-------------------|---------------------------|---|---------------------|------------------------|-----------------|-----------|
| 1 | | | | | | | Enter your | | |
| Spou | ise's Firs | t Name and Middle Initial | (if box 4 | or 6 checked) | Last Name | | SSN(s). | ouse's Social S | ecurity N |
| | ent Hom | e Address - number and st | reet, rura | I route Apt. No. | Daytime Phone (with a | rea code) | Home Phone | (with area cod | de) |
| 2 | | | 1- 1- | | | | 94 | | |
| City, ' | Town or | Post Office | State | Zip Code | | | | | |
| | | | | | | REVENU | E USE ONLY. DO | NOT MARK IN | THIS ARE |
| EXEMPTIONS FILING STATUS | 4 | Married filing joint return | | QUALIFYING CHILD O | R DEPENDENT | | | | |
| | 5 | Head of household► | | | | | | | |
| | | 1 | urn. <i>En</i> i | er spouse's name | and Social Security No. ab | ove. | | | |
| <u>-</u> | 7 | Single | ad De | not nut o obook m | and the second se | | | | |
| EXEMPTIONS | 8 | Enter the number claim Age 65 or over (you and | | | ark. | 88 | | | |
| PTIC | 9 | Blind (you and/or spouse | | | | | | | |
| ΣU | 10 | Dependents. From page | | – do not include sel | f or spouse. | | | | |
| ВЩ | 11 | Qualifying parents and g | | | | 81 | | 80 | |
| 12 | Federa | I adjusted gross income (fr | om your fe | ederal return) | | | | 12 | |
| 13 | Additio | ns to income (from page 2, l | ine B12) | | | | | 13 | |
| 14 | | | | | | | | 14 | |
| 5 <u>15</u> 16 | | | | | <i>tract</i> line 14 | | | 15 | |
| | | | | | s, pages 14 and 15 16 I | | | 16 | |
| 17 | | | | | loss than zero, onter zero | | | 17 18 | |
| 17 18 18 19 | | | | | less than zero, <i>enter zero</i> or Optional Tax Tables | | | 19 | |
| 20 | | | | | line 35 | | | 20 | |
| 21 | | | | | | | | 21 | |
| 22 | Family | income tax credit (from wor | ksheet on | page 16 of instruction | าs) | | | 22 | |
| 22 23 23 24 25 | Credits | from Arizona Form 301, F | art II, line | e 68, or <i>Forms</i> 310 | , <u>321,</u> 322, and 323 if Form | n 301 is not requ | uired | 23 | |
| 24 | | ype: Enter form number of e | | | 24 <u>1</u> 3 <u>1</u> <u>1</u> 3 <u>1</u> | | | | |
| 25 | | | | | August 2, 2012 (from worksh | | | 25 | |
| 26 27 | | | | | um of lines 22, 23 and 25 is mo | | | 26 | |
| ۲ ۲ | | | • | | | | | 27 | |
| 28 | | | | | | | | 28 29 | |
| 30 | | | • | , | page 19 of the instructions) | | | 30 | |
| 31 | | | | | page to et ale measure) | | | 31 | |
| 30 31 32 | | | | | mount 321[| | | 32 | |
| 33 | | | | | | | | 33 | |
| 33 | TAX D | JE: If line 26 is larger than lin | ie 33, <i>sub</i> | tract line 33 from line | 26 and <i>enter amount of tax du</i> | e. Skip lines 35, 3 | 6 and 37 | 34 | |
| 35 | | • | | | om line 33 and enter amount of | | | 35 | |
| 36 | | | | | | | | 36 | |
| 37 38 | | · · · | t line 36 fr | om line 35 | | | | 37 | |
| 38 · | | untary Gifts to: | 20 | 00 | | 20 | 00 | | |
| | | ducation | | 00 | Arizona Wildlife Domestic Violence Shelter | | 00 | - | |
| ; | | Pay Enough Fund | | 00 | National Guard Relief Fund | | 00 | - | |
| | | rs Helping Neighbors | | 00 | Special Olympics | | 00 | - | |
| | Veteran | s' Donations Fund | 46 | 00 | Political Gift | | 00 | C | |
| 48 | | | | | 182 Democratic 483 Gree | | | | |
| 49 50 | | | | | | | | 49 | |
| | | | | | er or Fisherman 503 Form | | | | |
| 51 | | • | | | | | | 51 | |
| 52 | Direct D | eposit of Refund: Check bo | 52A if y | our deposit will be ult | o <i>unt owed on line 53</i> imately placed in a foreign ac o | | | 52 | |
| | | | | | | _ | | | 1 |
| þ | 98 RO | | | | | | Checking or Savings | | |

| Your | Nam | e (as shown on page 1) | | | | | Your So | cial Security | NO. | | |
|------------|----------|---|------------------------------|--------------|-----------------|-------------------------|----------|---------------|-------------|------------|----------|
| PAF | RT | A: Dependents, Qualifying | Parents | and | Grandpa | rents - do i | not lis | t yoursel | f or spouse | 9 | |
| | | eting Part A, also complete Part C, line | | | - | | | | , | | |
| A1 | | t children and other dependents. If more | | | | arate sheet. | ſ | NO. OF MOI | NTHS LIVED | | |
| | | ST AND LAST NAME | | | RITY NO. | RELATIONS | HIP | | DME IN 2012 | | |
| | | | | | | | | | | | |
| | | | | | | | | | | | |
| | | | | | | | | | | | |
| A2 | En | ter total number of persons listed in A1 he | ere and on | the front | t of this form | . box 10: <i>also c</i> | complet | e Part C belo | w TOTAL | A2 | |
| A3 | | Enter the names of the dependents listed | | | | | | | | , | |
| | | | | | quality as ye | | on year | | | | |
| | h F | Enter dependents listed above who were | not claimer | | r fodoral roti | irn due to educ | nation o | radite: |] | | |
| | | | | i on you | ricaciarioa | | | | | | |
| A 4 | _ Lio | t qualifying parents and grandparents. If | moro spac | | dod attach | a sonarato sho | ot | |] | | |
| A4 | | | | | | | el. | | | | |
| | | u cannot list the same person here and al | | | | on who is a | Г | | | | |
| | | alifying parent or grandparent, see page 6 | | | | | | | NTHS LIVED | | |
| | FIR | ST AND LAST NAME | SOCIA | AL SECUI | RITY NO. | RELATIONS | HIP | IN YOUR HO | DME IN 2012 | | |
| | _ | | | | | | | | | . – | |
| | | ter total number of persons listed in A4 he | ere and on | the front | t of this form | , box 11 | | | IOTAL | A5 | |
| | | B: Additions to Income | | | | | | | | | |
| B6 | | n-Arizona municipal interest | | | | | | | | B6 | 00 |
| B7 | Or | dinary income portion of lump-sum distrib | utions excl | uded on | your federa | l return | | | | B7 | 00 |
| B 8 | Tot | al federal depreciation. Also see the instruc | ctions for line | e C22 | | | | | | B8 | 00 |
| B9 | Me | dical savings account (MSA) distributions | See page | 7 of the | instructions | | | | | B9 | 00 |
| B10 | I.R | .C. §179 expense in excess of allowable | amount. A | lso see th | ne instructions | for line C26 | | | | B10 | 00 |
| B11 | Oth | ner additions to income. See instructions an | nd attach you | ur own sc | hedule | | | | | B11 | 00 |
| <u>B12</u> | Tot | tal: Add lines B6 through B11. Enter here and | l on the from | t of this fo | orm, line 13 | | | | | B12 | 00 |
| PAF | RΤ | C: Subtractions From Incor | ne | | | | | | | | |
| C13 | Exe | emption: Age 65 or over. Multiply the number | r in box 8, pa | ge 1, by \$ | 2,100 | | C1 | 3 | 00 | | |
| C14 | | emption: Blind. <i>Multiply</i> the number in box 9, p | | | | | | 4 | 00 | | |
| C15 | | emption: Dependents. <i>Multiply</i> the number in | | | | | | 5 | 00 | | |
| C16 | | emption: Qualifying parents and grandpare | | - | | | | | | | |
| | | 11, page 1, by \$10,000 | | | | | C1 | 6 | 00 | | |
| C17 | | al exemptions: <i>Add</i> lines C13 through C | | | | | | | | | |
| • · · | | come, skip lines C18 through C30 and | - | | | | | l line 14 | | C17 | 00 |
| C18 | | erest on U.S. obligations such as U.S. sa | | | | | - | | | C18 | 00 |
| | | clusion for federal, Arizona state or local | - | | | | | | | C19 | 00 |
| | | zona state lottery winnings included as in | | | | | . , | | | C20 | 00 |
| C21 | | S. Social Security or Railroad Retirement | | | | | | | | C20 | 00 |
| | | calculated Arizona depreciation | | | | | | | , | | 00 |
| C22 | | rtain wages of American Indians | | | | | | | | C22 | 00 |
| C23 | | • | | | | | | | | C23 | |
| C24 | | ome tax refund from other states. See ins | | | | | | | | C24 | 00 |
| C25 | | posits and employer contributions into MS | - | - | | | | | | C25 | 00 |
| C26 | | justment for I.R.C. §179 expense not allo | | | | | | | | C26 | 00 |
| C27 | | y received for active service as a membe | | | - | | | | | C27 | 00 |
| C28 | Ne | t operating loss adjustment. See instructio | ns before yo | u enter a | ny amount he | re | | | | C28 | 00 |
| C29 | | ner subtractions from income. See instruct | | | | | | | | C29 | 00 |
| | | tal: Add lines C17 through C29. Enter h | | | | | | | | C30 | 00 |
| Par | t D | : Last Name(s) Used in Price | or Years | – if diffe | erent from n | ame(s) used in | current | t year | | | |
| D31 | | | | | | | | | | | |
| IRE | | I have read this return and any attachme true, correct and complete. Declaration | | | | | | | | | |
| SIGN HERE | → | YOUR SIGNATURE | | | D | ATE | | CCUPATION | 1 | | |
| 0 | → | | | | | | | | | | |
| | - | SPOUSE'S SIGNATURE | | | D | ATE | s | POUSE'S O | CCUPATION | | |
| SE | | | | | | | | | | | |
| PLEASE | | PAID PREPARER'S SIGNATURE | | DATE | F | RM'S NAME (PR | REPARE | R'S IF SELF | EMPLOYED) | | |
| Ľ | | | | | | | | | (|) | |
| | | PAID PREPARER'S TIN PAID PREPARE | | SS | | | | | PAID PRE | PARER'S PI | HONE NO. |

| PAI | D PREPARER'S TIN | PAID | PREPARER'S | ADDRES |
|-------------------------|------------------|------|------------|--------|

If you are sending a payment with this return, mail to Arizona Department of Revenue, PO Box 52016, Phoenix, AZ, 85072-2016. If you are expecting a refund or owe no tax, or owe tax but are not sending a payment, mail to Arizona Department of Revenue, PO Box 52138, Phoenix, AZ, 85072-2138.

e-file Leave the Paper Behind - e-file!

- Quick Refunds
- Accurate
- Proof of Acceptance
- Free **

No more paper, math errors, or mailing delays if you e-file!

Get a refund in as little as 7 to 10 days with direct deposit.

e-file today, pay by April 15, 2013, to avoid penalties and interest.

e-file through an authorized IRS/DOR *e-file* provider or by using your personal computer and the Internet. Visit our web site at www.azdor.gov for a listing of approved *e-file* providers and on-line filing sources.

** For free *e-file* requirements, check out our web site at www.azdor.gov.

Who Must Use Form 140?

You (and your spouse, if married filing a joint return) may file Form 140 only if you are full year residents of Arizona.

You must use Form 140 rather than Form 140A or Form 140EZ to file for 2012 if any of the following apply to you.

- Your Arizona taxable income is \$50,000 or more, regardless of filing status.
- You are making adjustments to income.
- You itemize deductions.
- You claim tax credits other than the family income tax credit, the credit for increased excise taxes, the property tax credit, or the Clean Elections Fund tax credit for donations made prior to August 2, 2012.
- You are claiming estimated payments.

Do You Have to File?

| Arizona Filing Requirements These rules apply to all Arizona taxpayers. | | | |
|--|---------------------|---------------------|--|
| You must file if | and your Arizona | or your gross | |
| you are: | adjusted gross | income is at least: | |
| | income is at least: | | |
| Single | \$ 5,500 | \$15,000 | |
| Married filing | \$11,000 | \$15,000 | |
| joint | | | |
| Married filing | \$ 5,500 | \$15,000 | |
| separate | | | |
| Head of | \$ 5,500 | \$15,000 | |
| household | | | |

If you are an Arizona resident, you must report income from **all** sources. This includes out-of-state income.

To see if you have to file, figure your gross income the same as you would figure your gross income for federal income tax purposes. Then, you should exclude income Arizona law does not tax.

Income Arizona law does not tax includes:

- Interest from U.S. Government obligations
- Social security retirement benefits received under Title II of the Social Security Act
- Benefits received under the Railroad Retirement Act
- Active duty military pay
- Pay received for active service as a reservist or a National Guard member

You can find your Arizona adjusted gross income on line 15 of Arizona Form 140.

NOTE: Even if you are not required to file, you must still file a return to get a refund of any Arizona income tax withheld.

Do You Have to File if You Are an American Indian?

You must file if you meet the Arizona filing requirements unless **all** the following apply to you.

- You are an enrolled member of an Indian tribe.
- You live on the reservation established for that tribe.
- You earned all of your income on that reservation.

The department has issued a ruling on the Arizona tax treatment of American Indians. This ruling is ITR 96-4. To see this ruling, visit our web site at www.azdor.gov and click on legal research and then click on rulings.

Do You Have to File if You Are the Spouse of an American Indian and You Are Not an Enrolled Indian?

You must file if you meet the Arizona filing requirements. The department has issued a ruling on the tax treatment of spouses of American Indians. This ruling is ITR 96-4. To see this ruling, visit our web site at www.azdor.gov and click on Legal Research and then click on Rulings.

Do You Have to File if You Are in the Military?

You must file if you meet the Arizona filing requirements unless **all** the following apply to you.

- You are an active duty member of the United States armed forces.
- Your only income for the taxable year is pay received for active duty military service.
- There was no Arizona tax withheld from your active duty military pay.

If Arizona tax was withheld from your active duty military pay, you must file an Arizona income tax return to claim any refund you may be due from that withholding.

You must also file an Arizona income tax return if you have any other income besides pay received for active duty military service.

If you are an Arizona resident and you have to file an Arizona return, you should file using Form 140. If you were an Arizona resident when you entered the service, you remain an Arizona resident, no matter where stationed, until you establish a new domicile. As an Arizona resident, you must report all of your income to Arizona, no matter where stationed. You must include your military pay, but using Form 140, you may subtract all pay received for active duty military service; to the extent it is included in your federal adjusted gross income.


If you are not an Arizona resident, but stationed in Arizona, the following applies to you.

- You are not subject to Arizona income tax on your military pay.
- You must report any other income you earn in Arizona. Use Form 140NR, *Nonresident Personal Income Tax Return*, to report this income.

To find out more, see our brochure, Pub 704, *Taxpayers in the Military*. To see this brochure, visit our web site at www.azdor.gov and click on Publications.

If You Included Your Child's Unearned Income on Your Federal Return, Does Your Child Have to File an Arizona Return?

No. In this case, the child should not file an Arizona return. The parent must include that same income in his or her Arizona taxable income.



Residency Status

If you are not sure if you are an Arizona resident for state income tax purposes, we may be able to help. The department has issued a procedure on determining residency status. This procedure is ITP 92-1. To see this procedure, visit our web site at www.azdor.gov and click on Legal Research and then click on Procedures.

Residents

You are a resident of Arizona if your domicile is in Arizona. Domicile is the place where you have your permanent home. It is where you intend to return if you are living or working temporarily in another state or country. If you leave Arizona for a temporary period, you are still an Arizona resident while gone. A resident is subject to tax on all income no matter where the resident earns the income.

Part-Year Residents

If you are a part-year resident, you must file Form 140PY, *Part-Year Resident Personal Income Tax Return*.

You are a part-year resident if you did **either** of the following during 2012.

- You moved into Arizona with the intent of becoming a resident.
- You moved out of Arizona with the intent of giving up your Arizona residency.

Nonresidents

If you are a nonresident, you must file Form 140NR, Nonresident Personal Income Tax Return.

What if a Taxpayer Died?

If a taxpayer died before filing a return for 2012, the taxpayer's spouse or personal representative may have to file and sign a return for that taxpayer. A personal representative can be an executor, administrator, or anyone who is in charge of the deceased taxpayer's property.

If the deceased taxpayer did not have to file a return but had tax withheld, a return must be filed to get a refund.

The person who files the return should use the form the taxpayer would have used. If the department mailed the taxpayer a booklet, do not use the label. The person who files the return should print the word "deceased" after the decedent's name in the address section of the form. Also enter the date of death after the decedent's name.

If your spouse died in 2012 and you did not remarry in 2012, or if your spouse died in 2013 before filing a return for 2012, you may file a joint return. If your spouse died in 2012, the joint return should show your spouse's 2012 income before death and your income for all of 2012. If your spouse died in 2013, before filing the 2012 return, the joint return should show all of your income and all of your spouse's income for 2012. Print "Filing as surviving spouse" in the area where you sign the return. If someone else is the personal representative, he or she must also sign the return.

Are Any Other Returns Required?

You may also have to file a fiduciary income tax return (Form 141AZ). For details about filing a fiduciary income tax return, call the department at (602) 255-3381.

Claiming a Refund for a Deceased Taxpayer

If you are claiming a refund for a deceased taxpayer, you **must** complete Form 131, *Claim for Refund on Behalf of Deceased Taxpayer.* Attach the completed Form 131 to the **front** of the return.

What are the Filing Dates and Penalties?

When Should You File?

Your 2012 calendar year tax return is due no later than midnight, April 15, 2013. File your return as soon as you can after January 1, but no later than April 15, 2013. If you are a fiscal year filer, your return is due on the 15th day of the fourth month following the close of your fiscal tax year.

What if You Cannot File on Time?

You may request an extension if you know you will not be able to file on time.

NOTE: An extension does not extend the time to pay your income tax. For details, see the instructions for Arizona Form 204.

To get a filing extension, you can either:

- 1. Apply for a state extension (Form 204). To apply for a state extension, file Arizona Form 204 by April 15. See Form 204 for details. You do not have to attach a copy of the extension to your return when you file, but make sure that you check box **82F** on page 1 of the return. If you must make a payment, use Arizona Form 204, or visit www.aztaxes.gov to make an electronic payment.
- 2. Use your federal extension (federal Form 4868). File your Arizona return by the same due date. You do not have to attach a copy of your federal extension to your return, but make sure that you check box **82F** on page 1 of the return.

When Should You File if You Are a Nonresident Alien?

The due date for your Arizona return is not the same as the due date for your federal return. Your Arizona return is due by April 15 even though your federal return is due on June 15. If you want to file your Arizona return after April 15, you must ask for a filing extension. You must file this request by April 15. Arizona will allow up to a 6-month extension.

This will allow you to file your return by October 15, 2013. See Form 204 for extension filing details.

If you have a federal 6-month extension, you can file your Arizona return under that extension. If you file using your federal extension, Arizona will also allow you an extra 6 months. Because we will allow only 6 months, the due date for your Arizona return is not the same as the due date for your federal return. In this case, your Arizona return will be due by October 15 even though your federal return will not be due until December 15. If you file your 2012 Arizona calendar year return after October 15, 2013, your return will be late.

If you are a fiscal year filer, your return is due on the 15th day of the fourth month following the close of your fiscal year.

What if You File or Pay Late?

If you file or pay late, we will charge you interest and penalties on the amount you owe. If the U.S. Post Office postmarks your 2012 calendar year return by April 15, 2013, your return will not be late. You may also use certain private delivery services designated by the Internal Revenue Service (IRS) to meet the "timely mailing as timely filed" rule.

Late Filing Penalty

If you file late, we will charge you a late filing penalty. This penalty is $4\frac{1}{2}$ % (.045) of the tax required to be shown on the return for each month or fraction of a month the return is late. This penalty cannot exceed 25% (.25) of the tax found to be remaining due.

Late Payment Penalty

If you pay your tax late, we will charge you a late payment penalty. This penalty is $\frac{1}{2}$ of 1% (.005) of the amount shown as tax for each month or fraction of a month for which the failure continues. We charge this penalty from the original due date of the return until the date you pay the tax. This penalty cannot exceed a total of 10% (.10) of the unpaid tax.

Extension Underpayment Penalty

If you file your return under an extension, you must pay 90% (.90) of the tax shown on your return by the return's original due date. If you do not pay this amount, we will charge you a penalty. This penalty is $\frac{1}{2}$ of 1% (.005) of the tax not paid for each 30 day period or fraction of a 30 day period. We charge this penalty from the original due date of the return until the date you pay the tax. This penalty cannot exceed 25% (.25) of the unpaid tax. If we charge you the extension underpayment penalty, we will not charge you the late payment penalty under Arizona Revised Statutes (A.R.S.) § 42-1125(D).

NOTE: If you are subject to two or more of the above penalties, the total cannot exceed 25% of the unpaid tax.

Interest

We charge interest on any tax not paid by the due date. We will charge you interest even if you have an extension. If you have an extension, we will charge you interest from the original due date until the date you pay the tax. The Arizona interest rate is the same as the federal rate.

When Should You Amend a Return?

If you need to make changes to your return once you have filed, you should file Form 140X, *Individual Amended Income Tax Return*. You should file your amended return after your original return has processed. **Do not** file a new return for the year you are correcting. Generally, you have four years to amend a return to claim a refund. If you amend your federal return for any year, you must also file an Arizona Form 140X for that year. You must file the Form 140X within 90 days of the final determination of the IRS.

If the IRS makes a change to your federal taxable income for any year, you must report that change to Arizona. You may use one of the following two options to report this change.

Option 1

You may file a Form 140X for that year. If you choose this option, you must amend your Arizona return within 90 days of the final determination of the IRS. Attach a complete copy of the federal notice to your Form 140X.

Option 2

You may file a copy of the final federal notice with the department within 90 days of the final determination of the IRS. If you choose this option, you must include a statement in which you must:

1. Request that the department recompute your tax; and

2. Indicate if you agree or disagree with the federal notice.

If you do not agree with the federal notice, you must also include any documents that show why you do not agree.

If you choose option 2, mail the federal notice and any other documents to

Arizona Department of Revenue Individual Income Audit 1600 W. Monroe

Phoenix, AZ 85007-2650

Do You Need to Make Estimated Payments in 2013?

| You must make Arizona estimated income tax payments during 2013 if: | | | |
|---|------------------|------------------|--|
| Your filing status | AND | AND | |
| is: | Your Arizona | Your Arizona | |
| | gross income for | gross income for | |
| | 2012 was greater | 2013 is greater | |
| | than: | than: | |
| Married Filing | \$150,000 | \$150,000 | |
| Joint | | | |
| Single | \$75,000 | \$75,000 | |
| Head of | \$75,000 | \$75,000 | |
| Household | | | |
| Married Filing | \$75,000 | \$75,000 | |
| Separate | | | |

If you met the income threshold for 2012, you must make estimated payments during 2013 unless you are sure you will not meet the threshold for 2013.

As a full year resident, your Arizona gross income is your federal adjusted gross income. This amount is on line 12 of the 2012 Form 140.

See the worksheet for Arizona Form 140ES to figure how much your payments should be.

What if You Make Your Estimated Payments Late?

We will charge you a penalty if you fail to make any required payments. We will charge you a penalty if you make any of your required payments late.

For details, see Arizona Form 221.

Can You Make Estimated Payments Even if You Do Not Have To?


If you do not have to make Arizona estimated income tax payments, you may still choose to make them.

For details, see Arizona Form 140ES.

Line-by-Line Instructions

Tips for Preparing Your Return

- Make sure that you write your social security number (SSN) on your return.
- Complete your return using black ink.
- You **must** round dollar amounts to the nearest whole dollar. If 50 cents or more, round up to the next dollar. If less than 50 cents, round down. Do not enter cents.
- When asked to provide your own schedule, attach a separate sheet with your name and SSN at the top. Attach your own schedules to your return. Attach these schedules behind page 2 of your return and behind your Schedules A, if itemizing.
- You must complete your federal return before you can start your Arizona return.
- Make sure you include your home telephone number. If your daytime number is not the same as your home number, make sure you include a daytime telephone number.
- If filing a fiscal year return, fill in the period covered in the space provided at the top of the form.



Lines 1. 2. and 3 -

NOTE: *Make sure that you write your SSN on the appropriate line.*

If your booklet has a peel-off label, use that label if all the information is correct. **If any of the information on the label is incorrect, do not use the label.** Attach the label after you finish your return. If you do not have a peel-off label, print or type your name, address, and SSN in the space provided.

If you are filing a joint return, enter your SSNs in the same order as your names. *If your name appears first on the return, make sure your SSN is the first number listed.*

If you are married filing separately, enter your name and SSN on the first line 1. Then enter your spouse's name and SSN on second line 1.

If you are a nonresident of the United States or a resident alien who does not have an SSN use the individual taxpayer identification number (ITIN) the IRS issued to you.

For a deceased taxpayer, see page 2 of these instructions.

Use your current home address. The department will send your refund to or correspond with you at that address.

NOTE: Make sure your SSN is correct. If you are filing a joint return, also make sure you list your SSNs in the same order every year.

Make sure that you enter your SSN on your return. Make sure that all SSNs are clear and correct. You may be subject to a penalty if you fail to include your SSN. It will take longer to process your return if SSNs are missing, incorrect, or unclear.

ID Numbers for Paid Preparers

If you pay someone else to prepare your return, that person must also include an ID number where requested.

A paid preparer may use any of the following.

- his or her SSN
- the EIN for the business

A paid preparer who fails to include the proper number may also be subject to a penalty.

Determining Your Filing Status

The filing status that you use on your Arizona return may be different from that used on your federal return.

Use this section to determine your filing status. Check the correct box (4 through 7) on the front of Form 140.

Line 4 Box - Married Filing Joint Return

If you are married and filing a joint return, check box 4.

You may file a joint return if you were married as of December 31, 2012. It does not matter whether or not you were living with your spouse. You may file a joint return, even if you and your spouse filed separate federal returns.

You may file a joint return if your spouse died during 2012 and you did not remarry in 2012. See page 2 of these instructions for details.

The Arizona Form 140 is for full year residents only. You may not file a joint Arizona income tax return on Form 140 if any of the following apply.

- 1. Your spouse is a nonresident alien (citizen of and living in another country).
- 2. Your spouse is a resident of another state.
- 3. Your spouse is a part-year Arizona resident.

If filing a joint return with your nonresident spouse, you must file a joint return using Form 140NR. See Form 140NR instructions.

If filing a joint return with your part-year resident spouse, you must file a joint return using Form 140PY. See Form 140PY instructions.

The department has issued a ruling on filing a joint tax return with your part-year resident or nonresident spouse. This ruling is ITR 95-2. To see this ruling, visit our web site at www.azdor.gov and click on Legal Research and then click on Rulings.

Line 5 (Box) - Head of Household Return

If you are filing as a head of household, check box 5. You may file as head of household on your Arizona return, only if one of the following applies.

- You qualify to file as head of household on your federal return.
- You qualify to file as a qualifying widow or widower on your federal return.

Line 6 (Box) - Married Filing Separate Return

If you are filing a separate return, check box 6 and enter your spouse's name and SSN on the second line 1.

If you were married as of December 31, 2012, you may choose to file a separate return. You may file a separate return, even if you and your spouse filed a joint federal return.

Arizona is a community property state. If you file a separate return, you must figure how much income to report using community property laws. Under these laws, a separate return must reflect one-half of the community income from all sources plus any separate income.

When you file separate returns, you must account for community deductions and credits on the same basis as community income. Both you and your spouse must either itemize or not itemize. If one of you itemizes, you both must itemize. If one of you takes a standard deduction, you both must take a standard deduction. One of you may not claim a standard deduction while the other itemizes.

If you and your spouse support a dependent child from community income, either you or your spouse may claim the dependent. Both of you cannot claim the same dependent on both returns.

The department has issued tax rulings on filing a separate return. These rulings are ITR 93-18 and ITR 93-19. To see these rulings, visit our web site at www.azdor.gov and click on Legal Research and then click on Rulings.

NOTE: In some cases you may treat community income as separate income. The department has issued a ruling, ITR 93-22, on when you may treat community income as separate income. To see this ruling, visit our web site at www.azdor.gov and click on Legal Research and then click on Rulings.

If one spouse is a resident and the other spouse is not, other special rules may apply when filing a separate return. The department has issued a ruling on how to report income in this case. This ruling is ITR 93-20. To see this ruling, visit our web site at www.azdor.gov.

Line 7 (Box) - Single Return

If you are filing as single, check box 7.

Use this filing status if you were single on December 31, 2012. You are single if any of the following apply to you.

- You have never been married.
- You are legally separated under a decree of divorce or of separate maintenance.
- You were widowed before January 1, 2012, and you did not remarry in 2012, and you do not qualify to file as a qualifying widow or widower with dependent children on your federal return.

Exemptions

Write the number of exemptions you are claiming in boxes 8, 9, 10, and 11. **Do not put a checkmark**. You may lose the exemption if you put a checkmark in these boxes. You may lose the dependent exemption if you do not complete Part A, lines A1 through A3 on page 2. You may lose the exemption for qualifying parents or grandparents if you do not complete Part A, lines A4 and A5, on page 2.

Line 8 (Box) - Age 65 or Over

Write "1" in box 8 if you or your spouse were 65 or older in 2012. Write "2" in box 8 if both you and your spouse were 65 or older in 2012.

Line 9 (Box) - Blind

Write "1" in box 9 if you or your spouse is totally or partially blind. Write "2" in box 9 if both you and your spouse are totally or partially blind.

If you or your spouse were partially blind as of December 31, 2012, you must get a statement certified by your eye doctor or registered optometrist that:

- 1. You cannot see better than 20/200 in your better eye with glasses or contact lenses; or
- 2. Your field of vision is 20 degrees or less.

If your eye condition is not likely to improve beyond the conditions listed above, you can get a statement certified by your eye doctor or registered optometrist to that effect instead. You must keep the statement for your records.

For PEACE OF MIND...E-FILE Ask your tax professional for e-file or Do-it-yourself using the Internet www.azdor.gov

Line 10 (Box) - Dependents

You must complete Part A, lines A1 through A3b, on page 2 of your return before you can total your dependent exemptions. You may claim only the following as a dependent.

• A person that qualifies as your dependent on your federal return.

NOTE: If you do not claim a dependent exemption for a student on your federal return in order to allow the student to claim a federal education credit on the student's federal return, you may still claim the exemption on your Arizona return. For more information, see Arizona Individual Income Tax Ruling ITR 05-2.

• A person who is age 65 or over (related to you or not) that does not qualify as your dependent on your federal return, but one of the following applies.

- 1. In 2012, you paid more than one-fourth of the cost of keeping this person in an Arizona nursing care institution, an Arizona residential care institution, or an Arizona assisted living facility. Your cost must be more than \$800.
- 2. In 2012, you paid more than \$800 for either Arizona home health care or other medical costs for the person.
- A stillborn child if the following apply.
- 1. The stillbirth occurred during 2012.
- 2. You received a certificate of birth resulting in stillbirth from the Arizona Department of Health Services.
- 3. The child would have otherwise been a member of your household.

Completing Line(s) A1

NOTE: If a person who qualifies as your dependent is also a qualifying parent or grandparent, you may claim that person as a dependent on line A2, **or** you may claim that person as a qualifying parent or grandparent on line A5. You may **not** claim that same person on both line A2 and line A5. Do not list the same person on line A1 that you listed on line A4.

Enter the following on line(s) A1.

- 1. The dependent's name. If you are claiming an exemption for a stillborn child and the child was not named, enter "stillborn child" in place of a name.
- 2. The dependent's SSN. If you are claiming an exemption for a stillborn child enter the certificate number from the certificate of birth resulting in stillbirth.
- 3. The dependent's relationship to you.
- 4. The number of months the dependent lived in your home during 2012. If you are claiming an exemption for a stillborn child, enter the date of birth resulting in the stillbirth.

You may lose the exemption if you do not furnish this information.

Line A2 - Total Dependents

Enter the total number of persons listed on line(s) A1. Enter the same number on the front of the return in box 10.

Lines A3a and A3b - Persons You Did Not Take as Dependents on Your Federal Return

On line A3a, enter the following.

- 1. The names of any dependents age 65 or over listed on line(s) A1 that you cannot take as a dependent on your federal return.
- 2. The name of any stillborn child listed on line(s) A1, if the stillborn child was named. If the stillborn child was not named, enter "stillborn child" on line A3a. Also enter the date of birth resulting in the stillbirth.

On line A3b, enter the name of any student listed on line(s) A1 that you did not claim as an exemption on your federal return in order to allow that student to claim a federal education credit on the student's federal return.

Line 11 Box - Qualifying Parents and Grandparents

A qualifying parent or grandparent may be any one of the following.

- Your parent or your grandparent. This can be your grandparent, great grandparent, great grandparent, etc.
- If married filing a joint return, your spouse's parent or your spouse's grandparent.

You may claim this exemption if all of the following apply.

- 1. The parent or grandparent lived in your principal residence for the entire taxable year.
- 2. You paid more than one-half of the support and maintenance costs of the parent or grandparent during the taxable year.
- 3. The parent or grandparent was 65 years old or older during 2012.
- 4. The parent or grandparent required assistance with activities of daily living, like getting in and out of bed or chairs, walking around, going outdoors, using the toilet, bathing, shaving, brushing teeth, combing hair, dressing, medicating or feeding.

You must complete Part A, lines A4 and A5, on page 2 of your return before you can total your exemptions for qualifying parents and grandparents.

NOTE: If a person who is a qualifying parent or grandparent also qualifies as your dependent, you may claim that person as a dependent on line A2, or you may claim that person as a qualifying parent or grandparent on line A5. You may not claim that same person on both line A2 and line A5. Do not list the same person on line A4 that you listed on line A1.

Completing Line(s) A4

Enter the following on line(s) A4.

- 1. The name of the qualifying parent or grandparent.
- 2. The SSN of the qualifying parent or grandparent.
- 3. The qualifying parent's or grandparent's relationship to you, or your spouse if filing a joint return.
- 4. The number of months the qualifying parent or grandparent lived in your home during 2012.

You may lose the exemption if you do not furnish this information.

Line A5 - Total Qualifying Parents or Grandparents

Enter the total number of persons listed on line(s) A4. Enter the same number on the front of the return in box 11.

Additions to Income

Line B6 - Non-Arizona Municipal Interest

Enter the amount of interest income from non-Arizona municipal bonds that you did not include as income on your federal return.

You may exclude any expenses incurred to purchase or carry the obligation. Reduce the interest income by the amount of those expenses that you could not deduct on your federal return.

If you received tax exempt interest from municipal bonds, attach a schedule listing the payors and the amount received from each payor. You may also want to attach supporting documents for amounts received from Arizona municipal bonds that are exempt from Arizona income tax. These may be items such as bank statements, brokerage statements, etc.

Line B7 - Ordinary Income Portion of Lump-Sum Distributions Excluded on Your Federal Return

Use line B7 if you use federal averaging for lump-sum distributions from your pension or profit-sharing plan.

Arizona law does not provide for averaging. Enter the amount of the distribution that you treated as ordinary income on your federal return. If you choose to treat the capital gain portion of the distribution as ordinary income, you must also include that amount.

For details, see the department's Income Tax Ruling ITR 93-5 at www.azdor.gov and click on Legal Research and then click on Rulings.

Line B8 - Total Federal Depreciation

Enter the total amount of depreciation deducted on the federal return. If you make an entry here, you should also take a subtraction on line C22. To figure how much you should subtract, see the instructions for line C22.

Line B9 - Medical Savings Account (MSA) Distributions

For information on Arizona's MSA provisions, see the department's brochure, Pub 542, *Medical Savings Accounts*, at www.azdor.gov and click on Publications.

You must add amounts received from an MSA here if **any** of the following apply.

1 - You Withdrew Funds From Your MSA for Other Than Qualified Expenses

You must make an entry here if **all** of the following apply.

- 1. You withdrew money from your MSA during 2012.
- 2. You did not use the amount withdrawn to pay qualified medical expenses.
- 3. You did not have to include the withdrawal as income on your federal income tax return.

Enter the amount withdrawn.

2 - Deceased Account Holder Where the Named Beneficiary is Not the Decedent's Surviving Spouse

You must make an entry here if all of the following apply.

- 1. The account holder died during the year.
- 2. You are the named beneficiary of the decedent's MSA.
- 3. You are not the decedent's surviving spouse.
- 4. You did not have to include the value of the MSA as income on your federal income tax return.

In this case, the MSA ceased to be an MSA. Enter the fair market value of the MSA as of the date of death, less the amount of MSA funds used within one year of the date of death, to pay the decedent's qualified medical expenses. You can reduce the fair market value by only those expenses paid from the MSA. If you pay additional medical expenses for the decedent from the MSA after you file, you may file an amended return to further reduce the fair market value of the MSA.

3 - Decedent's Final Return and No Named MSA Beneficiary

You must make an entry here if **all** of the following apply.

- 1. The account holder died during the year.
- 2. There is no named MSA beneficiary.
- 3. This is the decedent's final return.
- 4. The value of the MSA did not have to be included on the decedent's final federal income tax return.

In this case, the MSA ceased to be an MSA. Enter the fair market value of the MSA as of the date of death. This rule applies in all cases in which there is no named beneficiary, even if the surviving spouse ultimately obtains the right to the MSA assets.

The following are not withdrawals. Do not enter any of the following:

- Amounts from the MSA used to pay qualified medical expenses.
- A qualified return of excess contributions.
- A qualified rollover.
- The fair market value of an MSA received by a surviving spouse who was the deceased account holder's named beneficiary.

For more information about the above items, see the department's brochure, Pub 542, *Medical Savings Accounts*, at www.azdor.gov and click on Publications.

Line B10 - IRC § 179 Expense in Excess of Allowable Amount

Enter the amount of Internal Revenue Code (IRC) § 179 expense deducted on the federal return that exceeds \$25,000. If you make an entry here, you should also take a subtraction on line C26 for a portion of the amount entered here. To figure how much you should subtract, see the instructions for line C26.

Line B11 - Other Additions to Income

Use line B11 if any of the special circumstances below apply.

Attach your own schedule to the back of your return explaining any amounts entered here.

You may either add or subtract items A through D below on line B11 or C29, respectively, depending on your situation.

A. Pension Adjustments

Use this adjustment if **both** of the following apply.

- 1. Arizona taxed your pension for years before 1979.
- 2. You reported that pension on your federal return using the percentage exclusion method.

Do not use this adjustment if either of the following applies.

- 1. You reported your pension income as fully taxable on your federal return.
- 2. You reported your pension income on your federal return under the "three-year-rule".

| Pension Adjustment Worksheet - Line B11 | | |
|---|----------|--|
| Follow these steps to figure the adjustment. | | |
| (Keep this worksheet for your r | ecords). | |
| 1. Your contribution to annuity. | 1. | |
| 2. Pension amount received in prior | | |
| years. | 2. | |
| 3. Remainder of cost (line 1 minus | | |
| line 2 but not less than zero). | 3. | |
| 4. Pension amount received this year. | 4. | |
| 5. Subtract line 3 from line 4 (but not | | |
| less than zero). | 5. | |
| 6. Enter the pension amount taxable | | |
| on your federal return. | 6. | |
| 7. Subtract line 6 from line 5. | 7. | |
| If line 7 is more than zero, enter the amount on line 7 as an | | |
| addition to income. Enter the addition on line B11. | | |
| If line 6 is more than line 5, enter the difference as a | | |
| subtraction from income. Enter the subtraction on line C29. | | |

B. Married Persons Filing Separate Returns

If you file a separate Arizona return, you must report the following income on that return.

- One-half of the community income from all sources.
- All of your separate income.

If you and your spouse file a joint federal return but separate Arizona returns, you must make sure that each separate return reflects the correct income. If you begin your Arizona return with only the income that you earned during the year, you will have to adjust this income.

If you file separate federal returns, each of your federal returns should already reflect the correct income. Since your separate Arizona returns will begin with the federal adjusted gross income, you will not have to adjust your income.

If you have to adjust your income, attach a schedule showing how you figured your adjustment.

C. Partnership Income

Use this adjustment if your Arizona Form 165, Schedule K-1, shows a difference between federal and state distributable income.

If the difference reported on your Arizona Form 165, Schedule K-1, is a positive number, enter that difference as an addition. Enter the addition on line B11.

If the difference reported on your Arizona Form 165, Schedule K-1, is a negative number, enter that difference as a subtraction. Enter the subtraction on line C29.

D. Fiduciary Adjustment

A fiduciary uses Form 141AZ, Schedule K-1, to report to you your share of the fiduciary adjustment from the trust or estate.

Line 3 of Form 141AZ, Schedule K-1, shows your share of the fiduciary adjustment from the estate or trust. If the amount reported on line 3 of your Arizona Form 141AZ, Schedule K-1, is a positive number, enter that amount as an addition. Enter the addition on line B11.

If the amount reported on line 3 of your Arizona Form 141AZ, Schedule K-1, is a negative number, enter that amount as a subtraction. Enter the subtraction on line C29.

E. Net Operating Losses

Arizona does not have specific provisions for calculating the net operating loss of an individual. Generally, the amount of net operating loss deduction included in your federal adjusted gross income is the amount allowable for Arizona purposes. However, there are instances when the amount allowable for Arizona purposes may be different.

You must adjust the amount of net operating loss deduction included in your federal adjusted gross income if you have already deducted any amount of the net operating loss included in your federal adjusted gross income for Arizona purposes. In this case, enter on line B11, the amount of net operating loss included in your federal adjusted gross income which you previously deducted for Arizona purposes.

Usually, Arizona conforms to the federal net operating loss provisions, including the carryback provisions. However, Arizona did not conform to the special federal net operating loss rules for 2008 and 2009. Under the special rules for 2008 and 2009, you could have elected to carry the net operating loss back for 3, 4 or 5 years, instead of the normal 2 years. This election would have been allowed under IRC § 172(b)(1)(H) as amended by the American Recovery and Reinvestment Act of 2009 or the Worker, Homeownership, and Business Assistance Act of 2009. If you deducted a federal net operating loss carryback under the federal American Recovery and Reinvestment Act of 2009 or the federal Worker, Homeownership, and Business Assistance Act of 2009. Act of 2009 or the federal Worker, Homeownership, and Business Assistance Act of 2009, see the instructions for line C28.

For information on deducting a net operating loss carryback in cases where you did not make an election under IRC § 172(b)(1)(H), see the department's Income Tax Procedure *ITP 99-1* at www.azdor.gov and click on Legal Research and then click on Tax Procedures.

F. Items Previously Deducted for Arizona Purposes

Arizona statutes prohibit a taxpayer from deducting items more than once. However, under the operation of former Arizona law (1989 and prior), you could deduct certain items in greater amounts for Arizona purposes than for federal purposes.

Investment interest and passive activity losses were such items. In some cases, you could have deducted such amounts in their entirety on the Arizona return. For federal purposes, the deduction for these items was limited, with the unused portions being carried forward and deducted in future years. Your Arizona return may include these previously deducted items because of the difference between the federal and former Arizona treatment. If your Arizona taxable income includes items previously deducted for Arizona purposes, you must add such amounts to your Arizona gross income.

G. Claim of Right Adjustment for Amounts Repaid in 2012

You must make an entry here if **all** of the following apply.

- 1. During 2012, you were required to repay amounts held under a claim of right.
- 2. The amount required to be repaid during 2012 was more than \$3,000.
- 3. You took a deduction for the amount repaid on your 2012 federal income tax return.

If the above apply, enter the amount deducted on your federal income tax return here.

For more information on the Arizona claim of right provisions, see the department's Individual Income Tax Procedure *ITP 95-1* at www.azdor.gov and click on Legal Research and then click on Procedures.

H. Claim of Right Adjustment for Amounts Repaid in Prior Taxable Years

You must make an entry here if **all** of the following apply.

- 1. During a year prior to 2012 you were required to repay amounts held under a claim of right.
- 2. You computed your tax for that prior year under Arizona's claim of right provisions.
- 3. A net operating loss or capital loss was established due to the repayment made in the prior year.
- 4. You are entitled to take that net operating loss or capital loss carryover into account when computing your 2012 Arizona taxable income.
- 5. The amount of the loss carryover included in your federal income is more than the amount allowed to be taken into account for Arizona purposes.

Enter the amount by which the loss carryover included in your federal adjusted gross income is more than the amount allowed for the taxable year under Arizona law.

I. Addition to S Corporation Income Due to Credits Claimed

Shareholders of an S corporation who claim a credit passed through from an S corporation must make an addition to income for the amount of expenses disallowed by reason of claiming the credit.

An S corporation that passes the following credits through to its shareholders must notify each shareholder of his or her pro rata share of the adjustment. You must enter an amount on this line when claiming any of the following credits.

- Agricultural water conservation system credit (Form 312)
- Environmental technology facility credit (Form 305)
- Pollution control credit (Form 315)
- Credit for solar hot water heater plumbing stub outs and electric vehicle recharge outlets (Form 319)
- Credit for employment of TANF recipients (Form 320)
- Agricultural pollution control equipment credit (Form 325)
- Motion picture credits (Form 334)

J. Solar Hot Water Heater Plumbing Stub Outs and Electric Vehicle Recharge Outlet Expenses

If you claim a credit for installing solar hot water heater plumbing stub outs or electric vehicle recharge outlets in a dwelling you constructed on AZ Form 319, you cannot deduct any expenses for which you claim the credit. If you take this credit, enter the amount of such expenses that you deducted on your federal return.

K. Wage Expense for Employers of TANF Recipients

If you claim a credit for employing TANF recipients on AZ Form 320, you cannot deduct any wage expense for which you claim the credit. If you take this credit, enter the amount of such expenses that you deducted on your federal return.

L. Motion Picture Expenses

If you claim a motion picture credit on AZ Form 334, you cannot deduct any expenses deducted on your federal return related to the production or related to a transferred credit. Enter the amount of any such expenses that were deducted in computing federal adjusted gross income for which you claimed a credit.

M. Agricultural Water Conservation System Credit

If you claim an agricultural water conservation system credit on AZ Form 312, you cannot deduct any expenses for which you claim the credit. If you take this credit, enter the amount of such expenses that you deducted on your federal return.

N. Adjusted Basis in Property for Which You Have Claimed a Credit for Investment in Qualified Small Businesses

If you claim a credit for an investment in a qualified small business on AZ Form 338, you must adjust your basis in the investment by the amount of the credit claimed. You must report this difference in basis on the Arizona return that you file for the taxable year in which you sell or otherwise dispose of the investment. If you sold or otherwise disposed of the investment during the 2012 taxable year, on line B11, enter the amount by which the adjusted basis computed under the IRC with respect to that property exceeds the adjusted basis of the property computed under A.R.S. § 43-1074.02.

O. Depreciation or Amortization for a Water Conservation System

If you claimed a water conservation system credit on AZ Form 339, you may not deduct any depreciation or amortization for that system on your Arizona return. Enter the amount of depreciation or amortization claimed on your federal return for the water conservation system for which you have claimed a credit.

P. Nonqualified Withdrawals From 529 College Savings Plans

You must make an addition to income if both of the following apply to you.

- 1. You received a nonqualified withdrawal from a 529 college savings plan.
- 2. You did not include the amount of the withdrawal in your federal adjusted gross income.

The amount that you must add is the amount withdrawn, but no more than the difference between the amount of contributions subtracted in prior years and the amount added in any prior years.

A nonqualified withdrawal is a withdrawal other than any of the following:

- 1. A qualified withdrawal. A qualified withdrawal is a withdrawal from an account to pay the qualified higher education expenses of the designated beneficiary of the account.
- 2. A withdrawal made as the result of the death or disability of the designated beneficiary of an account.
- 3. A withdrawal that is made on the account of a scholarship, or the allowance or payment described in IRC § 135(d)(1)(B) or (C), and that is received by the designated beneficiary, but only to the extent of the amount of this scholarship, allowance or payment.
- 4. A rollover or change of designated beneficiary.

Q. Original Issue Discount (OID) on Reacquisition of Debt Instrument

For federal purposes, when a taxpayer made the special election to defer discharge of indebtedness (DOI) income under IRC § 108(i) (for 2009 or 2010), the taxpayer was not allowed to take a deduction with respect to the portion of any OID that accrued with respect to that DOI income, during the income deferral period. In this case, the taxpayer had to deduct the aggregate amount of the OID deductions disallowed ratably over a 5 year period, beginning with the period in which the income was includible in federal adjusted gross income.

Arizona did not adopt the federal provisions requiring a taxpayer to defer the OID deduction in cases where the taxpayer federally deferred the DOI income. For Arizona purposes, you had to report the DOI income from a debt reacquisition in the year in which you reacquired the debt, and you were allowed to subtract any OID related to that DOI income in the year the OID accrued. If your federal adjusted gross income includes a deduction for any accrued OID that you have already subtracted for Arizona purposes, you must make an addition to Arizona income for the amount of deferred OID deducted on your federal return. Generally, this addition will not apply until taxable year 2014 through 2018. However, if you were required to accelerate reporting of the DOI income for federal purposes and were allowed to deduct accrued OID attributable to that income on a return filed for a year prior to 2014; this addition may apply to an earlier year. On line B11, enter the amount of any previously deferred OID that you deducted in computing your 2012 federal adjusted gross income, to the extent that the amount was previously subtracted from Arizona gross income.

R. Early Withdrawal of Arizona, County, City, or School Retirement System Contributions

If you meet **all** of the following, you must enter an amount here.

- 1. You left your job with the State of Arizona or an Arizona county, city, or school district for reasons other than retirement.
- 2. When you left, you took out the contributions you had made to the retirement system while employed.
- 3. You deducted these contributions on your Arizona income tax returns that you filed for prior years.
- 4. You did not include these contributions in your federal adjusted gross income this year.

If you meet all these tests, you must report as income those contributions previously deducted on your prior years' Arizona tax returns.

For details, see the Income Tax Ruling *ITR 93-7* at www.azdor.gov and click on Legal Research and then click on Rulings.

S. Qualified Health Insurance Plans

If you claimed a credit on AZ Form 347, you may not deduct any expenses for which you claim the credit. If you take this credit, enter the amount of such expenses that you deducted on your federal return.

T. Sole Proprietorship Loss of an Arizona Nonprofit Medical Marijuana Dispensary included in Federal Adjusted Gross Income

If you are registered as an Arizona sole proprietorship with the Arizona Department of Health Services to operate in this state as a nonprofit medical marijuana dispensary, you are required to add the amount of the loss from the dispensary that is included in the computation of your federal adjusted gross income. Include the amount of the loss on line B11.

NOTE: If the Arizona nonprofit medical marijuana dispensary is registered with the Arizona Department of Health Services as anything other than a sole proprietorship, this addition does not apply.

U. Other Adjustments

Other special adjustments may be necessary. You may need to make an addition for depreciation or amortization. You may also need to make an addition if you claimed certain tax credits. Call one of the numbers listed on the back cover if any of the following apply.

- You are a qualified defense contractor that elected to amortize under A.R.S. section 43-1024.
- You sold or disposed of property that was held for the production of income and your basis was computed under the Arizona Income Tax Act of 1954.
- You claimed the environmental technology facility credit.
- You claimed the pollution control credit.
- You claimed the recycling equipment credit.
- You claimed the agricultural pollution control equipment credit.
- You elected to amortize the basis of a pollution control device or the cost of a child care facility under Arizona law in effect before 1990. You are still deducting amortization or depreciation for that device or facility on your federal income tax return.

Line B12 - Total Additions

Add lines B6 through B11. Enter the total on line B12 and on the front of your return on line 13.

Subtractions From Income

You may only subtract those items for which statutory authority exists. You cannot take a subtraction without such authority. If you have any questions concerning subtractions from income, call one of the numbers listed on the back cover.

NOTE: You may not subtract any amount that is allocable to income excluded from your Arizona taxable income.

Line C13 - Exemption: Age 65 or Over

Multiply the number in box 8 on the front of your return by \$2,100 and enter the result.

Line C14 - Exemption: Blind

Multiply the number in box 9 on the front of your return by \$1,500 and enter the result.

Line C15 - Exemption: Dependents

Multiply the number in box 10 on the front of your return by \$2,300 and enter the result.

Line C16 - Exemption: Qualifying Parents and Grandparents

Multiply the number in box 11 on the front of your return by \$10,000 and enter the result.

Line C17 - Total Exemptions

Add lines C13 through C16 and enter the total. If you have no other subtractions from income, skip lines C18 through C30 and enter this total on Form 140, page 1, line 14.

Line C18 - Interest on U.S. Obligations

Enter the amount of interest income from U.S. Government obligations included as income on your federal return. U.S. Government obligations include obligations such as savings bonds and treasury bills. You cannot deduct any interest or other related expenses incurred to purchase or carry the obligations. If such expenses are included in your Arizona gross income, you must reduce the subtraction by such expenses. If you are itemizing deductions on your Arizona return, you must exclude such expenses from the amount deducted.

NOTE: Do not subtract interest earned on FNMA or GNMA bonds since this interest is taxable by Arizona. For details, see the department's Income Tax Ruling, ITR 06-1, at www.azdor.gov and click on Legal Research and then click on Rulings.

Do not subtract any amount received from a qualified pension plan that invests in U.S. Government obligations. Do not subtract any amount received from an IRA that invests in U.S. Government obligations. These amounts are not interest income. For details, see the department's Income Tax Rulings *ITR 96-2* and *ITR 96-3* at www.azdor.gov and click on Legal Research and then click on Rulings.

Line C19 - Exclusion for U.S. Government, Arizona State or Local Government Pensions

If you receive pension income from any of the sources listed below, subtract the amount you received or \$2,500, whichever is less. Include only the amount you reported as income on your federal return. If both you and your spouse receive such pension income, each spouse may subtract the amount received or \$2,500, whichever is less.

Public pensions from the following sources qualify for this subtraction.

- The United States Government Service Retirement and Disability Fund
- The United States Foreign Service Retirement and Disability System
- Retired or retainer pay of the uniformed services of the United States
- Any other retirement system or plan established by federal law

NOTE: This applies only to those retirement plans authorized and enacted into the U.S. Code. This does not apply to a retirement plan that is only regulated by federal law (i.e., plans which must meet certain federal criteria to be qualified plans).

- The Arizona State Retirement System
- The Arizona State Retirement Plan
- The Corrections Officer Retirement Plan
- The Public Safety Personnel Retirement System
- The Elected Officials' Retirement Plan

- A retirement plan established for employees of a county, city, or town in Arizona
- An optional retirement program established by the Arizona Board of Regents under Arizona Revised Statutes
- An optional retirement program established by an Arizona community college district

NOTE: *Public retirement pensions from states other than Arizona do not qualify for this subtraction.*

Line C20 - Arizona Lottery Winnings

You may subtract up to \$5,000 of winnings received in 2012 for Arizona lottery prizes.

If you subtract Arizona lottery winnings here, you may have to adjust the amount of gambling losses claimed as an itemized deduction. See instructions for Form 140; Schedule A, *Itemized Deduction Adjustments*.

Line C21 - U.S. Social Security Benefits or Railroad Retirement Benefits

Arizona does not tax social security benefits received under Title II of the Social Security Act. Arizona does not tax railroad retirement benefits received from the Railroad Retirement Board under the Railroad Retirement Act. If you included such social security or railroad retirement benefits as income on your federal return, use line C21 to subtract this income.

NOTE: *Enter only the taxable amount (the amount that was*

NOTE: Enter only the taxable amount (the amount that was subject to federal income tax). Do not include any amount that was not subject to federal income tax.

See the department's Income Tax Ruling, ITR 96-1, for more information about railroad retirement benefits at www.azdor.gov and click on Legal Research and then click on Rulings.

Line C22 - Recalculated Arizona Depreciation

Enter the total amount of depreciation allowable pursuant to IRC § 167(a) for the taxable year calculated as if you had elected not to claim bonus depreciation for eligible properties for federal purposes.

Line C23 - Certain Wages of American Indians

Enrolled members of American Indian tribes may subtract wages earned while living and working on their tribe's reservation. The federal government must recognize these tribes.

For more information, see the department's Income Tax Ruling, ITR 96-4, at www.azdor.gov and click on Legal Research and then click on Rulings.

Line C24 - Income Tax Refund From Other States

You may subtract income tax refunds received from other states if both of the following apply.

- 1. You reported the refund as income on your federal return.
- 2. You did not deduct the taxes paid to the other state as an itemized deduction on a prior year Arizona return.

Line C25 - Deposits and Employer Contributions into MSAs

Deposits Made Into Your MSA

If you have an MSA, you may be able to subtract deposits made into that MSA. Make an entry here if all of the following apply.

- 1. You have an MSA that qualifies as an MSA under Arizona law, but not federal law.
- 2. Either you or your employer made deposits into that MSA during the tax year.
- 3. You had to include the deposits in income on your federal income tax return.

Enter the amount of the MSA deposits that you had to include in your federal adjusted gross income.

Employer Contributions Made to Employee MSAs

If you are an employer, you may subtract the amount contributed to your employees' MSAs that are established under Arizona law. You can subtract these contributions only to the extent not deductible for federal income tax purposes. Enter these contributions here.

Line C26 - Adjustment for IRC § 179 Expense not Allowed

Enter 20% of the amount entered on line B10. This same amount can also be subtracted in each of the following four taxable years, effectively amortizing the difference in treatment over five years. If you made an addition for IRC § 179 expense on your 2008, 2009, 2010, and/or 2011 return, also enter 20% of the amount added for 2008, 2009, 2010 and/or 2011.

Line C27 - Pay Received for Active Service as a Member of the Reserves, National Guard or the U.S. Armed Forces

Members of the U.S. armed forces may subtract pay received for active duty military service. On line C27, enter the amount of that income included in your federal adjusted gross income.

Members of the reserves or the National Guard may subtract pay received for active service as a reservist or as a National Guard member. This includes pay received for weekend or two-week training periods. On line C27, enter the amount of that income included in your federal adjusted gross income.

NOTE: You may not subtract pay received for active duty service as a member of the U.S. Public Health Service or NOAA. The department has issued a ruling on this issue. This ruling is ITR 10-1. To see this ruling, visit our web site at www.azdor.gov and click on Legal Research and then click on Rulings.

Line C28 - Net Operating Loss Adjustment

NOTE: This subtraction applies to only those individuals who made an election under the special federal net operating loss rules for 2008 and 2009. Under the special rules for 2008 and 2009, you could have elected to carry the net operating loss back for 3, 4 or 5 years, instead of the normal 2 years. This election would have been allowed under IRC § 172(b)(1)(H) as amended by the American Recovery and Reinvestment Act of 2009 or the Worker, Homeownership, and Business Assistance Act of 2009.

Arizona did not adopt the special federal net operating loss rules for losses incurred during 2008 or 2009. For Arizona purposes, you must deduct a net operating loss as if the loss was computed under IRC § 172 in effect prior to the enactment of those special rules. If you made an election to deduct your 2008 or 2009 federal net operating loss under IRC § 172(b)(1)(H), you may have to enter an amount here. Figure how much of the net operating loss carry forward would have been allowed as a deduction on your 2012 federal income tax return, if the election described in IRC § 172(b)(1)(H) had not been made in the year of the loss. On line C28, enter the amount that exceeds the actual net operating loss carry forward that was deducted in arriving at federal adjusted gross income.

Line C29 - Other Subtractions From Income

Use line C29 if any of the following special circumstances apply. Attach your own schedule to the back of your return explaining any amounts entered here.

A. Previously Reported Gain on Decedent's Installment Sale

Prior Arizona law required acceleration of any unrecognized installment sale gain upon the death of a taxpayer. However, this acceleration could have been avoided by the posting of a bond. If acceleration was required, your federal adjusted gross income may include installment sale amounts already recognized on a decedent's final Arizona return. If your federal adjusted gross income includes such amounts, you may subtract that portion of the gain included on your federal return.

B. Fiduciary Adjustment

A fiduciary uses Form 141AZ, Schedule K-1 to report to you your share of the fiduciary adjustment from the trust or estate.

Line 3 of Form 141AZ, Schedule K-1 shows your share of the fiduciary adjustment from the estate or trust. If the amount reported on line 3 of your Arizona Form 141AZ, Schedule K-1, is a negative number, enter that amount as a subtraction. Enter the subtraction on line C29.

If the amount reported on line 3 of your Arizona Form 141AZ, Schedule K-1, is a positive number, enter that amount as an addition. Enter the addition on line B11.

C. Partnership Income

Use this adjustment if your Arizona Form 165, Schedule K-1, shows a difference between federal and state distributable income.

If the difference reported on your Arizona Form 165, Schedule K-1, is a negative number, enter that difference as a subtraction. Enter the subtraction on line C29.

If the difference reported on your Arizona Form 165, Schedule K-1, is a positive number, enter that difference as an addition. Enter the addition on line B11.

D. Federally Taxable Arizona Municipal Interest

Enter the amount of any interest income received on obligations of the State of Arizona, or any political subdivisions of Arizona, that is included in your Arizona gross income. Do not enter any Arizona municipal interest that is exempt from federal taxation and not included in your federal adjusted gross income.

E. Adoption Expenses

You may take this subtraction only in the year the final adoption order is granted. Enter the lesser of the total of the following adoption expenses or \$3,000. When figuring your subtraction, you may include expenses incurred in prior years.

The following expenses are qualified adoption expenses.

- 1. Nonreimbursed medical and hospital costs
- 2. Adoption counseling
- 3. Legal and agency fees
- 4. Other nonrecurring costs of adoption

If filing separately, you may take the entire subtraction, or you may divide the subtraction with your spouse. However, the total subtraction taken by both you and your spouse cannot exceed \$3,000.

F. Qualified Wood Stove, Wood Fireplace, or Gas Fired Fireplace

Arizona law provides a subtraction for converting an existing fireplace to one of the following.

- a qualified wood stove
- a qualified wood fireplace
- a gas fired fireplace and non-optional equipment directly related to its operation.

You may subtract up to \$500 of the costs incurred for converting an existing fireplace on your property located in Arizona. When you figure your subtraction, do not include taxes, interest, or other finance charges.

A qualified wood stove or a qualified wood fireplace is a residential wood heater that was manufactured on or after July 1, 1990, or sold at retail on or after July 1, 1992. The residential wood heater must also meet the U.S. Environmental Protection Agency's July 1990 particulate emissions standards.

A qualified gas fired fireplace is any device that burns natural or liquefied petroleum gas as its fuel through a burner system that is permanently installed in the fireplace. The conversion of an existing wood burning fireplace to noncombustible gas logs that are permanently installed in the fireplace also qualifies as a gas fired fireplace.

G. Claim of Right Adjustment for Amounts Repaid in Prior Taxable Years

You must make an entry here if **all** of the following apply.

- 1. During a year prior to 2012 you were required to repay amounts held under a claim of right.
- 2. You computed your tax for that prior year under Arizona's claim of right provisions.
- 3. A net operating loss or capital loss was established due to the repayment made in the prior year.
- 4. You are entitled to take that net operating loss or capital loss carryover into account when computing your 2012 Arizona taxable income.
- 5. The amount of the loss carryover allowed to be taken into account for Arizona purposes is more than the amount included in your federal income.

Enter the amount by which the loss carryover allowed for the taxable year under Arizona law is more than the amount included in your federal adjusted gross income.

H. Certain Expenses Not Allowed for Federal Purposes

You may subtract some expenses that you cannot deduct on your federal return when you claim certain federal tax credits. These federal tax credits include the following.

- The federal work opportunity credit
- The empowerment zone employment credit
- The credit for employer-paid social security taxes on employee cash tips
- The Indian employment credit

If you received any of the above federal tax credits for 2012, enter the portion of wages or salaries you paid or incurred during the taxable year equal to the amount of those federal tax credits you received.

I. Qualified State Tuition Program Distributions

If you are a beneficiary of a qualified state tuition program, you may subtract some of the amount distributed from the program for qualified education expenses. Enter the amount of the distribution that you had to include in your federal adjusted gross income. A qualified state tuition program is a program that meets the requirements of IRC § 529.

J. Subtraction for World War II Victims

You may subtract distributions made to you for your persecution or the persecution of your ancestors by Nazi Germany or any other Axis regime for racial, religious or political reasons. If you are the first recipient of such distributions, enter the amount of the distributions that you had to include in your federal adjusted gross income.

You may also subtract items of income that are attributable to, derived from or related to assets that were stolen or hidden from or lost to you if you were persecuted by Nazi Germany or any other Axis regime for racial, religious or political reasons before, during or immediately after World War II. If you are the first recipient of such income, enter the amount of income that you had to include in your federal adjusted gross income.

K. Installment Sale Income From Another State Taxed by the Other State in a Prior Taxable Year

You may subtract income from an installment sale if **both** of the following apply:

- 1. The income from the sale is subject to Arizona income tax in 2012; and
- 2. You paid income tax to another state on that income in a **prior** tax year.

Enter the amount of such income that you included in your Arizona gross income for 2012.

Do not enter any amount that is subject to tax by both Arizona and another state in 2012. In this case, you may be eligible for a tax credit. See AZ Form 309 for details.

L. Agricultural Crops Given to Arizona Charities

Arizona law allows a subtraction for qualified crop gifts made during 2012 to one or more charitable organizations. To take this subtraction, all of the following must apply.

- 1. You must be engaged in the business of farming or processing agricultural crops.
- 2. The crop must be grown in Arizona.
- 3. You made your gift to a charitable organization located in Arizona that is exempt from Arizona income tax.

Beginning with 2012, the subtraction is the larger of the wholesale market price or the most recent sale price for the contributed crop. The amount of the subtraction cannot include any amount deducted pursuant to IRC § 170 with respect to crop contribution that exceeds the cost of producing the contributed crop. To determine if your crop gift qualifies for this subtraction, see the department's Income Tax Procedure *ITP 12-1* at www.azdor.gov and click on Legal Research and then click on Rulings.

M. Basis Adjustment for Property Sold or Otherwise Disposed of During the Taxable Year

With respect to property that is sold or otherwise disposed of during the taxable year by a taxpayer who has complied with the requirement to add back all depreciation with respect to that property on tax returns for all taxable years beginning from and after December 31, 1999, enter the amount of depreciation that has been allowed pursuant to IRC § 167(a) to the extent that the amount has not already reduced Arizona taxable income in the current or prior years. (Note: The practical effect of this is to allow a subtraction for the difference in basis for any asset for which bonus depreciation has been claimed on the federal return.)

N. Contributions to 529 College Savings Plans

You may subtract amounts you contribute to 529 college savings plans during the taxable year. You may subtract the amount you contributed during the year up to a total of \$750 (\$1,500 for a married couple filing a joint return). If you are married filing separate returns, either you or your spouse may take the subtraction, or you may divide it between you, but the total subtraction taken by both of you cannot be more than \$1,500.

If you contribute more than \$750 (\$1,500 if married) during the year, your total subtraction is still limited to \$750 (\$1,500 if married). For example, Jorge and Kate are married and have two children. During 2012, Jorge and Kate contributed \$1,500 to a 529 plan for Child 1 and \$1,500 to a 529 plan for Child 2. Even though Jorge and Kate contributed a total of \$3,000 during 2012, they may subtract only \$1,500 on their 2012 return.

You may take a subtraction for a contribution that you made during 2012, to a plan that existed before 2012. You may take a subtraction for a contribution that you made during 2012, to a plan established in another state. You may take a subtraction for a contribution that you made in 2012, to any 529 college savings plan. This could be a plan established for a child, grandchild, niece, nephew, or any other person for whom a plan has been established.

You cannot take a subtraction for an amount transferred from one college savings plan to a different college savings plan (a rollover).

O. Previously Deferred Discharge of Indebtedness (DOI) Income Adjustment

Generally, when a loan is settled for less than the amount owed, DOI income is realized by the debtor and usually must be included in the debtor's gross income. The amount of DOI income is generally equal to the amount of loan forgiveness. DOI income also occurs when a debtor repurchases his or her own debt at a discount (a price lower than the adjusted basis issue price of the debt instrument). In debt repurchase transactions, the amount of DOI income is generally equal to the difference between the adjusted issue price and the price paid for the debt instrument.

For federal purposes, a taxpayer may have made a special election for taxable years 2009 or 2010 to include DOI income in connection with the reacquisition of a business debt instrument, ratably over a 5 year period. A taxpayer that made this election will generally include this income in federal adjusted gross income beginning with the 2014 taxable year. A taxpayer would have made the federal election under IRC § 108(i) as added by the American Recovery and Reinvestment Act of 2009.

Arizona did not adopt the special federal DOI income deferral provisions for the 2009 or 2010 taxable year. For Arizona purposes, if you made the federal election to defer the inclusion of DOI income under IRC § 108(i), you were required to add the amount of deferred DOI income to Arizona income for the year for which you made the election. If you made the required addition to Arizona income on the Arizona return filed for the year in which you reacquired the debt instrument (2009 or 2010), Arizona will not tax that DOI income twice. In the year in which you include that deferred DOI income in your federal adjusted gross income, you may take a subtraction for the amount included for that year. Usually this subtraction will apply to taxable years 2014 through 2018. However, if you had to accelerate the deferral for federal purposes, this subtraction may apply to a taxable year prior to 2014. On line C29, enter the amount of previously deferred DOI income that you included in your federal adjusted gross income for the extent that the amount was previously added to your Arizona income.

P. Original Issue Discount (OID) on Reacquisition of Business Debt Instrument

For federal purposes, when a taxpayer made the special election to defer DOI income under IRC § 108(i), the taxpayer was not allowed to take a deduction with respect to the portion of any OID that accrued with respect to that DOI income, during the income deferral period. In this case, the taxpayer must deduct the aggregate amount of the OID deductions disallowed ratably over a 5 year period, beginning with the period in which the income is includible in federal adjusted gross income.

Arizona did not adopt the federal provisions requiring a taxpayer to defer the OID deduction in cases where the taxpayer federally deferred the DOI income under IRC § 108(i). For Arizona purposes, you were required to add the amount of deferred DOI income to Arizona income on the return filed for the year in which you reacquired the debt instrument. Since Arizona taxed the federally deferred DOI income for 2009 or 2010 on your 2009 or 2010 Arizona return, you may subtract the amount of OID that accrued during the taxable year with respect to that DOI income. On line C29, enter the amount of any OID that was deferred and not allowed to be deducted in computing your federal adjusted gross income for 2012 under IRC § 108(i).

Q. Sole Proprietorship Income of an Arizona Nonprofit Medical Marijuana Dispensary included in Federal Adjusted Gross Income

If you are registered as an Arizona sole proprietorship with the Arizona Department of Health Services to operate in this state as a nonprofit medical marijuana dispensary, you may subtract the amount of the income from the dispensary that is included in the computation of your federal adjusted gross income. Include the amount of the income on line C29.

NOTE: If the Arizona nonprofit medical marijuana dispensary is registered with the Arizona Department of Health Services as anything other than a sole proprietorship, this subtraction does not apply.

R. Other Adjustments

Other special adjustments may be necessary. Call one of the numbers listed on the back cover if any of the following apply.

- You are a qualified defense contractor that elected to amortize under A.R.S. § 43-1024.
- You sold or disposed of property that was held for the production of income and your basis was computed under the Arizona Income Tax Act of 1954.
- You were an Arizona resident before December 31, 1975, and you are receiving IRA distributions from your IRA account to which you made contributions before December 31, 1975.
- You were an Arizona resident before December 31, 1975, and you are receiving distributions from your qualified self-employment retirement plan to which you made contributions before December 31, 1975.
- You deferred exploration expenses determined under IRC § 617 in a taxable year ending before January 1, 1990, and you have not previously taken a subtraction for those expenses.

Line C30 - Total Subtractions

Add lines C17 through C29. Enter the total here and on the front of your return on line 14.

Line D31 - Last Name(s) Used in Prior Years

Use line D31 if the last name that you are using on this return is not the same as the last name you used on returns filed for the last 4 years. On line D31, enter any other last name(s) that you used when filing your return during the last 4 years.

Totaling Your Income

Line 12 - Federal Adjusted Gross Income

You must complete your federal return before you enter an amount on line 12. You must complete a 2012 federal return to determine your federal adjusted gross income even if you are not filing a federal return.

Arizona uses federal adjusted gross income as a starting point to determine Arizona taxable income. Your federal adjusted gross income is your Arizona gross income.

NOTE: Be sure to use your federal adjusted gross income and not your federal taxable income.

If the amount on line 12 is more than \$75,000 (\$150,000 if filing a joint return), you may need to make estimated payments. See "*Do You Need to Make Estimated Payments in 2013?*" instructions on page 3.

Line 13 - Additions to Income

Enter the amount from page 2, line B12.

Line 14 - Subtractions From Income

Enter the amount from page 2, line C17 or line C30.

Line 15 - Arizona Adjusted Gross Income

Add lines 12 and 13, then subtract line 14 from the sum. You may also complete the following worksheet to figure your Arizona adjusted gross income.

| Arizona Adjusted Gross Income Worksheet | | |
|---|----|--|
| 1. Enter amount from Form 140, page 1, line 12. | 00 | |
| 2. Enter amount from Form 140, page 1, line 13. | 00 | |
| 3. Add line 1 to line 2. Enter the total. | 00 | |
| 4. Enter amount from Form 140, page 1, line 14. | 00 | |
| 5. Subtract the amount on line 4 from the amount on line 3. Enter the total here and also on Form 140, page 1 line 15 | | |
| Form 140, page 1, line 15. | 00 | |

Figuring Your Tax

Line 16 - Itemized or Standard Deductions

You must decide whether to take the standard deduction or to itemize your deductions. Your Arizona income tax will be less if you take the larger of your standard deduction or your itemized deductions.



, When you *e-file*, the software completes the math for you.

Your Standard Deduction

If you take the standard deduction, check box 16S.

| If your filing status is: | Your standard deduction is: |
|---------------------------|-----------------------------|
| • Single | \$4833 |
| Married filing separately | \$4833 |
| Married filing jointly | \$9665 |
| Head of household | \$9665 |

Your Itemized Deductions

You may claim itemized deductions on your Arizona return even if you take a standard deduction on your federal return. For the most part, you may claim those deductions allowable as itemized deductions under the IRC. In some cases, the amount allowed for some deductions may not be the same as the amount allowable for federal purposes. You may have to adjust the amounts shown on your completed federal Form 1040, Schedule A. See Form 140 Schedule A, *Itemized Deduction Adjustments* to figure if you have to make any adjustments.

To figure your itemized deductions, you must complete a federal Form 1040, Schedule A. Then, if required, complete Form 140, Schedule A, *Itemized Deduction Adjustments*. If you do not have to complete Form 140, Schedule A, *Itemized Deduction Adjustments*, enter the amount from federal Form 1040, Schedule A, on Form 140, line 16.

NOTE: If you itemize, you must attach a copy of the completed federal Schedule A to your Arizona return. If itemizing, check box **16**I.

Line 17 - Personal Exemptions

The amount you may claim as a personal exemption depends on your filing status. If married, the amount you may claim as a personal exemption also depends on whether you or your spouse claim dependents. You may use the chart below to figure your personal exemption. If married, you may also use Form 202, *Personal Exemption Allocation Election*, to figure your personal exemption.

| Personal Exemption Chart | |
|---|-------------------------------------|
| If you checked filing status: | Enter: |
| • Single (Box 7) | \$2,100 |
| • Married filing joint return (Box 4) and claiming no dependents (Box 10) | \$4,200 |
| • Married filing joint return (Box 4) and claiming at least one dependent (Box 10 excluding persons listed on Page 2, line A3a) | |
| • Head of household and you are not married (Box 5) | \$4,200 |
| • Head of household and you are a married person who qualifies to file as head of household (Box 5) | \$3,150, or Complete Form 202 |
| • Married filing separate return (Box 6) with neither spouse claiming any dependents (Box 10) | ~ I |
| • Married filing separate return (Box 6) with one spouse claiming at least one dependent (Box 10 excluding persons listed on Page 2, line A3a) | \$3,150, or Complete Form 202 |

A married couple who does not claim any dependents may take one personal exemption of \$4,200. If the husband and wife file separate returns, either spouse may take the entire \$4,200 exemption, or the spouses may divide the \$4,200 between them. You and your spouse must complete Form 202 if either you or your spouse claim a personal exemption of more than \$2,100. If you and your spouse do not complete Form 202, you may take an exemption of only \$2,100 (one-half of the total \$4,200).

A married couple who claims at least one dependent may take one personal exemption of \$6,300. If the husband and wife file separate returns, either spouse may take the entire \$6,300 exemption, or the spouses may divide the \$6,300 between them. You and your spouse must complete Form 202 if either you or your spouse claim a personal exemption of more than \$3,150. If you and your spouse do not complete Form 202, you may take an exemption of only \$3,150 (onehalf of the total \$6,300).

If you are a married person who qualifies to file as a head of household, you may take the entire \$6,300 personal exemption or you may divide the exemption with your spouse. You and your spouse must complete Form 202 if either you or your spouse claim a personal exemption of more than \$3,150. If you and your spouse do not complete Form 202 you may take an exemption of only \$3,150 (onehalf of the total \$6,300).

The spouse who claims more than one-half of the total personal exemption must attach the original Form 202 to his or her return. The spouse who claims less than one-half of the total personal exemption must attach a copy of the completed Form 202 to his or her return.

Line 18 - Arizona Taxable Income

Subtract lines 16 and 17 from line 15 and enter the difference. Use this amount to calculate your tax using Tax Table X or Y or the Optional Tax Tables.

Line 19 - Tax Amount

Enter the tax from either Tax Table X or Y or the Optional Tax Tables. If your taxable income is less than \$50,000, use the Optional Tax Table. If your taxable income is \$50,000 or more, use Tax Table X or Y.

Line 20 - Tax From Recapture of Credits From Arizona Form 301

Enter the amount of tax due from recapture of the credits from Form 301, Part II, line 35.

Line 21 - Subtotal of Tax

Add lines 19 and 20.



e-file software will let you know if you are eligible and will figure the credit for you.

Line 22 - Family Income Tax Credit

You may take this credit if your income does not exceed the maximum income allowed for your filing status.

- Complete Steps 1, 2, and 3 to see if you qualify for this credit.
- If you qualify to take this credit, complete Worksheet II in Step 4.

Step 1

Complete Worksheet I below.

| | Worksheet I |
|----|-------------------------------------|
| 1. | Enter the amount from Form 140, |
| | page 1, line 15. |
| 2. | Enter the amount from Form 140, |
| | page 2, line C17. |
| 3. | Add lines 1 and 2. Enter the total. |

Step 2

Look at the following tables. Find your filing status.

- Use Table I if married filing a joint return.
- Use Table II if head of household.
- Use Table III if single or married filing a separate return.

Step 3

- Look at column (a) labeled "number of dependents" and find the number of dependents you are claiming (Form 140, page 1, box 10 excluding persons listed on Page 2, line A3a).
- Find the maximum income [in column (b)] for the number of dependents you are claiming.
- Compare that income [the amount in column (b)] with the income listed in Step 1 on Worksheet I, line 3.

If the amount entered in Step 1 on Worksheet I, line 3 is equal to or less than the maximum income allowed for the number of dependents you are claiming on Form 140, page 1, box 10, excluding persons listed on Page 2, line A3a, you qualify to take this credit. To figure your credit, complete Step 4.

| Table I Married Filing Joint Return | | |
|---|-------------------|--|
| Column (a) | Column (b) | |
| Number of dependents you are claiming on Form 140, page 1, box 10 excluding persons listed on Page 2, line A3a. | Maximum Income | |
| • 0 or 1 | \$20,000 | |
| • 2 | \$23,600 | |
| • 3 | \$27,300 | |
| • 4 or more | \$31,000 | |

| Table II Head of Household | | |
|---|------------|--|
| Column (a) | Column (b) | |
| Number of dependents you are claiming | Maximum | |
| on Form 140, page 1, box 10 excluding persons listed on Page 2, line A3a. | Income | |
| • 0 or 1 | \$20,000 | |
| • 2 | \$20,135 | |
| • 3 | \$23,800 | |
| • 4 | \$25,200 | |
| • 5 or more | \$26,575 | |

| Table III Single or Married Filing Separate Return | | |
|---|-------------------|--|
| Column (a) | Column (b) | |
| Number of dependents you are claiming on Form 140, page 1, box 10 excluding persons listed on Page 2, line A3a. | Maximum Income | |
| • 0 or more | \$10,000 | |

Step 4

If you qualify to take the credit, complete Worksheet II.

| Worksheet II You must complete Steps 1 through 3 before you complete Worksheet II. | | |
|--|---|--|
| 1. | Enter the number of dependents you entered on Form 140, page 1, box 10, excluding persons listed on Page 2, line A3a. | |
| 2. | Number of personal exemptions. If you checked filing status 4, enter the number 2 here. If you checked filing status 5, 6, or 7, enter the number 1 here. | |
| 3. | Add lines 1 and 2. Enter the total. | |
| 4. | Multiply the amount on line 3 by \$40. Enter the result. | |
| 5. | If you checked filing status 4 or 5, enter \$240 here. If you checked filing status 6 or 7, enter \$120 here. | |
| 6. | Family income tax credit. Enter the lesser of line 4 or line 5. Also enter this amount on Form 140, page 1, line 22. | |

NOTE: *The family income tax credit will only reduce your tax and cannot be refunded.*

Line 23 - Nonrefundable Credits From Arizona Form 301 or Forms 310, 321, 322, and 323, if Form 301 is Not Required

Complete line 23 if you take any of the following credits. Also make sure that you attach Arizona Form 301 if you are required to complete Form 301 and the appropriate credit form or forms to your return.

1. **Enterprise Zone Credit**. Taxpayers located in a former enterprise zone prior to June 30, 2011, may qualify to claim a second or third year credit for qualified employment positions. See Form 304 for more information.

2. Environmental Technology Facility Credit. You may qualify for this credit if your business incurred expenses in constructing a qualified environmental technology manufacturing facility. Use Form 305 to figure this credit.

3. **Military Reuse Zone Credit.** You may qualify for this credit if you have qualifying net increases in full-time employment within a military reuse zone. Use Form 306 to figure this credit.

4. **Recycling Equipment Credit**. The recycling equipment credit allowable to individuals has been repealed. You may not take this credit for taxable years beginning January 1, 2003 or later. However, the repeal did not affect any credit carryover that accrued prior to the repeal. Use Form 307 to figure any allowable credit carryover.

5. **Credit for Increased Research Activities - Individuals.** You may qualify for this credit if you incurred qualified research expenses for research conducted in Arizona. Be sure to include only the nonrefundable portion on line 23. Use Form 308-I to figure this credit.

6. **Credit for Taxes Paid to Another State or Country.** You may qualify for this credit if you paid tax to Arizona and another state or country on the same income. Use Form 309 to figure your credit. 7. **Credit for Solar Energy Devices.** You may qualify for this credit if you installed a solar energy device in your residence located in Arizona. Use Form 310 to figure this credit.

8. Agricultural Water Conservation System Credit. You may qualify for this credit if you incurred expenses to purchase and install an agricultural water conservation system in Arizona. Use Form 312 to figure this credit.

9. **Pollution Control Credit.** You may qualify for this credit if you purchased depreciable property used in a trade or business to reduce or prevent pollution. Use Form 315 to figure this credit.

10. Credit for Solar Hot Water Heater Plumbing Stub Outs and Electric Vehicle Recharge Outlets. You may qualify for this credit if you installed solar hot water heater plumbing stub outs or electric vehicle recharge outlets in houses or dwelling units you constructed.

The taxpayer that constructed the dwelling may also transfer the credit to a purchaser. Use Form 319 to figure this credit.

11. **Credit for Employment of TANF Recipients.** You may qualify for this credit if you employed TANF recipients during the taxable year. Use Form 320 to figure this credit.

12. Credit for Contributions to Charities That Provide Assistance to the Working Poor. You may qualify for this credit if you made contributions to certain charities that provide help to the working poor. Use Form 321 to figure this credit.

13. **Credit for Contributions Made or Fees Paid to Public Schools.** You may qualify for this credit if you made contributions or paid certain fees to public schools in Arizona. Use Form 322 to figure this credit.

14. Credit for Contributions to Private School Tuition Organizations. You may qualify for this credit if you made contributions to a school tuition organization that provides scholarships or grants to qualified schools. Use Form 323 to figure this credit.

15. Agricultural Pollution Control Equipment Credit. You may qualify for this credit if you are involved in commercial agriculture and incurred expenses to purchase tangible personal property that is primarily used in your trade or business to control or prevent pollution. Use Form 325 to figure this credit.

16. **Credit for Donation of School Site.** You may qualify for this credit if you donated real property and improvements to a school district or a charter school for use as a school or as a site for the construction of a school. Use Form 331 to figure this credit.

17. **Credits for Healthy Forest Enterprises.** You may qualify for these credits if you had net increases in qualified employment positions in a healthy forest enterprise and net training and certifying costs. Use Form 332 to figure these credits.

18. **Credit for Employing National Guard Members.** You may qualify for this credit if you are an employer who has an employee that is a member of the Arizona National Guard if the employee is placed on active duty. Use Form 333 to figure this credit.

19. **Motion Picture Credits.** Motion picture production companies that produce motion pictures, commercials, music videos, or television series completely or partially in Arizona may claim a transferable income tax credit for production costs. To qualify, productions must have been

preapproved by the Arizona Commerce Authority by December 31, 2010. See Form 334 for more information.

20. Credit for Solar Energy Devices - Commercial and Industrial Applications. This credit is available to taxpayers that installed solar energy devices for commercial, industrial, or other nonresidential applications located in Arizona. Use Form 336 to figure this credit.

21. Credit for Investment in Qualified Small Businesses. You may qualify for this credit if you made an investment in a qualified small business. Use Form 338 to figure this credit.

22. Credit for Water Conservation Systems. For calendar year filers, 2011 was the last year to establish a new credit for a water conservation system. Fiscal year filers with an ending date after December 31, 2011, could not establish a new credit in 2011. Carryovers will be allowed for no more than 5 succeeding taxable years. Use Form 339 to figure this credit.

23. Credit for Donations to the Military Family Relief Fund. You may qualify for this credit if you made a cash contribution to the Arizona Military Family Relief Fund during the taxable year. Use Form 340 to figure this credit.

24. **Renewable Energy Production Tax Credit.** You may qualify for this credit if you produced electricity using a qualified energy resource. Use Form 343 to figure this credit.

25. **Solar Liquid Fuel Credit.** You may qualify for this credit if you incurred expenses for research and development costs associated with solar liquid fuel. Use Form 344 to figure this credit.

26. **Credit for New Employment.** For taxable years beginning from and after June 30, 2011, you may qualify for this credit if your business had a net increase in qualified employment positions. Use Form 345 to figure this credit.

27. Additional Credit for Increased Research Activities for Basic Research Payments. You may qualify for this credit for qualified basic research payments for research conducted in Arizona. Approval by the Department of Revenue is required prior to claiming this credit. Use Form 346 to figure this credit.

28. **Credit for Qualified Health Insurance Plans.** You may qualify for this credit if your business provided qualified health insurance plans or made contributions to health savings accounts (HSA) for its employees who are Arizona residents. Use Form 347 to figure this credit.

29. Credit for Contributions to Certified School Tuition Organization (for the amounts that exceed the allowable credit on AZ Form 323). You many qualify for this credit if you made contributions to school tuition organization(s) that exceed the allowable credit amount on AZ Form 323. Use Form 348 to figure this credit.

Compute your credit on the appropriate form. Then, if required, complete Form 301 and enter the amount from Form 301, Part II, line 68 on Form 140, line 23.

The total amount of credits on line 23 cannot reduce your tax below zero. These credits are not refundable credits.

Attach Arizona Form 301, along with any supporting documents, to your return.

Line 24 - Credit Type

| If you entered an amount on line 23, write the form number of each credit claimed. | | |
|--|--------------------------|--|
| If you are claiming: | Write form number: | |
| 1. Enterprise Zone Credit | 304 | |
| 2. Environmental Technology Facility Credit | 305 | |
| 3. Military Reuse Zone Credit | 306 | |
| 4. Recycling Equipment Credit | 307 | |
| 5. Credit for Increased Research Activities - Individuals | 308 | |
| 6. Credit for Taxes Paid to Another State or Country | 309 | |
| 7. Credit for Solar Energy Devices | 310 | |
| 8. Agricultural Water Conservation System Credit | 312 | |
| 9. Pollution Control Credit | 315 | |
| Credit for Solar Hot Water Heater Plumbing Stub Outs and Electric Vehicle Recharge Outlets | 319 | |
| 11. Credit for Employment of TANF Recipients | 320 | |
| 12. Credit for Contributions to Charities That Provide Assistance to the Working Poor | 321 | |
| 13. Credit for Contributions Made or Fees Paid to Public Schools | 322 | |
| 14. Credit for Contributions to Private School Tuition Organizations | 323 | |
| 15. Agricultural Pollution Control Equipment Credit | 325 | |
| 16. Credit for Donation of School Site | 331 | |
| 17. Credits for Healthy Forest Enterprises | 332 | |
| 18. Credit for Employing National Guard Members | 333 | |
| 19. Motion Picture Credits | 334 | |
| 20. Credit for Solar Energy Devices - Commercial and Industrial Applications | 336 | |
| 21. Credit for Investment in Qualified Small Businesses | 338 | |
| 22. Credit for Water Conservation Systems | 339 | |
| 23. Credit for Donations to the Military Family Relief Fund | 540 | |
| 24. Renewable Energy Production Tax Credit | 343 | |
| 25. Solar Liquid Fuel Credit | 344 | |
| 26. Credit for New Employment | 345 | |
| 27. Additional Credit for Increased Research Activities for Basic Research Payments | 346 | |
| 28. Credit for Qualified Health Insurance Plans | 347 | |
| 29. Credit for Contribution to Certified School Tuition Organization | 348 | |

Line 25 - Clean Elections Fund Tax Credit

NOTE: Arizona laws repealed section 16-954, effective August 2, 2012, which allowed a taxpayer to claim a credit for a donation made to the Citizens Clean Election Fund on their income tax return. If you donate to the fund prior to August 2, 2012, you may take a credit for that contribution.

For 2012, you may claim a credit for:

- Donations made directly to the fund during 2012 but prior to August 2, 2012.
- A donation made to the fund on your 2011 income tax return that you filed prior to August 2, 2012.

Complete the following worksheet to figure your credit.

| Worksheet for Calculating the 2012 Clean Elections Fund Tax Credit | | |
|---|---|--|
| 1. | Enter the amount donated directly to the fund during 2012, but prior to August 2, 2012. | |
| 2. | If you filed your 2011 return prior to August 2, 2012, enter the amount donated to the fund with your 2011 tax form. | |
| 3. | Add line 1 and line 2. Enter the total. | |
| 4. | Enter the amount from Form 140, page 1, line 21. | |
| 5. | Enter the amount from Form 140, page 1, line 22. | |
| 6. | Enter the amount from Form 140, page 1, line 23. | |
| 7. | Add line 5 and line 6. Enter the total. | |
| 8. | Subtract line 7 from line 4. | |
| 9. | Multiply line 8 by 20% (.20). | |
| 10. | Enter \$670 if single, head of household or married filing separate. Enter \$1,340 if married filing joint. | |
| 11. | Enter the larger of line 9 or line 10. | |
| 12. | Enter the smaller of line 3, line 8, or line 11 here and also on Form 140, page 1, line 25. | |
| NOTE: This credit will only reduce your tax and cannot be | | |

NOTE: This credit will only reduce your tax and cannot be refunded. You may not carry forward any amount of unused credit.

Line 26 - Balance of Tax

Subtract lines 22, 23 and 25 from line 21. Enter the difference. If the sum of lines 22, 23 and 25 is more than line 21, enter "0" here.

Totaling Payments and Credits

Line 27 - Arizona Income Tax Withheld

Enter the Arizona income tax withheld shown on the Form(s) W-2 from your employer(s). Also enter the Arizona income tax withheld shown on your Form(s) 1099-R (distributions from pensions, annuities, etc.). Do not include any income tax withheld for another state. Attach the Form(s) W-2 and 1099-R after the last page of your return.

NOTE: You should receive your Form(s) W-2 no later than January 31. If you did not receive a Form W-2 or you think your Form W-2 is wrong, contact your employer.

Line 28 - Arizona Estimated Tax Payments for 2012 and Amount Applied From Your 2011 Return

Use this line if you did any of the following.

- 1. Made estimated income tax payments to Arizona for 2012.
- 2. Applied any of your refund from your 2011 Arizona return to 2012 estimated taxes for Arizona.

Enter the total amount paid and/or applied to 2012 taxes.

NOTE: If you made joint Arizona estimated payments for 2012, but are filing separate 2012 Arizona income tax returns, see the department's Income Tax Ruling ITR 02-3, Allocating Joint Estimated Payments to Separate Returns, at www.azdor.gov and click on Legal Research then click on Rulings.

Line 29 - 2012 Arizona Extension Payment (Form 204)

Use this line to report the payment you sent with your extension request or the electronic extension payment you made using www.aztaxes.gov.

Line 30 - Increased Excise Tax Credit

You may take this credit if you meet all of the following:

- You meet the income threshold for your filing status. 1.
- 2. You are not claimed as a dependent by any other taxpayer.
- 3. You were not sentenced for at least 60 days of 2012 to a county, state or federal prison.

If you are married filing a joint return, or a head of household, you may take this credit if the amount on Form 140, page 1, line 12, is \$25,000 or less. If you are single or married filing a separate return, you may take this credit if the amount on Form 140, page 1, line 12 is \$12,500 or less.

To figure your credit, complete the following worksheet.

NOTE: *Do not complete the following worksheet if you are* claiming the property tax credit on Form 140PTC. Use Form 140PTC to figure both the credit for increased excise taxes and the property tax credit. If you are claiming both the credit for increased excise taxes and the property tax credit, enter the increased excise tax credit from Form 140PTC, page 1, line 17, here and enter the property tax credit from Form 140PTC, page 1, line 15, on line 31.

| Credit for Increased Excise Taxes | s Wo | rkshee | et |
|---|------|--------|-----------|
| If you checked filing status 4 or 5, is the amount on Form 140, page 1, line 12, \$25,000 or less? | Ye | s 1 | one No |
| If you checked filing status 6 or 7, is the amount on Form 140, page 1, line 12, \$12,500 or less? | | | |
| If you checked no, STOP. You do this credit. If you checked yes, comp this worksheet. | | | |
| 1. Enter the number of dependents you entered on Form 140, page 1, box 10, excluding persons listed on Page 2, line A3a. Also exclude any dependent that is not an Arizona resident. | | | |
| 2. Number of personal exemptions. If you checked filing status 4, enter the number 2 here. If you checked filing status 5, 6, or 7, enter the number 1 here. | | | |
| 3. Add lines 1 and 2. Enter the total. | | | |
| 4. Multiply the amount on line 3 by \$25. Enter the result. | | | |
| 5. Maximum credit. | \$ | 100 | 00 |
| 6. Enter the smaller of line 4 or line 5 here and also enter on Form 140, page 1, line 30. | | | |

NOTE: *The credit cannot exceed \$100 per household. Do* not claim this credit if someone else in your household has already claimed \$100 of the credit. If someone else in your household has claimed less than \$100, you may claim the credit as long as all credit claims filed from your household do not exceed \$100.

Line 31 - Property Tax Credit

You may take the property tax credit if you meet all the following.

You were either 65 or older in 2012 or, if under age 65, 1. you were receiving SSI Title 16 income from the Social Security Administration.

NOTE: SSI Title 16 income is not the normal Social Security disability.

- 2. You were an Arizona resident for the full year in 2012.
- 3.
- You paid property tax on your Arizona home in 2012. You paid rent on taxable property for the entire year or you did a combination of both.
- If you lived alone, your total household income was 4. under \$3,751. If you lived with others, the total household income was under \$5,501. To see what income is included in household income, see the Form 140PTC instructions.

Complete Form 140PTC to figure your credit. Enter the amount from Form 140PTC, page 1, line 15.

Attach Form 140PTC to your return.

Tax Tip: To claim a property tax credit, you must file your claim or extension request by April 15, 2013. You cannot claim this credit on an amended return if you file the amended return after the due date of your return.

Line 32 - Other Refundable Credits

Enter the total amount of refundable credits you are claiming from the following:

- Form 308-I, Credit for Increased Research Activities -Individuals, and/or
- Form 342, Credit for Renewable Energy Industry

If you enter an amount on this line, be sure you check the box or boxes to show which credit(s) you are claiming. Also be sure to attach the credit claim form (308-I or 342) to your return when you file.

Credit for Increased Research Activities - Individuals (Form 308-I)

You may qualify for the refundable increased research activities credit if you incurred qualified research expenses for research conducted in Arizona. For more information about this credit, and to see whether you may claim a refund of this credit, see Arizona Form 308-I.

If you are claiming a refund of the increased research activities credit from Form 308-I, enter the amount from Form 308-I, Part IV, line 31, here.

Credit for Renewable Energy Industry (Form 342)

You may qualify for the refundable renewable energy industry credit if you expanded or located a qualified renewable energy operation in Arizona. For more information about this credit, see Arizona Form 342.

If you are claiming the credit for renewable energy industry, from Form 342, enter the amount from Form 342, Part VI, line 18, here.

NOTE: If you are claiming a refundable credit from both Form 308-I and Form 342, add the amount from Form 308-I, Part IV, line 31 to the amount from Form 342, Part VI, line 18 and enter the total on Form 140, page 1, line 32.

Line 33 - Total Payments and Refundable Credits

Add lines 27 through 32. Enter the total.

Also, do the following if you computed your 2012 tax under Arizona's claim of right provisions.

- 1. Write "A.R.S. § 43-1029" and the amount of the prior year tax reduction in the space to the left of your total payment amount.
- 2. Include the credit for the prior year tax reduction in the total entered on line 33.
- 3. Attach a schedule explaining the amounts repaid and the computation of the prior year tax reduction.

For more information on Arizona's claim of right provisions, see Individual Income Tax Procedure *ITP 95-1* at www.azdor.gov and click Legal Research and then click on Procedures.

Figuring Your Overpayment or Tax Due

Line 34 - Tax Due

If line 26 is more than line 33, you have tax due. Subtract line 33 from line 26. Skip lines 35, 36 and 37.

Line 35 - Overpayment

If line 33 is more than line 26, subtract line 26 from line 33. Complete lines 36 and 37.

Line 36 - Amount of Line 35 to Apply to 2013 Estimated Tax

If you want all or part of your refund applied to next year's estimated taxes, enter that amount.

NOTE: If you apply any of the amount shown on line 35 to 2013, you cannot use that amount to pay any tax that is later found to be due for 2012. You also may not claim a refund for that amount until you file your 2013 return.

Line 37 - Balance of Overpayment

Subtract line 36 from line 35 to determine your overpayment balance before voluntary gifts and any estimated payment penalty.

Making Voluntary Gifts

You can make voluntary gifts to each of the funds shown below. A gift will reduce your refund or increase the amount due with your return.

NOTE: *If you make a gift, you cannot change the amount of that gift later on an amended return.*

Line 38 - Aid to Education Fund

You may give some or all of your refund to the Arizona Aid to Education Fund. You may also give more than your entire refund. If you send in additional money with your return, include that amount on line 53. Enter the amount you want to donate on line 38.

Gifts go to the Arizona Assistance for Education Fund. The Arizona Board of Education will distribute money in this fund to school districts.

Line 39 - Arizona Wildlife Fund

You may give some or all of your refund to the Arizona Wildlife Fund. You may also give more than your entire refund. If you send in additional money with your return, include that amount on line 53. Enter the amount you want to donate on line 39.

Your gift to the Arizona Wildlife Fund helps protect wildlife in the state. Many species like bald eagles, Apache trout and black-footed ferrets benefit from your gifts to this fund. Gifts are also used to improve areas for watching wildlife statewide.

Line 40 - Child Abuse Prevention Fund

You may give some or all of your refund to the Arizona Child Abuse Prevention Fund. You may also give more than your entire refund. If you send in additional money with your return, include that amount on line 53. Enter the amount you want to donate on line 40.

Gifts go to the Arizona Child Abuse Prevention Fund. This fund provides financial aid to community agencies for child abuse prevention programs.

Line 41 - Domestic Violence Shelter Fund

You may give some or all of your refund to the Domestic Violence Shelter Fund. You may also give more than your entire refund. If you send in additional money with your return, include that amount on line 53. Enter the amount you want to donate on line 41.

Gifts go to the Domestic Violence Shelter Fund. This fund provides financial aid to shelters for victims of domestic violence.

Line 42 - I Didn't Pay Enough Fund

You may give some or all of your refund to the I Didn't Pay Enough Fund. You may also give more than your entire refund. If you send in additional money with your return, include that amount on line 53. Enter the amount you want to donate on line 42.

Gifts that you make to the I Didn't Pay Enough Fund will aid the state by going to the Arizona general fund.

Line 43 - National Guard Relief Fund

You may give some or all of your refund to the National Guard Relief Fund. You may also give more than your entire refund. If you send in additional money with your return, include that amount on line 53. Enter the amount you want to donate on line 43.

Gifts go to the National Guard Relief Fund. This fund provides financial aid to families of Arizona National Guard members when the National Guard member is placed on active duty and is serving in a combat zone.

Line 44 - Neighbors Helping Neighbors Fund

You may give some or all of your refund to the Neighbors Helping Neighbors Fund. You may also give more than your entire refund. If you send in additional money with your return, include that amount on line 53. Enter the amount you want to donate on line 44.

Gifts go to the Neighbors Helping Neighbors Fund. This fund provides eligible recipients with emergency aid in paying energy utility bills and conserving energy.

Line 45 - Special Olympics Fund

You may give some or all of your refund to the Special Olympics Fund. You may also give more than your entire refund. If you send in additional money with your return, include that amount on line 53. Enter the amount you want to donate on line 45.

Gifts go to the Special Olympics Fund. This fund helps provide programs of the Arizona Special Olympics.

Line 46 - Veterans' Donations Fund

You may give some or all of your refund to the Veterans' Donations Fund. You may also give more than your entire refund. If you send in additional money with your return, include that amount on line 53. Enter the amount you want to donate on line 46.

Gifts go to the Veterans' Donations Fund, which may be used for veterans in Arizona.

Line 47 - Political Gift

Gifts go to one of the following political parties.

- Americans Elect
- Democratic
- Green
- Libertarian
- Republican

You may give some or all of your refund to a political party. You may also give more than your entire refund. If you send in additional money with your return, include that amount on line 53. Enter the amount you want to donate on line 47.

Line 48 - Political Party

Check the box for the political party to which you wish to give. Select only one party. If you do not select a political party, the department will return the amount on line 47.

Line 49 - Estimated Payment Penalty and MSA Withdrawal Penalty

Estimated Payment Penalty

NOTE: Do not complete Form 221, Underpayment of Estimated Tax by Individuals, *if the amount on Form 140, page 1, line 27, is more than the amount on Form 140, page 1, line 26. If the amount on Form 140, page 1, line 27, is more than the amount on Form 140, page 1, line 26, skip line 49, unless you must report an MSA penalty.*

| You must have ma payments during 2012 | | nated income tax |
|--|---------------|------------------|
| Your filing status is: | AND | AND |
| _ | Your Arizona | Your Arizona |
| | gross income | gross income for |
| | for 2011 was | 2012 was greater |
| | greater than: | than: |
| Married Filing Joint | \$150,000 | \$150,000 |
| Single | \$75,000 | \$75,000 |
| Head of Household | \$75,000 | \$75,000 |
| Married Filing | \$75,000 | \$75,000 |
| Separate | | |

If you report as a farmer or fisherman for federal purposes, you were not required to make estimated payments during 2012 if the following apply.

1. You are a calendar year filer. You file your Arizona return by March 1, 2013. You pay in full the amount stated on your return as owed.

2. You are a fiscal year filer. You file your Arizona return by the first day of the third month after the end of your fiscal year. You pay in full the amount stated on your return as owed.

If the above applies, check Box 2 on line 50 and do not complete Form 221.

An individual who fails to make the required estimated payments is subject to penalty on any estimated tax payment that is late or underpaid.

Complete and attach Form 221, *Underpayment of Estimated Tax by Individuals*, to determine if any penalty is due. Enter the total penalty from Form 221.

MSA Withdrawal Penalty

You must pay a withdrawal penalty if you made an MSA withdrawal during 2012 and all of the following apply.

- 1. You used the amount withdrawn for purposes other than to pay for qualified medical expenses.
- 2. You made the withdrawal on a day other than the last business day of the year.
- 3. The withdrawal is not subject to the federal withdrawal penalty.

The penalty is equal to 10% (.10) of the withdrawal. The withdrawal penalty is not subject to abatement. You must remit this penalty with your income tax return filed for the year in which you made the withdrawal.

Multiply the amount of your withdrawal subject to penalty by 10% (.10). Enter the result.

The following withdrawals are not subject to the penalty.

- 1. Any withdrawal subject to the federal withdrawal penalty.
- 2. Withdrawals made from your MSA on the last business day of the tax year.
- 3. Any withdrawal made by an account holder who is at least age 59 1/2 when he or she makes the withdrawal.

NOTE: *The following are not withdrawals. Do not enter a penalty for any of the following.*

- Amounts from the MSA used to pay qualified medical expenses
- A qualified return of excess contributions
- A qualified rollover
- The fair market value of an MSA received by a surviving spouse who was the deceased account holder's named beneficiary

For more information about the above items, see the department's Pub 542, Medical Savings Accounts, at www.azdor.gov and click on Publications.

Line 50 -

Box 1 - Check box 1 if any of the following applies to you:

- 1. You checked the box on line 1 of Form 221.
- 2. You completed the annualized income worksheet on Form 221.
- 3. You elected to be treated as a nonresident alien on your federal income tax return. You made three estimated payment installments. Your first installment equaled 50% of the total of all of your required installments.

Box 2 - If you are an individual who for federal purposes reports as a farmer or fisherman, check box 2.

Box 3 - If you completed and attached Form 221, check box 3.

Box 4 - If you included an MSA penalty on line 49, check box 4.

Figuring Your Refund or Tax Due

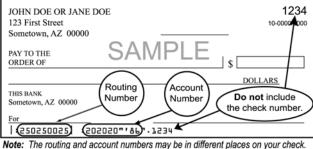
Line 52 - Refund



You can get your refund in as little as 7 to 10 days when you e-file and use direct deposit.

Subtract line 51 from line 37. Enter your refund on line 52 and skip line 53.

Sample Check



If you owe money to any Arizona state agency, court, county, incorporated city or town and certain federal agencies, your refund may go to pay some of the debt. If so, the department will let you know by letter.

Tax Tip: If you change your address before you get your refund, let the department know. Write to: Refund Desk, Arizona Department of Revenue, 1600 W Monroe, Phoenix, AZ 85007. Include your SSN in your letter.

Direct Deposit of Refund

Complete the direct deposit line if you want us to directly deposit the amount shown on line 52 into your account at a bank or other financial institution (such as a mutual fund, brokerage firm or credit union) instead of sending you a check.

NOTE: Check the box on line 52A if the direct deposit will ultimately be placed in a foreign account. If you check box 52A, do not enter your routing or account numbers. If this box is checked, we will not direct deposit your refund. We will send you a check instead.

Why Use Direct Deposit?

- You will get your refund fast even faster if you e-file!
- Payment is more secure since there is no check to get lost.
- It is more convenient. No trip to the bank to deposit your check.
- Saves tax dollars. A refund by direct deposit costs less to process than a check.

NOTE: We are not responsible for a lost refund if you enter the wrong account information. Check with your financial institution to get the correct routing and account numbers and to make sure your direct deposit will be accepted.

Routing Number

MAKE SURE YOU ENTER THE CORRECT ROUTING NUMBER

The routing number must be 9 digits. The first 2 digits must be 01 through 12 or 21 through 32. Otherwise, the direct deposit will be rejected and a check sent instead. On the sample check, the routing number is 250250025.

Your check may state that it is payable through a financial institution different from the one at which you have your checking account. If so, **do not** use the routing number on that check. Instead, contact your financial institution for the correct routing number to enter here.

Account Number

MAKE SURE YOU ENTER THE CORRECT ACCOUNT NUMBER.

The account number can be up to 17 characters (both numbers and letters). **DO NOT** include hyphens, spaces or special symbols. Enter the number from left to right and leave any unused boxes blank. On the sample check the account number is 20202086. Be sure **not** to include the check number.

Line 53 - Amount Owed

Add lines 34 and 51. Enter the amount you owe on line 53. If you are making voluntary donations on lines 38 through 47 in excess of your overpayment, enter the difference on line 53. You may pay only with a check, electronic check, money order, or credit card.

Check or money order

NOTE: Attach your check or money order to the front of your return in the lower left hand corner where indicated. Please do not send cash.

Make your check payable to Arizona Department of Revenue. Write your SSN on the front of your check or money order.

The department cannot accept checks or money orders in foreign currency. You must make payment in U.S. dollars.

Electronic payment from your checking or savings account

You can make an electronic payment from your checking or savings account to pay your balance due for 2012. There is no fee to use this method. To make an electronic payment, go to www.aztaxes.gov and click on the "Make a Payment" link. The "E-Check" option in the "Payment Method" dropdown box will debit the amount from the checking or savings account that you specify. If you make an electronic payment from your checking or savings account, you will receive a confirmation number. **Please keep this confirmation number as proof of payment**.

NOTE: You may not make an electronic payment from your checking or savings account if the payment will ultimately be coming from a foreign account. In this case, you must pay by check or money order.

Credit card payment

You can pay with your Visa, MasterCard, Discover, or American Express credit card. Go to www.aztaxes.gov and click on the "Make a Payment" link and choose the credit card option. This will take you to a third party vendor site (provider). The provider **will charge** you a convenience fee based on the amount of your tax payment. The provider will tell you what the fee is during the transaction; you will have the option to continue or cancel the transaction. If you complete the credit card transaction, you will receive a confirmation number. **Please keep this confirmation number as proof of payment.**

Installment Payments

If you cannot pay the full amount shown on line 53 when you file, you may ask to make monthly installment payments. To make this request, complete Arizona Form 140-IA and mail the completed form to the address on the Form 140-IA. **Do not mail Form 140-IA with your income tax return.** You may obtain Arizona Form 140-IA from our web site at www.azdor.gov.

If you cannot pay the full amount shown on line 53, you will be charged interest and may be charged a late payment penalty on the tax not paid by April 15, 2013. To limit the interest and penalty charges, pay as much of the tax as possible when you file your return.

Sign Your Return

You must sign your return. If married filing a joint return, both you and your spouse must sign even if only one had income. Form 140 is not considered a valid return unless you sign it. The department cannot send a refund check without proper signatures on the return.

Instructions Before Mailing

- Make sure your SSN is on your return.
- Be sure you enter your home telephone number in the space provided on the front of your return. If your daytime telephone number is not the same as your home number, also enter a daytime number.
- Check to make sure that your math is correct. A math error can cause delays in processing your return.
- Make sure your NAME is on the return. If you received your return in the mail, use the preprinted label. If the label is not correct, do not use it.
- If claiming **dependent** exemptions, write the number of dependents claimed on the **front** of the return. On page 2 of the return, also write each dependent's name, relationship, SSN, and the number of months that he or she lived in your home.
- If claiming exemptions for qualifying parents or grandparents, write the number of qualifying parents or grandparents claimed on the **front** of the return. On page 2 of the return, also write each parent's or grandparent's name, relationship, SSN, and the number of months that he or she lived in your home.
- Check the **boxes** to make sure you filled in all required boxes.
- If you requested a filing extension, make sure that you check box 82F on page 1 of the return.
- Sign your return and have your spouse sign, if filing jointly.
- Write your SSN on the front of your check. Attach your check to the front of your return in the lower left hand corner where indicated.

The Department of Revenue may charge you \$25 for a check returned unpaid by your financial institution.

- Staple **all** required documents to the back of your return. Please do not use tape. Documents you must attach include those items listed in numbers 1 through 6.
- 1. Attach Form(s) W-2 after the last page of your return. Also attach Form(s) 1099-R after the last page of your return if you had Arizona tax withheld from your pension or annuity.

- 2. Attach Arizona Form 301, applicable credit forms, and your own schedules after page 2 of your return. If itemizing, attach these forms after your Arizona Schedule A and your federal Schedule A.
- 3. If claiming a credit for taxes paid to another state or country, attach a copy of the other state's or country's filed return.
- 4. If you itemize, be sure to attach a copy of the federal Schedule A. Attach the Arizona Schedule A and the federal Schedule A directly after page 2 of your return. Attach other forms and schedules behind the Schedules A.
- 5. If you are claiming a property tax credit, attach a completed Form 140PTC and all required documents.
- 6. If you have tax exempt interest income, be sure to attach a schedule listing the payors and the amount received from each payor.
- Do not send correspondence with your return.

Filing Your Return

Before you mail your return, make a copy of your return. Also make a copy of any schedules that you are sending in with your return. Keep the copies for your records. Be sure that you mail the original and not a copy.

To mail your return, use an envelope that came in your booklet. To avoid delays, if mailing more than one tax return please use separate envelopes for each return.

Where Should I Mail My Return?

If you are sending a payment with this return, use the white address label attached to the envelope. If the envelope or label is missing, send the return to:

Arizona Department of Revenue PO Box 52016 Phoenix AZ 85072-2016

If you are expecting a refund, or owe no tax, or owe tax but are not sending a payment, use the yellow address label attached to the envelope. If the envelope or label is missing, send the return to:

Arizona Department of Revenue PO Box 52138 Phoenix AZ 85072-2138

Put enough postage on the envelope

The U.S. Post Office must postmark your return or extension request by midnight April 15, 2013. A postage meter postmark will not qualify as a timely postmark. *Only a postmark from the U.S. Post Office will qualify.* You may also use certain private delivery services designated by the IRS to meet the "timely mailing as timely filed" rule.

How Long To Keep Your Return

You must keep your records as long as they may be needed for the administration of any provision of Arizona tax law. Generally, this means you must keep records that support items shown on your return until the period of limitations for that return runs out.

The period of limitations is the period of time in which you can amend your return to claim a credit or refund or the department can assess additional tax. A period of limitations is the limited time after which no legal action can be brought. Usually, this is four years from the date the return was due or filed. In some cases, the limitation period is longer than four years. The period is six years from when you file a return if you underreport the income shown on that return by more than 25%. The department can bring an action at any time if a return is false or fraudulent, or you do not file a return. To find out more about what records you should keep, get federal Publication 552.

Where's My Refund?

If you e-filed, you can expect your refund within 2 weeks of the date you e-filed. If you filed a paper return, you can expect your refund within 12 weeks of the date you filed. You can check on your refund by visiting www.azdor.gov and clicking on "Where's my refund?" If you have not received your refund within the noted time frames, you may call one of the numbers listed on the back cover. Before you call, be sure to have a copy of your 2012 tax return on hand. You will need to know your SSN, your filing status and your 5-digit zip code.

Calling the Department

Your tax information on file with the department is confidential. If you want the department to discuss your tax matters with someone other than yourself, you must authorize the department to release confidential information to that person. You may use Form 285 to authorize the department to release confidential information to your appointee. See Form 285 for details.

HOW MUCH INCOME CAN YOU HAVE AND PAY NO TAXES? EXAMPLES

You still have to file a return, but you pay no taxes, if your income is less than the levels shown in the chart below. **For purposes of this chart**, "income" means Arizona adjusted gross income plus the dependent exemption claimed (Form 140, page 1, line 15 plus the amount on Form 140, page 2, line C15; or Form 140A, page 1, line 18, plus the amount on Form 140A, page 1, line 15, or Form 140EZ, page 1, line 6). *To rely on this chart, you must claim the family income tax credit, if you qualify.*

| FILING STATUS | | | | | | | |
|-------------------------|------------|----------------------------|-----------------------------------|-------------------------|--|--|--|
| NUMBER OF DEPENDENTS | SINGLE | MARRIED FILING SEPARATE | UNMARRIED HEAD OF HOUSEHOLD | MARRIED FILING JOINT | | | |
| 0 | \$ 8,482 | \$ 8,482 | N/A | \$ 16,964 | | | |
| 1 | (A) 10,000 | 10,302 | 19,264 | 20,000 | | | |
| 2 | 11,552 | 12,602 | 20,135 | 23,600 | | | |
| 3 | 13,852 | 14,902 | 23,800 | 27,300 | | | |
| 4 | 16,152 | 17,202 | 25,200 | (C) 31,000 | | | |
| 5 | 18,452 | 19,502 | (B) 26,575 | 31,000 | | | |

| | (A) single, \$10,000 income one dependent | (B) unmarried head of household, \$26,575 income*, five dependents | (C) married filing joint, \$31,000 income*, four dependents |
|---------------------------|---|---|---|
| Income* | \$ 10,000 | \$ 26,575 | \$ 31,000 |
| less: Dependent exemption | -2,300 | -11,500 | -9,200 |
| Standard deduction | -4,833 | -9,665 | -9,665 |
| Personal exemption | <u>-2,100</u> \$ 767 | -4,200 | \$ <u>-6,300</u> \$ 5,835 |
| Net taxable income | \$ 767 | \$ 1,210 | \$ 5,835 |
| Tax (optional tax table) | \$ 20 | \$ 32 | \$ 151 |
| less: Family tax credit | <u>-80</u> | <u>-240</u> | <u>-240</u> |
| Tax owed | \$ 0 | \$ 0 | \$ 0 |

*For purposes of these examples, "income" means Arizona adjusted gross income plus the dependent exemption amount claimed.

ARIZONA SCHEDULE

Itemized Deduction Adjustments For Full-Year Residents Filing Form 140

| Attach to your return. | | | |
|------------------------------------|-------------|------------|-------------|
| Your Name as shown on Form 140 | Your Social | Security N | lumber |
| | | | |
| Spouse's Name as shown on Form 140 | Spouse's S | ocial Secu | rity Number |
| | | | |

To itemize on your Arizona return, you must first complete a federal Schedule A. Use Form 140, Schedule A, to adjust the amount shown on the federal Schedule A. Complete Form 140, Schedule A, *only if you are making changes* to the amount shown on the federal Schedule A. *See instructions for details*.

| Adjus | tment to Medical and Dental Expenses | _ | |
|----------|--|--------|----|
| 1 | Medical and dental expenses 0 | 0 | |
| 2 | Amount of medical savings account (MSA) distributions used to pay qualified | | |
| | medical expenses included on line 1 2 | 0 | |
| 3 | Medical expenses allowed to be taken as a federal itemized deduction | - | |
| 4 | Add line 2 and line 3, and enter the result | 0 | |
| 5 | If line 1 is the same as or more than line 4, <i>subtract</i> line 4 from line 1; otherwise, <i>go to line</i> 6 | 5 | 00 |
| 6 | If line 4 is more than line 1, <i>subtract</i> line 1 from line 4 | 6 | 00 |
| | | | |
| - | tment to Interest Deduction | | |
| 7 | If you received a federal credit for interest paid on mortgage credit certificates (from federal Form 8396), | | |
| | enter the amount of mortgage interest you paid for 2012 that is equal to the amount of your 2012 | | |
| | federal credit | 7 | 00 |
| | | | |
| - | tment to Gambling Losses | | |
| 8 | Wagering losses allowed as a federal itemized deduction 8 | | |
| 9 | Total gambling winnings included in your federal adjusted gross income | _ | |
| 10 | Arizona lottery subtraction from Form 140, page 2, line C20 10 0 | _ | |
| 11 | | 0 | |
| 12 | If line 11 is less than line 8, subtract line 11 from line 8; otherwise enter "zero" | 12 | 00 |
| | | | |
| - | tment to Charitable Contributions | | |
| 13 | Amount of charitable contributions for which you are taking a credit under Arizona law | 13 | 00 |
| 041 | | | |
| | Adjustments | | 00 |
| 14 | Amount allowed as a federal itemized deduction that relates to income not subject to Arizona tax | 14 | 00 |
| ۵diue | ted Itemized Deductions | | |
| | Add the amounts on lines 5 and 7 | 0 | |
| 16 | Add the amounts on lines 6, 12, 13 and 14 16 0 | | |
| 17 | Total federal itemized deductions allowed to be taken on federal return | _ | |
| 18 | | 0 | |
| 10 | Add lines 17 and 18 19 0 | - | |
| 20 | | 0 | |
| 20 21 | Arizona itemized deductions: Subtract line 20 from line 19. Enter the result here | \neg | |
| 21 | | 21 | 00 |
| | and on Form 140, page 1, line 16 | 21 | 00 |



You must attach a copy of federal Form 1040, Schedule A to your return if you itemize your deductions.

Who Should Complete This Form?

You may itemize on your Arizona return, even if you do not itemize on your federal return. But, to itemize on your Arizona return, you must first complete a federal Schedule A. Use Form 140, Schedule A, to adjust the amount shown on the federal Schedule A. Complete Form 140, Schedule A, only if you are making changes to the amount shown on the federal Schedule A.

You must attach the federal Form 1040, Schedule A, to this form.

You must complete Form 140, Schedule A, only if any of the following items apply to you.

- 1. You are deducting medical and dental expenses.
- 2. You are claiming a federal credit (from federal Form 8396) for interest paid on mortgage credit certificates.
- 3. You are deducting gambling losses while taking a subtraction for Arizona lottery winnings.
- 4. Your deductions claimed on the federal Schedule A include expenses related to income not subject to Arizona tax.
- 5. You are claiming an Arizona credit for any amount allowed as a charitable contribution.

If any of the above items apply to you, complete a federal Form 1040, Schedule A, and then complete Form 140, Schedule A, *Itemized Deduction Adjustments*, as instructed below.

Do not complete Form 140, Schedule A, *Itemized Deduction Adjustments*, if the above items do not apply to you. If you do not have to complete Form 140, Schedule A, *Itemized Deduction Adjustments*; enter the amount from federal Form 1040, Schedule A, on Form 140, page 1, line 16.

Line-by-Line Instructions

Skip lines 1 through 6 if you are **not** deducting medical and dental expenses.

In most cases, the deduction allowed on the Arizona return will be larger than the deduction allowed on the federal return. On your Arizona return, you do not have to reduce your medical expenses by a percentage of your federal adjusted gross income.

Complete lines 1 through 6 if you are deducting medical and dental expenses. In most cases, you may deduct more medical expenses on your Arizona return than you can deduct on your federal return. Complete lines 1 through 6 to deduct those expenses that were less than 7.5% of your federal adjusted gross income. Also, complete lines 1 through 6 if you had a Medical Savings Account (MSA).

Line 1

Enter the total of your medical and dental expenses. Do not include any expenses that were paid by insurance or other sources. Do not reduce the amount you enter on line 1 by amounts paid from an MSA.

Do not include insurance premiums you paid through an employer-sponsored health insurance plan (cafeteria plan) unless your employer included the premiums in Box 1 of your Form(s) W-2. Also do not include any other medical and dental expenses paid by the plan unless your employer included the amount paid in Box 1 of your Form(s) W-2. If you are self-employed, do not include any amount that you paid for health insurance that you deducted in computing your federal adjusted gross income.

For details about what types of expenses you may deduct, see federal Form 1040, Schedule A.

Line 2

Enter any amount of medical and dental expenses included on line 1 that were paid from your MSA.

Lines 3 through 6

Complete lines 3 through 6 as instructed on the form.

Line 7

Skip line 7 if you are not claiming a credit for interest paid on mortgage credit certificates on your federal return.

If you claimed this credit on your federal return (using Form 8396), you may deduct the amount of mortgage interest you paid in 2012 that is equal to the amount of that credit. Enter the amount of that interest on line 7.

Lines 8 through 12

Skip lines 8 through 12 if you are not deducting gambling losses.

You may deduct wagering losses only to the extent of your wagering gains. You must complete lines 8 through 12 if both of the following apply:

- 1. You took a subtraction for Arizona lottery winnings; and
- 2. You are claiming a deduction for gambling losses.
- Complete lines 8 through 12 as instructed on the form.

Line 13

Skip line 13 if you are **not** taking any credit for an amount allowed as a charitable contribution.

You cannot claim both a deduction and a credit for the same charitable contributions. Enter the amount of charitable contributions for which you are taking a credit. For example:

| If you claimed a credit on AZ Form: | For contributions made to a: | |
|---|--|---|
| 321 | Qualifying Charitable Organizations | You must make an entry here if you deducted the |
| 322 | Contributions Made or Fees paid to Public Schools | amount contributed as an itemized |
| 323 | School Tuition Organization | deduction on federal |
| 331 | School Site Donation | Form 1040, |
| 340 | Donation to Military Family Relief Fund | Schedule A. |
| 348 | Certified School Tuition Organization | |

If you claimed a private school tuition credit on your 2011 return for a contribution that you made during 2012 (see Arizona Form 323), you must make this adjustment on your 2012 return, even though you claimed the credit on your 2011 return.

If you are claiming a credit on your 2012 return for a contribution made during 2013 (see Arizona Forms 323 and 348), you must make this adjustment on your 2013 return, even though you are claiming the credit on your 2012 return.

Line 14

You may not deduct any expense that relates to income not subject to Arizona tax. You must complete line 14 if your federal Schedule A includes such expenses. Such expenses include:

- 1. Interest or other related expenses incurred to purchase or carry U.S. obligations, when the income is not subject to Arizona tax.
- 2. State taxes paid to other states for prior years if you were not an Arizona resident for that prior year.
- 3. Employee business expenses that relate to income not subject to Arizona tax.

This list is not all-inclusive. There may be other items included in your federal Schedule A that you cannot deduct on the Arizona return. Enter the amount of expenses deductible on federal Schedule A that are allocable to income that is not subject to Arizona income tax.

Lines 15 through 21

Complete lines 15 through 21 as instructed on the form.

ARIZONA FORM



Resident Personal Income Tax Return (Short Form)



| our | First N | lame and Middle Initia | l | | | Last Name | | Enter | r Social Sec | urity No. |
|----------------------|------------|--|------------------------|----------------|----------------|---|-------------|------------------------|--------------|-------------|
| | ise's F | irst Name and Middle | Initial <i>(if box</i> | 4 or 6 checl | ked) | Last Name | | your SSN(s). | use's Social | Security No |
| | ent Ho | me Address - number a | and street, r | ural route | Apt. No. | Daytime Phone (<i>with area c</i> | ode) | Home Phone (| with area co | ode) |
| | Town | or Post Office | State | Zip Code | | | REVENU | E USE ONLY. DO | NOT MARK I | N THIS ARE |
| 3 | | | | · | | | | | | |
| N | 4 | Married filing joint r | oturn | | | | | | | |
| PTIONS FILING STATUS | 5 | Head of household | INAIVIE | OF QUALIFYI | NG CHILD OF | R DEPENDENT | | | | |
| S U | 5 [c [| | | Entor onous | o'o nomo (| and Social Sociutity No. above | | | | |
| FILING | 6 L _ [| - | ate return. I | nter spous | e's name a | and Social Security No. above. | 88 | | | |
| 匝 | 7 [| Single | | | | | | | | |
| NS | | Enter the number | | - | check m | ark. | 81 | | 80 | |
| 임 | 8 | Age 65 or over (yo | | ouse) | | | | | | |
| EXEMPTIONS | 9 | Blind (you and/or | • • | | | | | | | |
| EXE | 10 | Dependents. From | | | | | | | | |
| | 11 | Qualifying parents | | | | | | | 40 | |
| 12 | | | | | | | | | 12 | |
| 13 | | | | | - | 00 | | | 13 14 | (|
| 14 | | | | | | • | | | 14 | 0 |
| 15 | | | | | | 0 | | | 15 | |
| 16 17 | | | - | | | e number in box 11 by \$10,000 | | | 17 | |
| 18 | | | , e | | | | | | 18 | ĺ |
| 19 | | | | | | nter \$9,665. If you checked bo | | | 19 | ĺ |
| 20 | | | | - | | | | | 20 | 0 |
| 21 | | • | | | | ess than zero, <i>enter zero.</i> If \$50,000 | | | 21 | 0 |
| 22 | | | | | | | | | 22 | 0 |
| 23 | Fam | ly income tax credit (fr | om worksheet | on page 8 of | the instruct | ions) | | | 23 | 0 |
| 24 | | | | | | | | | 24 | 0 |
| 25 | Clea | n Elections Fund Tax 0 | Credit for dor | nations mad | e prior to A | August 2, 2012 (from worksheet o | n page 8 of | the instructions) . | 25 | (|
| 26 | Bala | nce of tax: Subtract lin | e 25 from line | 24. If line 25 | is more that | n line 24, <i>enter zero</i> | | | 26 | (|
| 27 | Arizo | na income tax withhel | d during 201 | 2 | | | | | 27 | (|
| 28 | 2012 | Arizona extension pay | ment (Form | 204) | | | | | 28 | |
| 29 | | | - | | | ructions) | | | 29 | 0 |
| 30 | | • | - | | | | | | 30 | 0 |
| 31 | | | | | | | | | 31 | 0 |
| 32 | | - | | | | 26, and enter amount of tax due. S | | | 32 | 0 |
| 33 | | | is larger than I | ine 26, subtra | ct line 26 fr | om line 31, and enter the amount of | f overpayme | ent | 33 | 0 |
| 34 | | oluntary Gifts to: | 24 | | 00 | A 1 | 25 | 00 | 2 | |
| | | Education | | | 00 | Arizona Wildlife | 35 | 00 | - | |
| | | 't Pay Enough Fund | | | 00 | Domestic Violence Shelter National Guard Relief Fund | 37 | 00 | - | |
| | | bors Helping Neighbors | | | 00 | Special Olympics | 41 | 00 | - | |
| | | ans' Donations Fund | | | 00 | Political Gift | 43 | 00 | - | |
| 44 | | | | | ans Elect 4 | 42 Democratic 443 Green 44 | | | | |
| 45 | | • | | | | | | - | 45 | 0 |
| 46 | | | - | | | ount owed on line 47 | | | 46 | C |
| | | t Deposit of Refund: Cl OUTING NUMBER | neck box 46A | if your deposi | t will be ulti | mately placed in a foreign account | | | | |
| | 98 | | | | | | | Checking or Savings | | |
| 47 | AMC | UNT OWED: Add lines | s 32 and 45. I | Make check p | ayable to l | Arizona Department of Revenue; | | | 47 | C |
| | | λ. | | | | | | | | |
| | | | | | | I ON THE REVERSE SIDE OF | | | | |

| | 1 |
|--------------------------------|--------------------------|
| Your Name (as shown on page 1) | Your Social Security No. |
| | |
| | |

PART A: Dependents, Qualifying Parents and Grandparents - do not list yourself or spouse

| 1 | List children and other dependents. If more space is needed, attach a separate sheet. | | | | | | | | |
|---|---|----------------------------------|----------------------------------|----------------|----------------------|------------------------|----|--|--|
| • | | NO. OF MONTHS LIVED | | | | | | | |
| | FIRST AND LAST NAME | SOCIAL SECURITY NO. RELATIONSHIP | | | RELATIONSHIP | IN YOUR HOME IN 2012 | | | |
| | | | | | | | | | |
| | | | | | | | | | |
| | | | | | | | | | |
| | | | | | | | | | |
| | | | | | | | | | |
| | | | | | | | | | |
| | | | | | | | | | |
| | | | | | | | | | |
| 2 | Enter total number of persons listed in A1 | here and on | the from | t of this form | , box 10 | TOTAL | A2 | | |
| 3 | a Enter the names of the dependents lister page 6 of the instructions. | ed above who | o do not | qualify as yo | our dependent on yo | ur federal return. See | | | |
| | | | | | | | | | |
| | b Enter dependents listed above who wer | e not claime | d on you | r federal retu | urn due to education | credits: | | | |
| | | | | | | | | | |
| | List qualifying parents and grandparents. | If more space | e is nee | ded, attach | a separate sheet. | | | | |
| | | | | | | | | | |
| | You cannot list the same person here and also on line A1. For information on who is a qualifying parent or grandparent, see page 6 of the instructions. | | | | | | | | |
| | FIRST AND LAST NAME | | SOCIAL SECURITY NO. RELATIONSHIP | | | IN YOUR HOME IN 2012 | | | |
| | | | | | | | | | |
| | | | | | | | | | |
| | | 1 | 1 | 1 | | | | | |

PART B: Last Name(s) Used in Prior Years – if different from name(s) used in current year

B6

| IERE | | | | lare that to the best of my knowledge and belief, they are true, information of which preparer has any knowledge. |
|--------|-------------------------------------|---------|---------------|---|
| L Z | YOUR SIGNATURE | | DATE | OCCUPATION |
| | SPOUSE'S SIGNATURE | | DATE | SPOUSE'S OCCUPATION |
| PLEASE | PAID PREPARER'S SIGNATURE | DATE | FIRM'S NAME (| PREPARER'S IF SELF-EMPLOYED) |
| Р | PAID PREPARER'S TIN PAID PREPARER'S | ADDRESS | | PAID PREPARER'S PHONE NO. |

If you are sending a payment with this return, mail to Arizona Department of Revenue, PO Box 52016, Phoenix, AZ, 85072-2016.

If you are expecting a refund or owe no tax, or owe tax but are not sending a payment, mail to Arizona Department of Revenue, PO Box 52138, Phoenix, AZ, 85072-2138.

1

2012 Resident Personal Income Tax Return (Short Form)

<u>Arizona Form</u> 140A

e-file Leave the Paper Behind - e-file!

- Quick Refunds
- Accurate
- Proof of Acceptance
- Free **

No more paper, math errors, or mailing delays when you *e-file*!

Refunds in as little as 7 to 10 days with direct deposit option.

e-file today, pay by April 15, 2013, to avoid penalties and interest.

e-file through an Authorized IRS/DOR *e-file* provider or by using your personal computer and the Internet. Visit our web site at www.azdor.gov for a listing of approved *e-file* providers and on-line filing sources.

** For free *e-file* requirements, check out our web site at www.azdor.gov.

Who Can Use Form 140A?

You can use Form 140A to file for 2012 if **all** of the following apply to you.

- You (and your spouse if married filing a joint return) are full year residents of Arizona.
- Your Arizona taxable income is less than \$50,000, regardless of your filing status.
- You are not making any adjustments to income.
- You do not itemize deductions.
- The only tax credits you will claim are:

The family income tax credit,

The property tax credit,

The credit for increased excise taxes,

The Clean Elections Fund tax credit for donations made prior to August 2, 2012.

• You are **not** claiming estimated tax payments.

NOTE: *Do not* use Form 140A if you are an active duty military member. You may subtract all of your active duty military pay included in your federal adjusted gross income, but you cannot do this on Form 140A. To take this subtraction, you must file your 2012 return using Form 140. For more information, see Form 140 instructions.

Do You Have to File?

| Arizona Filing Requirements These rules apply to all Arizona taxpayers. | | | | | | | | |
|--|------------------|---------------|--|--|--|--|--|--|
| You must file if | and your | or your gross | | | | | | |
| you are: | Arizona adjusted | income is at | | | | | | |
| | gross income is | least: | | | | | | |
| | at least: | | | | | | | |
| Single | \$ 5,500 | \$15,000 | | | | | | |
| Married filing joint | \$11,000 | \$15,000 | | | | | | |
| Married filing separate | \$ 5,500 | \$15,000 | | | | | | |
| Head of household | \$ 5,500 | \$15,000 | | | | | | |

If you are an Arizona resident, you must report income from **all** sources. This includes out-of-state income.

To see if you have to file, figure your gross income the same as you would figure your gross income for federal income tax purposes. Then, you should exclude income Arizona law does not tax.

Income Arizona law does not tax includes the following.

- Interest from U.S. Government obligations
- Social security retirement benefits received under Title II of the Social Security Act
- Benefits received under the Railroad Retirement Act
- Active duty military pay
- Pay received for active service as a reservist or a National Guard member

You can find your Arizona adjusted gross income on line 18 of Arizona Form 140A.

NOTE: Even if you do not have to file, you must still file a return to get a refund of any Arizona income tax withheld.

Do You Have to File if You Are an American Indian?

You must file if you meet the Arizona filing requirements unless **all** the following apply to you.

- You are an enrolled member of an Indian tribe.
- You live on the reservation established for that tribe.
- You earned all of your income on that reservation.

Enrolled members of American Indian tribes that must file a return may subtract wages earned while living and working on their tribe's reservation. **If you are eligible to subtract these wages, you must file Form 140**. In this case, do not file Form 140A.

The department has issued a ruling on the Arizona tax treatment of American Indians. This ruling is ITR 96-4. To see this ruling, visit our web site at www.azdor.gov and click on Legal Research and then click on Rulings.

Do You Have to File if You Are the Spouse of an American Indian and You Are Not an Enrolled Indian?

You must file if you meet the Arizona filing requirements. The department has issued a ruling on the tax treatment of spouses of American Indians. This ruling is ITR 96-4. To see this ruling, visit our web site at www.azdor.gov and click on Legal Research and then click on Rulings.

Do You Have to File if You Are in the Military?

You must file if you meet the Arizona filing requirements unless **all** the following apply to you.

- You are an active duty member of the United States armed forces.
- Your only income for the taxable year is pay received for active duty military service.
- There was no Arizona tax withheld from your active duty military pay.

If Arizona tax was withheld from your active duty military pay, you must file an Arizona income tax return to claim any refund you may be due from that withholding. You must also file an Arizona income tax return if you have any other income besides pay received for active duty military service.

If you are an Arizona resident and you have to file an Arizona return, you should file using Form 140. If you were an Arizona resident when you entered the service, you remain an Arizona resident, no matter where stationed, until you establish a new domicile. As an Arizona resident, you must report all of your income, no matter where stationed. You must include your military pay, but using Form 140, you may subtract all pay received for active duty military service; to the extent it is included in your federal adjusted gross income.

If you are not an Arizona resident, but stationed in Arizona, the following applies to you.

- You are not subject to Arizona income tax on your military pay.
- You must report any other income you earn in Arizona. Use Form 140NR, *Nonresident Personal Income Tax Return*, to report this income.

To find out more, see our brochure, Pub 704, *Taxpayers in the Military*. To see this brochure, visit our web site at www.azdor.gov and click on Publications.



Residency Status

If you are not sure if you are an Arizona resident for state income tax purposes, we may be able to help. The department has issued a procedure on determining residency status. This procedure is ITP 92-1. To see this procedure, visit our web site at www.azdor.gov and click on Legal Research and then click on Procedures.

Residents

You are a resident of Arizona if your domicile is in Arizona. Domicile is the place where you have your permanent home. It is where you intend to return if you are living or working temporarily in another state or country. If you leave Arizona for a temporary period, you are still an Arizona resident while gone. A resident is subject to tax on all income no matter where the resident earns the income.

Part-Year Residents

If you are a part-year resident, you must file Form 140PY, *Part-Year Resident Personal Income Tax Return.*

You are a part-year resident if you did either of the following during 2012.

• You moved into Arizona with the intent of becoming a resident.

• You moved out of Arizona with the intent of giving up your Arizona residency.

Nonresidents

If you are a nonresident, you must file Form 140NR, Nonresident Personal Income Tax Return.

What if a Taxpayer Died?

If a taxpayer died before filing a return for 2012, the taxpayer's spouse or personal representative may have to file and sign a return for that taxpayer. A personal representative can be an executor, administrator, or anyone who is in charge of the deceased taxpayer's property.

If the deceased taxpayer did not have to file a return but had tax withheld, a return must be filed to get a refund.

The person who files the return should use the form the taxpayer would have used. If the department mailed the taxpayer a booklet, do not use the label. The person who files the return should print the word "deceased" after the decedent's name in the address section of the form. Also, enter the date of death after the decedent's name.

If your spouse died in 2012 and you did not remarry in 2012, or if your spouse died in 2013 before filing a return for 2012, you may file a joint return. If your spouse died in 2012, the joint return should show your spouse's 2012 income before death and your income for all of 2012. If your spouse died in 2013, before filing the 2012 return, the joint return should show all of your income and all of your spouse's income for 2012. Print "Filing as surviving spouse" in the area where you sign the return. If someone else is the personal representative, he or she must also sign the return.

Are Any Other Returns Required?

You may also have to file a fiduciary income tax return (Form 141AZ). For details about filing a fiduciary income tax return, call the department at (602) 255-3381.

Claiming a Refund for a Deceased Taxpayer

If you are claiming a refund for a deceased taxpayer, you **must** complete Form 131, *Claim for Refund on Behalf of Deceased Taxpayer*. Attach this form to the **front** of the return.

What are the Filing Dates and Penalties?

When Should You File?

Your 2012 calendar year tax return is due no later than midnight, April 15, 2013. File your return as soon as you can after January 1, but no later than April 15, 2013.

What if You Cannot File on Time?

You may request an extension if you know you will not be able to file on time.

NOTE: An extension does not extend the time to pay your income tax. For details, see the instructions for Arizona Form 204.

To get a filing extension, you can either:

1. Apply for a state extension. To apply for a state extension, file Arizona Form 204 by April 15. See Form 204 for details. You do not have to attach a copy of the extension to your return when you file, but make sure that you check box **82F** on page 1 of the return. If you must make a payment, use Form 204, or visit www.aztaxes.gov to make an electronic payment.

2. You may use your federal extension (federal Form 4868). File your Arizona return by the same due date. You do not have to attach a copy of your federal extension to your Arizona return, but make sure that you check box 82F on page 1 of the return.

When Should You File if You Are a Nonresident Alien?

The due date for your Arizona return is not the same as the due date for your federal return. Your Arizona return is due by April 15 even though your federal return is due on June 15. If you want to file your Arizona return after April 15, you must ask for a filing extension. You must file this request by April 15. Arizona will allow up to a 6-month extension. This will allow you to file your return by October 15, 2013. See Form 204 for extension filing details.

If you have a federal 6-month extension, you can file your Arizona return under that extension. If you file using your federal extension, Arizona will also allow you an extra 6 months. Because we will allow only 6 months, the due date for your Arizona return is not the same as the due date for your federal return. In this case, your Arizona return will be due by October 15 even though your federal return will not be due until December 15. If you file your 2012 Arizona calendar year return after October 15, 2013, your return will be late.

If you are a fiscal year filer, your return is due on the 15th day of the fourth month following the close of your fiscal year.

What if You File or Pay Late?

If you file or pay late, we will charge you interest and penalties on the amount you owe. If the U.S. Post Office postmarks your 2012 calendar year return by April 15, 2013, your return will not be late. You may also use certain private delivery services designated by the Internal Revenue Service (IRS) to meet the "timely mailing as timely filed" rule.

Late Filing Penalty

If you file late, we will charge you a late filing penalty. This penalty is $4\frac{1}{2}\%$ (.045) of the tax required to be shown on the return for each month or fraction of a month the return is late. This penalty cannot exceed 25% (.25) of the tax found to be remaining due.

Late Payment Penalty

If you pay your tax late, we will charge you a late payment penalty. This penalty is $\frac{1}{2}$ of 1% (.005) of the amount shown as tax for each month or fraction of a month for which the failure continues. We charge this penalty from the original due date of the return until the date you pay the tax. This penalty cannot exceed a total of 10% (.10) of the unpaid tax.

Extension Underpayment Penalty

If you file your return under an extension, you must pay 90% (.90) of the tax shown on your return by the return's original due date. If you do not pay this amount, we may charge you a penalty. This penalty is $\frac{1}{2}$ of 1% (.005) of the tax not paid for each 30-day period or fraction of a 30-day period. We charge this penalty from the original due date of the return until the date you pay the tax. This penalty cannot exceed 25% (.25) of the unpaid tax. If we charge you the extension underpayment penalty, we will not charge you the late payment penalty under Arizona Revised Statutes (A.R.S.) § 42-1125(D).

NOTE: If you are subject to two or more of the listed penalties, the total cannot exceed 25% of the unpaid tax.

Interest

We charge interest on any tax not paid by the due date. We will charge you interest even if you have an extension. If you have an extension, we will charge you interest from the original due date until the date you pay the tax. The Arizona interest rate is the same as the federal rate.

When Should You Amend a Return?

If you need to make changes to your return after you have filed, you should file Form 140X, *Individual Amended Income Tax Return*. You should file your amended return after your original return has processed. **Do not** file a new return for the year you are correcting. Generally, you have four years to amend a return to claim a refund.

If you amend your federal return for any year, you must also file an Arizona Form 140X for that year. You must file Form 140X within 90 days of the final determination of the IRS.

If the IRS makes a change to your federal taxable income for any year, you must report that change to Arizona. You may use one of the following two options to report this change.

Option 1

You may file a Form 140X for that year. If you choose this option, you must amend your Arizona return within 90 days of the final determination of the IRS. Attach a complete copy of the federal notice to your Form 140X.

Option 2

You may file a copy of the final federal notice with the department within 90 days of the final determination of the IRS. If you choose this option, you must include a statement in which you must:

- 1. Request that the department recompute your tax; and
- 2. Indicate if you agree or disagree with the federal notice.

If you do not agree with the federal notice, you must also include any documents that show why you do not agree.

If you choose option 2, mail the federal notice and any other documents to

Arizona Department of Revenue Individual Income Audit 1600 W. Monroe Phoenix, AZ 85007-2650

Find an Authorized e-file Provider

An authorized e-file provider can take the guesswork out of filing taxes.

To find an authorized e-file provider near you visit www.azdor.gov



Line-by-Line Instructions

Tips for Preparing Your Return

- Make sure that you write your SSN on your return.
- Complete your return using black ink.
- You **must** round dollar amounts to the nearest whole dollar. If 50 cents or more, round up to the next dollar; if less than 50 cents, round down. Do not enter cents.
- You must complete your federal return before you can start your Arizona return.
- Make sure you include your home telephone number. If your daytime number is not the same as your home number, make sure you include a daytime telephone number.

Entering Your Name, Address, and SSN

Lines 1, 2, and 3 -

NOTE: Make sure that you write your SSN on the appropriate line.

If your booklet has a peel-off label, use that label if all the information is correct. If any of the information on the label is incorrect, do not use the label. Attach the label after you finish your return. If you do not have a peel-off label, print or type your name, address, and SSN in the space provided.

If you are filing a joint return, enter your SSNs in the same order as your names. *If your name appears first on the return, make sure your SSN is the first number listed.*

If you are married filing separately, enter your name and SSN on the first line 1. Enter your spouse's name and SSN on the second line 1.

If you are a nonresident of the United States or a resident alien who does not have an SSN, use the taxpayer identification number (ITIN) the IRS issued to you.

For a deceased taxpayer, see page 2 of these instructions.

Use your current home address. The department will send your refund or correspond with you at that address.

NOTE: Make sure your SSN is correct. If you are filing a joint return, also make sure you list your SSNs in the same order every year.

Make sure that you enter your SSN on your return. Make sure that all SSNs are clear and correct. You may be subject to a penalty if you fail to include your SSN. It will take longer to process your return if SSNs are missing, incorrect, or unclear.

ID Numbers for Paid Preparers

If you pay someone else to prepare your return, that person must also include an identification number where requested. A paid preparer may use any of the following.

- his or her SSN
- his or her PTIN
- the EIN for the business

A paid preparer who fails to include the proper identification numbers may also be subject to a penalty.

Determining Your Filing Status

The filing status that you use on your Arizona return may be different from that used on your federal return.

Use this section to determine your filing status. Check the correct box (4 through 7) on the front of Form 140A.

Line 4 Box - Married Filing Joint Return

If you are married and filing a joint return, check box 4.

You may file a joint return if you were married as of December 31, 2012. It does not matter whether or not you were living with your spouse. You may file a joint return, even if you and your spouse filed separate federal returns.

You may file a joint return if your spouse died during 2012 and you did not remarry in 2012. See page 2 of these instructions for details.

The Arizona Form 140A is for full year residents only. You may not file a joint Arizona income tax return on Form 140A if any of the following apply.

- 1. Your spouse is a nonresident alien (citizen of and living in another country).
- 2. Your spouse is a resident of another state.
- 3. Your spouse is a part-year Arizona resident.

If filing a joint return with your nonresident spouse, you must file a joint return using Form 140NR. See Form 140NR instructions.

If filing a joint return with your part-year resident spouse, you must file a joint return using Form 140PY. See Form 140PY instructions.

The department has issued a ruling on filing a joint return with your part-year resident or nonresident spouse. This ruling is ITR 95-2. To see this ruling, visit our web site at www.azdor.gov and click on legal research and then click on rulings.

Line 5 Box - Head of Household

If you are filing as a head of household, check box 5.

You may file as head of household on your Arizona return, only if one of the following applies.

- You qualify to file as head of household on your federal return.
- You qualify to file as a qualifying widow or widower on your federal return.

Line 6 Box - Married Filing Separate Return

If you are filing a separate return, check box 6 and enter your spouse's name and SSN on the second line 1.

If you were married as of December 31, 2012, you may choose to file a separate return. You may file a separate return, even if you and your spouse filed a joint federal return.

Arizona is a community property state. If you file a separate return, you must figure how much income to report using community property laws. Under these laws, a separate return must reflect one-half of the community income from all sources plus any separate income.

When you file separate returns, you must account for community deductions and credits on the same basis as community income. Both you and your spouse must either itemize or not itemize. If one of you itemizes, you both must itemize. If one of you takes a standard deduction, you both must take a standard deduction. One of you may not claim a standard deduction while the other itemizes.

If you and your spouse support a dependent child from community income, either you or your spouse may claim the dependent. Both of you cannot claim the same dependent on both returns.

The department has issued tax rulings on filing a separate return. These rulings are ITR 93-18 and ITR 93-19. To see these rulings, visit our web site at www.azdor.gov and click on legal research and then click on rulings.

NOTE: In some cases, you may treat community income as separate income. The department has issued a ruling (ITR 93-22) on when you may treat community income as separate income.

If one spouse is a resident and the other spouse is not, other special rules may apply when filing a separate return. The department has issued a ruling on how to report income in this case. This ruling is ITR 93-20. To see this ruling, visit our web site at www.azdor.gov and click on Legal Research and then click on Rulings.

Line 7 Box - Single

If you are filing as single, check box 7.

Use this filing status if you were single on December 31, 2012. You are single if any of the following apply to you.

- You have never been married.
- You are legally separated under a decree of divorce or of separate maintenance.
- You were widowed before January 1, 2012, and you did not remarry in 2012, and you do not qualify to file as a qualifying widow or widower with dependent children on your federal return.

Exemptions

Write the number of exemptions you are claiming in boxes 8, 9, 10, and 11. **Do not put a checkmark**. You may lose the exemption if you put a checkmark in these boxes. You may lose the dependent exemption if you do not complete Part A, lines A1 through A3b, on page 2. You may lose the exemption for qualifying parents or grandparents if you do not complete Part A, lines A4 and A5, on page 2.

Line 8 Box - Age 65 and Over

Write "1" in box 8 if you or your spouse were 65 or older in 2012. Write "2" in box 8 if both you and your spouse were 65 or older in 2012.

Line 9 Box - Blind

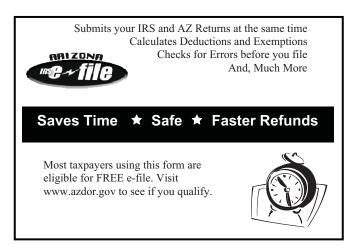
Write "1" in box 9 if you or your spouse is totally or partially blind. Write "2" in box 9 if both you and your spouse are totally or partially blind.

If you or your spouse were partially blind as of December 31, 2012, you must get a statement certified by your eye doctor or registered optometrist that:

- 1. You cannot see better than 20/200 in your better eye with glasses or contact lenses or
- 2. Your field of vision is 20 degrees or less.

If your eye condition is not likely to improve beyond the conditions listed above, you can get a statement certified by your eye doctor or registered optometrist to that effect instead.

You must keep the statement for your records.



Line 10 Box - Dependents

You must complete Part A, lines A1 through A3b, on page 2 of your return before you can total your dependent exemptions.

You may claim only the following as a dependent.

• A person that qualifies as your dependent on your federal return.

NOTE: If you do not claim a dependent exemption for a student on your federal return in order to allow the student to claim a federal education credit on the student's federal return, you may still claim the exemption on your Arizona return. For more information, see Arizona Individual Income Tax Ruling ITR 05-02 at www.azdor.gov.

- A person who is age 65 or over (related to you or not) that does not qualify as your dependent on your federal return, but one of the following applies.
- 1. In 2012, you paid more than one-fourth of the cost of keeping this person in an Arizona nursing care institution, an Arizona residential care institution, or an Arizona assisted living facility. Your cost must be more than \$800.
- 2. In 2012, you paid more than \$800 for either Arizona home health care or other medical costs for the person.
- A stillborn child if the following apply:
- 1. The stillbirth occurred during 2012.
- 2. You received a certificate of birth resulting in stillbirth from the Arizona Department of Health Services.
- 3. The child would have otherwise been a member of your household.

Completing Line(s) A1

NOTE: If a person who qualifies as your dependent is also a qualifying parent or grandparent, you may claim that person as a dependent on line A2, or you may claim that person as a qualifying parent or grandparent on line A5. You may **not** claim that same person on both line A2 and line A5. Do not list the same person on line A1 that you listed on line A4.

Enter the following on line(s) A1.

- 1. The dependent's name. If you are claiming an exemption for a stillborn child and the child was not named, enter "stillborn child" in place of a name.
- 2. The dependent's SSN. If you are claiming an exemption for a stillborn child enter the certificate number from the certificate of birth resulting in stillbirth.
- 3. The dependent's relationship to you.
- 4. The number of months the dependent lived in your home during 2012. If you are claiming an exemption for a stillborn child, enter the date of birth resulting in the stillbirth.

You may lose the exemption if you do not furnish this information.

Line A2 - Total Dependents

Enter the total number of persons listed on line(s) A1. Enter the same number on the front of the return in box 10.

Lines A3a and A3b - Persons You did Not Take as Dependents on Your Federal Return

On line A3a, enter the following.

- 1. The names of any dependents age 65 or over listed on line(s) A1 that you cannot take as a dependent on your federal return.
- 2. The name of any stillborn child listed on line(s) A1, if the stillborn child was named. If the stillborn child was not named, enter "stillborn child" on line A3a. Also, enter the date of birth resulting in the stillbirth.

On line A3b, enter the name of any student listed on line(s) A1, that you did not claim as an exemption on your federal return in order to allow that student to claim a federal education credit on the student's federal return.

Line 11 Box - Qualifying Parents and Grandparents

A qualifying parent or grandparent may be any one of the following.

- Your parent or your grandparent, great grandparent, great grandparent, etc.
- If married filing a joint return, your spouse's parent or your spouse's grandparent.

You may claim this exemption if **all** of the following apply.

- 1. The parent or grandparent lived in your principal residence for the entire taxable year.
- 2. You paid more than one-half of the support and maintenance costs of the parent or grandparent during the taxable year.
- 3. The parent or grandparent was 65 years old or older during 2012.
- 4. The parent or grandparent required assistance with activities of daily living, like getting in and out of bed or chairs, walking around, going outdoors, using the toilet, bathing, shaving, brushing teeth, combing hair, dressing, medicating or feeding.

You must complete Part A, lines A4 and A5, on page 2 of your return before you can total your exemptions for qualifying parents and grandparents.

NOTE: If a person who is a qualifying parent or grandparent also qualifies as your dependent, you may claim that person as a dependent on line A2, or you may claim that person as a qualifying parent or grandparent on line A5. You may not claim that same person on both line A2 and line A5. Do not list the same person on line A4 that you listed on line A1.

Completing Line(s) A4

Enter the following on line(s) A4.

- 1. The name of the qualifying parent or grandparent.
- 2. The SSN of the qualifying parent or grandparent.
- 3. The qualifying parent's or grandparent's relationship to you, or your spouse if filing a joint return.
- 4. The number of months the qualifying parent or grandparent lived in your home during 2012.

You may lose the exemption if you do not furnish this information.

Line A5 - Total Qualifying Parents and Grandparents

Enter the total number of persons listed on line(s) A4. Enter the same number on the front of the return in box 11.

Line B6 - Last Name(s) Used in Prior Years

Use line B6 if the last name that you are using on this return is not the same as the last name you used on returns filed for the last 4 years. On line B6, enter any other last name(s) that you used when filing your return during the last 4 years.

Totaling Your Income

Line 12 - Federal Adjusted Gross Income

You must complete your federal return before you enter an amount on line 12. You must complete a 2012 federal return to figure your federal adjusted gross income. You must complete a federal return even if you do not have to file a federal return.

Arizona uses federal adjusted gross income as a starting point to determine Arizona taxable income. Your federal adjusted gross income is your Arizona gross income.

NOTE: Be sure to use your federal adjusted gross income

and not your federal taxable income.

Exemptions

Line 13 - Age 65 or Over

Multiply the number you entered in box 8 by \$2,100.

Line 14 - Blind

Multiply the number you entered in box 9 by \$1,500.

Line 15 - Dependents

Multiply the number you entered in box 10 by \$2,300.

Line 16 - Qualifying Parents and Grandparents

Multiply the number you entered in box 11 by \$10,000.

Figuring Your Tax

Line 19 - Standard Deduction

| If your filing status is: | Your standard deduction is: | |
|---------------------------|-----------------------------|--|
| • Single | \$4,833 | |
| Married filing separately | \$4,833 | |
| Married filing jointly | \$9,665 | |
| Head of household | \$9,665 | |

Line 20 - Personal Exemptions

The amount you may claim as a personal exemption depends on your filing status. If married, the amount you may claim as a personal exemption also depends on whether you or your spouse claim dependents. You may use the following chart to figure your personal exemption. If married, you may also use Form 202, *Personal Exemption Allocation Election*, to figure your personal exemption.

| Personal Exemption Chart | | | | |
|---|---------------------------------|--|--|--|
| If you checked filing status: | Enter: | | | |
| Single (Box 7) | \$2,100 | | | |
| Married filing joint (Box 4) and claiming no dependents (Box 10) | \$4,200 | | | |
| Married filing joint (Box 4) and claiming at least one dependent (Box 10 excluding persons listed on Page 2, line A3a) | \$6,300 | | | |
| Head of household and you are not married (Box 5) | \$4,200 | | | |
| Head of household and you are a married person who qualifies to file as head of household (Box 5) | \$3,150 or Complete Form 202 | | | |
| Married filing separate (Box 6) with neither spouse claiming any dependents (Box 10) | \$2,100 or Complete Form 202 | | | |
| Married filing separate (Box 6) with one spouse claiming at least one dependent (Box 10 excluding persons listed on Page 2, line A3a) | \$3,150 or Complete Form 202 | | | |

A married couple who does not claim any dependents may take one personal exemption of \$4,200. If the husband and wife file separate returns, either spouse may take the entire \$4,200 exemption, or the spouses may divide the \$4,200 between them. You and your spouse must complete Form 202 if either you or your spouse claim a personal exemption of more than \$2,100. If you and your spouse do not complete Form 202, you may take an exemption of only \$2,100 (onehalf of the total \$4,200).

A married couple who claims at least one dependent may take one personal exemption of \$6,300. If the husband and wife file separate returns, either spouse may take the entire \$6,300 exemption, or the spouses may divide the \$6,300 between them. You and your spouse must complete Form 202 if either you or your spouse claim a personal exemption of more than \$3,150. If you and your spouse do not complete Form 202, you may take an exemption of only \$3,150 (one-half of the total \$6,300).

If you are a married person who qualifies to file as a head of household, you may take the entire \$6,300 personal exemption or you may divide the exemption with your spouse. You and your spouse must complete Form 202 if either you or your spouse claim a personal exemption of more than \$3,150. If you and your spouse do not complete Form 202, you may take an exemption of only \$3,150 (one-half of the total \$6,300).

The spouse who claims more than one-half of the total personal exemption must attach the original Form 202 to his or her return. The spouse who claims less than one-half of the total personal exemption must attach a copy of the completed Form 202 to his or her return.

Line 21 - Taxable Income

Subtract lines 19 and 20 from line 18 and enter the result. Use this amount to find your tax using the Optional Tax Tables.

| - | | n - |
|----|--|-----|
| • | STOP! You must file a Form 140 if your Arizona taxable | |
| • | SIOI : Tou musi file a Porm 140 if your Arizona iaxable | • |
| | | - |
| • | income is \$50,000 or more. | - |
| ۰. | | 4 |

Line 22 - Tax Amount

Enter the tax from the Optional Tax Tables.

Line 23 - Family Income Tax Credit



e-File software will let you know if you are eligible and will figure the credit for you.

You may take this credit if your income does not exceed the maximum income allowed for your filing status. You may qualify for this credit even if your parents can claim you as a dependent on their income tax return.

- Complete Steps 1, 2, and 3 to see if you qualify for this credit.
- If you qualify to take this credit, complete the worksheet in Step 4.

Step 1

Enter the amount from Form 140A, page 1, line 12.

Step 2

Look at the following tables. Find your filing status.

- Use Table I if married filing a joint return.
- Use Table II if head of household.
- Use Table III if single or married filing a separate return.

Step 3

- Look at the column (a) labeled "number of dependents" and find the number of dependents you are claiming (Form 140A, page 1, box 10, excluding persons listed on Page 2, line A3a).
- Find the maximum income [in column (b)] for the number of dependents you are claiming.
- Compare that income [the amount in column (b)] with the income listed in Step 1.

If the amount entered in Step 1 is equal to or less than the maximum income allowed for the number of dependents you are claiming on Form 140A, page 1, box 10, excluding persons listed on Page 2, line A3a, you qualify to take this credit. To figure your credit, complete Step 4.

| Table I Married Filing Joint Return | | | | |
|--|-------------------|--|--|--|
| Column (a) Column (b) | | | | |
| Number of dependents you are claiming on Form 140A, page 1, box 10, excluding persons listed on Page 2, line A3a. | Maximum Income | | | |
| • 0 or 1 | \$20,000 | | | |
| • 2 | \$23,600 | | | |
| • 3 | \$27,300 | | | |
| • 4 or more | \$31,000 | | | |

| Table II Head of Household | | | | |
|--|-------------------|--|--|--|
| Column (a) | Column (b) | | | |
| Number of dependents you are claiming on Form 140A, page 1, box 10, excluding persons listed on Page 2, line A3a. | Maximum Income | | | |
| • 0 or 1 | \$20,000 | | | |
| • 2 | \$20,135 | | | |
| • 3 | \$23,800 | | | |
| • 4 | \$25,200 | | | |
| • 5 or more | \$26,575 | | | |

| Table III Single or Married Filing Separate Return | | |
|--|-------------------|--|
| Column (a) | Column (b) | |
| Number of dependents you are claiming on Form 140A, page 1, box 10, excluding persons listed on Page 2, line A3a. | Maximum Income | |
| • 0 or more | \$10,000 | |

Step 4

If you qualify to take the credit, complete the following worksheet.

| | Worksheet for 2012 Family Income Tax Credit You must complete Steps 1 through 3 before you | | |
|----|--|--|--|
| | complete this Worksheet. | | |
| 1. | Enter the number of dependents you entered on Form 140A, page 1, box 10, excluding persons listed on Page 2, line A3a. | | |
| 2. | Number of personal exemptions. If you checked filing status 4, enter the number 2. If you checked filing status 5, 6, or 7, enter the number 1. | | |
| 3. | Add lines 1 and 2. Enter the total. | | |
| 4. | Multiply the number on line 3 by \$40. Enter the result. | | |
| 5. | If you checked filing status 4 or 5, enter \$240 here. If you checked filing status 6 or 7, enter \$120 here. | | |
| 6. | Family income tax credit. Enter the lesser of line 4 or line 5. Also, enter this amount on Form 140A, page 1, line 23. | | |

NOTE*: The family income tax credit will only reduce your tax and cannot be refunded.*

Line 24 -

Subtract line 23 from line 22. If the result is less than zero, enter zero.

Line 25 - Clean Elections Fund Tax Credit

NOTE: Arizona tax laws repealed section 16-954, effective August 2, 2012, which allowed a taxpayer to claim a credit for a donation made to the Citizens Clean Election fund on the income tax return. If you donated to the fund prior to August 2, 2012, you may take a credit for that contribution.

For 2012, you may claim a credit for the following:

• Donations made directly to the fund during 2012, but prior to August 2, 2012.

• A donation made to the fund on your 2011 income tax return that you filed prior to August 2, 2012.

Complete the worksheet below to figure your credit.

| Worksheet for the 2012 Clean Elections Fund Tax Credit | | | | |
|--|---|--|--|--|
| 1. | Enter the amount donated directly to the fund made during 2012, but prior to August 2, 2012. | | | |
| 2. | If you filed your 2011 tax return prior to August 2, 2012, enter the amount donated to the fund with your 2011 tax form. | | | |
| 3. | Add line 1 and line 2. Enter the total. | | | |
| 4. | Enter the amount from Form 140A, line 24. | | | |
| 5. | Multiply line 4 by 20% (.20). | | | |
| 6. | Enter \$670 if single, head of household, or married filing separately. Enter \$1,340 if married filing joint. | | | |
| 7. | Enter the larger of line 5 or line 6. | | | |
| 8. | Enter the smaller of line 3, line 4, or line 7 here and also on Form 140A, line 25. | | | |
| NOTE: This credit will only reduce your tax and cannot be | | | | |

NOTE: This credit will only reduce your tax and cannot be refunded. You may not carry forward any amount of unused credit.

Totaling Payments and Credits

Line 27 - Arizona Income Tax Withheld

Enter the Arizona income tax withheld shown on the Form(s) W-2 from your employer. Attach the Form(s) W-2 after the last page of your return.

NOTE: You should receive your Form(s) W-2 no later than January 31. If you did not receive a Form W-2 or you think your Form W-2 is wrong, contact your employer.

DIRECT PAYMENT

DIRECT DEPOSIT

| FAST | FAST | |
|---|---|--|
| e-file Refunds within 7 to 10 days* | e-file and e-pay in a single step | |
| CONVENIENT | CONVENIENT | |
| No extra trips to the bank | You choose the payment date* | |
| SECURE Payment data is safeguarded along with other tax information | SECURE Payment data is safeguarded along with other tax information | |
| ARIZ | ONA | |
| *Average refund takes less than 7 days | *PAYMENT DATE CANNOT BE LATER THAN THE APRIL DEADLINE. | |

Line 28 - 2012 Arizona Extension Payment (Form 204)

Use this line to report the payment you sent with your extension request or the electronic extension payment you made using www.aztaxes.gov.

Line 29 - Increased Excise Tax Credit

You may take this credit if you meet **all** of the following:

- 1. You meet the income threshold for your filing status.
- 2. You are not claimed as a dependent by any other taxpayer.
- 3. You were not sentenced for at least 60 days of 2012 to a county, state, or federal prison.

If you are married filing a joint return, or a head of household, you may take this credit if the amount on Form 140A, page 1, line 12, is \$25,000 or less. If you are single or married filing a separate return, you may take this credit if the amount on Form 140A, page 1, line 12, is \$12,500 or less.

To figure your credit, complete the following worksheet.

Do not complete the following worksheet if you are claiming the property tax credit on Form 140PTC. Use Form 140PTC to figure both the credit for increased excise taxes and the property tax credit. If you are claiming both the credit for increased excise taxes and the property tax credit, enter the increased excise tax credit from Form 140PTC, page 1, line 17, here and enter the property tax credit from Form 140PTC, page 1, line 15, on Form 140A, page 1, line 30.

| Credit for Increased Excise Taxes Worksheet | | | | |
|---|--|---------------------|---------------------|--|
| | | Chec | Check one | |
| the line If y the | you checked filing status 4 or 5, is amount on Form 140A, page 1, e 12, \$25,000 or less? you checked filing status 6 or 7, is amount on Form 140A, page 1, e 12, \$12,500 or less? | Yes | No | |
| cre | you checked no, STOP. You do not dit. If you checked yes, complete rksheet. | qualify the rest | for this of this | |
| 1. | Enter the number of dependents yo entered on Form 140A, page 1, box 10 excluding persons listed on Page 2 line A3a. Also, exclude any depender that is not an Arizona resident. |), 2, | | |
| Number of personal exemptions. If you checked filing status 4, enter the number 2 here. If you checked filing status 5, 6, or 7, enter the number 1 here. | | | | |
| 3. | Add lines 1 and 2. Enter the total. | | | |
| 4. | Multiply the amount on line 3 by \$25 Enter the result. | 5. | | |
| 5. | Maximum credit. | \$100 | 00 (| |
| 6. | Enter the smaller of line 4 or line here and also on Form 140A, page 1 line 29. | - | | |

NOTE: The credit cannot exceed \$100 per household. Do not claim this credit if someone else in your household has already claimed \$100 of the credit. If someone else in your household has claimed less than \$100, you may claim the credit as long as all credit claims filed from your household do not exceed \$100.

Line 30 - Property Tax Credit

You may take the property tax credit if you meet **all** the following.

1. You were either 65 or older in 2012 or, if under age 65, you were receiving SSI Title 16 income from the Social Security Administration.

NOTE: SSI Title 16 income is not the normal Social Security disability.

- 2. You were an Arizona resident for the full year in 2012.
- 3. You paid property tax on your Arizona home in 2012. You paid rent on taxable property for the entire year or you did a combination of both.

4. If you lived alone, your total household income was under \$3,751. If you lived with others, the total household income was under \$5,501. To see what income is included in household income, see Form 140PTC instructions.

Complete Form 140PTC to figure your credit. Enter the amount from Form 140PTC, page 1, line 15.

Attach Form 140PTC to your return.

Tax Tip: To claim a property tax credit, you must file your claim or extension request by April 15, 2013. You cannot claim this credit on an amended return if you file the amended return after the due date of your return.

Figuring Your Overpayment or Tax Due

Line 31 – Total Payments and Credits

Add lines 27 through 30. Enter the total.

Line 32 - Tax Due

If line 26 is more than line 31, you have tax due. Subtract line 31 from line 26. Skip line 33.

Line 33 - Overpayment

If line 31 is more than line 26, subtract line 26 from line 31.

Making Voluntary Gifts

You can make voluntary gifts to each of the funds shown below. A gift will reduce your refund or increase the amount due with your return.

NOTE: *If you make a gift, you cannot change the amount of that gift later on an amended return.*

Line 34 - Aid to Education Fund

You may give some or all of your refund to the Arizona Aid to Education Fund. You may also give more than your entire refund. If you send in additional money with your return, include that amount on line 47. Enter the amount you want to donate on line 34.

Gifts go to the Arizona Assistance for Education Fund. The Arizona Board of Education will distribute money in this fund to school districts.

Line 35 - Arizona Wildlife Fund

You may give some or all of your refund to the Arizona Wildlife Fund. You may also give more than your entire refund. If you send in additional money with your return, include that amount on line 47. Enter the amount you want to donate on line 35.

Your gift to the Arizona Wildlife Fund helps protect wildlife in the state. Many species like bald eagles, Apache trout, and black-footed ferrets benefit from your gifts to this fund. Gifts are also used to improve areas for watching wildlife statewide.

Line 36 - Child Abuse Prevention Fund

You may give some or all of your refund to the Arizona Child Abuse Prevention Fund. You may also give more than your entire refund. If you send in additional money with your return, include that amount on line 47. Enter the amount you want to donate on line 36.

Gifts go to the Arizona Child Abuse Prevention Fund. This fund provides financial aid to community agencies for child abuse prevention programs.

Line 37 - Domestic Violence Shelter Fund

You may give some or all of your refund to the Domestic Violence Shelter Fund. You may also give more than your entire refund. If you send in additional money with your return, include that amount on line 47. Enter the amount you want to donate on line 37.

Gifts go to the Domestic Violence Shelter Fund. This fund provides financial aid to shelters for victims of domestic violence.

Line 38 - I Didn't Pay Enough Fund

You may give some or all of your refund to the I Didn't Pay Enough Fund. You may also give more than your entire refund. If you send in additional money with your return, include that amount on line 47. Enter the amount you want to donate on line 38.

Gifts that you make to the I Didn't Pay Enough Fund will aid the state by going to the Arizona general fund.

Line 39 - National Guard Relief Fund

You may give some or all of your refund to the National Guard Relief Fund. You may also give more than your entire refund. If you send in additional money with your return, include that amount on line 47. Enter the amount you want to donate on line 39.

Gifts go to the National Guard Relief Fund. This fund provides financial aid to families of Arizona National Guard members when the National Guard member is placed on active duty and is serving in a combat zone.

Line 40 - Neighbors Helping Neighbors Fund

You may give some or all of your refund to the Neighbors Helping Neighbors Fund. You may also give more than your entire refund. If you send in additional money with your return, include that amount on line 47. Enter the amount you want to donate on line 40.

Gifts go to the Neighbors Helping Neighbors Fund. This fund provides eligible recipients with emergency aid in paying energy utility bills and conserving energy.

Line 41 - Special Olympics Fund

You may give some or all of your refund to the Special Olympics Fund. You may also give more than your entire refund. If you send in additional money with your return, include that amount on line 47. Enter the amount you want to donate on line 41.

Gifts go to the Special Olympics Fund. This fund helps provide programs of the Arizona Special Olympics.

Line 42 - Veterans' Donations Fund

You may give some or all of your refund to the Veterans' Donations Fund. You may also give more than your entire refund. If you send in additional money with your return, include that amount on line 47. Enter the amount you want to donate on line 42.

Gifts go to the Veterans' Donations Fund, which may be used for veterans in Arizona.

Line 43 - Political Gift

Gifts go to one of the following political parties.

- Americans Elect
- Democratic
- Green
- Libertarian
- Republican

You may give some or all of your refund to a political party. You may also give more than your entire refund. If you send in additional money with your return, include that amount on line 47. Enter the amount you want to donate on line 43.

Line 44 - Political Party

Check the box for the political party to which you wish to give. You may select only one party. If you do not select a political party, the department will return the amount on line 43.

Line 45 - Total Voluntary Gifts

Add lines 34 through 43 and enter the total.

Figuring Your Refund or Tax Due

Line 46 - Refund

Subtract line 45 from line 33. Enter your refund on line 46 and skip line 47.

If you owe money to any Arizona state agency, court, county, incorporated city or town and certain federal agencies, your refund may go to pay some of the debt. If so, the department will let you know by letter.

Tax Tip: If you change your address before you get your refund, let the department know. Write to Refund Desk, Arizona Department of Revenue, 1600 W Monroe, Phoenix, 47,85007, Include your, SSN in your letter

AZ 85007. Include your SSN in your letter.

Direct Deposit of Refund

Complete the direct deposit line if you want us to directly deposit the amount shown on line 46 into your account at a bank or other financial institution (such as a mutual fund, brokerage firm or credit union) instead of sending you a check.

NOTE: Check the box on line 46A if the direct deposit will ultimately be placed in a foreign account. If you check box 46A, do not enter your routing or account numbers. If this box is checked, we will not direct deposit your refund. We will send you a check instead.

Why Use Direct Deposit?

- You will get your refund fast even faster if you e-file!
- Payment is more secure since there is no check to get lost.
- It is more convenient. No trip to the bank to deposit your check.
- Saves tax dollars. A refund by direct deposit costs less to process than a check.

NOTE: We are not responsible for a lost refund if you enter the wrong account information. Check with your financial institution to get the correct routing and account numbers and to make sure your direct deposit will be accepted.

Routing Number

MAKE SURE YOU ENTER THE CORRECT ROUTING NUMBER

The routing number must be 9 digits. The first 2 digits must be 01 through 12 or 21 through 32. Otherwise, the direct deposit will be rejected and a check sent instead. On the sample check, the routing number is 250250025.

Your check may state that it is payable through a financial institution different from the one at which you have your checking account. If so, **do not** use the routing number on that check. Instead, contact your financial institution for the correct routing number to enter here.

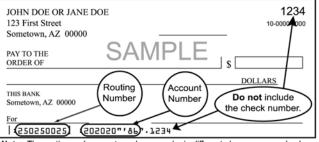
Account Number

MAKE SURE YOU ENTER THE CORRECT ACCOUNT NUMBER

The account number can be up to 17 characters (both numbers and letters). **DO NOT** include hyphens, spaces, or special symbols.

Enter the number from left to right and leave any unused boxes blank. On the sample check, the account number is 20202086. Be sure **not** to include the check number.

Sample Check



Note: The routing and account numbers may be in different places on your check.

NOTE: *If the direct deposit is rejected, a check will be sent instead.*

Line 47 - Amount Owed

Add lines 32 and 45. Enter the amount you owe on line 47. If you are making voluntary donations on lines 34 through 43 in excess of your overpayment, enter the difference on line 47. You may pay only with a check, electronic check, money order, or credit card.

Check or money order

NOTE: Attach your check or money order to the front of

your return in the lower left hand corner where indicated. Please do not send cash.

Make your check payable to Arizona Department of Revenue. Write your SSN on the front of your check or money order.

The department cannot accept checks or money orders in foreign currency. You must make payment in U.S. dollars.

Electronic payment from your checking or savings account

You can make an electronic payment from your checking or savings account to pay your balance due for 2012. There is no fee to use this method. To make an electronic payment, go to www.aztaxes.gov and click on the "Make a Payment" link. The "E-Check" option in the "Payment Method" dropdown box will debit the amount from the checking or savings account that you specify. If you make an electronic payment from your checking or savings account, you will receive a confirmation number. **Please keep this confirmation number as proof of payment**.

NOTE: You may not make an electronic payment from your checking or savings account if the payment will ultimately be coming from a foreign account. In this case, you must pay by check or money order.

Credit card payment

You can pay with your Discover, MasterCard, Visa, or American Express credit card. Go to www.aztaxes.gov and click on the "Make a Payment" link and choose the credit card option. This will take you to a third party vendor site (provider). The provider **will charge** you a convenience fee based on the amount of your tax payment. The provider will tell you what the fee is during the transaction; you will have the option to continue or cancel the transaction. If you complete the credit card transaction, you will receive a confirmation number. **Please keep this confirmation number as proof of payment.**

Installment Payments

If you cannot pay the full amount shown on line 47 when you file, you may ask to make monthly installment payments. To make this request, complete Arizona Form 140-IA and mail the completed form to the address on the Form 140-IA. **Do not mail Form 140-IA with your income tax return.** You may obtain Arizona Form 140-IA from our web site at www.azdor.gov.

If you cannot pay the full amount shown on line 47, you will be charged interest and may be charged a late payment penalty on the tax not paid by April 15, 2013. To limit the interest and penalty charges, pay as much of the tax as possible when you file.

Sign Your Return

You must sign your return. If married filing a joint return, both you and your spouse must sign even if only one had income. Form 140A is not considered a valid return unless you sign it. If the return does not have the proper signatures, the department cannot send a refund check.

Instructions Before Mailing

- Make sure your SSN is on your return.
- Be sure you enter your home telephone number in the space provided on the front of your return. If your daytime telephone number is not the same as your home number, also enter a daytime number.
- Check to make sure that your math is correct. A math error can cause delays in processing your return.
- Make sure your NAME is on the return. If you received your return in the mail, use the peel-off label. If the label is not correct, do not use it.
- If claiming **dependent** exemptions, write the number of dependents claimed on the **front** of the return. On page 2 of the return, also write each dependent's name, relationship, SSN, and the number of months that he or she lived in your home.
- If claiming exemptions for qualifying parents or grandparents, write the number of qualifying parents or grandparents claimed on the **front** of the return. On page 2 of the return, also write each parent's or grandparent's name, relationship, SSN, and the number of months that he or she lived in your home.
- Check the **boxes** to make sure you filled in all required boxes.
- If you requested a filing extension, make sure that you check box **82F** on page 1 of the return.
- Sign your return and have your spouse sign, if filing jointly.
- Write your SSN on the front of your check. Attach your check to the front of your return in the lower left hand corner where indicated.

The Department of Revenue may charge you \$25 for a check returned unpaid by your financial institution.

- Attach **all** required documents.
 - 1. Attach Form(s) W-2 after the last page of your return.
 - 2. If you are claiming a property tax credit, attach a completed Form 140PTC and all required documents.
- Do not send correspondence with your return.

Filing Your Return

Before you mail your return, make a copy of your return. Also, make a copy of any schedules that you are sending in with your return. Keep the copies for your records. Be sure that you file the original and not a copy. To mail your return, use the envelope that came in your booklet. To avoid delays, if you are mailing more than return, please use separate envelopes for each return.

Where Should I Mail My Return?

If you are sending a payment with this return, use the white address label attached to the envelope. If the envelope or label is missing, send the return to Arizona Department of Revenue, PO Box 52016, Phoenix AZ 85072-2016.

If you are expecting a refund, or owe no tax, or owe tax but are not sending a payment, use the yellow address label attached to the envelope. If the envelope or label is missing, send the return to Arizona Department of Revenue, PO Box 52138, Phoenix AZ 85072-2138.

Make sure you put enough postage on the envelope.

The U.S. Post Office must postmark your return or extension request by midnight April 15. A postage meter postmark will not qualify as a timely postmark. *Only a postmark from the U.S. Post Office will qualify.* You may also use certain private delivery services designated by the IRS to meet the "timely mailing as timely filed" rule.

How Long to Keep Your Return

You must keep your records as long as they may be needed for the administration of any provision of Arizona tax law. Generally, this means you must keep records that support items shown on your return until the period of limitations for that return runs out.

The period of limitations is the period of time in which you can amend your return to claim a credit or refund or the department can assess additional tax. A period of limitations is the limited time after which no legal action can be brought. Usually, this is four years from the date the return was due or filed.

In some cases, the limitation period is longer than four years. The period is six years from when you file a return if you underreport the income shown on that return by more than 25%. The department can bring an action at any time if a return is false or fraudulent, or you do not file a return. To find out more about what records you should keep, get federal Publication 552.

Where is My Refund?

If you e-filed, you can expect your refund within 2 weeks of the date you filed. If you filed a paper return, you can expect your refund within 12 weeks of the date you filed. You can check on your refund by visiting www.azdor.gov and clicking on "Where's my refund?" If you have not received your refund within the noted time frames, you may call one of the numbers listed on the back cover. Before you call, be sure to have a copy of your 2012 tax return on hand. You will need to know your SSN, your filing status and your 5-digit zip code.

Calling the Department

Your tax information on file with the department is confidential. If you want the department to discuss your tax matters with someone other than yourself, you must authorize the department to release confidential information to that person. You may use Form 285 to authorize the department to release confidential information to your appointee. See Form 285 for details.

HOW MUCH INCOME CAN YOU HAVE AND PAY NO TAXES? EXAMPLES

You still have to file a return, but you pay no taxes if your income is less than the levels shown in the chart below. For purposes of this chart, "income" means Arizona adjusted gross income plus the dependent exemption claimed (Form 140, page 1, line 15 plus the amount on Form 140, page 2, line C15; or Form 140A, page 1, line 18, plus the amount on Form 140A, page 1, line 15, or Form 140EZ, page 1, line 6). *To rely on this chart, you must claim the family income tax credit, if you qualify.*

| FILING STATUS | | | | |
|---------------|------------|----------------|----------------|----------------|
| NUMBER OF | SINGLE | MARRIED FILING | UNMARRIED HEAD | MARRIED FILING |
| DEPENDENTS | | SEPARATE | OF HOUSEHOLD | JOINT |
| 0 | \$ 8,482 | \$ 8,482 | N/A | \$ 16,964 |
| 1 | (A) 10,000 | 10,302 | 19,264 | 20,000 |
| 2 | 11,552 | 12,602 | 20,135 | 23,600 |
| 3 | 13,852 | 14,902 | 23,800 | 27,300 |
| 4 | 16,152 | 17,202 | 25,200 | (C) 31,000 |
| 5 | 18,452 | 19,502 | (B) 26,575 | 31,000 |

| | (A) single, \$10,000 income*, one dependent | (B) unmarried head of household, \$26,575 income*, five dependents | (C) married filing joint, \$31,000 income*, four dependents |
|---------------------------|---|--|--|
| Income* | \$ 10,000 | \$ 26,575 | \$ 31,000 |
| less: Dependent exemption | -2,300 | -11,500 | -9,200 |
| Standard deduction | -4,833 | -9,665 | -9,665 <u>-6,300</u> \$ 5,835 |
| Personal exemption | <u>-2,100</u> \$ 767 | \$ <u>-4,200</u> \$ 1,210 | -6,300 |
| Net taxable income | \$ 767 | \$ 1,210 | \$ 5,835 |
| | | | |
| Tax (optional tax table) | \$ 20 | \$ 32 | \$ 151 |
| less: Family tax credit | <u>-80</u> | <u>-240</u> | <u>-240</u> |
| Tax owed | \$ 0 | \$ 0 | \$ 0 |

ARIZONA FORM **140EZ**

Resident Personal Income Tax Return (EZ Form)



| Υοι 1 | - | rst Name and Middle Initial | | Last Name | | Enter You | r Social Security | y No. |
|------------------|-------|---|-----------------|---------------------------------|--------------------------|-------------------|-------------------|----------|
| | use | 's First Name and Middle Initial (if box 4 checked) | | Last Name | | your SSN(s). | use's Social Se | curity I |
| 1 | rrent | Home Address - number and street, rural route | Apt. No. | Daytime Phone (with are | a code) | Home Phone | with area code |) |
| | | wn or Post Office State Zip Code | | | | 94 | | |
| ני א | | wn or Post Office State Zip Code | | | REVENUE | USE ONLY. DO | NOT MARK IN TH | HIS AR |
| T | | | | | | | | |
| | 6 | You <u>must</u> use Arizona Form 140 if: Your Arizona taxable income on line | | 00 or more | | | | |
| | | You are claiming estimated payments | | ou or more. | | | | |
| | | You are taking a subtraction for: | 5. | | 88 | | 1 | |
| 2 | | – active duty military pay | | | | | | |
| 5 | | – wages earned on Indian reservation | on(s) | | 81 | | 80 | |
| $\left \right $ | | | (-) | | | | 80 | |
| 1 | FIL | ING STATUS: Check one box. | | | | | | |
| | 4 | Married filing joint return | | | | | | |
| | | ☐ Single | | | | | | |
| | | | | | | | | |
| | | Federal adjusted gross income from your fe | | | | | 6 | |
| | 7 | | - | _ | | - | | |
| | | checked filing status box 5, enter \$6,933 | | | | | 7 | |
| | | Arizona taxable income: Subtract line 7 from | | | | | 8 | |
| | | Amount of tax from Optional Tax Tables | | | | | 9 | |
| | | Family income tax credit from worksheet on | | | | | 10 | |
| ; | 11 | Clean Elections Fund Tax Credit for donatio | - | - | | | | |
| | 12 | on page 5 of the instructions Balance of tax: Subtract lines 10 and 11 fr | | | | | 11 | |
| | 12 | than line 9, enter zero | | | | | 12 | |
| | 13 | Arizona income tax withheld during 2012 | | | | | 13 | |
| | | 2012 Arizona extension payment (Form 204 | | | | | | |
| | | Increased Excise Tax Credit from workshee | , | | | | | |
| | | Total payments/credits: Add lines 13 thro | | | | | 16 | |
| | | TAX DUE / AMOUNT OWED: If line 12 is n | | | | | | |
| 2 | | Make check payable to Arizona Department | | | | | 17 | |
| | 18 | REFUND / OVERPAYMENT: If line 16 is m | | | - | | 18 | |
| | | Direct Deposit of Refund: Check box 18A if your dep | osit will be ul | timately placed in a foreign ac | count; <u>see instru</u> | <u>ctions</u> 18A | | |
| | | ROUTING NUMBER ACCOUNT 98 I | NUMBER | | | | | |
| | | | | | |] Savings | | |
| Ś | 19 | Last name(s) used in prior years - if different | nt from nar | ne(s) used in current yea | ar | | | |
| | | | | | | | | |
| | | | | | | | | |
| j | | | | | | | | |
| 2 | | | PLE | ASE SIGN HERE | | | | |
| | | I have read this return and any attachments with | | | | | | |
| | - | true, correct and complete. Declaration of prepar | rer (other th | an taxpayer) is based on a | II information of | which prepare | er has any knowl | ledge |
| | - | | | | | | | |
| | | YOUR SIGNATURE | | DATE | OCCUPATIO | JN | | |
| | - | SPOUSE'S SIGNATURE | | DATE | | OCCUPATION | | |
| 1 | | GI GUGE O GIGINAI URE | | DATE | 3500953 | CCOPATION | | |
| | | | | | | | | |
| | | PAID PREPARER'S SIGNATURE | DATE | FIRM'S NAME (PRE | PARER'S IF SFI | F-EMPLOYED) | | |

ADOR 10534 (12)

THIS PAGE INTENTIONALLY LEFT BLANK



e-file Leave the Paper Behind - e-file!

- **Quick Refunds**
- Accurate
- **Proof of Acceptance**
- Free **

No more paper, math errors, or mailing delays when you *e-file*!

Refunds in as little as 7 to 10 days with direct deposit option.

e-file today, pay by April 15, 2013 to avoid penalties and interest.

e-file through an Authorized IRS/DOR e-file provider or by using your personal computer and the Internet. Visit our web site at www.azdor.gov for a listing of approved *e-file* providers and on-line filing sources.

** For free *e-file* requirements, check out our web site at www.azdor.gov.

Who Can Use Form 140EZ?

You can use Form 140EZ to file for 2012 if all of the following apply to you.

- You are single, or if married, you and your spouse are filing a joint return.
- You (and your spouse, if married filing a joint return) are full year residents of Arizona.
- You (and your spouse, if married filing a joint • return) were under age 65 and not blind at the end of 2012.
- You are not claiming any dependents.
- You are not claiming an exemption for a qualifying parent or grandparent.
- You are not making any adjustments to income. •
- You do not itemize deductions.
- You are not making voluntary gifts through means of a refund check-off.
- Your Arizona taxable income is less than \$50,000, • regardless of your filing status.
- The only tax credits you are claiming are:
 - the family income tax credit
 - the credit for increased excise taxes •
 - the Clean Elections Fund tax credit for • contributions made prior to August 2, 2012

NOTE: Do not use Form 140EZ if you are an active duty military member. You may subtract all of your active duty military pay included in your federal adjusted gross income, but you cannot do this on Form 140EZ. To take this subtraction, you must file your 2012 return using Form 140. For more information, see Form 140 instructions.

Do You Have to File?

| Arizona Filing Requirements These rules apply to all Arizona taxpayers | | | | | | | |
|---|--|--|--|--|--|--|--|
| You must file if you are: | AND your Arizona adjusted gross income is at least: | OR your gross income is at least: | | | | | |
| • Single | \$ 5,500 | \$15,000 | | | | | |
| Married filing joint | \$11,000 | \$15,000 | | | | | |
| • Married filing separate | \$ 5,500 | \$15,000 | | | | | |
| Head of household | \$ 5,500 | \$15,000 | | | | | |

If you are an Arizona resident, you must report income from all sources. This includes out-of-state income.

To see if you have to file, figure your gross income the same as you would figure your gross income for federal income tax purposes. Then, you should exclude income Arizona law does not tax.

Income Arizona law does not tax includes the following.

- Interest from U.S. Government obligations
- Social security retirement benefits received under Title II of the Social Security Act
- Benefits received under the Railroad Retirement Act
- Active duty military pay
- Pay received for active service as a reservist or a National Guard member

If you use this form, your Arizona adjusted gross income is the same as your federal adjusted gross income that you entered on line 6.

NOTE: Even if you do not have to file, you must still file a return to get a refund of any Arizona income tax withheld.

Do You Have to File if You Are an American Indian?

You must file if you meet the Arizona filing requirements unless all the following apply to you.

- You are an enrolled member of an Indian tribe.
- You live on the reservation established for that tribe.
- You earned all of your income on that reservation.

Enrolled members of American Indian tribes that must file a return may subtract wages earned while living and working on their tribe's reservation. If you are eligible to subtract these wages, you must file Form 140. In this case, do not file Form 140EZ.

The department has issued a ruling on the Arizona tax treatment of American Indians. This ruling is ITR 96-4. To see this ruling, visit our web site at www.azdor.gov and click on Legal Research and then click on Rulings.

Do You Have to File if You Are the Spouse of an American Indian and You Are Not an Enrolled Indian?

You must file if you meet the Arizona filing requirements. The department has issued a ruling on the tax treatment of spouses of American Indians. This ruling is ITR 96-4. To see this ruling, visit our web site at www.azdor.gov and click on Legal Research and then click on Rulings.

Do You Have to File if You Are in the Military?

You must file if you meet the Arizona filing requirements unless **all** the following apply to you.

- You are an active duty member of the United States armed forces.
- Your only income for the taxable year is pay received for active duty military service.
- There was no Arizona tax withheld from your active duty military pay.

If Arizona tax was withheld from your active duty military pay, you must file an Arizona income tax return to claim any refund you may be due from that withholding.

You must also file an Arizona income tax return if you have any other income besides pay received for active duty military service.

If you are an Arizona resident and you have to file an Arizona return, you should file using Form 140. If you were an Arizona resident when you entered the service, you remain an Arizona resident, no matter where stationed, until you establish a new domicile. As an Arizona resident, you must report all of your income, no matter where stationed. You must include your military pay, but using Form 140, you may subtract all pay received for active duty military service, to the extent it is included in your federal adjusted gross income.

If you are not an Arizona resident, but stationed in Arizona, the following applies to you.

- You are not subject to Arizona income tax on your military pay.
- You must report any other income you earn in Arizona. Use Form 140NR, *Nonresident Personal Income Tax Return*, to report this income.

To find out more, see our brochure, Pub 704, *Taxpayers in the Military*. To see this brochure, visit our web site at www.azdor.gov and click on Publications.

Residency Status

If you are not sure if you are an Arizona resident for state income tax purposes, we may be able to help. The department has issued a procedure on determining residency status.

This procedure is ITP 92-1. To see this procedure, visit our web site at www.azdor.gov and click on Legal Research and then click on Procedures.

Residents

You are a resident of Arizona if your domicile is in Arizona. Domicile is the place where you have your permanent home. It is where you intend to return if you are living or working temporarily in another state or country. If you leave Arizona for a temporary period, you are still an Arizona resident while gone. A resident is subject to tax on all income no matter where the resident earns the income.

Part-Year Residents

If you are a part-year resident, you must file Form 140PY, *Part-Year Resident Personal Income Tax Return*. You are a part-year resident if you did either of the following during 2012.

- You moved into Arizona with the intent of becoming a resident.
- You moved out of Arizona with the intent of giving up your Arizona residency.

Nonresidents

If you are a nonresident, you must file Form 140NR, Nonresident Personal Income Tax Return.

What if a Taxpayer Died?

If a taxpayer died before filing a return for 2012, the taxpayer's spouse or personal representative may have to file and sign a return for that taxpayer. A personal representative can be an executor, administrator, or anyone who is in charge of the deceased taxpayer's property.

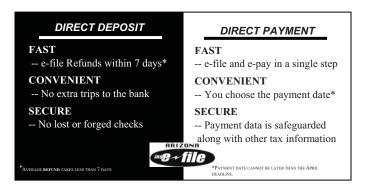
If the deceased taxpayer did not have to file a return but had tax withheld, a return must be filed to get a refund.

The person who files the return should use the form the taxpayer would have used. If the department mailed the taxpayer a booklet, do not use the label. The person who files the return should print the word "deceased" after the decedent's name in the address section of the form. Also enter the date of death after the decedent's name.

If your spouse died in 2012 and you did not remarry in 2012, or if your spouse died in 2013 before filing a return for 2012, you may file a joint return. If your spouse died in 2012, the joint return should show your spouse's 2012 income before death and your income for all of 2012. If your spouse died in 2013, before filing the 2012 return, the joint return should show all of your income and all of your spouse's income for 2012. Print "Filing as surviving spouse" in the area where you sign the return. If someone else is the personal representative, he or she must also sign the return.

Are Any Other Returns Required?

You may also have to file a fiduciary income tax return (Form 141AZ). For details about filing a fiduciary income tax return, call the department at (602) 255-3381.



Claiming a Refund for a Deceased Taxpayer

If you are claiming a refund for a deceased taxpayer, you **must** complete Form 131, *Claim for Refund on Behalf of Deceased Taxpayer*. Attach this form to the **front** of the return.

What Are the Filing Dates and Penalties?

When Should You File?

Your 2012 calendar year tax return is due no later than midnight, April 15, 2013. File your return as soon as you can after January 1, but no later than April 15, 2013.

What if You Cannot File on Time?

You may request an extension if you know you will not be able to file on time.

NOTE: An extension does not extend the time to pay your income tax. For details, see the instructions for Arizona Form 204.

To get a filing extension, you can either:

- 1. Apply for a state extension (Form 204). To apply for a state extension, file Arizona Form 204 by April 15. See Form 204 for details. You do not have to attach a copy of the extension to your return when you file, but make sure that you check box **82F** on page 1 of the return. If you must make a payment, use Arizona Form 204, or visit www.aztaxes.gov to make an electronic payment.
- 2. You may use your federal extension (federal Form 4868). File your Arizona return by the same due date. You do not have to attach a copy of your federal extension to your return, but make sure that you check box **82F** on page 1 of the return.

When Should You File if You Are a Nonresident Alien?

The due date for your Arizona return is not the same as the due date for your federal return. Your Arizona return is due by April 15 even though your federal return is due on June 15. If you want to file your Arizona return after April 15, you must ask for a filing extension. You must file this request by April 15. Arizona will allow up to a 6-month extension. This will allow you to file your return by October 15, 2013. See Form 204 for extension filing details.

If you have a federal 6-month extension, you can file your Arizona return under that extension. If you file using your federal extension, Arizona will also allow you an extra 6 months. Because we will allow only 6 months, the due date for your Arizona return is not the same as the due date for your federal return. In this case, your Arizona return will be due by October 15 even though your federal return will not be due until December 15. If you file your 2012 Arizona calendar year return after October 15, 2013, your return will be late.

If you are a fiscal year filer, your return is due on the 15th day of the fourth month following the close of your fiscal year.

What if You File or Pay Late?

If you file or pay late, we will charge you interest and penalties on the amount you owe. If the U.S. Post Office postmarks your 2012 calendar year return by April 15, 2013, your return will not be late. You may also use certain private delivery services designated by the IRS to meet the "timely mailing as timely filed" rule.

Late Filing Penalty

If you file late, we will charge you a late filing penalty. This penalty is $4\frac{1}{2}$ % (.045) of the tax required to be shown on the return for each month or fraction of a month the return is late. This penalty cannot exceed 25% (.25) of the tax found to be remaining due.

Late Payment Penalty

If you pay your tax late, we will charge you a late payment penalty. This penalty is $\frac{1}{2}$ of 1% (.005) of the amount shown as tax for each month or fraction of a month for which the failure continues. We charge this penalty from the original due date of the return until the date you pay the tax. This penalty cannot exceed a total of 10% (.10) of the unpaid tax.

Extension Underpayment Penalty

If you file your return under an extension, you must pay 90% of the tax shown on your return by the return's original due date. If you do not pay this amount, we will charge you a penalty. This penalty is $\frac{1}{2}$ of 1% (.005) of the tax not paid for each 30 day period or fraction of a 30 day period. We charge this penalty from the original due date of the return until the date you pay the tax. This penalty cannot exceed 25% (.25) of the unpaid tax. If we charge you the extension underpayment penalty, we will not charge you the late payment penalty under Arizona Revised Statutes (A.R.S.) § 42-1125(D).

NOTE: If you are subject to two or more of the above penalties, the total cannot exceed 25% of the unpaid tax.

Interest

We charge interest on any tax not paid by the due date. We will charge you interest even if you have an extension. If you have an extension, we will charge you interest from the original due date until the date you pay the tax. The Arizona interest rate is the same as the federal rate.

When Should You Amend a Return?

If you need to change your return after you have filed, you should file Form 140X, *Individual Amended Income Tax Return*. You should file your amended return after your original return has processed. **Do not** file a new return for the year you are correcting. Generally, you have four years to amend a return to claim a refund.

If you amend your federal return for any year, you must also file an Arizona Form 140X for that year. You must file the Form 140X within 90 days of the final determination of the IRS.

If the IRS makes a change to your federal taxable income for any year, you must report that change to Arizona. You may use one of the following two options to report this change.

Option 1

You may file a Form 140X for that year. If you choose this option, you must amend your Arizona return within 90 days of the final determination of the IRS. Attach a complete copy of the federal notice to your Form 140X.

Option 2

You may file a copy of the final federal notice with the department within 90 days of the final determination of the IRS. If you choose this option, you must include a statement in which you must:

1. Request that the department recompute your tax; and

2. Indicate if you agree or disagree with the federal notice.

If you do not agree with the federal notice, you must also include any documents that show why you do not agree.

If you choose option 2, mail the federal notice and any other documents to:

Arizona Department of Revenue Individual Income Audit 1600 W. Monroe Phoenix, AZ 85007-2650



Line-by-Line Instructions

Tips for Preparing Your Return:

- Make sure that you write your SSN on your return.
- Complete your return using black ink.
- You **must** round dollar amounts to the nearest whole dollar. If 50 cents or more, round up to the next dollar; if less than 50 cents, round down. Do not enter cents.
- You must complete your federal return before you can start your Arizona return.
- Make sure you include your home telephone number. If your daytime number is not the same as your home number, make sure you also include a daytime telephone number.

Entering Your Name, Address, and SSN

NOTE: *Please make sure that you write in your SSN on the appropriate line.*

If your booklet has a peel-off label, use that label if all the information is correct. **If any of the information on the label is incorrect, do not use the label.** Attach the label after you finish your return. If you do not have a peel-off label, print or type your name, address, and SSN in the space provided.

If you are filing a joint return, enter your SSNs in the same order as your names. If your name appears first on the

return, make sure your SSN is the first number listed. If you are a nonresident of the United States or a resident alien who does not have an SSN use the individual taxpayer identification number (ITIN) the IRS issued to you.

For a deceased taxpayer, see page 2 of these instructions.

Use your current home address. The department will send your refund or correspond with you at that address.

NOTE: Make sure your SSN is correct. If you are filing a joint return, also make sure you list your SSNs in the same order every year.

Make sure that you enter your SSN on your return. Make sure that all SSNs are clear and correct. You may be subject to a penalty if you fail to include your SSN. It will take longer to process your return if SSNs are missing, incorrect, or unclear.

ID Numbers for Paid Preparers

If you pay someone else to prepare your return, that person must also include an ID number where asked.

A paid preparer may use any of the following.

- his or her SSN
- the EIN for the business

A paid preparer who fails to include the proper ID numbers may be subject to a penalty.

Your Filing Status

Line 4 Box - Married Filing Joint Return

If you are married and filing a joint return, check box 4.

You may file a joint return if you were married as of December 31, 2012. It does not matter whether or not you were living with your spouse. You may file a joint return, even if you and your spouse filed separate federal returns.

You may file a joint return if your spouse died during 2012 and you did not remarry in 2012. See page 2 of these instructions for details.

Line 5 Box - Single

If you are filing as single, check box 5.

Use this filing status if you were single on December 31, 2012. You are single if any of the following apply to you.

- You have never been married.
- You are legally separated under a decree of divorce or of separate maintenance.
- You were widowed before January 1, 2012, and you did not remarry in 2012, and you do not qualify to file as a qualifying widow or widower with dependent children on your federal return.

Income

Line 6 - Federal Adjusted Gross Income

You must complete your federal return before you enter an amount on line 6. You must complete a 2012 federal return to figure your federal adjusted gross income. You must complete a federal return even if you do not have to file a federal return.

Arizona uses federal adjusted gross income as a starting point to determine Arizona taxable income. Your federal adjusted gross income is your Arizona gross income. **NOTE:** Be sure to use your federal adjusted gross income and not your federal taxable income.

Figuring Your Tax

Line 7 - Standard Deduction and Personal Exemption

| If your filing status is: | Your standard deduction and personal exemption are: |
|---------------------------|--|
| Married filing jointly | \$ 13,865 |
| Single | \$ 6,933 |

Line 8 - Arizona Taxable Income

Subtract line 7 from line 6 and enter the difference. Use this amount to find your tax using the *Optional Tax Tables*.

Line 9 - Tax Amount

Enter the tax from the Optional Tax Tables.

Line 10 - Family Income Tax Credit



e-file software will let you know if you are eligible and will figure the credit for you.

You may take this credit if your income does not exceed the maximum income allowed for your filing status.

If you are married filing a joint return with no dependents, you may take this credit if the amount on Form 140EZ, page 1, line 6, is \$20,000 or less.

If you are single with no dependents, you may take this credit if the amount on Form 140EZ, page 1, line 6, is \$10,000 or less.

You may qualify for this credit even if your parents can claim you as a dependent on their income tax return.

To figure your credit, complete the following worksheet.

| Family Income Tax Credit Worksheet | | | | | | |
|--|-----------|----|--|--|--|--|
| | Check one | | | | | |
| If you checked filing status 4, is the amount on Form 140EZ, page 1, line 6, \$20,000 or less? | Yes | No | | | | |
| If you checked filing status 5, is the amount on Form 140EZ, page 1, line 6, \$10,000 or less? | | | | | | |
| If you checked no, STOP. You do not qualify for this credit. If you checked yes, complete the rest of this worksheet. | | | | | | |
| If you checked filing status 4 (married filing jointly), enter \$80 here. If you checked filing status 5 (single), enter \$40 here. Also enter this amount on Form 140EZ, page 1, line 10. | \$ | | | | | |

NOTE: *The family income tax credit will only reduce your tax and cannot be refunded.*

Line 11 - Clean Elections Fund Tax Credit

NOTE: Arizona tax laws repealed section 16-954, effective August 2, 2012, which allowed a taxpayer to claim a credit for a donation made to the Citizens Clean Election fund on the income tax return. If you donated to the fund prior to August 2, 2012, you may take a credit for that contribution.

For 2012, you may claim a credit for:

- Donations made directly to the fund during 2012, but prior to August 2, 2012.
- A donation made to the fund on your 2011 income tax return that you filed prior to August 2, 2012.

Complete the worksheet below to figure your credit.

| Wo | Worksheet for Calculating the 2012 Clean Elections Fund Tax Credit | | | | | | |
|-----|---|--|--|--|--|--|--|
| 1. | Enter the amount donated directly to the fund during 2012, but prior to August 2, 2012. | | | | | | |
| 2. | If you filed your 2011 tax return prior to August 2, 2012, enter the amount donated to the fund with your 2011 tax form. | | | | | | |
| 3. | Add line 1 and line 2. Enter the total. | | | | | | |
| 4. | Enter the amount from Form 140EZ, line 9. | | | | | | |
| 5. | Enter the amount from Form 140EZ, line 10. | | | | | | |
| 6. | Subtract the amount on line 5 from the amount on line 4. | | | | | | |
| 7. | Multiply the amount on line 6 by 20% (.20). | | | | | | |
| 8. | Enter \$670 if single. Enter \$1,340 if married filing jointly. | | | | | | |
| 9. | Enter the larger of line 7 or line 8. | | | | | | |
| 10. | Enter the smaller of line 3, line 6, or line 9 here and also on Form 140EZ, line 11. | | | | | | |
| NO | NOTE: This credit will only reduce your tax and cannot be | | | | | | |

NOTE: This credit will only reduce your tax and cannot be refunded. You may not carry forward any amount of unused credit.

Payments

Line 13 - 2012 Arizona Income Tax Withheld

Enter the Arizona income tax withheld shown on the Form(s) W-2 from your employer. Attach the Form(s) W-2 after the last page of your return.

NOTE: You should receive your Form(s) W-2 no later than January 31. If you did not receive a Form W-2 or you think

your Form W-2 is wrong, contact your employer.

Line 14 - 2012 Arizona Extension Payment (Form 204)

Use this line to report the payment you sent with your extension request or the electronic extension payment you made using www.aztaxes.gov.

Line 15 - Increased Excise Tax Credit

You may take this credit if you meet all of the following:

- 1. You meet the income threshold for your filing status.
- 2. You are not claimed as a dependent by any other taxpayer.
- 3. You were not sentenced for at least 60 days of 2012 to a county, state or federal prison.

If you are married filing a joint return, you may take this credit if the amount on Form 140EZ, page 1, line 6, is \$25,000

or less. If you are single, you may take this credit if the amount on Form 140EZ, page 1, line 6, is \$12,500 or less.

To figure your credit, complete the following worksheet.

| Credit for Increased Excise Taxes Worksheet | | | | | |
|--|------|--------|--|--|--|
| | Chee | ek one | | | |
| If you checked filing status 4, is the amount on Form 140EZ, page 1, line 6, \$25,000 or less? | Yes | No | | | |
| If you checked filing status 5, is the amount on Form 140EZ, page 1, line 6, \$12,500 or less? | | | | | |
| If you checked no, STOP. You do not qualify for this credit. If you checked yes, complete the rest of this worksheet. | | | | | |
| If you checked filing status 4 (married filing jointly), enter \$50 here. If you checked filing status 5 (single), enter \$25 here. Also enter this amount on Form 140EZ, page 1, line 15. | \$ | | | | |

Note: The credit cannot exceed \$100 per household. Do not claim this credit if someone else in your household has already claimed \$100 of the credit. If someone else in your household has claimed less than \$100, you may claim the credit as long as all credit claims filed from your household do not exceed \$100.

Refund or Tax Due

Line 17 - Tax Due/Amount Owed

If line 12 is more than line 16, subtract line 16 from line 12 and enter the amount of tax due. Skip line 18. You may pay only with a check, electronic check, money order, or credit card.

Check or money order

NOTE: Attach your check or money order to the front of your return in the lower left hand corner where indicated. *Please do not send cash.*

Make your check payable to Arizona Department of Revenue. Write your SSN on the front of your check or money order. The department cannot accept checks or money orders in foreign currency. You must make payment in U.S. dollars.

Electronic payment from your checking or savings account

You can make an electronic payment from your checking or savings account to pay your balance due for 2012. There is no fee to use this method. To make an electronic payment, go to www.aztaxes.gov and click on the "Make a Payment" link. The "E-Check" option in the "Payment Method" dropdown box will debit the amount from the checking or savings account that you specify. If you make an electronic payment from your checking or savings account, you will receive a confirmation number. **Please keep this confirmation number as proof of payment**.

NOTE: You may not make an electronic payment from your checking or savings account if the payment will ultimately be coming from a foreign account. In this case, you must pay by check or money order.

Credit card payment

You can pay with your Discover, MasterCard, Visa, or American Express credit card. Go to www.aztaxes.gov and click on the "Make a Payment" link, and choose the credit card option. This will take you to a third party vendor site (provider). The provider **will charge** you a convenience fee based on the amount of your tax payment. The provider will tell you what the fee is during the transaction; you will have the option to continue or cancel the transaction. If you complete the credit card transaction, you will receive a confirmation number. **Please keep this confirmation number as proof of payment.**

Installment Payments

If you cannot pay the full amount shown on line 17 when you file, you may ask to make monthly installment payments. To make this request, complete Arizona Form 140-IA, *Individual Income Tax Installment Agreement Request*, and mail the completed form to the address on the Form 140-IA. **Do not mail Form 140-IA with your income tax return.** You may obtain this form from our web site at www.azdor.gov.

If you cannot pay the full amount shown on line 17, you will be charged interest and may be charged a late payment penalty on the tax not paid by April 15, 2013. To limit the interest and penalty charges, pay as much of the tax as possible when you file.

Line 18 - Overpayment/Refund

If line 16 is more than line 12, subtract line 12 from line 16.

If you owe money to any Arizona state agency, court, county, incorporated city or town and certain federal agencies, your refund may go to pay some of the debt. If so, the department will let you know by letter.

Tax Tip: If you change your address before you get your refund, let the department know. Write to: Refund Desk, Arizona Department of Revenue, 1600 W Monroe, Phoenix AZ 85007. Make sure that you include your SSN in your letter.

Direct Deposit of Refund

Complete the direct deposit line if you want us to directly deposit the amount shown on line 18 into your account at a bank or other financial institution (such as a mutual fund, brokerage firm or credit union) instead of sending you a check. Be sure to check the box if the direct deposit will ultimately be placed in a foreign account.

NOTE: Check the box on line **18**A if the direct deposit will ultimately be placed in a foreign account. If you check box **18**A, do not enter your routing or account numbers. If this box is checked, we will not direct deposit your refund. We will send you a check instead.

Why Use Direct Deposit?

- You will get your refund fast even faster if you e-file!
- Payment is more secure since there is no check to get lost.
- It is more convenient. No trip to the bank to deposit your check.
- Saves tax dollars. A refund by direct deposit costs less to process than a check.

NOTE: We are not responsible for a lost refund if you enter the wrong account information. Check with your financial institution to get the correct routing and account numbers and to make sure your direct deposit will be accepted.

Routing Number

MAKE SURE YOU ENTER THE CORRECT ROUTING NUMBER

The routing number must be 9 digits. The first 2 digits must be 01 through 12 or 21 through 32. Otherwise, the direct deposit will be rejected and a check sent instead. On the sample check, the routing number is 250250025.

Your check may state that it is payable through a financial institution different from the one at which you have your checking account. If so, **do not** use the routing number on that check. Instead, contact your financial institution for the correct routing number to enter here.

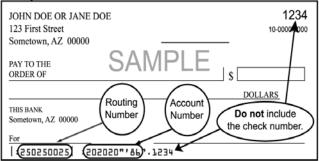
Account Number

MAKE SURE YOU ENTER THE CORRECT ACCOUNT NUMBER

The account number can be up to 17 characters (both numbers and letters). **DO NOT** include hyphens, spaces or special symbols. Enter the number from left to right and leave any unused boxes blank. On the sample check below, the account number is 20202086. Be sure **not** to include the check number.

NOTE: *If the direct deposit is rejected, a check will be sent instead.*

Sample Check



Note: The routing and account numbers may be in different places on your check.



Line 19 - Last Name(s) Used in Prior Years

Use line 19 if the last name that you are using on this return is not the same as the last name you used on returns filed for the last 4 years. On line 19, enter any other last name(s) that you used when filing your return during the last 4 years.

Sign Your Return

You must sign your return. If married filing a joint return, both you and your spouse must sign, even if only one had income. Form 140EZ is not considered a valid return unless you sign

it. The department cannot send a refund check if you, and your spouse if married filing jointly, fail to sign the return.

Instructions Before Mailing

- Make sure your SSN is on your return.
- Be sure you enter your home telephone number in the space provided on the front of your return. If your daytime number is not the same as your home number, make sure you also include a daytime telephone number.
- Check to make sure that your math is correct. A math error can cause delays in processing your return.
- Make sure your NAME is on the return. If you received your return in the mail, use the peel-off label. If the information on the label is not correct, do not use it.
- Check the **boxes** to make sure you filled in all required boxes.
- Sign your return and have your spouse sign, if filing jointly.
- Attach all required documents.
 - 1. Attach Form(s) W-2 after the last page of your return.
 - 2. Write your SSN on the front of your check. Attach your check to the front of your return in the lower left hand corner where indicated.

The department may charge you \$25 for a check returned unpaid by your financial institution.

• Do not send correspondence with your return.

Filing Your Return

To mail your return, use the envelope that came in your booklet. To avoid delays, please use separate envelopes for each return.

Where Should I Mail My Return?

If you are expecting a refund, or owe no tax, or owe tax but are not sending a payment, use the yellow address label attached to the envelope. If the envelope or label is missing, send the return to: Arizona Department of Revenue, PO Box 52138, Phoenix AZ 85072-2138.

If you are sending a payment with this return, use the white address label attached to the envelope. If the envelope or label is missing, send the return to: Arizona Department of Revenue, PO Box 52016, Phoenix AZ 85072-2016.

Make Sure You Put Enough Postage on the Envelope.

The U.S. Post Office must postmark your return or extension request by midnight April 15. A postage meter postmark will not qualify as a timely postmark. *Only a postmark from the U.S. Post Office will qualify.* You may also use certain private delivery services designated by the IRS to meet the "timely mailing as timely filed" rule.

How Long to Keep Your Return

You must keep your records as long as they may be needed for the administration of any provision of Arizona tax law. Generally, this means you must keep records that support items shown on your return until the period of limitations for that return runs out.

The period of limitations is the period of time in which you can amend your return to claim a credit or refund or the department can assess additional tax. A period of limitations is the limited time after which no legal action can be brought. Usually, this is four years from the date the return was due or filed. In some cases, the limitation period is longer than four years. The period is six years from when you file a return if you underreport the income shown on that return by more than 25%. The department can bring an action at any time if a return is false or fraudulent, or you do not file a return. To find out more about what records you should keep, get federal Publication 552.

Where's My Refund?

If you e-filed, you can expect your refund within 2 weeks of the date you filed. If you filed a paper return, you can expect your refund within 12 weeks of the date you filed. You can check on your refund by visiting www.azdor.gov and clicking on "Where's my refund?" If you have not received your refund

within the noted time frames, you may call one of the numbers listed on the back cover. Before you call, be sure to have a copy of your 2012 tax return on hand. You will need to know your SSN, your filing status and your 5-digit zip code.

Calling the Department

Your tax information on file with the department is confidential. If you want the department to discuss your tax matters with someone other than yourself, you must authorize the department to release confidential information to that person. You may use Form 285, to authorize the department to release confidential information to your appointee. See Form 285 for details.

HOW MUCH INCOME CAN YOU HAVE AND PAY NO TAXES? EXAMPLES

You still have to file a return, but you pay no taxes if your income is less than the levels shown in the chart below. **For purposes of this chart**, "income" means Arizona adjusted gross income plus the dependent exemption claimed (Form 140, page 1, line 15 plus the amount on Form 140, page 2, line C15; or Form 140A, page 1, line 18, plus the amount on Form 140A, page 1, line 15; or Form 140EZ, page 1, line 6). *To rely on this chart, you must claim the family income tax credit, if you qualify.*

| FILING STATUS | | | | | | | |
|-------------------------|------------|----------------------------|-----------------------------------|-------------------------|--|--|--|
| NUMBER OF DEPENDENTS | SINGLE | MARRIED FILING SEPARATE | UNMARRIED HEAD OF HOUSEHOLD | MARRIED FILING JOINT | | | |
| 0 | \$ 8,482 | \$ 8,482 | N/A | \$ 16,964 | | | |
| 1 | (A) 10,000 | 10,302 | 19,264 | 20,000 | | | |
| 2 | 11,552 | 12,602 | 20,135 | 23,600 | | | |
| 3 | 13,852 | 14,902 | 23,800 | 27,300 | | | |
| 4 | 16,152 | 17,202 | 25,200 | (C) 31,000 | | | |
| 5 | 18,452 | 19,502 | (B) 26,575 | 31,000 | | | |

| | (A) single, \$10,000 income*, one dependent | (B) unmarried head of household, \$26,575 income*, five dependents | (C) married filing joint, \$31,000 income*, four dependents |
|---------------------------|---|--|---|
| Income* | \$ 10,000 | \$ 26,575 | \$ 31,000 |
| less: Dependent exemption | -2,300 | -11,500 | -9,200 |
| Standard deduction | -4,833 | -9,665 | -9,665 |
| Personal exemption | <u>-2,100</u> \$ 767 | \$ <u>-4,200</u> \$ <u>1,210</u> | \$ <u>-6,300</u> \$ <u>5,835</u> |
| Net taxable income | \$ 767 | \$ 1,210 | \$ 5,835 |
| | | | |
| Tax (optional tax table) | \$ 20 | \$ 32 | \$ 151 |
| less: Family tax credit | <u>-80</u> \$ 0 | <u>-240</u> | \$ <u>-240</u> |
| Tax owed | \$ 0 | \$ 0 | \$ 0 |

*For purposes of these examples, "income" means Arizona adjusted gross income plus the dependent exemption amount claimed

Part-Year Resident Personal Income Tax Return

 $\underline{OR} \text{ FISCAL YEAR BEGINNING } \underline{[M,M]D,D]Y,Y,Y,Y] \text{ and ending } \underline{[M,M]D,D]Y,Y,Y,Y].$

| FOR |
|---------------|
| CALENDAR YEAR |
| 2012 |

| 82F Check box 82F | | | Last Name | | Vou | r Social Secur | rity No |
|---|------------------------------------|------------------------------|------------------------------------|---------------------------------------|---------------|-----------------|-------------|
| | | | | | nter | | ity into. |
| Spouse's First Name and Middle | Initial <i>(if box 4 or 6 cl</i> | necked) | Last Name | | our SN(s). | ouse's Social S | Security No |
| urrent Home Address - number 2 | and street, rural route | e Apt. No. | Daytime Phone (with area | · · · · · · · · · · · · · · · · · · · | ome Phone (| (with area cod | le) |
| ity, Town or Post Office | State Zip Co | de | | | <u> </u> | | |
| | | | | | | | |
| S 4 Married filing joint 5 Head of household 6 Married filing sepa 7 Single | eturn NAME OF QUAL | | | | SE ONLY. DO | NOT MARK IN | THIS AREA |
| 5 Head of household | | | | | | | |
| 9 6 Married filing sepa | ate return. Enter spo | ouse's name a | and Social Security No. abov | re. | | | |
| 7 Single | | | | | | | |
| | claimed. Do not p | ut a check m | ark. | 88 | | | |
| Image: Non-State State St | | | | | | | |
| 9 Blind (you and/or | | | | | | | |
| Dependents. Fro | m page 2, line A2 – a | o not include s | self or spouse. | 81 | | 80 | |
| 11 Qualifying parent | and grandparents fr | | | | | | |
| 12-13 Residency Status (che | | | | 13 🗌 Part-Year | Resident Act | ive Military | |
| 14 Federal adjusted gross inc | | | | | 0 | | |
| | | | | | | 15 | 0 |
| | | | | | | 16 | 0 |
| | | | | | | 17 | 0 |
| | | | tract line 17 | | | 18 | 0 |
| | | | , page 1619 I ITE | | | 19 | 0 |
| | | | | | | 20 | 0 |
| | | | ess than zero, <i>enter zero</i> | | | 21 | 0 |
| | | | | | | 22 | 0 |
| | | | ine 35 | | | 23 | 0 |
| • | | | | | | 24 | 0 |
| | | | of the instructions | | | 24 25 | 0 |
| | | | <u>321, 322 and 323, if Form 3</u> | | | 25 26 | 0 |
| | | | 27 [3,] [3,] | | | 20 | 0 |
| | | | | | | 20 | 0 |
| | | | ugust 2, 2012 (from workshe | | | 28 29 | 0 |
| | | | m of lines 25, 26 and 28 is more | | | 30 | 0 |
| | | | | | | 30 31 | |
| | | | | | | - | 0 |
| | , | | | | | 32 | 0 |
| | | - | nstructions | | | 33 | 0 |
| | | | nount 34 1 | | | 34 | 0 |
| | | | | | | 35 | 0 |
| - | | | 29, and enter amount of tax due. | - | | 36 | |
| | • | | om line 35, and enter amount of | | | 37 | 0 |
| • | | | | | | 38 | 0 |
| | Subtract line 38 from line | 9 37 | | | | 39 | U |
| 40 - 49 Voluntary Gifts to: | | | | | | 5 | |
| Aid to Education | | 00 | Arizona Wildlife | 41 | 00 | | |
| Child Abuse Prevention | | 00 | Domestic Violence Shelter | 43 | 00 | | |
| I Didn't Pay Enough Fund | | 00 | National Guard Relief Fund | | 00 | | |
| Neighbors Helping Neighbors. | | 00 | Special Olympics | | 00 | - | |
| Veterans' Donations Fund | | | Political Gift | | 00 | | |
| • | | | 02 Democratic 503 Green | | - | | |
| | | | ······ | | | 51 | 0 |
| | | | r or Fisherman 523 Form 22 | | - | | |
| ÷ | | | | | | 53 | 0 |
| | | | ount owed on line 55 | | | 54 | 00 |
| Direct Deposit of Refund: C | heck box 54A if your de ACCOUNT | posit will be ulti NUMBER | mately placed in a foreign acco | | ecking or | | |
| 98 | | | | | | | |
| 55 AMOUNT OWED: Add line | s 36 and 53. Make ch | eck pavable to A | Arizona Department of Revenue; | include SSN on p | avment | 55 | 0 |

ADOR 10149 (12)

ARIZONA FORM **140PY**

| Yo | our Nan | ne (as shown on page 1) | | Your Socia | al Security No. | | | |
|-----------------|-----------|--|---------------|-----------------------|--------------------|--------|---------------|------------|
| | A1 | List children and other dependents. Do not list yourself or spouse. | . If more s | pace is needed. | | | | |
| | | attach a separate sheet. | | | NO. OF MONTHS | LIVED |] | |
| | | FIRST AND LAST NAME SOCIAL SECURITY | Y NO. | RELATIONSHIP | IN YOUR HOME I | | | |
| | | | | | | | | |
| | | | | | | | 1 | |
| ents | | | | | | | <u> </u> | |
| nde | A2 | Enter total number of persons listed in A1 here and on the front of | , | | | TAL | A2 | |
| Dependents | A3 | a Enter the names of the dependents listed above who do not qua | alify as you | ur dependent on you | ir federal return: | | 1 | |
| | | h. Enter demondente listed eksis whe was not deined en was fa | | | | |] | |
| PART A: | | b Enter dependents listed above who were not claimed on your fe | ederal retu | rn due to education | credits: | | 1 | |
| PAF | DA | List qualifying parents and grandparents. If more space is needed | attach a | senarate sheet | | |] | |
| | | You cannot list the same person here and also on line A1. For info | | | | | | |
| | | qualifying parent or grandparent, see page 5 of the instructions. | | | NO. OF MONTHS | LIVED |] | |
| | | FIRST AND LAST NAME SOCIAL SECURITY | Y NO. | RELATIONSHIP | IN YOUR HOME I | N 2012 | | |
| | | | | | | | | |
| | A5 | Enter total number of persons listed in A4 here and on the front of | this form, | box 11 | ТС | TAL | A5 | |
| | B6 | Dates of Arizona residency: From $[M, M] D, D] Y, Y, Y, Y$ to | $M_M D_1$ | D[Y,Y,Y,Y] | 2012 FEDER | | 2012 | 2 ARIZONA |
| Ð | | List other state(s) of residency: | | | Amount from Federa | | | mount Only |
| of Total Income | B7 | Wages, salaries, tips, etc. | | | | 00 | 1 | 00 |
| llno | B8 | Interest | | | | 00 | 1 | 00 |
| Tota | B9 | Dividends | | | | 00 | 1 | 00 |
| | B10 | Arizona income tax refunds | | | | 00 | 1 | 00 |
| rcent | | Alimony received | | | | 00 | 1 | 00 |
| erc | B12 | Business income (or loss) from federal Schedule C | | | B12 | 00 | 1 | 00 |
| Б Б | B13 | Gains (or losses) from federal Schedule D | orotiono fr | | B13 | 00 | 1 | 00 |
| rizor | | Rents, royalties, partnerships, estates, trusts, small business corported on your federal return | | | | 00 | 1 | 00 |
| Ā | | Total income: Add lines B7 through B15 | | | | 00 | 1 | 00 |
| Ë | | Federal adjustments. Attach your own schedule | | | | 00 | 1 | 00 |
| | | Federal adjusted gross income: Subtract line B17 from line B16 in the | | | | 00 | 11 | |
| Δ. | | Arizona income: Subtract line B17 from line B16 in the ARIZONA column | | | | | B19 | 00 |
| | | Arizona percentage: Divide line B19 by line B18, and enter the result (| | | | | B20 | % |
| o | C21 | I.R.C. §179 expense in excess of allowable amount. Also see the in | nstructions f | or line D34 | | | C21 | 00 |
| L O C | C22 | Total depreciation included in Arizona gross income | | | | | C22 | 00 |
| PAR | | Other additions to income: See instructions and attach your own sched | lule | | | | C23 | 00 |
| -4 | C24 | Total: Add lines C21 through C23. Enter here and on the front of this form | | | | | C24 | 00 |
| e | | Exemption: Age 65 or over. Multiply the number in box 8, page 1, by \$2 | | | | 00 | - | |
| com | | Exemption: Blind. <i>Multiply</i> the number in box 9, page 1, by \$1,500 | | | | 00 | - | |
| _ | | Exemption: Dependents. <i>Multiply</i> the number in box 10, page 1, by \$2, | | | D27 | 00 | - | |
| from | | Exemption: Qualifying parents and grandparents. <i>Multiply</i> the numb | | | | 00 | - | |
| ons | | Total exemptions: Add lines D25 through D28 Multiply line D29 by the percentage on line B20, and enter the rest | | | | | D30 | 00 |
| Subtraction | D30 | Interest on U.S. obligations such as U.S. savings bonds and treas | | | | | D30 | 00 |
| ubtr | D32 | Arizona state lottery winnings included on line B15 in the ARIZON/ | | | | | D32 | 00 |
| ທັ | D33 | U.S. Social Security or Railroad Retirement Act benefits included in | | | | | D33 | 00 |
| Ö | | Adjustment for I.R.C. §179 expense not allowed | • | | | | D34 | 00 |
| AR. | | Other subtractions from income: See instructions and attach your own | | | | | D35 | 00 |
| а. | | Total: Add lines D30 through D35. Enter here and on the front of this form | n, line 17 | | | | D36 | 00 |
| | E37 | Last name(s) used in prior years - if different from name(s) used in cu | | · | | | | |
| | RE | I have read this return and any attachments with it. Under penal true, correct and complete. Declaration of preparer (other than t | | | | | | |
| | | YOUR SIGNATURE | DATE | | CCUPATION | | | |
| | SIGN | | | | | | | |
| | | SPOUSE'S SIGNATURE | DATE | SF | POUSE'S OCCUPAT | ION | | |
| | PLEASE | PAID PREPARER'S SIGNATURE DATE | FIRM | 'S NAME (PREPARER | S IF SELF-EMPLO | YED) | | |
| | 2 | PAID PREPARER'S TIN PAID PREPARER'S ADDRESS | | | <u>(</u> | | I RER'S PI | HONE NO. |
| | f you a | re sending a payment with this return, mail to Arizona Department of Rever | nue, PO Bo | x 52016, Phoenix, AZ, | | | | |

If you are expecting a refund or owe no tax, or owe tax but are not sending a payment, mail to Arizona Department of Revenue, PO Box 52138, Phoenix, AZ, 85072-2138. **58**ADOR 10149 (12) Page 2 of 2 Page 2 of 2

e-file Leave the Paper Behind - e-file!

- Quick Refunds
- Accurate
- Proof of Acceptance
- Free **

No more paper, math errors, or mailing delays when you *e-file*!

Refunds in as little as 7 to 10 days with direct deposit option.

e-file today, pay by April 15, 2013, to avoid penalties and interest.

e-file through an Authorized IRS/DOR *e-file* provider or by using your personal computer and the Internet. Visit our web site at www.azdor.gov for a listing of approved *e-file* providers and on-line filing sources.

** For free *e-file* requirements, check out our web site at www.azdor.gov.

Are You Subject to Tax in Arizona?

As a part-year resident, you are subject to tax on all of the following.

- 1. Any income you earned in 2012 while an Arizona resident. This includes any interest or dividends received from sources outside Arizona.
- 2. Any income you earned from an Arizona source in 2012 before moving to (or after leaving) the state.

NOTE: If you also have Arizona source income and deductions for the portion of the year you were an Arizona nonresident, file Arizona Form 140PY for the entire taxable year.

Do You Have to File?

| Arizona Filing Requirements These rules apply to all Arizona taxpayers | | | | | | | |
|---|---------------------|---------------------|--|--|--|--|--|
| You must file if | and your Arizona | or your gross | | | | | |
| you are: | adjusted gross | income is at least: | | | | | |
| | income is at least: | | | | | | |
| Single | \$ 5,500 | \$15,000 | | | | | |
| Married filing joint | \$11,000 | \$15,000 | | | | | |
| Married filing separate | \$ 5,500 | \$15,000 | | | | | |
| Head of household | \$ 5,500 | \$15,000 | | | | | |

If you are a part-year resident, you must report all income for the part of the year you were an Arizona resident, plus any income from Arizona sources for the part of the year you were an Arizona nonresident.

To see if you have to file, figure your gross income the same as you would figure your gross income for federal income tax purposes. Then you should exclude income Arizona law does not tax.

You can find your Arizona adjusted gross income on line 18 of Arizona Form 140PY.

NOTE: You must file a state return even if your employer withheld all or part of the tax. Even if you do not have to file, you must still file a return to get a refund of any Arizona income tax withheld.

Do You Have to File if You Are an American Indian?

You must file if you meet the Arizona filing requirements unless **all** the following apply to you.

- You are an enrolled member of an Indian tribe.
- You live on the reservation established for that tribe.
- You earned all of your income on that reservation.

The department has issued a ruling on the Arizona tax treatment of American Indians. This ruling is ITR 96-4. To see this ruling, visit our web site at www.azdor.gov and click on Legal Research and then click on Rulings.

Do You Have to File if You Are the Spouse of an American Indian and You Are Not an Enrolled Indian?

You must file if you meet the Arizona filing requirements. The department has issued a ruling on the tax treatment of spouses of American Indians. This ruling is ITR 96-4. To see this ruling, visit our web site at www.azdor.gov and click on Legal Research and then click on Rulings.

Do You Have to File if You Are in the Military?

You must file if you meet the Arizona filing requirements unless **all** the following apply to you.

- You are an active duty member of the United States armed forces.
- Your only income for the taxable year is pay received for active duty military service.
- There was no Arizona tax withheld from your active duty military pay.

If Arizona tax was withheld from your active duty military pay, you must file an Arizona income tax return to claim any refund you may be due from that withholding.

You must also file an Arizona income tax return if you have any other income besides pay received for active duty military pay.

If you were an Arizona resident when you entered the service, you remain an Arizona resident, no matter where stationed, until you establish a new domicile. As an Arizona part-year resident, you must report all of your income for the portion of the year you were an Arizona resident, no matter where stationed. You must include your military pay, but using Form 140PY, you may subtract all pay received for active duty military service, to the extent it is included in your Arizona gross income.

If you are not an Arizona resident, but stationed in Arizona, the following applies to you.

- You are not subject to Arizona income tax on your military pay.
- You must report any other income you earn in Arizona. Use Form 140NR, *Nonresident Personal Income Tax Return*, to report this income.

To find out more, see our brochure, Pub 704, *Taxpayers in the Military*. To see this brochure, visit our web site at www.azdor.gov and click on Publications.

If You Included Your Child's Unearned Income on Your Federal Return, Does Your Child Have to File an Arizona Return?

No. In this case, the child should not file an Arizona return. The parent must include that same income in his or her Arizona taxable income.

Residency Status

If you are not sure if you are an Arizona resident for state income tax purposes, we may be able to help. The department has issued a procedure on determining residency status. This procedure is ITP 92-1. To see this procedure, visit our web site at www.azdor.gov and click on Legal Research and then click on Procedures.

Residents

You are a resident of Arizona if your domicile is in Arizona. Domicile is the place where you have your permanent home. It is where you intend to return if you are living or working temporarily in another state or country. If you leave Arizona for a temporary period, you are still an Arizona resident while gone. A resident is subject to tax on all income no matter where the resident earns the income.

If you are a full year resident, you must file either Form 140, Form 140A, or Form 140EZ.

Part-Year Residents

If you are a part-year resident, you must file Form 140PY, *Part-Year Resident Personal Income Tax Return*.

You are a part-year resident if you did either of the following during 2012.

- You moved into Arizona with the intent of becoming a resident.
- You moved out of Arizona with the intent of giving up your Arizona residency.

Nonresidents

If you are a nonresident, you must file Form 140NR, Nonresident Personal Income Tax Return.

What if a Taxpayer Died?

If a taxpayer died before filing a return for 2012, the taxpayer's spouse or personal representative may have to file and sign a return for that taxpayer. A personal representative can be an executor, administrator, or anyone who is in charge of the deceased taxpayer's property.

If the deceased taxpayer did not have to file a return but had tax withheld, a return must be filed to get a refund.

The person who files the return should use the form the taxpayer would have used. If the department mailed the taxpayer a booklet, do not use the label. The person who files the return should print the word "deceased" after the decedent's name in the address section of the form. Also enter the date of death after the decedent's name.

If your spouse died in 2012 and you did not remarry in 2012, or if your spouse died in 2013 before filing a return for 2012, you may file a joint return. If your spouse died in 2012, the joint return should show your spouse's 2012 income before death and your income for all of 2012. If your spouse died in 2013, before filing the 2012 return, the joint return should show all of your income and all of your spouse's income for 2012. Print "Filing as surviving spouse" in the area where you sign the return. If someone else is the personal representative, he or she must also sign the return.

Are Any Other Returns Required?

You may also have to file a fiduciary income tax return (Form 141AZ). For details about filing a fiduciary income tax return, call the department at (602) 255-3381.

Claiming a Refund for a Deceased Taxpayer

If you are claiming a refund for a deceased taxpayer, you **must** complete Form 131, *Claim for Refund on Behalf of Deceased Taxpayer*. Attach this form to the **front** of the return.

What Are the Filing Dates and Penalties?

When Should You File?

Your 2012 calendar year tax return is due no later than midnight, April 15, 2013. File your return as soon as you can after January 1, but no later than April 15, 2013.

If you are a fiscal year filer, your return is due on the 15th day of the fourth month following the close of your fiscal year.

What if You Cannot File on Time?

You may request an extension if you know you will not be able to file on time.

NOTE: An extension does not extend the time to pay your income tax. For details, see the instructions for Arizona Form 204.

To get a filing extension, you can either:

- 1. Apply for a state extension (Form 204). To apply for a state extension, file Arizona Form 204 by April 15. See Form 204 for details. You do not have to attach a copy of the extension to your return when you file, but make sure that you check box **82F** on page 1 of the return. If you must make a payment, use Arizona Form 204, or visit www.aztaxes.gov to make an electronic payment.
- 2. You may use your federal extension (federal Form 4868). File your Arizona return by the same due date. You do not have to attach a copy of your federal extension to your return, but make sure that you check box **82F** on page 1 of the return.

When Should You File if You Are a Nonresident Alien?

The due date for your Arizona return is not the same as the due date for your federal return. Your Arizona return is due by April 15 even though your federal return is due on June 15. If you want to file your Arizona return after April 15, you must ask for a filing extension. You must file this request by April 15. Arizona will allow up to a 6-month extension. This will allow you to file your return by October 15, 2013. See Form 204 for extension filing details.

If you have a federal 6-month extension, you can file your Arizona return under that extension. If you file using your federal extension, Arizona will also allow you an extra 6 months. Because we will allow only 6 months, the due date for your Arizona return is not the same as the due date for your federal return. In this case, your Arizona return will be due by October 15 even though your federal return will not be due until December 15. If you file your 2012 Arizona calendar year return after October 15, 2013, your return will be late.

If you are a fiscal year filer, your return is due on the 15th day of the fourth month following the close of your fiscal year.

What if You File or Pay Late?

If you file or pay late, we will charge you interest and penalties on the amount you owe. If the U.S. Post Office postmarks your 2012 calendar year return by April 15, 2013, your return will not be late. You may also use certain private delivery services designated by the IRS to meet the "timely mailing as timely filed" rule.

Late Filing Penalty

If you file late, we will charge you a late filing penalty. This penalty is $4\frac{1}{2}\%$ (.045) of the tax required to be shown on the return for each month or fraction of a month the return is late. This penalty cannot exceed 25% of the tax found to be remaining due.

Late Payment Penalty

If you pay your tax late, we will charge you a late payment penalty. This penalty is $\frac{1}{2}$ of 1% (.005) of the amount shown as tax for each month or fraction of a month for which the failure continues. We charge this penalty from the original due date of the return until the date you pay the tax. This penalty cannot exceed a total of 10%.

Extension Underpayment Penalty

If you file your return under an extension, you must pay 90% of the tax shown on your return by the return's original due date. If you do not pay this amount, we will charge you a penalty. This penalty is $\frac{1}{2}$ of 1% (.005) of the tax not paid for each 30-day period or fraction of a 30-day period. We charge this penalty from the original due date of the return until the date you pay the tax. This penalty cannot exceed 25% of the unpaid tax. If we charge you the extension underpayment penalty, we will not charge you the late payment penalty under Arizona Revised Statutes (A.R.S.) § 42-1125(D).

NOTE: If you are subject to two or more of the above penalties, the total cannot exceed 25%.

Interest

We charge interest on any tax not paid by the due date. We will charge you interest even if you have an extension. If you have an extension, we will charge you interest from the original due date until the date you pay the tax. The Arizona interest rate is the same as the federal rate.

When Should You Amend a Return?

If you need to make changes to your return once you have filed, you should file Form 140X, *Individual Amended Income Tax Return*. You should file your amended return after your original return has processed. **Do not** file a new return for the year you are correcting. Generally, you have four years to amend a return to claim a refund.

If you amend your federal return for any year, you must also file an Arizona Form 140X for that year. You must file the Form 140X within 90 days of the final determination of the IRS.

If the IRS makes a change to your federal taxable income for any year, you must report that change to Arizona. You may use one of the following two options to report this change.

Option 1

You may file a Form 140X for that year. If you choose this option, you must amend your Arizona return within 90 days of the final determination of the IRS. Attach a complete copy of the federal notice to your Form 140X.

Option 2

You may file a copy of the final federal notice with the department within 90 days of the final determination of the IRS. If you choose this option, you must include a statement in which you must:

1. Request that the department recompute your tax; and

2. Indicate if you agree or disagree with the federal notice.

If you do not agree with the federal notice, you must also include any documents that show why you do not agree.

If you choose option 2, mail the federal notice and any other documents to:

Arizona Department of Revenue Individual Income Audit 1600 W. Monroe

Phoenix, AZ 85007-2650

Do You Need to Make Estimated Payments in 2013?

You must make Arizona estimated income tax payments during 2013 if:

| Your filing status is: | AND | AND |
|------------------------|------------------|--------------|
| | Your Arizona | Your Arizona |
| | gross income for | gross income |
| | 2012 was greater | for 2013 |
| | than: | exceeds: |
| Married Filing Joint | \$150,000 | \$150,000 |
| Single | \$75,000 | \$75,000 |
| Head of Household | \$75,000 | \$75,000 |
| Married Filing | \$75,000 | \$75,000 |
| Separate | | |

If you met the income threshold for 2012, you must make estimated payments during 2013, unless you are sure you will not meet the threshold for 2013.

As a part-year resident, your Arizona gross income is that part of your federal adjusted gross income that you must report to Arizona. Your Arizona gross income is on line 15 of the 2012 Arizona Form 140PY.

Use the worksheet for Form 140ES to figure how much your payments should be.

What if You Make Your Estimated Payments Late?

We will charge you a penalty if you fail to make any required payments. We will charge you a penalty if you make any of your required payments late.

For details, see Arizona Form 221.

Can You Make Estimated Payments Even if You do Not Have to?

If you do not have to make Arizona estimated income tax payments, you may still choose to make them.

For details, see Arizona Form 140ES.

Line-by-Line Instructions

Tips for Preparing Your Return:

- Make sure that you write your SSN on your return.
- Complete your return using black ink.
- You **must** round dollar amounts to the nearest whole dollar. If 50 cents or more, round up to the next dollar. If less than 50 cents, round down. Do not enter cents.
- When asked to provide your own schedule, attach a separate sheet with your name and SSN at the top. Attach your own schedules to your return. Attach these schedules behind page 2 of your return and behind your Schedules A, if itemizing.
- You must complete your federal return before you can start your Arizona return.
- Make sure you include your home telephone number. If your daytime number is not the same as your home number, make sure you include a daytime number.
- If filing a fiscal year return, fill in the period covered in the space provided at the top of the form.

Entering Your Name, Address, and SSN

Lines 1, 2, and 3 -

NOTE: *Make sure that you write your SSN on the appropriate line.*

Print or type your name, address, and SSN in the space provided. If you are a nonresident of the United States or a resident alien who does not have an SSN, use the individual taxpayer identification number (ITIN) the IRS issued to you.

If you are filing a joint return, enter your SSNs in the same order as your first names. *If your name appears first on the return, make sure your SSN is the first number listed.* Put your last names in the same order as your first names and SSNs.

If you are married filing separately, enter your name and SSN on the first line 1. Then enter your spouse's name and SSN on the second line 1.

For a deceased taxpayer, see page 2 of these instructions.

Use your current home address. The department will send your refund or correspond with you at that address.

NOTE: Make sure your SSN is correct. If you are filing a joint return, also make sure you list your SSNs in the same order every year.

Make sure that you enter your SSN on your return. Make sure that all SSNs are clear and correct. You may be subject to a penalty if you fail to include your SSN. It will take longer to process your return if SSNs are missing, incorrect, or unclear.

ID Numbers for Paid Preparers

If you pay someone else to prepare your return, that person must also include an ID number where requested.

A paid preparer may use any of the following.

- his or her SSN
- the EIN for the business

A paid preparer who fails to include the proper ID number may also be subject to a penalty.

Determining Your Filing Status

The filing status that you use on your Arizona return may be different from that used on your federal return.

Use this section to determine your filing status. Check the correct box (4 through 7) on the front of Form 140PY.

Line 4 Box - Married Filing Joint Return

If you are married and filing a joint return, check box 4.

You may file a joint return if you were married as of December 31, 2012. It does not matter whether or not you were living with your spouse. You may file a joint return, even if you and your spouse filed separate federal returns.

You may file a joint return if your spouse died during 2012 and you did not remarry in 2012. See page 2 of these instructions for details.

If you are a part-year resident married to an Arizona full year resident, you may file a joint return with your full year resident spouse. If filing a joint return with your full year resident spouse, you must use Form 140PY.

The department has issued a ruling on filing a joint return with your full-year resident spouse. This ruling is ITR 95-2. To see this ruling, visit our web site at www.azdor.gov and click on Legal Research and then click on Rulings.

Line 5 Box - Head of Household

If you are filing as a head of household, check box 5.

You may file as head of household on your Arizona return, only if one of the following applies.

- You qualify to file as head of household on your federal return.
- You qualify to file as a qualifying widow or widower on your federal return.

Line 6 Box - Married Filing Separate

If you are filing a separate return, check box 6 and enter your spouse's name and SSN on the second line 1.

If you were married as of December 31, 2012, you may choose to file a separate return. You may file a separate return, even if you and your spouse filed a joint federal return.

Arizona is a community property state. If you file a separate return, you must figure how much income to report using community property laws. If one spouse is a resident and the other spouse is not, special rules apply when filing a separate return.

The department has issued a ruling on how to report income in this case. This ruling is ITR 93-20. To see this ruling, visit our web site at www.azdor.gov and click on Legal Research and then click on Rulings.

NOTE: In some cases you may treat community income as separate income. The department has issued a ruling on when you may treat community income as separate income.

This ruling is ITR 93-22. To see this ruling, visit our web site at www.azdor.gov and click on Legal Research and then click on Rulings.

Line 7 Box - Single

If you are filing as single, check box 7.

Use this filing status if you were single on December 31, 2012. You are single if any of the following apply to you.

- You have never been married.
- You are legally separated under a decree of divorce or of separate maintenance.
- You were widowed before January 1, 2012, and you did not remarry in 2012, and you do not qualify to file as a qualifying widow or widower with dependent children on your federal return.

Exemptions

Enter the number of exemptions you are claiming in boxes 8, 9, 10, and 11. Do not put a checkmark. You may lose the exemption if you put a checkmark in these boxes.

You may lose the dependent exemption if you do not complete Part A, lines A1 through A3b on page 2. You may lose the exemption for qualifying parents and grandparents if you do not complete Part A, lines A4 and A5, on page 2.

Line 8 Box - Age 65 and Over

Enter "1" in box 8 if you or your spouse were 65 or older in 2012. Enter "2" in box 8 if both you and your spouse were 65 or older in 2012.

Line 9 Box - Blind

Enter "1" in box 9 if you or your spouse is totally or partially blind. Enter "2" in box 9 if both you and your spouse are totally or partially blind.

If you or your spouse were partially blind as of December 31, 2012, you must get a statement certified by your eye doctor or registered optometrist that:

- 1. You cannot see better than 20/200 in your better eye with glasses or contact lenses or
- 2. Your field of vision is 20 degrees or less.

If your eye condition is not likely to improve beyond the conditions listed above, you can get a statement certified by your eye doctor or registered optometrist to that effect instead.

You must keep the statement for your records.

Line 10 Box - Dependents

You must complete Part A, lines A1 through A3b, on page 2 of your return before you can total your dependent exemptions.

You may claim only the following as a dependent.

• A person that qualifies as your dependent on your federal return.

NOTE: If you do not claim a dependent exemption for a student on your federal return in order to allow the student to claim a federal education credit on the student's federal return, you may still claim the exemption on your Arizona return. For more information, see Individual Income Tax Ruling ITR 05-02 at www.azdor.gov.

- A person who is age 65 or over (related to you or not) that does not qualify as your dependent on your federal return, but one of the following applies.
 - 1. In 2012, you paid more than one-fourth of the cost of keeping this person in an Arizona nursing care institution, an Arizona residential care institution, or an Arizona assisted living facility. Your cost must be more than \$800.
 - 2. In 2012, you paid more than \$800 for either Arizona home health care or other medical costs for the person.
- A stillborn child if the following apply:
 - 1. The stillbirth occurred in Arizona during 2012.
 - 2. You received a certificate of birth resulting in stillbirth from the Arizona Department of Health Services.
 - 3. The child would have otherwise been a member of your household.

Completing Line(s) A1

NOTE: If a person who qualifies as your dependent is also a qualifying parent or grandparent, you may claim that person as a dependent on line A2, **or** you may claim that person as a qualifying parent or grandparent on line A5. You may **not** claim that same person on both line A2 and line A5. Do not list the same person on line A1 that you listed on line A4.

Enter the following on line(s) A1.

- 1. The dependent's name. If you are claiming an exemption for a stillborn child and the child was not named, enter "stillborn child" in place of a name.
- 2. The dependent's SSN. If you are claiming an exemption for a stillborn child enter the certificate number from the certificate of birth resulting in stillbirth.

- 3. The dependent's relationship to you.
- 4. The number of months the dependent lived in your home during 2012. If you are claiming an exemption for a stillborn child, enter the date of birth resulting in the stillbirth.

You may lose the exemption if you do not furnish this information.

Line A2 - Total Dependents

Enter the total number of persons listed on line(s) A1. Enter the same number on the front of the return in box 10.

Lines A3a and A3b - Persons You Did Not Take as Dependents on Your Federal Return

On line A3a, enter the following.

- 1. The names of any dependents age 65 or over listed on line(s) A1 that you cannot take as a dependent on your federal return.
- 2. The name of any stillborn child listed on line(s) A1, if the stillborn child was named. If the stillborn child was not named, enter "stillborn child" on line A3a. Also enter the date of birth resulting in the stillbirth.

On line A3b, enter the name of any student listed on line(s) A1, that you did not claim as an exemption on your federal return in order to allow that student to claim a federal education credit on the student's federal return.

Line 11 Box - Qualifying Parents and Grandparents

A qualifying parent or grandparent may be any one of the following.

- Your parent or your grandparent, great grandparent, great grandparent, etc.
- If married filing a joint return, your spouse's parent or grandparent, great grandparent, great grandparent, etc.

You may claim this exemption if all of the following apply.

- 1. The parent or grandparent lived in your principal residence for the entire taxable year.
- 2. You paid more than one-half of the support and maintenance costs of the parent or grandparent during the taxable year.
- 3. The parent or grandparent was 65 years old or older during 2012.
- 4. The parent or grandparent required assistance with activities of daily living, like getting in and out of bed or chairs, walking around, going outdoors, using the toilet, bathing, shaving, brushing teeth, combing hair, dressing, medicating or feeding.

You must complete Part A, lines A4 and A5, on page 2 of your return before you can total your exemptions for qualifying parents and grandparents.

NOTE: If a person who is a qualifying parent or grandparent also qualifies as your dependent, you may claim that person as a dependent on line A2, or you may claim that person as a qualifying parent or grandparent on line A5.

You may **not** claim that same person on both line A2 and line A5. Do not list the same person on line A4 that you listed on line A1.

Completing Line(s) A4

Enter the following on line(s) A4.

- 1. The name of the qualifying parent or grandparent.
- 2. The SSN of the qualifying parent or grandparent.
- 3. The qualifying parent's or grandparent's relationship to you or your spouse if filing a joint return.
- 4. The number of months the qualifying parent or grandparent lived in your home during 2012.

You may lose the exemption if you do not furnish this information.

Line A5 - Total Qualifying Parents or Grandparents

Enter the total number of persons listed on line(s) A4. Enter the same number on the front of the return in box 11.

Reporting Your Residency Status

Check the appropriate box.

Line 12 Box - Part-Year Resident Other Than Active Duty Military

Check box 12 if you were an Arizona resident for part of 2012 and were not an active duty military member.

Line 13 Box - Part-Year Resident Active Military

Check box 13 if you were an active duty military member who either began or gave up Arizona residency during 2012.

Determining Arizona Income

Now complete Parts B, C, and D on page 2 of the return.

Use Part B to determine what portion of your total income is taxable by Arizona.

NOTE: If you are unable to determine the proper line to use, please contact one of the numbers listed on the back cover.

FEDERAL Column

Enter the actual amounts shown on your 2012 federal income tax return in the FEDERAL column. Complete lines B7 through B18. Line B18 should equal the federal adjusted gross income shown on your 2012 federal return Form 1040, Form 1040A, Form 1040EZ, or Form 1040NR.

ARIZONA Column

Enter that portion of your federal income received while you were an Arizona resident in the Arizona column. For example, if you became an Arizona resident on June 30, enter all income you received from that day to December 31, 2012.

NOTE: If you also have Arizona source income for the portion of the taxable year you were an Arizona nonresident, also include that source income on the appropriate line in the Arizona column.

The Tax Reform Act of 1986 limits the amount of losses that you may deduct from passive activities. A passive activity is one that involves the conduct of any trade or business in which the taxpayer does not materially participate.

As a part-year resident, your Arizona gross income may include some of these losses. For the part of the year you were an Arizona resident, you may consider any passive losses that arose while an Arizona resident. For the part of the year you were an Arizona nonresident, you may consider only those passive losses that arose from Arizona sources. Your 2012 Arizona gross income can include only losses you used on your 2012 federal return.

The following line-by-line instructions apply to the ARIZONA column.

Line B6 - Dates of Arizona Residency

If you became an Arizona resident during 2012, enter the date that you became an Arizona resident. If you gave up your Arizona residency during 2012, do both of the following.

- 1. Enter the date you became an Arizona resident.
- 2. Enter the date you gave up your Arizona residency.

Line B7 - Wages, Salaries, Tips, etc.

Enter all amounts received while an Arizona resident.

Also enter all amounts received from Arizona employment during the part of the year you were an Arizona nonresident.

NOTE: *Do not include active duty military pay for the part of the year you were a nonresident.*

Line B8 - Interest

Enter all amounts received while an Arizona resident.

You must also enter any interest income derived from Arizona sources during the part of the year you were an Arizona nonresident. Interest income from Arizona sources is interest income that has acquired an Arizona business situs.

If you received tax exempt interest from municipal bonds, attach a schedule listing the payors and the amount received from each payor. You may also want to attach supporting documents for amounts received from Arizona municipal bonds that are exempt from Arizona income tax. These may be items such as bank statements, brokerage statements, etc. Be sure you add the amount you received while an Arizona resident from non-Arizona municipal bonds to your income on line C23.

Line B9 - Dividends

Enter all amounts received while an Arizona resident.

You must also enter any dividends derived from Arizona sources during the part of the year you were an Arizona nonresident. Dividend income from Arizona sources is dividend income that has acquired an Arizona business situs.

Line B10 - Arizona Income Tax Refunds

Enter the amount of Arizona income tax refunds received in 2012 that you included in your federal adjusted gross income.

Line B11 - Alimony Received

Enter amounts received while an Arizona resident.

Line B12 - Business Income or (Loss)

Enter any business or farm income or (loss) incurred while you were an Arizona resident.

Also enter income or (loss) derived from Arizona businesses during the part of the year you were an Arizona nonresident.

Line B13 - Gains or (Losses)

Enter any gain or (loss) on property sold while an Arizona resident if you included the amount as income on your 2012 federal return.

Also enter gains or (losses) on sales of Arizona property during the part of the year you were an Arizona nonresident.

Line B14 - Rents, etc.

Enter income received from rents, royalties, partnerships, estates, trusts, small business corporations, etc., while an Arizona resident.

Also enter rents or royalties earned on Arizona properties during the part of the year you were an Arizona nonresident. Enter any income or (loss) derived from Arizona sources from partnerships, small business corporations, etc., during the part of the year you were an Arizona nonresident.

Line B15 - Other Income Reported on Your Federal Return

Enter other income shown on your federal return that you received while an Arizona resident. Other income may include pensions, social security, unemployment, and lottery winnings. Attach a schedule listing these other items.

Also enter any other income derived from Arizona sources during the part of the year you were an Arizona nonresident.

Net Operating Losses

Arizona does not have specific provisions for calculating the net operating loss of an individual. Generally, the amount of net operating loss deduction included in your federal adjusted gross income is the amount allowable for Arizona purposes. However, there are instances when the amount allowable for Arizona purposes may be different.

As a part-year resident, Arizona recognizes that portion of the federal net operating loss which is attributable to income taxed by Arizona as the Arizona net operating loss.

As a part-year Arizona resident, include in Arizona gross income the amount of federal net operating loss carry forward or carryback attributable to Arizona unless any of the following apply.

- 1. The net operating loss attributable to Arizona included in your federal adjusted gross income has already been deducted for Arizona purposes.
- 2. The net operating loss included in your federal adjusted gross income was incurred from non-Arizona sources while a nonresident.

Enter the amount of net operating loss deduction included in your federal adjusted gross income that was attributable to income taxed by Arizona. Do not include any amount of the loss that has already been deducted for Arizona purposes.

For information on deducting a net operating loss carryback in cases where you did not make an election under Internal Revenue Code (IRC) § 172(b)(1)(H), see the department's Income Tax Procedure ITP 99-1. To see this procedure, visit our web site at www.azdor.gov and click on legal research and then click on procedures.

If you made an election under IRC § 172(b)(1)(H), see the instructions for line D35 "Other Subtractions From Income."

Line B16 - Total Income

Add lines B7 through B15 and enter the total.

Line B17 - Federal Adjustments

If any of the following are included in adjustments shown on your federal return, make an entry on this line as explained below.

- 1. IRA: Enter the amount actually paid while an Arizona resident for your IRA and/or your spouse's IRA.
- 2. Student loan interest: Enter the amount you paid while an Arizona resident.
- 3. Self-employed SEP, SIMPLE and qualified plans: Enter the amount actually paid while an Arizona resident.
- 4. Self-employment tax: Enter that portion of the selfemployment tax that relates to self-employment income reportable to Arizona.

- 5. Self-employed health insurance: Enter that amount of self-employed health insurance that was actually paid while an Arizona resident.
- 6. Penalty on early withdrawal of savings: Multiply the federal deduction by the ratio of your Arizona interest to your federal interest.
- 7. Alimony: Enter the amount actually paid while an Arizona resident.
- 8. Moving expenses: Enter the amount of moving expenses included in your federal adjusted gross income that you accrued and paid during the part of the year you were an Arizona resident.

NOTE: Do not enter any amounts for items 1 through 8 above unless you deducted these items in computing your federal adjusted gross income.

If your federal return shows other adjustments to income, attach your own schedule to show your calculation.

Line B19 - Arizona Income

Complete line B19 as instructed on the form.

Line B20 - Arizona Percentage

Divide line B19 by line B18, and enter the result on line B20. (**Do not enter more than 100 percent.**) This is the Arizona percentage of your total income.

| Example: | | |
|------------------------------------|--|----------------------|
| Arizona Income from line B19 | Federal Adjusted Gross Income from line B18 | Arizona percentage |
| \$ 7,500 | \$ 30,000 | \$7,500/30,000 = 25% |

Determining Additions to Income

Line C21 - IRC § 179 Expense in Excess of Allowable Amount

Enter the amount of IRC § 179 expense included in your Arizona gross income that exceeds \$25,000. If you make an entry here, also see the instructions for line D34, "Adjustment for IRC § 179 Expenses Not Allowed."

Line C22 - Total Depreciation Included in Arizona Gross Income

Enter the amount of depreciation deducted on the federal return that is included in Arizona gross income. If you make an entry here, also see the instructions for line D35, "Other Subtractions From Income."

Line C23 - Other Additions to Income

Use line C23 if any of the special circumstances below apply. Attach your own schedule to the back of your return, explaining any amounts entered on line C23.

A. Non-Arizona Municipal Interest

Enter interest income earned from non-Arizona municipal bonds while an Arizona resident.

NOTE: You may reduce this addition by any interest or other related expenses incurred to purchase or carry the obligation. As a part-year resident, you may reduce the addition by the amount of those expenses attributable to income subject to Arizona tax. You may reduce the addition by those expenses that you could not deduct on your federal return.

B. Ordinary Income Portion of Lump Sum Distribution Excluded on Your Federal Return

Arizona law does not provide for averaging. Enter the amount of the distributions received while an Arizona resident and treated as ordinary income on your federal return. If you chose to treat the capital gain portion of the distributions as ordinary income, you must also include that amount on line C23.

For more information, see Arizona Department of Revenue Income Tax Ruling, ITR 93-5 at www.azdor.gov.

C. Fiduciary Adjustment

A fiduciary uses Form 141AZ, Schedule K-1, to report to you your share of the fiduciary adjustment from the trust or estate. Line 3 of Form 141AZ, Schedule K-1, shows your share of the fiduciary adjustment from the estate or trust.

Depending on your situation, you may either add (line C23) or subtract (line D35) this amount.

If the amount reported on line 3 of your Arizona Form 141AZ, Schedule K-1, is a positive number, enter that portion of line 3 that is allocable to estate or trust income taxable by Arizona as an addition. Enter the addition on line C23.

If the amount on line 3 of your Arizona Form 141AZ, Schedule K-1, is a negative number, enter that portion of line 3 that is allocable to estate or trust income taxable by Arizona as a subtraction from income. Enter the subtraction on line D35.

D. Medical Savings Account (MSA) Distributions

For information on Arizona's MSA provisions, see the department's *MSA brochure*, Pub 542 at www.azdor.gov.

You must add amounts received from an MSA here if any of the following apply.

1 - You Withdrew Funds From Your MSA for Other Than Qualified Expenses

If you had an MSA during the part of the year you were an Arizona resident, you must make an entry here if all of the following apply.

- 1. You withdrew money from your MSA during 2012, while either a resident or a nonresident.
- 2. You did not use the amount withdrawn to pay qualified medical expenses.
- 3. You did not have to include the withdrawal as income on your federal income tax return.

Enter the amount withdrawn.

If you had an MSA during the part of the year you were an Arizona nonresident, you must make an entry here if all of the following apply.

- 1. You had Arizona source income while an Arizona nonresident.
- 2. Your MSA qualified as an MSA under Arizona law.
- 3. If you were an employee, your high deductible health coverage was provided by your Arizona employer. If you were self employed, your high deductible health coverage was provided by your Arizona business.
- 4. You withdrew money from your MSA during 2012, while either a resident or a nonresident.
- 5. You did not use the amount withdrawn to pay qualified medical expenses.
- 6. You did not have to include the withdrawal as income on your federal income tax return.

Enter the amount withdrawn.

2 - Deceased Account Holder Where the Named Beneficiary is Not the Decedent's Surviving Spouse

You must make an entry here if all of the following apply.

- 1. The account holder died during the part of the year you were an Arizona resident.
- 2. The decedent's MSA qualified as an MSA under Arizona law.
- 3. You are the named beneficiary of the decedent's MSA.
- 4. You are not the decedent's surviving spouse.
- 5. You did not have to include the value of the MSA as income on your federal income tax return.

In this case, the MSA ceased to be an MSA. Enter the fair market value of the MSA as of the date of death, less the amount of MSA funds used within one year of the date of death, to pay the decedent's qualified medical expenses. You can reduce the fair market value by only those expenses paid from the MSA. If you pay additional medical expenses for the decedent from the MSA after you file, you may file an amended return to further reduce the fair market value of the MSA.

3 - Decedent's Final Return and No Named MSA Beneficiary

Make an entry here if all of the following apply.

- 1. The account holder died during the part of the year in which he or she was an Arizona resident.
- 2. There is no named MSA beneficiary.
- 3. This is the decedent's final return.
- 4. The value of the MSA did not have to be included on the decedent's final federal income tax return.

In this case, the MSA ceased to be an MSA. Enter the fair market value of the MSA as of the date of death. This rule applies in all cases in which there is no named beneficiary, even if the surviving spouse ultimately obtains the right to the MSA assets.

NOTE: *The following are not withdrawals. Do not enter any of the following.*

- Amounts from the MSA used to pay qualified medical expenses
- A qualified return of excess contributions
- A qualified rollover
- The fair market value of an MSA received by a surviving spouse who was the deceased account holder's named beneficiary

For more information about the above items, see the department's MSA brochure, Pub 542 at www.azdor.gov.

E. Pension Adjustments

Depending on your situation, you may either add (line C23) or subtract (line D35) this amount.

Use this adjustment if both of the following apply.

- 1. Arizona taxed your pension for years before 1979.
- 2. You reported that pension on your federal return using the percentage exclusion method.

Do not use this adjustment if either of the following applies.

- 1. You reported your pension income as fully taxable on your federal return.
- 2. You reported your pension income on your federal return under the "three-year-rule."

Use the following worksheet to figure the adjustment.

| | e e | 5 |
|--|---|----|
| Pension Adjustment Worksheet | | |
| Follow these steps to figure the adjustment: (Keep this worksheet for your records.) | | |
| 1. | Your contribution to annuity. | 1. |
| 2. | Pension amount received in prior years. | 2. |
| 3. | Remainder of cost (line 1 minus line 2 but not less than zero). | 3. |
| 4. | Pension amount received this year. | 4. |
| 5. | Subtract line 3 from line 4 (but not less than zero). | 5. |
| 6. | Enter the pension amount taxable on your federal return. | 6. |
| 7. | Subtract line 6 from line 5. | 7. |
| If line 7 is more than zero, enter the amount on line 7 as an addition to income. Enter the addition on line C23. | | |
| If line 6 is more than line 5, enter the difference as a subtraction from income. Enter the subtraction on line D35. | | |

F. Partnership Income

Depending on your situation, you may either add (line C23) or subtract (line D35) this amount.

Use this adjustment if your Arizona Form 165, Schedule K-1, shows a difference between federal and state distributable income.

If the difference reported on your Arizona Form 165, Schedule K-1, is a positive number, enter that portion of the difference that is allocable to partnership income taxable by Arizona as an addition. Enter the addition on line C23.

If the difference reported on your Arizona Form 165, Schedule K-1, is a negative number, enter that portion of the difference that is allocable to partnership income taxable by Arizona as a subtraction. Enter the subtraction on line D35.

G. Agricultural Water Conservation System Credit

If you take this credit (Form 312), you cannot deduct any expenses for which you claim the credit. If you take this credit, enter the amount of such expenses that you deducted on your federal return.

H. Items Previously Deducted for Arizona Purposes

Arizona statutes prohibit a taxpayer from deducting items more than once. However, under the operation of former Arizona law (1989 and prior), you could deduct certain items in greater amounts for Arizona purposes than federal purposes. Investment interest and passive activity losses were such items. In some cases, you could have deducted such amounts in their entirety on the Arizona return. For federal purposes, the deduction for these items was limited, with the unused portions being carried forward and deducted in future years. Your Arizona return may include these previously deducted items because of the difference between the federal and former Arizona treatment. If your Arizona taxable income includes items previously deducted for Arizona purposes, you must add such amounts to your Arizona gross income.

I. Claim of Right Adjustment for Amounts Repaid in 2012

You must make an entry here if **all** of the following apply.

- 1. During 2012, you were required to repay amounts held under a claim of right.
- 2. The amount required to be repaid was subject to Arizona income tax in the year included in income.
- 3. The amount required to be repaid during 2012 was more than \$3,000.
- 4. You took a deduction for the amount repaid on your 2012 federal income tax return.
- 5. The deduction taken on your federal income tax return is reflected in your Arizona taxable income.

If the above apply, enter the amount deducted on your federal income tax return which is reflected in your Arizona taxable income.

For more information on the Arizona claim of right provisions, see Arizona Department of Revenue Individual Income Tax Procedure ITP 95-1 at www.azdor.gov.

J. Claim of Right Adjustment for Amounts Repaid in Prior Taxable Years

You must make an entry here if **all** of the following apply.

- 1. During a year prior to 2012 you were required to repay income held under a claim of right.
- 2. You computed your tax for that prior year under Arizona's claim of right provisions.
- 3. A net operating loss or capital loss was established due to the repayment made in the prior year.
- 4. You are entitled to take that net operating loss or capital loss carryover into account when computing your 2012 Arizona taxable income.
- 5. The amount of the loss carryover included in your Arizona gross income is more than the amount allowed to be taken into account for Arizona purposes.

Enter the amount by which the loss carryover included in your Arizona gross income is more than the amount allowed for the taxable year under Arizona law.

K. Addition to S Corporation Income Due to Credits Claimed

Shareholders of an S corporation who claim a credit passed through from an S corporation must make an addition to income for the amount of expenses disallowed by reason of claiming the credit.

An S corporation that passes the following credits through to its shareholders must notify each shareholder of his or her pro rata share of the adjustment. You must enter an amount on this line when claiming any of the following credits.

- Agricultural water conservation system credit (Form 312)
- Environmental technology facility credit (Form 305)
- Pollution control credit (Form 315)
- Credit for solar hot water heater plumbing stub outs and electric vehicle recharge outlets (Form 319)
- Credit for employment of TANF recipients (Form 320)
- Agricultural pollution control equipment credit (Form 325)
- Motion picture credits (Form 334)

L. Solar Hot Water Heater Plumbing Stub Out and Electric Vehicle Recharge Outlet Expenses

If you take a credit for installing solar hot water heater plumbing stub outs or electric vehicle recharge outlets in a dwelling you constructed (Form 319), you cannot deduct any expenses for which you claim the credit. If you take this credit, enter the amount of such expenses that you deducted on your federal return.

M. Wage Expense for Employers of TANF Recipients

If you take a credit for employing TANF recipients (Form 320), you cannot deduct any wage expense for which you claim the credit. If you take this credit, enter the amount of such expenses that you deducted on your federal return.

N. Motion Picture Expenses

If you take a motion picture credit on Form 334, you cannot deduct any expenses related to the production or related to a transferred credit. Enter the amount of any such expenses that were deducted in computing Arizona gross income for which you claimed a credit.

O. Early Withdrawal of Arizona, County, City, or School Retirement System Contributions

If you meet all the following, you must enter an amount here.

- 1. You left your job with the State of Arizona or an Arizona county, city, or school district for reasons other than retirement.
- 2. When you left, you took out the contributions you had made to the retirement system while employed.
- 3. You deducted these contributions on your Arizona income tax returns that you filed for prior years.
- 4. You did not include these contributions in your federal adjusted gross income this year.

If you meet all these tests, you must report as income those contributions previously deducted on your prior years' Arizona tax returns.

For more information, see Arizona Department of Revenue Income Tax Ruling ITR 93-7 at www.azdor.gov.

NOTE: Any interest earned on your retirement contributions while they were in the system should be reported on line B8 in both the FEDERAL and ARIZONA income columns.

P. Adjusted Basis in Property for Which You Have Claimed a Credit for Investment in Qualified Small Businesses

If you claim a credit for an investment in a qualified small business on Arizona Form 338, you must adjust your basis in the investment by the amount of the credit claimed. You must report this difference in basis on the Arizona return that you file for the taxable year in which you sell or otherwise dispose of the investment. If you sold or otherwise disposed of the investment during the 2012 taxable year, enter the amount by which the adjusted basis computed under the IRC with respect to that property exceeds the adjusted basis of the property computed under A.R.S. § 43-1074.02.

Q. Depreciation or Amortization for a Water Conservation System

If you claimed a water conservation system credit on Arizona Form 339, you may not deduct any depreciation or amortization for that system on your Arizona return. Enter the amount of depreciation or amortization claimed on your federal return for the water conservation system for which you have claimed a credit.

R. Nonqualified Withdrawals From 529 College Savings Plans

You must make an addition to income if both of the following apply to you.

- 1. You received a nonqualified withdrawal from a 529 college savings plan.
- 2. You did not include the amount of the withdrawal in your federal adjusted gross income.

The amount that you must add is the amount withdrawn, but no more than the difference between the amount of contributions subtracted in prior years and the amount added in any prior years.

A nonqualified withdrawal is a withdrawal other than any of the following:

- 1. A qualified withdrawal. A qualified withdrawal is a withdrawal from an account to pay the qualified higher education expenses of the designated beneficiary of the account.
- 2. A withdrawal made as the result of the death or disability of the designated beneficiary of an account.
- 3. A withdrawal that is made on the account of a scholarship, or the allowance or payment described in IRC § 135(d)(1)(B) or (C) and that is received by the designated beneficiary, but only to the extent of the amount of this scholarship, allowance or payment.
- 4. A rollover or change of designated beneficiary.

S. Original Issue Discount (OID) on Reacquisition of Debt Instrument

For federal purposes, when a taxpayer made the special election to defer discharge of indebtedness (DOI) income under IRC § 108(i) (for 2009 or 2010), the taxpayer was not allowed to take a deduction with respect to the portion of any OID that accrued with respect to that DOI income, during the income deferral period. In this case, the taxpayer had to deduct the aggregate amount of the OID deductions disallowed ratably over a 5 year period, beginning with the period in which the income was includible in federal adjusted gross income.

Arizona did not adopt the federal provisions requiring a taxpayer to defer the OID deduction in cases where the taxpayer federally deferred the DOI income. For Arizona purposes you were required to add the amount of deferred DOI income to Arizona gross income on the return filed for the year in which you reacquired the debt instrument if the debt reacquisition occurred while you were an Arizona resident, or if the DOI income was from an Arizona source. In this case, you were allowed to subtract any OID related to that DOI income in the year the OID accrued. (See the instructions for line D35, "Other Subtractions From Income.")

If your Arizona gross income includes a deduction for any accrued OID that you have already subtracted for Arizona purposes, you must make an addition to Arizona income for the amount of deferred OID deducted on your federal return that you included in your Arizona gross income. Generally, this addition will not apply until taxable year 2014 through 2018. However, if you were required to accelerate reporting of the DOI income for federal purposes and were allowed to deduct accrued OID attributable to that income on an Arizona return filed for a year prior to 2014, this addition may apply to an earlier year. On line C23, enter the amount of any previously deferred OID that you deducted in computing your 2012 Arizona gross income, to the extent that the amount was previously subtracted from Arizona gross income.

T. Qualified Health Insurance Plans

If you claimed a credit on AZ Form 347, you may not deduct any expenses for which you claim the credit. If you take this credit, enter the amount of such expenses that you deducted on your federal return.

U. Sole Proprietorship Loss of a Arizona Nonprofit Medical Marijuana Dispensary included in Federal Adjusted Gross Income

If you are registered as an Arizona sole proprietorship with the Arizona Department of Health Services to operate in this state as a nonprofit medical marijuana dispensary, you are required to add the amount of the loss from the dispensary that is included in the computation of your federal adjusted gross income. Include the amount of the loss on line C23.

NOTE: If the Arizona nonprofit medical marijuana dispensary is registered with the Arizona Department of Health Services as anything other than a sole proprietorship, this addition does not apply.

V. Other Adjustments

Other special adjustments may be necessary. You may need to make an addition for depreciation or amortization. You may also need to make an addition if you claimed certain tax credits. Call one of the numbers listed on the back cover if any of the following apply.

- You are a previously certified defense contractor that elected to amortize under A.R.S. section 43-1024.
- You sold or disposed of property that was held for the production of income and your basis was computed under the Arizona Income Tax Act of 1954.
- You claimed the environmental technology facility credit.
- You claimed the pollution control credit.
- You claimed the recycling equipment credit.
- You claimed the agricultural pollution control equipment credit.
- You elected to amortize the basis of a pollution control device or the cost of a child care facility under Arizona law in effect before 1990. You are still deducting amortization or depreciation for that device or facility on your federal income tax return.

Line C24 - Total Additions

Add lines C21 through C23. Enter the total on line C24 and on the front of your return on line 16.

Determining Subtractions From Income

You may only subtract those items for which statutory authority exists. Without such authority, you cannot take a subtraction. If you have any questions concerning subtractions from income, call one of the numbers listed on the back cover.

NOTE: You may not subtract any amount which is allocable to income excluded from your Arizona taxable income.

Line D25 - Exemption: Age 65 or Over

Multiply the number in box 8 on the front of your return by \$2,100 and enter the result.

Line D26 - Exemption: Blind

Multiply the number in box 9 on the front of your return by \$1,500 and enter the result.

Line D27 - Exemption: Dependents

Multiply the number in box 10 on the front of your return by \$2,300 and enter the result.

Line D28 - Exemption: Qualifying Parents and Grandparents

Multiply the number in box 11 on the front of your return by \$10,000 and enter the result.

Line D29 - Total Exemptions

Add lines D25 through D28 and enter the total.

Line D30 - Prorated Exemptions

Multiply the amount on line D29 by the Arizona percentage from line B20 and enter the result.

Active Duty Military Personnel Only: If you were an active duty military member who either began or gave up Arizona residency during 2012, do not prorate these exemptions. You are allowed 100 percent deductions for the age 65, the blind, the dependent and qualifying parent and grandparent exemptions. Enter the amount on line D29 (Total) on this line.

Line D31 - Interest on U.S. Obligations

Enter the amount of interest income from U.S. Government obligations included on line B8 in the ARIZONA column. U.S. Government obligations include obligations such as U.S. savings bonds and treasury bills. You cannot deduct any interest or other related expenses incurred to purchase or carry the obligations. If such expenses are included in your Arizona gross income, you must reduce the subtraction by such expenses. If you are itemizing deductions on your Arizona return, you must exclude such expenses from the amount deducted.

NOTE: Do not subtract interest earned on FNMA or GNMA bonds since this interest is taxable by Arizona. For details, see the department's income tax ruling, ITR 06-1 at www.azdor.gov.

Do not subtract any amount received from a qualified pension plan that invests in U.S. Government obligations. Do not subtract any amount received from an IRA that invests in U.S. Government obligations. These amounts are not interest income. For more information, see the department's Income Tax Rulings *ITR 96-2* and *ITR 96-3* at www.azdor.gov.

Line D32 - Arizona Lottery Winnings

You may subtract up to \$5,000 of winnings received in 2012 for Arizona lottery prizes. Only subtract those Arizona lottery winnings that you included on line B15 in the ARIZONA column and reported on your federal income tax return.

If you subtract Arizona lottery winnings here, you may have to adjust the amount of gambling losses claimed as an itemized deduction.

Line D33 - U.S. Social Security Benefits or Railroad Retirement Benefits

Arizona does not tax social security benefits received under Title II of the Social Security Act. Arizona does not tax railroad retirement benefits received from the Railroad Retirement Board under the Railroad Retirement Act. If you included such social security or railroad retirement benefits on your federal return as income and also included this amount in the ARIZONA column on line B15, subtract this income on line D33.

Subtract only the amount you reported as income on your federal return and included on line B15 in the ARIZONA column.

See the department's Income Tax Ruling *ITR 96-1* for more information about railroad retirement benefits at www.azdor.gov.

Line D34 - Adjustment for IRC § 179 Expense Not Allowed

Enter 20% of the amount entered on line C21 for excess IRC § 179 expense. This same amount can be subtracted in each of the following four taxable years also, effectively amortizing the difference in treatment over five years. If you made an addition for IRC § 179 expense on your 2008, 2009, 2010, and/or 2011 return, also enter 20% of the amount added for 2008, 2009, 2010 and/or 2011.

Line D35 - Other Subtractions From Income

Use line D35 if any of the following special circumstances apply. Attach your own schedule to the back of your return, explaining any amounts entered here.

A. Exclusion for U.S. Government, Arizona State, or Local Government Pensions

If you receive pension income from any of the sources listed below, subtract the amount you received or \$2,500, whichever is less. Include only the amount you reported as income on your federal return and included on line B15 in the ARIZONA column. If both you and your spouse receive such pension income, each spouse may subtract the amount received or \$2,500, whichever is less.

Public pensions from the following sources qualify for this subtraction.

- The United States Government Service Retirement and Disability Fund
- The United States Foreign Service Retirement and Disability System
- Retired or retainer pay of the uniformed services of the United States
- Any other retirement system or plan established by federal law

NOTE: This applies only to those retirement plans authorized and enacted into the U.S. Code. This does not apply to a retirement plan that is only regulated by federal law (i.e., plans which must meet certain federal criteria to be qualified plans).

- The Arizona State Retirement System
- The Arizona State Retirement Plan
- The Corrections Officer Retirement Plan
- The Public Safety Personnel Retirement System
- The Elected Officials' Retirement Plan
- A retirement plan established for employees of a county, city, or town in Arizona
- An optional retirement program established by the Arizona Board of Regents under Arizona Revised Statutes

• An optional retirement plan established by an Arizona community college district.

NOTE: *Public retirement pensions from states other than Arizona do not qualify for this subtraction.*

B. Previously Reported Gain on Decedent's Installment Sale

Prior Arizona law required acceleration of any unrecognized installment sale gain upon the death of a taxpayer. However, this acceleration could have been avoided by the posting of a bond. If acceleration was required, your federal adjusted gross income may include installment sale amounts already recognized on a decedent's final Arizona return. Deduct that portion of the gain included on line B13, ARIZONA column.

C. Deposits Made Into Your MSA

If you have an MSA, you may be able to subtract deposits made into that MSA. Make an entry here if all of the following apply.

- 1. You have an MSA that qualifies as an MSA under Arizona law, but not federal law.
- 2. Either you or your employer made deposits into that MSA during the tax year.
- 3. You had to include the deposits in income on your federal income tax return.

Enter the amount of the MSA deposits that you had to include in your federal adjusted gross income.

D. Employer Contributions Made to Employee MSAs

If you are an employer, you may subtract the amount contributed to your employees' MSAs that are established under Arizona law. You can subtract these contributions only to the extent not deductible for federal income tax purposes. Enter these contributions here.

E. Agricultural Crops Given to Arizona Charitable Organizations

Arizona law allows a subtraction for qualified crop gifts made during 2012 to one or more charitable organizations. To take this subtraction, all of the following must apply.

- 1. You must be engaged in the business of farming or processing agricultural crops.
- 2. The crop must be grown in Arizona.
- 3. You made your gift to a charitable organization located in Arizona that is exempt from Arizona income tax.

Beginning with 2012, the subtraction is the greater of the wholesale market price or the most recent sale price for the given crop. The amount of the subtraction cannot include any amount deducted pursuant to IRC § 170 with respect to the crop contribution that exceeds the cost of producing the contributed crop.

To determine if your crop contribution qualifies for this subtraction, see Arizona Department of Revenue Procedure ITP 12-1 at www.azdor.gov.

F. Certain Wages of American Indians

Enrolled members of American Indian tribes may subtract wages earned while living and working on their tribe's reservation. You can subtract only those amounts that you included on line B7, ARIZONA column. The federal government must recognize these tribes.

For more information, see the department's Income Tax Ruling, ITR 96-4 at www.azdor.gov.

G. Pay Received for Active Service as a Member of the Reserves, National Guard, or the U.S. Armed Forces

If you are a member of the reserves or the National Guard, you may subtract pay received for active service as a reservist or as a National Guard member, including pay received for weekend or two-week training periods. You may subtract the amount of pay received for active service as a reservist or as a National Guard member that you had to include in your Arizona gross income. Enter only that amount of pay reported on your 2012 federal return that you also included on line B7 in the ARIZONA column.

Members of the U.S. armed forces may subtract pay received for active duty military service, including pay for serving in a combat zone or an area given the treatment of a combat zone. If you are a member of the U.S. armed forces, you may subtract the amount of pay received for active duty military service that you had to include in your Arizona gross income. Enter only that amount of pay reported on your 2012 federal return that you also included on line B7 in the ARIZONA column.

H. Federally Taxable Arizona Municipal Interest

Enter the amount of any interest income received on obligations of the State of Arizona, or any political subdivisions of Arizona, that you included in your Arizona gross income. Enter only that amount of Arizona municipal interest income that you included on line B8 in the ARIZONA column. Do not enter any Arizona municipal interest that is exempt from federal taxation and not included in your federal adjusted gross income.

I. Adoption Expenses

You may take this subtraction only in the year the final adoption order is granted.

Enter the lesser of the total of the following adoption expenses or \$3,000.

When figuring your subtraction, you may include expenses incurred in prior years.

The following expenses are qualified adoption expenses.

- 1. Nonreimbursed medical and hospital costs.
- 2. Adoption counseling.
- 3. Legal and agency fees.
- 4. Other nonrecurring costs of adoption.

If filing separately, you may take the entire subtraction, or you may divide the subtraction with your spouse. However, the total subtraction taken by both you and your spouse cannot exceed \$3,000.

J. Qualified Wood Stove, Wood Fireplace, or Gas Fired Fireplace

Arizona law provides a subtraction for converting an existing fireplace to one of the following.

- a qualified wood stove
- a qualified wood fireplace
- a gas fired fireplace and non-optional equipment directly related to its operation.

You may subtract up to \$500 of the costs incurred for converting an existing fireplace on your property located in Arizona. When you figure your subtraction, do not include taxes, interest, or other finance charges.

A qualified wood stove or a qualified wood fireplace is a residential wood heater that was manufactured on or after July 1, 1990, or sold at retail on or after July 1, 1992. The residential wood heater must also meet the U.S. Environmental Protection Agency's July 1990 particulate emissions standards.

A qualified gas fired fireplace is any device that burns natural or liquefied petroleum gas as its fuel through a burner system that is permanently installed in the fireplace. The conversion of an existing wood burning fireplace to noncombustible gas logs that are permanently installed in the fireplace also qualifies as a gas fired fireplace.

K. Claim of Right Adjustment for Amounts Repaid in Prior Taxable Years

You must make an entry here if **all** of the following apply.

- 1. During a year prior to 2012 you were required to repay income held under a claim of right.
- 2. The amount required to be repaid was subject to Arizona income tax in the year included in income.
- 3. You computed your tax for that prior year under Arizona's claim of right provisions.
- 4. A net operating loss or capital loss was established due to the repayment made in the prior year.
- 5. You are entitled to take that net operating loss or capital loss carryover into account when computing your 2012 Arizona taxable income.
- 6. The amount of the loss carryover allowed to be taken into account for Arizona purposes is more than the amount included in your Arizona gross income.

Enter the amount by which the loss carryover allowed for the taxable year under Arizona law is more than the amount included in your Arizona gross income.

L. Certain Expenses Not Allowed for Federal Purposes

You may subtract some expenses that you cannot deduct on your federal return when you claim certain federal tax credits. These federal tax credits include the following.

- the federal work opportunity credit
- the empowerment zone employment credit
- the credit for employer-paid social security taxes on employee cash tips
- the Indian employment credit

If you received any of the above federal tax credits for 2012, enter the portion of wages or salaries attributable to income subject to Arizona tax that you paid or incurred during the taxable year that is equal to the amount of those federal tax credits you received.

M. Qualified State Tuition Program Distributions

If you are a beneficiary of a qualified state tuition program, you may subtract some of the amount distributed from the program for qualified education expenses. Enter the amount of the distribution included in your federal adjusted gross income that you included as income in the ARIZONA column. A qualified state tuition program is a program that meets the requirements of IRC § 529.

N. Subtraction for World War II Victims

You may subtract distributions made to you for your persecution or the persecution of your ancestors by Nazi Germany or any other Axis regime for racial, religious or political reasons. If you are the first recipient of such distributions, enter the amount of the distributions that you had to include in your federal adjusted gross income that you also entered in the ARIZONA column on your Form 140PY.

You may also subtract items of income that are attributable to, derived from or related to assets that were stolen or hidden from or lost to you if you were persecuted by Nazi Germany or any other Axis regime for racial, religious or political reasons before, during or immediately after World War II. If you are the first recipient of such income, enter the amount of income that you had to include in your federal adjusted gross income that you also entered in the ARIZONA column on your Form 140PY.

O. Installment Sale Income From Another State Taxed by the Other State in a Prior Taxable Year

You may subtract income from an installment sale if **both** of the following apply:

- 1. The income from the sale is subject to Arizona income tax in 2012; and
- 2. You paid income tax to another state on that income in a prior tax year.

Enter the amount of such income that you included in your Arizona gross income for 2012.

Do not enter any amount that is subject to tax by both Arizona and another state in 2012. In this case, you may be eligible for a tax credit. See Form 309 for details.

P. Recalculated Arizona Depreciation

Figure the total amount of depreciation allowable pursuant to IRC § 167(a) for the taxable year calculated as if you had elected not to claim bonus depreciation for eligible properties for federal purposes. Enter the amount that is attributable to income taxable by Arizona.

Q. Basis Adjustment for Property Sold or Otherwise Disposed of During the Taxable Year

With respect to property that is sold or otherwise disposed of during the taxable year by a taxpayer who has complied with the requirement to add back all depreciation attributable to income taxable by Arizona with respect to that property on tax returns for all taxable years beginning from and after December 31, 1999, enter the amount of depreciation that has been allowed pursuant to IRC § 167(a) attributable to income taxable by Arizona to the extent that the amount has not already reduced Arizona taxable income in the current or prior years. (Note: The practical effect of this is to allow a subtraction for the difference in basis for any asset for which bonus depreciation has been claimed on the federal return.)

A part-year resident may subtract only that amount that is attributable to income subject to Arizona tax.

R. Fiduciary Adjustment

If the amount reported on line 3 of your Arizona Form 141AZ, Schedule K-1, is a negative number, enter that portion of Form 141AZ, Schedule K-1, line 3 that is allocable to estate or trust income taxable by Arizona as a subtraction from income. Enter the subtraction on line D35.

S. Contributions to 529 College Savings Plans

You may subtract amounts you contribute to 529 college savings plans during the taxable year. You may subtract the amount you contributed during the year, while an Arizona resident, up to a total of \$750 (\$1,500 for a married couple filing a joint return). If you are married filing separate returns, either you or your spouse may take the subtraction, or you may divide it between you, but the total taken by both of you cannot be more than \$1,500. If you contribute more than \$750 (\$1,500 if married) during the year, your total subtraction is still limited to \$750 (\$1,500 if married). For example, Jorge and Kate are married and have two children. During 2012, Jorge and Kate, contributed \$1,500 to a 529 plan for Child 1 and \$1,500 to a 529 plan for Child 2. Even though Jorge and Kate contributed a total of \$3,000 during 2012, they may subtract only \$1,500 on their 2012 return.

You may take a subtraction for a contribution that you made during 2012, to a plan that existed before 2012. You may take a subtraction for a contribution that you made during 2012, to a plan established in another state. You may take a subtraction for a contribution that you made in 2012, to any 529 college savings plan. This could be a plan established for a child, grandchild, niece, nephew, or any other person for whom a plan has been established.

You cannot take a subtraction for an amount transferred from one college savings plan to a different college savings plan (a rollover).

T. Net Operating Loss Adjustment

NOTE: This subtraction applies to only those individuals who made an election under the special federal net operating loss rules for 2008 and 2009. Under the special rules for 2008 and 2009, you could have elected to carry the net operating loss back for 3, 4 or 5 years, instead of the normal 2 years. This election would have been allowed under IRC § 172(b)(1)(H) as amended by the American Recovery and Reinvestment Act of 2009 or the Worker, Homeownership, and Business Assistance Act of 2009.

Arizona did not adopt the special federal net operating loss rules for losses incurred during 2008 or 2009. For Arizona purposes, you must deduct an Arizona source net operating loss as if the loss was computed under IRC § 172 in effect prior to the enactment of those special rules. If you made an election to deduct your 2008 or 2009 federal net operating loss under IRC § 172(b)(1)(H), you may have to enter an amount here. Figure how much of the net operating loss carry forward would have been allowed as a deduction on your 2012 federal income tax return, if the election described in IRC § 172(b)(1)(H) had not been made in the year of the loss. Then figure how much of the carry forward computed under that method is attributable to income taxed by Arizona. The amount you may take as a subtraction is the difference between the Arizona amount and the amount actually taken for federal purposes that you included in your Arizona gross income. On line D35, enter the amount of carry forward deduction allowable on your Arizona return that exceeds the actual amount of net operating loss carry forward deduction that was deducted in arriving at Arizona gross income.

U. Previously Deferred Discharge of Indebtedness (DOI) Income Adjustment

Generally, when a loan is settled for less than the amount owed, DOI income is realized by the debtor and usually must be included in the debtor's gross income. The amount of DOI income is generally equal to the amount of loan forgiveness. DOI income also occurs when a debtor repurchases his or her own debt at a discount (a price lower than the adjusted basis issue price of the debt instrument). In debt repurchase transactions, the amount of DOI income is generally equal to the difference between the adjusted issue price and the price paid for the debt instrument.

For federal purposes, a taxpayer may have made a special election for taxable years 2009 or 2010 to include DOI

income in connection with the reacquisition of a business debt instrument, ratably over a 5 year period. A taxpayer that made this election will generally include this income in federal adjusted gross income beginning with the 2014 taxable year. A taxpayer would have made the federal election under IRC § 108(i) as added by the American Recovery and Reinvestment Act of 2009.

Arizona did not adopt the special federal DOI income deferral provisions for the 2009 or 2010 taxable year. For Arizona purposes, if you made the federal election to defer the inclusion of DOI income under IRC § 108(i), you were required to add the amount of deferred DOI income to Arizona gross income on the return filed for the year in which you reacquired the debt instrument if the debt reacquisition occurred while you were an Arizona resident, or if the DOI income was from an Arizona source. If you made the required addition to Arizona income on the Arizona return filed for the year in which you reacquired the debt instrument (2009 or 2010), Arizona will not tax that DOI income twice. In the year in which you include that deferred DOI income in your federal adjusted gross income and likewise, your Arizona gross income, you may take a subtraction for the amount included for that year. Usually this subtraction will apply to taxable years 2014 through 2018. However, if you had to accelerate the deferral for federal purposes, this subtraction may apply to a taxable year prior to 2014. On line D35, enter the amount of previously deferred DOI income that you included in your Arizona gross income for the current taxable year to the extent that the amount was previously added to your Arizona income.

V. Original Issue Discount (OID) on Reacquisition of Debt Instrument

For federal purposes, when a taxpayer made the special election to defer DOI income under IRC § 108(i), the taxpayer was not allowed to take a deduction with respect to the portion of any OID that accrued with respect to that DOI income, during the income deferral period. In this case, the taxpayer must deduct the aggregate amount of the OID deductions disallowed ratably over a 5 year period, beginning with the period in which the income is includible in federal adjusted gross income.

Arizona did not adopt the federal provisions requiring a taxpayer to defer the OID deduction in cases where the taxpayer federally deferred the DOI income under IRC § 108(i). For Arizona purposes, you were required to add the amount of deferred DOI income to Arizona gross income on the return filed for the year in which you reacquired the debt instrument if the debt reacquisition occurred while you were an Arizona resident, or if the DOI income was from an Arizona source. If Arizona taxed the federally deferred DOI income for 2009 or 2010 on your 2009 or 2010 Arizona return, you may subtract the amount of OID that accrued during the taxable year with respect to that DOI income. On line D35, enter the amount of any OID related to that DOI income that was deferred and not allowed to be deducted in computing your federal adjusted gross income for 2012 under IRC § 108(i).

W. Sole Proprietorship Income of an Arizona Nonprofit Medical Marijuana Dispensary included in Federal Adjusted Gross Income

If you are registered as an Arizona sole proprietorship with the Arizona Department of Health Services to operate in this state as a nonprofit medical marijuana dispensary, you may subtract the amount of the income from the dispensary that is included in the computation of your federal adjusted gross income. Include the amount of the income on line D35. **NOTE:** If the Arizona nonprofit medical marijuana dispensary is registered with the Arizona Department of Health Services as anything other than a sole proprietorship, this subtraction does not apply.

X. Other Adjustments

Other special adjustments may be necessary. Call one of the numbers listed on the back cover if any of the following apply.

- You are a previously certified defense contractor that elected to amortize under A.R.S. § 43-1024.
- You sold or disposed of property that was held for the production of income and your basis was computed under the Arizona Income Tax Act of 1954.
- You were an Arizona resident before December 31, 1975, and you are receiving IRA distributions from your IRA account to which you made contributions before December 31, 1975.
- You were an Arizona resident before December 31, 1975, and you are receiving distributions from your qualified self-employment retirement plan to which you made contributions before December 31, 1975.
- You deferred exploration expenses determined under IRC § 617 in a taxable year ending before January 1, 1990, and you have not previously taken a subtraction for those expenses.

Line D36 - Total Subtractions

Add lines D30 through D35. Enter the total here and on the front of your return, line 17.

Line E37 - Last Name(s) Used in Prior Years

Use line E37 if the last name that you are using on this return is not the same as the last name you used on Arizona returns filed for the last 4 years. On line E37, enter any other last name(s) that you used when filing your Arizona return during the last 4 years.

Totaling Your Income

Line 14 - Federal Adjusted Gross Income

You must complete your federal return before completing your Arizona return. You must complete a 2012 federal return to determine your federal adjusted gross income, even if not filing a federal return.

Arizona uses federal adjusted gross income as a starting point to determine Arizona taxable income. Enter your federal adjusted gross income from page 2, line B18.

Line 15 - Arizona Income

Enter your Arizona income from page 2, line B19, of your return.

Line 16 - Additions to Income

Enter the amount from page 2, line C24, of your return.

Line 17 - Subtractions From Income

Enter the amount from page 2, line D36, of your return.

Line 18 - Arizona Adjusted Gross Income

Add lines 15 and 16, then subtract line 17 from the sum. You may also complete the worksheet on the following page to figure your Arizona adjusted gross income.

| | Arizona Adjusted Gross Income Worksheet | | |
|----|--|----|--|
| 1. | Enter the amount from Form 140PY, page 1, line 15. | 00 | |
| 2. | Enter the amount from Form 140PY, page 1, line 16. | 00 | |
| 3. | Add line 1 to line 2. Enter the total. | 00 | |
| 4. | Enter the amount from Form 140PY, page 1, line 17. | 00 | |
| 5. | Subtract the amount on line 4 from the amount on line 3. Enter the difference here and also on Form 140PY, page 1, line 18. | 00 | |

Figuring Your Arizona Tax

Line 19 - Itemized or Standard Deductions

You must decide whether to take the standard deduction or to itemize your deductions. Your Arizona income tax will be less if you take the larger of your standard deduction or your itemized deductions.

When you e-file, the software completes



the math for you.

Your Standard Deduction

Tax Tip: *The standard deduction is not prorated.*

If you take the standard deduction, check box 19S.

| If your filing status is: | Your standard deduction is: |
|--------------------------------|-----------------------------|
| • Single | \$4,833 |
| Married filing separate return | \$4,833 |
| Married filing joint return | \$9,665 |
| Head of household | \$9,665 |

Your Itemized Deductions

You may itemize deductions on your Arizona return even if you do not itemize deductions on your federal return.

The itemized deductions allowed for Arizona purposes are, with some exceptions, those itemized deductions that are allowable under the IRC.

A part-year resident who has no Arizona source income during the part of the year while an Arizona nonresident can deduct all of the following.

- 1. Those expenses incurred and paid during the part of the year while an Arizona resident.
- 2. Arizona source itemized deductions incurred and paid during the period of nonresidency.

Complete Arizona Form 140PY, Schedule A(PY), to determine your Arizona itemized deductions.

A part-year resident who also had Arizona source income during the part of the year while an Arizona nonresident can deduct all of the following.

1. Those expenses incurred and paid during the part of the year while an Arizona resident.

- 2. Arizona source itemized deductions incurred and paid during the period of nonresidency.
- 3. A portion of all other itemized deductions paid during the period of nonresidency.

Complete Arizona Form 140PY, Schedule A(PYN), to determine your Arizona itemized deductions. Form 140PY, Schedule A(PYN), is not included in your booklet. You may get this form by visiting our web site at www.azdor.gov.

To determine your Arizona itemized deductions, complete a federal Form 1040, Schedule A. Then complete the Arizona Form 140PY, Schedule A(PY) or A(PYN). If you itemize deductions, check box 19I.

NOTE: If you itemize, you must attach a copy of your federal Schedule A to your Arizona return.

For more information on itemized deductions allowed to a part-year Arizona resident, see Individual Income Tax Ruling ITR 94-10 at www.azdor.gov.

Line 20 - Personal Exemptions

Your personal exemption depends on your filing status. See the Personal Exemption Chart. Then complete the Personal Exemption Worksheet.

NOTE For Active Duty Military Personnel Only: *If you* were an active duty military member who either began or gave up Arizona residency during 2012, do not prorate the personal exemption. You are allowed a 100 percent deduction for the personal exemption (to include spouse).

Personal Exemption Chart Caution: Be sure to complete the worksheet on the following page.

| If you checked filing status: | Personal Exemption before proration: |
|---|---|
| • Single (Box 7) | \$2,100 |
| Married filing joint return (Box 4) and claiming no dependents (Box 10) | \$4,200 |
| • Married filing joint return (Box 4) and claiming at least one dependent (Box 10 excluding persons listed on Page 2, line A3a) | \$6,300 |
| • Head of household and you are not married (Box 5) | \$4,200 |
| • Head of household and you are a married person who qualifies to file as head of household (Box 5) | \$3,150 Or Complete Form 202 Personal Exemption Allocation Election. |
| • Married filing separate (Box 6) with neither spouse claiming any dependents (Box 10) | \$2,100 Or Complete Form 202 <i>Personal Exemption</i> <i>Allocation Election.</i> |
| • Married filing separate (Box 6) with one spouse claiming at least one dependent (Box 10 excluding persons listed on Page 2, line A3a) | \$3,150 Or Complete Form 202 <i>Personal</i> <i>Exemption Allocation</i> <i>Election</i> . |

Personal Exemption Worksheet

| 1. | Enter amount from the Personal Exemption chart. Taxpayers, other than active duty military members, complete lines 2 and 3. If you are an active duty military member who either began or gave up Arizona residency during 2012, skip lines 2 and 3 and enter this amount | |
|----|---|-----------|
| | on Form 140PY, page 1, line 20. | \$.00 |
| 2. | Enter your Arizona percentage from Form 140PY, page 2, line B20. | % |
| 2 | , 1 C | 70 |
| 3. | Multiply line 1 by the percent on line 2. Enter the result here and on Form | |
| | 140PY, page 1, line 20. | \$.00 |

A married couple who does not claim any dependents may take one personal exemption of \$4,200 (prior to prorating). If the husband and wife file separate returns, either spouse may (prior to prorating) take the entire \$4,200 exemption, or the spouses may divide the \$4,200 (prior to prorating) between them. You and your spouse must complete Form 202 if either you or your spouse claim a personal exemption of more than \$2,100 (prior to prorating). If you and your spouse do not complete Form 202, you may (prior to prorating) take an exemption of only \$2,100 (one-half of the total \$4,200).

A married couple who claims at least one dependent may take one personal exemption of \$6,300 (prior to prorating). If the husband and wife file separate returns, either spouse may (prior to prorating) take the entire \$6,300 exemption, or the spouses may divide the \$6,300 (prior to prorating) between them. You and your spouse must complete Form 202 if either you or your spouse claim a personal exemption of more than \$3,150 (prior to prorating). If you and your spouse do not complete Form 202, you may (prior to prorating) take an exemption of only \$3,150 (one-half of the total \$6,300).

If you are a married person who qualifies to file as a head of household, you may take the entire \$6,300 (prior to prorating) personal exemption or you may divide the exemption with your spouse. You and your spouse must complete Form 202 if either you or your spouse claim a personal exemption of more than \$3,150 (prior to prorating). If you and your spouse do not complete Form 202, you may (prior to prorating) take an exemption of only \$3,150 (one-half of the total \$6,300).

The spouse who claims more than one-half of the total personal exemption (prior to prorating) must attach the original Form 202 to his or her return. The spouse who claims less than one-half of the total personal exemption (prior to prorating) must attach a copy of the completed Form 202 to his or her return.

Line 21 - Taxable Income

Subtract lines 19 and 20 from line 18 and enter the difference. Use this amount to calculate your tax using Tax Table X or Y.

Line 22 - Tax Amount

Enter the tax from Tax Table X or Y.

Line 23 - Tax From Recapture of Credits From Arizona Form 301

Enter the amount of tax due from recapture of credits from Form 301, Part II, line 35.

Line 24 - Subtotal of Tax

Add lines 22 and 23. Enter the total.

Line 25 - Family Income Tax Credit

e-file e-file software will let you know if you are eligible and will figure the credit for you.

You may take this credit if your income does not exceed the maximum income allowed for your filing status.

- Complete Steps 1, 2, and 3 to see if you qualify for this credit.
- If you qualify to take this credit, complete Worksheet II in Step 4.

Step 1

Complete Worksheet I.

| | Worksheet I | |
|----|--|--|
| 1. | Enter the amount from Form 140PY, page 1, line 18. | |
| 2. | Enter the amount Form 140PY, page 2, line D30. | |
| 3. | Add lines 1 and 2. Enter the total. | |

Step 2

Look at the following tables. Find your filing status.

- Use Table I if married filing a joint return.
- Use Table II if head of household.
- Use Table III if single or married filing a separate return.

Step 3

- Look at the column (a) labeled "number of dependents" and find the number of dependents you are claiming (Form 140PY, page 1, box 10, excluding persons listed on Page 2, line A3a.)
- Find the maximum income [amount in column (b)] for the number of dependents you are claiming.
- Compare that income [the amount in column (b)] with the income listed in Step 1 on Worksheet I, line 3.

If the amount entered in Step 1 on Worksheet I, line 3, is equal to or less than the maximum income allowed for the number of dependents you are claiming, you qualify to take this credit. To figure your credit, complete Step 4.

| Table I | | |
|---|-------------------|--|
| Married Filing a Joint Return | | |
| Column (a) | Column (b) | |
| Number of dependents you are claiming on Form 140PY, page 1, box 10, excluding persons listed on Page 2, line A3a. | Maximum Income | |
| • 0 or 1 | \$20,000 | |
| • 2 | \$23,600 | |
| • 3 | \$27,300 | |
| • 4 or more | \$31,000 | |

| Table II Head of Household | | |
|---|-------------------|--|
| Column (a) | Column (b) | |
| Number of dependents you are claiming on Form 140PY, page 1, box 10, excluding persons listed on Page 2, line A3a. | Maximum Income | |
| • 0 or 1 | \$20,000 | |
| • 2 | \$20,135 | |
| • 3 | \$23,800 | |
| • 4 | \$25,200 | |
| • 5 or more | \$26,575 | |

| Table III Single or Married Filing Separate Return | |
|---|-------------------|
| Column (a) | Column (b) |
| Number of dependents you are claiming on Form 140PY, page 1, box 10, excluding persons listed on Page 2, line A3a. | Maximum Income |
| • 0 or more | \$10,000 |

| Ste | n | Δ |
|-----|----|---|
| JUC | ν. | - |

If you qualify to take the credit, complete Worksheet II.

| | Worksheet II ou must complete Steps 1 through you complete Worksheet II. | 3 before |
|----|---|-------------|
| 1. | | |
| 2. | Number of personal exemptions. If you checked filing status 4, enter the number 2. If you checked filing status 5, 6, or 7, enter the number 1. | |
| 3. | Add lines 1 and 2. Enter the total. | |
| 4. | Multiply the number on line 3 by \$40. Enter the result. | |
| 5. | If you checked filing status 4 or 5, enter \$240 here. If you checked filing status 6 or 7, enter \$120 here. | |
| 6. | | |
| | TE: The family income tax credit will ir tax and cannot be refunded. | only reduce |

Line 26 - Nonrefundable Credits From Arizona Form 301 or Forms 310, 321, 322 and 323, if Form 301 is Not Required

Complete line 26 if you claim any of the following credits. Attach the Arizona Form 301 if you are required to complete Form 301 and the appropriate credit form or forms to your return.

1. **Enterprise Zone Credit**. Taxpayers located in a former enterprise zone prior to June 30, 2011, may qualify to claim a second or third year credit for qualified employment positions. See Form 304 for more information.

2. Environmental Technology Facility Credit. You may qualify for this credit if your business incurred expenses in constructing a qualified environmental technology manufacturing facility. Use Form 305 to figure this credit.

3. **Military Reuse Zone Credit.** You may qualify for this credit if you have qualifying net increases in full-time employment within a military reuse zone. Use Form 306 to figure this credit.

4. **Recycling Equipment Credit.** The recycling equipment credit allowable to individuals has been repealed. You may not take this credit for taxable years beginning January 1, 2003 or later. However, the repeal did not affect any credit carryover that accrued prior to the repeal. Use Form 307 to figure any allowable credit carryover.

5. **Credit for Increased Research Activities - Individuals.** You may qualify for this credit if you incurred qualified research expenses for research conducted in Arizona. Use Form 308-I to figure this credit.

6. **Credit for Taxes Paid to Another State or Country.** You may qualify for this credit if you paid tax to Arizona and another state or country on the same income. Use Form 309 to figure this credit.

7. **Credit for Solar Energy Devices.** You may qualify for this credit if you installed a solar energy device in your residence located in Arizona. Use Form 310 to figure this credit.

8. Agricultural Water Conservation System Credit. You may qualify for this credit if you incurred expenses to purchase and install an agricultural water conservation system in Arizona. Use Form 312 to figure this credit.

9. **Pollution Control Credit.** You may qualify for this credit if you purchased depreciable property used in a trade or business to reduce or prevent pollution. Use Form 315 to figure this credit.

10. Credit for Solar Hot Water Heater Plumbing Stub Outs and Electric Vehicle Recharge Outlets. You may qualify for this credit if you installed solar hot water heater plumbing stub outs or electric vehicle recharge outlets in houses or dwelling units you constructed. The taxpayer that constructed the dwelling may also transfer the credit to a purchaser. Use Form 319 to figure this credit.

11. Credit for Employment of TANF Recipients. You may qualify for this credit if you employed TANF recipients during the taxable year. Use Form 320 to figure this credit.

12. Credit for Contributions to Charities That Provide Assistance to the Working Poor. You may qualify for this credit if you made contributions to certain charities that provide help to the working poor. Use Form 321 to figure this credit.

13. Credit for Contributions Made or Fees Paid to Public Schools. You may qualify for this credit if you made contributions or paid certain fees to public schools in Arizona. Use Form 322 to figure this credit.

14. Credit for Contributions to Private School Tuition Organizations. You may qualify for this credit if you made contributions to a school tuition organization that provides scholarships or grants to qualified schools. Use Form 323 to figure this credit.

15. **Agricultural Pollution Control Equipment Credit.** You may qualify for this credit if you are involved in commercial agriculture and incurred expenses to purchase tangible personal property that is primarily used in your trade or business to control or prevent pollution. Use Form 325 to figure this credit.

16. **Credit for Donation of School Site.** You may qualify for this credit if you donated real property and improvements to a school district or a charter school for use as a school or as a site for the construction of a school. Use Form 331 to figure this credit.

17. **Credits for Healthy Forest Enterprises.** You may qualify for these credits, if you had net increases in qualified employment positions in a healthy forest enterprise and net training and certifying costs. Use Form 332 to figure these credits.

18. **Credit for Employing National Guard Members.** You may qualify for this credit if you are an employer who has an employee that is a member of the Arizona National Guard if the employee is placed on active duty. Use Form 333 to figure this credit.

19. **Motion Picture Credits.** Motion picture production companies that produce motion pictures, commercials, music videos, or television series completely or partially in Arizona may claim a transferable income tax credit for production costs. To qualify, productions must have been preapproved by the Arizona Commerce Authority by December 31, 2010. See Form 334 for more information.

20. Credit for Solar Energy Devices - Commercial or Industrial Applications. This credit is available to taxpayers that installed solar energy devices for commercial, industrial, or other nonresidential applications in Arizona. Use Form 336 to figure this credit.

21. **Credit for Investment in Qualified Small Businesses.** You may qualify for this credit if you made an investment in a qualified small business. Use Form 338 to figure this credit.

22. Credit for Water Conservation Systems. For calendar year filers, 2011 was the last year to establish a new credit for a water conservation system. Fiscal year filers with an ending date after December 31, 2011, could not establish a new credit in 2011. Carryovers will be allowed for no more than 5 succeeding taxable years. Use Form 339 to figure this credit.

23. Credit for Donations to the Military Family Relief Fund. You may qualify for this credit if you made a cash contribution to the Arizona Military Family Relief Fund during the taxable year. Use Form 340 to figure this credit.

24. **Renewable Energy Production Tax Credit.** You may qualify for this credit if you produced electricity using renewable energy resources. UseForm 343 to figure this credit.

25. **Solar Liquid Fuel Credit.** You may qualify for this credit if you incurred expenses for research and development costs associated with solar liquid fuel. Use Form 344 to figure this credit.

26. **Credit for New Employment.** For taxable years beginning from and after June 30, 2011, you may qualify for this credit if your business had a net increase in qualified employment positions. Use Form 345 to figure this credit.

27. Additional Credit for Increased Research Activities for Basic Research Payments. You may qualify for this credit for qualified basic research payments for research conducted in Arizona. Approval by the Department of Revenue is required prior to claiming this credit. Use Form 346 to figure this credit. 28. **Credit for Qualified Health Insurance Plans.** You may qualify for this credit if your business provided qualified health insurance plans or made contributions to health savings accounts (HSA) for its employees who are Arizona residents. Use Form 347 to figure this credit.

29. Credit for Contributions to Certified School Tuition Organization (for the amounts that exceed the allowable credit on AZ Form 323). You may qualify for this credit if you made contributions to school tuition organization(s) that exceed the allowable credit amount on AZ Form 323. Use Form 348 to figure this credit.

Compute your credit on the appropriate form. Then, if required, complete Form 301 and enter the amount from Form 301, line 68. The credits on line 26 cannot reduce your tax below zero. These credits are not refundable credits.

Attach Arizona Form 301 along with any supporting documents to your return.

Line 27 - Credit Type

| Ifv | ou entered an amount on line 26, enter the | form number |
|-----|--|--------------------------|
| | each credit claimed. | |
| | ou are claiming: | Enter form number: |
| 1. | Enterprise Zone Credit | 304 |
| 2. | Environmental Technology Facility Credit | 305 |
| 3. | Military Reuse Zone Credit | 306 |
| 4. | Recycling Equipment Credit | 307 |
| 5. | Credit for Increased Research Activities - Individuals | 308 |
| 6. | Credit for Taxes Paid to Another State or Country | 309 |
| 7. | Credit for Solar Energy Devices | 310 |
| 8. | Agricultural Water Conservation System Credit | 312 |
| 9. | Pollution Control Credit | 315 |
| 10. | Credit for Solar Hot Water Heater Plumbing Stub Outs and Electric Vehicle Recharge Outlets | 319 |
| 11. | Credit for Employment of TANF Recipients | 320 |
| 12. | Credit for Contributions to Charities That Provide Assistance to the Working Poor | 321 |
| 13. | Credit for Contributions Made or Fees Paid to Public Schools | 322 |
| 14. | Credit for Contributions to Private School Tuition Organizations | 323 |
| 15. | | 325 |
| 16. | | 331 |
| | Credits for Healthy Forest Enterprises | 332 |
| | Credit for Employing National Guard Members | 333 |
| 19. | Motion Picture Credits | 334 |

| If you are claiming: cont. | Enter form number: |
|--|--------------------------|
| 20. Credit for Solar Energy Devices - Commercial or Industrial Applications | 336 |
| 21. Credit for Investment in Qualified Small Businesses | 338 |
| 22. Credit for Water Conservation Systems | 339 |
| 23. Credit for Donations to the Military Family Relief Fund | 340 |
| 24. Renewable Energy Production Tax Credit | 343 |
| 25. Solar Liquid Fuel Credit | 344 |
| 26. Credit for New Employment | 345 |
| 27. Additional Credit for Increased Research Activities for Basic Research Payments | 346 |
| 28. Credit for Qualified Health Insurance Plans | 347 |
| 29. Credit for Contribution to Certified School Tuition Organizations | 348 |

Line 28 - Clean Elections Fund Tax Credit

NOTE: Arizona laws repealed section 16-954, effective August 2, 2012, which allowed a taxpayer to make a donation to the Citizens Clean Election fund on the income tax return. If you donated to the fund prior to August 2, 2012, you may take a credit for that contribution.

For 2012, you may claim a credit for:

- Donations made directly to the fund during 2012, but prior to August 2, 2012
- A donation made to the fund on your 2011 income tax return that you filed prior to August 2, 2012.

Complete the following worksheet to figure your credit.

Worksheet for Calculating the 2012 Clean Elections Fund Tax Credit Enter the amount donated directly to the fund 1. during 2012, but prior to August 2, 2012. If you filed your 2011 tax return prior to 2. August 2, 2012, enter the amount donated to the fund with your 2011 tax form. 3. Add line 1 and line 2. Enter the total. Enter the amount from Form 140PY, page 1, 4. line 24. Enter the amount from Form 140PY, page 1, 5. line 25. 6. Enter the amount from Form 140PY, page 1, line 26. Add line 5 and line 6. Enter the total. Subtract line 7 from line 4. Enter the 8. difference. Multiply line 8 by 20% (.20). 0 10. Enter \$670 if single, head of household, or married filing separately. Enter \$1,340 if married filing joint. 11. Enter the larger of line 9 or line 10. 12. Enter the smaller of line 3, line 8, or line 11 here and also on Form 140PY, page 1, line 28. **NOTE:** This credit will only reduce your tax and cannot be refunded. You may not carry forward any amount of unused

credit.

Line 29 - Balance of Tax

Subtract lines 25, 26 and 28 from line 24. If the sum of lines 25, 26 and 28 is more than line 24, enter zero.

Totaling Payments

Line 30 - Arizona Income Tax Withheld

Enter the Arizona income tax withheld as shown on the Form(s) W-2 from your employer(s). Also enter the Arizona income tax withheld shown on your Form(s) 1099-R (distributions from pensions, annuities, etc.). Attach the Form(s) W-2 and 1099 after the last page of your return. Do not include income taxes withheld by any other state.

Line 31 - Arizona Estimated Tax Payments for 2012 and Amount Applied From 2011 Return

Use this line if you did one of the following:

- 1. Made estimated income tax payments to Arizona for 2012.
- 2. Applied any of your refund from your 2011 Arizona return to 2012 estimated taxes for Arizona.

Enter the total amount paid and/or applied to 2012 taxes.

NOTE: If you made joint Arizona estimated payments for 2012, but are filing separate 2012 Arizona income tax returns, see Arizona Department of Revenue Income Tax Ruling ITR 02-3 at www.azdor.gov.

Line 32 - 2012 Arizona Extension Payment (Form 204)

Use this line to report the payment you sent with your extension request, or the electronic extension payment you made using www.aztaxes.gov.

Line 33 - Increased Excise Tax Credit

You may take this credit if you meet all of the following:

- 1. You meet the income threshold for your filing status.
- 2. You are not claimed as a dependent by any other taxpayer.
- 3. You were not sentenced for at least 60 days of 2012 to a county, state or federal prison.

If you are married filing a joint return, or a head of household, you may take this credit if the amount on Form 140PY, page 1, line 14, is \$25,000 or less. If you are single or married filing a separate return, you may take this credit if the amount on Form 140PY, page 1, line 14, is \$12,500 or less.

To figure your credit, complete the following worksheet.

| Credit for Increased Excise Taxes Works | sheet | |
|--|--------------|-----------|
| If you checked filing status 4 or 5, is the amount on Form 140PY, page 1, line 14, \$25,000 or less? | Check of Yes | one No |
| If you checked filing status 6 or 7, is the amount on Form 140PY, page 1, line 14, \$12,500 or less? | | |
| If you checked no, STOP. You do not credit. If you checked yes, complete worksheet (continued on the next page). | | |
| 1. Enter the number of dependents you entered on Form 140PY, page 1, box 10, excluding persons listed on Page 2, line A3a. Also exclude any dependent that is not an Arizona resident. | | |

| Cr | edit for Increased Excise Taxes Works | shee | et, cor | nt. |
|----|---|------|---------|-----|
| 2. | Number of personal exemptions. If you checked filing status 4, enter the number 2 here. If you checked filing status 5, 6, or 7, enter the number 1 here. | | | |
| 3. | Add lines 1 and 2. Enter the total. | | | |
| 4. | Multiply the number on line 3 by \$25. Enter the result. | | | |
| 5. | Maximum credit. | \$ | 100 | 00 |
| 6. | Enter the smaller of line 4 or line 5 here and also on Form 140PY, page 1, line 33. | | | |

Note: The credit cannot exceed \$100 per household. Do not claim this credit if someone else in your household has already claimed \$100 of the credit. If someone else in your household has claimed less than \$100, you may claim the credit as long as all credit claims filed from your household do not exceed \$100.

Line 34 - Other Refundable Credits

Enter the total of refundable credits you are claiming from Form 308-I, *Credit for Increased Research Activities -Individuals*, or Form 342, *Credit for Renewable Energy Industry.*

If you enter an amount on this line, be sure you check the box or boxes to show which credits you are claiming. Also, be sure to attach the credit form (308-I or 342) to your return when you file.

Credit for Increased Research Activities - Individuals (Form 308-I)

You may qualify for the refundable increased research activities credit if you incurred qualified research expenses for research conducted in Arizona. For more information about this credit, and to see whether you may claim a refund of this credit, see Arizona Form 308-I.

If you are claiming a refund of the increased research activities credit from Form 308-I, enter the amount from Form 308-I, Part IV, line 31, here.

Credit for Renewable Energy Industry (Form 342)

You may qualify for the refundable credit for renewable energy industry if you expanded or located a qualified renewable energy operation in Arizona. For more information about this credit, see Arizona Form 342.

If you are claiming the credit for renewable energy industry, from Form 342, enter the amount from Form 342, Part VI, line 18, here.

NOTE: If you are claiming a refundable credit from both Form 308-I and Form 342, add the amount from Form 308-I, Part IV, line 31 to the amount from Form 342, Part VI, line 18 and enter the total on Form 140PY, page 1, line 34.

Line 35 - Total Payments and Refundable Credits

Add lines 30 through 34. Enter the total.

Also, do the following if you computed your 2012 tax under Arizona's claim of right provisions.

1. Write "A.R.S. § 43-1029" and the amount of the prior year tax reduction in the space to the left of your total payment amount.

- 2. Include the credit for the prior year tax reduction in the total entered on line 35.
- 3. Attach a schedule explaining the amounts repaid and the computation of the prior year tax reduction.

For more information on Arizona's claim of right provisions, see the department's Individual Income Tax Procedure *ITP 95-1* at www.azdor.gov.

Figuring Your Overpayment or Tax Due

Line 36 - Tax Due

If line 29 is more than line 35, you have tax due. Subtract line 35 from line 29. Skip lines 37, 38, and 39.

Line 37 - Overpayment

If line 35 is more than line 29, subtract line 29 from line 35. Complete lines 38 and 39.

Line 38 - Amount of Line 37 to Apply to 2013 Tax

If you want all or part of your refund applied to next year's Arizona estimated taxes, enter that amount.

NOTE: If you apply any of the amount shown on line 37 to 2013, you cannot use that amount to pay any tax that is later found to be due for 2012. You also may not claim a refund for that amount until you file your 2013 return.

Line 39 - Balance of Overpayment

Subtract line 38 from line 37 to determine your overpayment balance before voluntary gifts and any estimated payment penalty.

Making Voluntary Gifts

You can make voluntary gifts to each of the funds shown below. A gift will reduce your refund or increase the amount due with your return.

NOTE: *If you make a gift, you cannot change the amount of that gift later on an amended return.*

Line 40 - Aid to Education Fund

You may give some or all of your refund to the Arizona Aid to Education Fund. You may also give more than your entire refund. If you send in additional money with your return, include that amount on line 55. Enter the amount you want to donate on line 40.

Gifts go to the Arizona Assistance for Education Fund. The Arizona Board of Education will distribute money in this fund to school districts.

Line 41 - Arizona Wildlife Fund

You may give some or all of your refund to the Arizona Wildlife Fund. You may also give more than your entire refund. If you send in additional money with your return, include that amount on line 55. Enter the amount you want to donate on line 41.

Your gift to the Arizona Wildlife Fund helps protect wildlife in the state. Many species like bald eagles, Apache trout and black-footed ferrets benefit from your gifts to this fund. Gifts are also used to improve areas for watching wildlife statewide.

Line 42 - Child Abuse Prevention Fund

You may give some or all of your refund to the Arizona Child Abuse Prevention Fund. You may also give more than your entire refund. If you send in additional money with your return, include that amount on line 55.

Enter the amount you want to donate on line 42.

Gifts go to the Arizona Child Abuse Prevention Fund. This fund provides financial aid to community agencies for child abuse prevention programs.

Line 43 - Domestic Violence Shelter Fund

You may give some or all of your refund to the Domestic Violence Shelter Fund. You may also give more than your entire refund. If you send in additional money with your return, include that amount on line 55. Enter the amount you want to donate on line 43.

Gifts go to the Domestic Violence Shelter Fund. This fund provides financial aid to shelters for victims of domestic violence.

Line 44 - I Didn't Pay Enough Fund

You may give some or all of your refund to the I Didn't Pay Enough Fund. You may also give more than your entire refund. If you send in additional money with your return, include that amount on line 55. Enter the amount you want to donate on line 44.

Gifts that you make to the I Didn't Pay Enough Fund will aid the state by going to the Arizona general fund.

Line 45 - National Guard Relief Fund

You may give some or all of your refund to the National Guard Relief Fund. You may also give more than your entire refund. If you send in additional money with your return, include that amount on line 55. Enter the amount you want to donate on line 45.

Gifts go to the National Guard Relief Fund. This fund provides financial aid to families of Arizona National Guard members when the National Guard member is placed on active duty and is serving in a combat zone.

Line 46 - Neighbors Helping Neighbors Fund

You may give some or all of your refund to the Neighbors Helping Neighbors Fund. You may also give more than your entire refund. If you send in additional money with your return, include that amount on line 55. Enter the amount you want to donate on line 46.

Gifts go to the Neighbors Helping Neighbors Fund. This fund provides eligible recipients with emergency aid in paying energy utility bills and conserving energy.

Line 47 - Special Olympics Fund

You may give some or all of your refund to the Special Olympics Fund. You may also give more than your entire refund. If you send in additional money with your return, include that amount on line 55. Enter the amount you want to donate on line 47.

Gifts go to the Special Olympics Fund. This fund helps provide programs of the Arizona Special Olympics.

Line 48 - Veterans' Donations Fund

You may give some or all of your refund to the Veterans' Donations Fund. You may also give more than your entire refund. If you send in additional money with your return, include that amount on line 55. Enter the amount you want to donate on line 48.

Gifts go to the Veterans' Donations Fund, which may be used for veterans in Arizona.

Line 49 - Political Gift

Gifts go to one of the following political parties.

- Americans Elect
- Democratic
- Green
- Libertarian
- Republican

You may give some or all of your refund to a political party. You may also give more than your entire refund. If you send in additional money with your return, include that amount on line 55. Enter the amount you want to donate on line 49.

Line 50 - Political Party

Check the box for the political party to which you wish to give. Select only one party. If you do not select a political party, the department will return the amount on line 49.

Line 51 - Estimated Payment Penalty and MSA Withdrawal Penalty

Estimated Payment Penalty

NOTE: Do not complete Form 221, Underpayment of Estimated Tax by Individuals, *if the amount on Form 140PY*, page 1, line 30, is more than the amount on Form 140PY, page 1, line 29. If the amount on Form 140PY, page 1, line 30, is more than the amount on Form 140PY, page 1, line 29, skip line 51, unless you must report an MSA penalty.

You must have made Arizona estimated income tax payments during 2012 if:

| Your filing status | AND | AND |
|----------------------|--------------------|------------------|
| is: | Your Arizona gross | Your Arizona |
| | income for 2011 | gross income for |
| | was greater than: | 2012 exceeded: |
| Married Filing Joint | \$150,000 | \$150,000 |
| Single | \$75,000 | \$75,000 |
| Head of Household | \$75,000 | \$75,000 |
| Married Filing | \$75,000 | \$75,000 |
| Separate | | |

If you report as a farmer or fisherman for federal purposes, you were not required to make estimated payments during 2012 if the following apply.

- 1. You are a calendar year filer. You file your Arizona return by March 1, 2013. You pay in full the amount stated on your return as owed.
- 2. You are a fiscal year filer. You file your Arizona return by the first day of the third month after the end of your fiscal year. You pay in full the amount stated on your return as owed.

If the above applies, check box 522 on line 52 and do not complete Form 221.

An individual who fails to make the required estimated payments is subject to penalty on any estimated tax payment that is late or underpaid.

Complete and attach Form 221, *Underpayment of Estimated Tax by Individuals*, to determine if any penalty is due. Enter the total penalty from Form 221.

MSA Withdrawal Penalty

You must pay a withdrawal penalty if you made an MSA withdrawal during 2012 and all of the following apply.

- 1. You used the amount withdrawn for purposes other than to pay for qualified medical expenses.
- 2. You made the withdrawal on a day other than the last business day of the year.
- 3. The withdrawal is not subject to the federal withdrawal penalty.

The penalty is equal to 10% of the withdrawal. The withdrawal penalty is not subject to abatement. You must remit this penalty with your income tax return filed for the year in which you made the withdrawal.

Multiply the amount of your withdrawal subject to penalty by 10%. Enter the result. The following withdrawals are not subject to the penalty.

- 1. A withdrawal subject to the federal withdrawal penalty.
- 2. Withdrawals made from your MSA on the last business day of the tax year.
- 3. Any withdrawal made by an account holder who is at least age 59 1/2 when he or she makes the withdrawal.

NOTE: *The following are not withdrawals. Do not enter a penalty for any of the following.*

- Amounts from the MSA used to pay qualified medical expenses
- A qualified return of excess contributions
- A qualified rollover
- The fair market value of an MSA received by a surviving spouse who was the deceased account holder's named beneficiary

For more information, see the department's MSA brochure, Pub 542.

Line 52 -

Box 521 - Check box 521 if any of the following applies to you.

- 1. You checked the box on line 1 of Form 221.
- 2. You completed the annualized income worksheet on Form 221.
- 3. You elected to be treated as a nonresident alien on your federal income tax return. You made three estimated payment installments. Your first installment equaled 50% of the total of all of your required installments.

Box 522 - If you are an individual, who for federal purposes, reports as a farmer or fisherman, check box 522.

Box 523 - If you completed and attached Form 221, check box 523.

Box 524 - If you included an MSA penalty on line 51, check box 524.

Figuring Your Refund or Tax Due

Line 54 - Refund

Subtract line 53 from line 39. Enter your refund on line 54 and skip line 55.

If you owe money to any Arizona state agency, court, county, incorporated city or town and certain federal agencies, your refund may go to pay some of the debt. If so, the department will let you know by letter. **Tax Tip:** If you change your address before you get your refund, let the department know. Write to: Refund Desk, Arizona Department of Revenue, 1600 W Monroe, Phoenix, AZ 85007. Include your SSN in your letter.

Direct Deposit of Refund

Complete the direct deposit line if you want us to directly deposit the amount shown on line 54 into your account at a bank or other financial institution (such as a mutual fund, brokerage firm or credit union) instead of sending you a check.

NOTE: Check the box on line 54A if the direct deposit will ultimately be placed in a foreign account. If you check box 54A, do not enter your routing or account numbers.

If this box is checked, we will not direct deposit your refund. We will send you a check instead.

Why Use Direct Deposit?

- You will get your refund fast even faster if you e-file!
- Payment is more secure since there is no check to get lost.
- It is more convenient. No trip to the bank to deposit your check.
- Saves tax dollars. A refund by direct deposit costs less to process than a check.

NOTE: We are not responsible for a lost refund if you enter the wrong account information. Check with your financial institution to get the correct routing and account numbers and to make sure your direct deposit will be accepted.

Routing Number

MAKE SURE YOU ENTER THE CORRECT ROUTING NUMBER

The routing number must be 9 digits. The first 2 digits must be 01 through 12 or 21 through 32. Otherwise, the direct deposit will be rejected and a check sent instead. On the following sample check, the routing number is 250250025.

Your check may state that it is payable through a financial institution different from the one at which you have your checking account.

If so, **do not** use the routing number on that check. Instead, contact your financial institution for the correct routing number to enter here.

Account Number

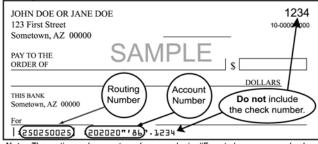
MAKE SURE YOU ENTER THE CORRECT ACCOUNT NUMBER

The account number can be up to 17 characters (both numbers and letters). **DO NOT** include hyphens, spaces or special symbols. Enter the number from left to right and leave any unused boxes blank.

On the following sample check, the account number is 20202086. Be sure **not** to include the check number.

NOTE: If the direct deposit is rejected, a check will be sent instead.

Sample Check



Note: The routing and account numbers may be in different places on your check.

Line 55 - Amount Owed

Add lines 36 and 53. Enter the amount you owe on line 55. If you are making voluntary donations on lines 40 through 49 in excess of your overpayment, enter the difference on line 55. You may pay only with a check, electronic check, money order, or credit card. If you want to make a cash payment, please visit one of our offices.

Check or money order

NOTE: Attach your check to the front of your return in the lower left hand corner where indicated. Please do not send cash.

Make your check payable to Arizona Department of Revenue. Write your SSN on the front of your check or money order.

The department cannot accept checks or money orders in foreign currency. You must make payment in U.S. dollars.

Electronic payment from your checking or savings account

You can make an electronic payment from your checking or savings account to pay your balance due for 2012. There is no fee to use this method. To make an electronic payment, go to www.aztaxes.gov and click on the "Make a Payment" link. The "E-Check" option in the "Payment Method" dropdown box will debit the amount from the checking or savings account that you specify. If you make an electronic payment from your checking or savings account, you will receive a confirmation number. **Please keep this confirmation number as proof of payment**.

NOTE: You may not make an electronic payment from your checking or savings account if the payment will ultimately be coming from a foreign account. In this case, you must pay by check or money order.

Credit card payment

You can pay with your Discover, MasterCard, Visa, or American Express credit card. Go to www.aztaxes.gov click on the "Make a Payment" link and choose the credit card option. This will take you to a third party vendor site (provider). The provider **will charge** you a convenience fee based on the amount of your tax payment. The provider will tell you what the fee is during the transaction; you will have the option to continue or cancel the transaction. If you complete the credit card transaction, you will receive a confirmation number. **Please keep this confirmation number as proof of payment.**

Installment Payments

If you cannot pay the full amount shown on line 55 when you file, you may ask to make monthly installment payments. To make this request, complete Arizona Form 140-IA and mail the completed form to the address on the Form 140-IA. **Do not mail Form 140-IA with your income tax return.** You may obtain Arizona Form 140-IA from our web site at www.azdor.gov.

If you cannot pay the full amount shown on line 55, you will be charged interest and may be charged a late payment penalty on the tax not paid by April 15, 2013. To limit the interest and penalty charges, pay as much of the tax as possible when you file.

Sign Your Return

You must sign your return. If married filing a joint return, both you and your spouse must sign even if only one had income. Form 140PY is not considered a valid return unless you sign it. The department cannot send a refund check without proper signatures on the return.

Instructions Before Mailing

- Make sure your SSN is on your return.
- Be sure you enter your home telephone number in the space provided on the front of your return. If your daytime telephone number is not the same as your home number, also enter a daytime number.
- Check to make sure that your math is correct. A math error can cause delays in processing your return.
- If claiming **dependent** exemptions, write the number of dependents claimed on the **front** of the return. On page 2 of the return, also write each dependent's name, relationship, SSN, and the number of months that he or she lived in your home.
- If claiming exemptions for qualifying parents or grandparents, write the number of qualifying parents or grandparents claimed on the **front** of the return. On page 2 of the return, also write each parent's or grandparent's name, relationship, SSN, and the number of months that he or she lived in your home.
- Check the **boxes** to make sure you filled in all required boxes.
- If you requested a filing extension, make sure that you check box 82F on page 1 of the return.
- Sign your return and have your spouse sign if filing jointly.
- Write your SSN on the front of your check. Attach your check to the front of your return in the lower left hand corner where indicated.

The Department of Revenue may charge you \$25 for a check returned unpaid by your financial institution.

- Attach **all** required documents. Attach these documents to the back of your return. Use just one staple to attach your documents where shown on page 1 of the return. Please do not use tape. Documents you must attach include those items listed in numbers 1 through 5 below.
- 1. Attach *Form(s) W-2* after the last page of your return. Also attach Form(s) 1099-R after the last page of your return if you had Arizona tax withheld from your pension or annuity.

- 2. Attach Arizona Form 301, applicable credit forms, and your own schedules after page 2 of your return. If itemizing, attach these forms after your Arizona Schedule A and your federal Schedule A.
- 3. If you are claiming a credit for taxes paid to another state or country, attach copies of the other state's or country's filed return.
- 4. If you have tax exempt interest income, be sure to attach a schedule listing the payors and the amount received from each payor.
- 5. If you itemize, be sure to attach Arizona Schedule A(PY), or A(PYN), and a copy of the federal Schedule A. Attach the Arizona Schedule A(PY) or A(PYN) and the federal Schedule A directly after page 2 of your return. Attach other forms and schedules behind the Schedules A.
- Do not send correspondence with your return.

Filing Your Return

Before you mail your return, make a copy of your return. Also make a copy of any schedules that you are sending in with your return. Keep the copies for your records. Be sure that you mail the original and not a copy.

To mail your return, use the envelope that came in your booklet. To avoid delays, if you are mailing more than one return, please use separate envelopes for each return.

Where Should I Mail My Return?

If you are sending a payment with this return, use the white address label attached to the envelope. If the envelope or label is missing, send the return to:

> Arizona Department of Revenue PO Box 52016 Phoenix, AZ 85072-2016

If you are expecting a refund, or owe no tax, or owe tax but are not sending a payment, use the yellow address label attached to the envelope. If the envelope or label is missing, send the return to:

> Arizona Department of Revenue PO Box 52138 Phoenix, AZ 85072-2138

Make sure you put enough postage on the envelope.

The U.S. Post Office must postmark your return or extension request by midnight April 15. A postage meter postmark will not qualify as a timely postmark. *Only a postmark from the U.S. Post Office will qualify.* You may also use certain private delivery services designated by the IRS to meet the "timely mailing as timely filed" rule.

How Long To Keep Your Return

You must keep your records as long as they may be needed for the administration of any provision of Arizona tax law. Generally, this means you must keep records that support items shown on your return until the period of limitations for that return runs out.

The period of limitations is the period of time in which you can amend your return to claim a credit or refund or the department can assess additional tax. A period of limitations is the limited time after which no legal action can be brought. Usually, this is four years from the date the return was due or filed.

In some cases, the limitation period is longer than four years. The period is six years from when you file a return if you underreport the income shown on that return by more than 25%. The department can bring an action at any time if a return is false or fraudulent, or you do not file a return. To find out more about what records you should keep, get federal Publication 552.

Where's My Refund?

If you e-filed, you can expect your refund within 2 weeks of the date you filed. If you filed a paper return, you can expect your refund within 12 weeks of the date you filed. You can check on your refund by visiting www.azdor.gov and clicking on "Where's my refund?"

If you have not received your refund within the noted time frames, you may call one of the numbers listed on the back cover. Before you call, be sure to have a copy of your 2012 tax return on hand. You will need to know your SSN, your filing status and your 5-digit zip code.

Calling the Department

Your tax information on file with the department is confidential. If you want the department to discuss your tax matters with someone other than yourself, you must authorize the department to release confidential information to that person. You may use Form 285 to authorize the department to release confidential information to your appointee. See Form 285 for details.

THIS PAGE INTENTIONALLY LEFT BLANK

ARIZONA SCHEDULE

Itemized Deductions For Part-Year Residents

2012

Attach to your return.

| Your Name as shown on Form 140PY | Your Social Security Number | | lumber |
|--------------------------------------|---------------------------------|--|-------------|
| | | | |
| Spouse's Name as shown on Form 140PY | Spouse's Social Security Number | | rity Number |
| | | | |

Medical and Dental Expenses • Taxes • Interest Expense • Gifts to Charity

| 1 | Medical and dental expenses incurred and paid while an Arizona resident plus the amount of su | ich expenses from | | |
|------|--|-------------------------|----|----|
| | Arizona sources that you incurred and paid during the part of the year while an Arizona nonresi | dent | 1 | 00 |
| 2 | Taxes allowable on federal Form 1040, Schedule A, that you incurred and paid while an Arizona | a resident plus the | | |
| | amount of such taxes from Arizona sources that you incurred and paid during the part of the ye | ar while an | | |
| | Arizona nonresident | | 2 | 00 |
| 3 | Interest expense: See instructions | | 3 | 00 |
| 4 | Gifts to charity allowable on federal Form 1040, Schedule A, that you incurred and paid while a | n Arizona resident plus | | |
| | the amount of such gifts from Arizona sources that you incurred and paid during the part of the | year while | | |
| | an Arizona nonresident | | 4 | 00 |
| | | | | |
| Cası | alty and Theft Losses | | | |
| 5 | Casualty loss(es) allowable on federal Form 1040, Schedule A, after applying the 10% federal | · · · · · · | _ | |
| | adjusted gross income limitation and the \$100 per loss floor | 5 (| 00 | |
| 6 | Casualty loss(es) allowable on federal Form 4684 before applying the 10% federal adjusted | | | |
| | gross income limitation and the \$100 per loss floor | 6 (| 00 | |
| 7 | Amount of loss on line 6 incurred while you were an Arizona resident plus the amount of loss | | | |
| | from Arizona sources on line 6 that you incurred during the part of the year while an | | | |
| | Arizona nonresident | 7 0 | 00 | |
| 8 | Divide line 7 by line 6, and enter the percentage | 8 | % | |
| 9 | Multiply line 5 by the percentage on line 8 | | 9 | 00 |
| | | | | |
| Job | Expenses and Other Miscellaneous Expenses | | | |
| 10 | Miscellaneous expenses subject to the 2% federal adjusted gross income limitation allowable | | | |
| | on federal Form 1040, Schedule A, before applying the limitation | 10 0 | 00 | |
| 11 | Amount on line 10 that you incurred and paid while an Arizona resident plus the amount on | | | |
| | line 10 from Arizona sources that you incurred and paid during the part of the year while | | | |
| | an Arizona nonresident | | 00 | |
| 12 | Divide line 11 by line 10, and enter the percentage | 12 | % | |
| 13 | Miscellaneous deductions subject to the 2% federal adjusted gross income limit allowable | | | |
| | on federal Form 1040, Schedule A, after applying the limitation | | 00 | |
| 14 | Multiply line 13 by the percentage on line 12 | 14 0 | 00 | |
| 15 | Other miscellaneous expenses allowable on federal Form 1040, Schedule A, not subject to | | | |
| | the 2% federal adjusted gross income limitation that you incurred and paid while an Arizona | | | |
| | resident plus the amount of such expenses from Arizona sources that you incurred and paid | | | |
| | during the part of the year while an Arizona nonresident | 15 0 | 00 | |
| | | | | |
| Skip | lines 16 through 20 if not deducting gambling losses. | | | |
| 16 | Wagering losses included on line 15 | | 00 | |
| 17 | Total gambling winnings included in your Arizona gross income | | 00 | |
| 18 | Arizona lottery subtraction from Form 140PY, page 2, line D32 | | 00 | |
| 19 | Maximum allowable gambling loss deduction: Subtract line 18 from line 17 | | 00 | |
| 20 | If line 19 is less than line 16, <i>subtract</i> line 19 from line 16; otherwise <i>enter "zero"</i> | 20 | 00 | |
| 21 | If you completed lines 16 through 20, subtract line 20 from line 15. If you skipped | | | |
| | lines 16 through 20, enter amount on line 15 here | | 00 | |
| 22 | Add lines 14 and 21 | | 22 | 00 |
| | | | | |
| Tota | Itemized Deductions | | | |
| 23 | Arizona itemized deduction: Add lines 1, 2, 3, 4, 9, and 22. Enter the total here and on Form 1 | 40PY, page 1, line 19 | 23 | 00 |

THIS PAGE INTENTIONALLY LEFT BLANK

For Part-Year Residents Only

Before you complete Arizona Form 140PY, Schedule A(PY), you must complete a federal Form 1040, Schedule A.

You may itemize your deductions on your Arizona return even if you do not itemize deductions on your federal return. For the most part, you can deduct those items that are allowable itemized deductions under the Internal Revenue Code (IRC).

A part-year resident who has no Arizona source income during the part of the year while an Arizona nonresident can deduct all of the following.

- 1. Those expenses incurred and paid during the part of the year while an Arizona resident.
- 2. Arizona source itemized deductions incurred and paid during the part of the year while a nonresident.

For more information, see Arizona Department of Revenue Individual Income Tax Ruling ITR 94-10 at www.azdor.gov.

In some cases, the itemized deductions allowed on your Arizona return are not the same as those allowable under the IRC. The itemized deductions allowed on your Arizona return can differ if any of the following apply.

- 1. You are deducting medical and dental expenses.
- 2. You are claiming a federal credit (from federal Form 8396) for interest paid on mortgage credit certificates.
- 3. You are deducting gambling losses while claiming a subtraction for Arizona lottery winnings.
- 4. You are claiming a credit for any amount allowed as a charitable contribution.

Complete the Arizona Form 140PY, Schedule A(PY), as instructed below.

Medical and Dental Expenses

Line 1 -

Enter the amount of medical and dental expenses incurred and paid while an Arizona resident. Also enter the amount of such expenses from Arizona sources that you incurred and paid during the part of the year that you were a nonresident.

The medical and dental expenses that you can deduct on your Arizona return are the same expenses that you can deduct on your federal return.

Be sure you reduce these expenses by any payments received from insurance or other sources. Do not include insurance premiums you paid through an employer-sponsored health insurance plan (cafeteria plan) unless your employer included the premiums in Box 1 of your Form W-2. Also, do not include any other medical and dental expenses paid by the plan unless your employer included the amount paid in Box 1 of your Form(s) W-2.

If self-employed, do not include any amount paid for health insurance that you deducted in computing your federal adjusted gross income.

Do not include any medical and dental expenses paid from your individual medical savings account.

Taxes

Line 2 -

Enter the amount of taxes allowable on federal Form 1040, Schedule A, that you incurred and paid while an Arizona resident. Also enter the amount of such taxes from Arizona sources that you incurred and paid during the part of the year while a nonresident.

Do not include any state taxes paid to other states for prior years if you were not an Arizona resident for that prior year.

Interest Expense

Line 3 -

Enter the amount of interest expense allowable on federal Form 1040, Schedule A, that you incurred and paid while an Arizona resident. Also enter the amount of such interest from Arizona sources that you incurred and paid during the part of the year while a nonresident.

If you received a federal credit for interest paid on mortgage credit certificates (from federal Form 8396), you may deduct some of the mortgage interest you paid for 2012 that you could not deduct for federal purposes. Include that portion of such interest that you incurred and paid during the part of the year while an Arizona resident.

Do not enter any interest expense that you incurred to purchase or carry U.S. obligations, the income from which is exempt from Arizona income tax.

Gifts to Charity

Line 4 -

Enter the amount of gifts to charity allowable on federal Form 1040, Schedule A, that you incurred and paid while an Arizona resident. Also enter the amount of such gifts from Arizona sources that you incurred and paid during the part of the year while a nonresident.

If you claimed a credit for any charitable contribution, do not include any contribution for which you claimed a tax credit.

| | For Example: | |
|--|---|------------------------------------|
| If you claimed a credit on Arizona Form: | For contributions made to a: | |
| 321 | Contributions to Qualifying Charitable Organizations | You cannot take a deduction on the |
| 322 | Contributions Made or Fees Paid to Public Schools | Arizona Form 140PY, Schedule |
| 323 | Contributions to School Tuition Organizations | A (PY) for the amount of that |
| 331 | School Site Donation | contribution. |
| 340 | Donation to Military Family Relief Fund | |
| 348 | Contributions to Certified School Tuition Organizations | |

If you claimed a private school tuition credit on your 2011 return for a contribution that you made during 2012 (see Arizona Form 323), you must exclude this deduction on your 2012 Arizona return, even though you claimed the credit on your 2011 Arizona return.

If you are claiming a credit on your 2012 return for a contribution made during 2013 (see Arizona Forms 323 and 348), you must exclude this deduction on your 2013 return, even though you are claiming the credit on your 2012 return.

Casualty and Theft Losses

Line 5 -

Enter the casualty loss(es) allowable on federal Form 1040, Schedule A, **after** applying the 10% federal adjusted gross income limitation and the \$100 per loss floor.

Line 6 -

Enter the casualty loss(es) allowable on federal Form 4684 **before** applying the 10% federal adjusted gross income limitation and the \$100 per loss floor.

Line 7 -

Enter the amount of casualty loss shown on line 6 that you incurred and paid while an Arizona resident. Also enter the amount of casualty loss shown on line 6 from Arizona sources that you incurred during the part of the year while a nonresident.

Line 8 -

Divide the amount on line 7 by the amount on line 6. Enter the percentage.

Line 9 -

Multiply the amount on line 5 by the percent on line 8. Enter the result.

Job Expenses and Other Miscellaneous Expenses

Line 10 -

Enter the amount of miscellaneous expenses subject to the 2% federal adjusted gross income limitation allowable on federal Form 1040, Schedule A, before applying the limitation.

Lines 11 through 14 -

Complete lines 11 through 14 as instructed on Form 140PY, Schedule A(PY).

Do not include on line 11 any amount that is allocable to income excluded from your Arizona taxable income. Such amounts would include employee business expenses attributable to income excluded from your Arizona taxable income.

Line 15 -

Enter the amount of other allowable miscellaneous expenses not subject to the 2% federal adjusted gross income limitation that you incurred and paid while an Arizona resident. Also enter the amount of other allowable miscellaneous expenses not subject to the 2% federal adjusted gross income limitation from Arizona sources that you incurred and paid during the part of the year while a nonresident.

Lines 16 through 20 -

Skip lines 16 through 20 if not deducting gambling losses.

Line 16 -

Enter the amount of wagering losses included on line 15, Form 140PY, Schedule A(PY).

Line 17 -

Enter the total gambling winnings included in your Arizona gross income.

Line 18 -

Enter the Arizona lottery subtraction from Form 140PY, page 2, line D32.

Line 19 -

Maximum allowable gambling loss deduction. Subtract the amount on line 18 from the amount on line 17.

Line 20 -

If the amount on line 19 is less than the amount on line 16, subtract line 19 from line 16. Otherwise, enter zero (0).

Line 21 -

If you completed lines 16 through 20, subtract line 20 from line 15. If you skipped lines 16 through 20, enter the amount from line 15 here.

Line 22 -

Add lines 14 and 21. This is your Arizona miscellaneous deduction.

Arizona Itemized Deduction

Line 23 -

Add lines 1, 2, 3, 4, 9 and 22. Enter the total here and on Form 140PY, page 1, line 19.



Itemized Deductions

For Part-Year Residents

Who also had Arizona source income during the period of the year while a nonresident.

Attach to your return.

| Your Name as shown on Form 140PY Your Social Security I | | lumber | |
|---|---------------------------------|--------|-------------|
| | | | |
| Spouse's Name as shown on Form 140PY | Spouse's Social Security Number | | rity Number |
| | | | |

Part I: Itemized Deductions for the Period of the Year While an Arizona Resident Plus Arizona Source Itemized Deductions for the Period While a Nonresident

Medical and Dental Expenses • Taxes • Interest Expense • Gifts to Charity

| 1 | Medical and dental expenses incurred and paid while an Arizona resident plus the amo | ount of such | | |
|----------|---|-----------------|----|-----|
| | expenses from Arizona sources that you incurred and paid during the part of the year w | vhile an | | |
| | Arizona nonresident | | 1 | 00 |
| 2 | Taxes allowable on federal Form 1040, Schedule A, that you incurred and paid while an | n Arizona | | |
| | resident plus the amount of such taxes from Arizona sources that you incurred and paid | d during | | |
| | the part of the year while an Arizona nonresident | | 2 | 00 |
| 3 | Interest expense: See instructions | | | 00 |
| 4 | Gifts to charity allowable on federal Form 1040, Schedule A, that you incurred and paid | l while an | | |
| | Arizona resident plus the amount of such gifts from Arizona sources that you incurred a | and paid | | |
| | during the part of the year while an Arizona nonresident | | | 00 |
| Ca | sualty and Theft Losses | | | |
| 5 | Casualty loss(es) allowable on federal Form 1040, Schedule A, after applying | | | |
| | the 10% federal adjusted gross income limitation and the \$100 per loss floor | 5 | 00 | |
| 6 | Casualty loss(es) allowable on federal Form 4684 before applying the 10% | | | |
| | federal adjusted gross income limitation and the \$100 per loss floor | 6 | 00 | |
| 7 | Amount of loss on line 6 incurred while you were an Arizona resident plus the | | | |
| | amount of loss from Arizona sources on line 6 that you incurred during the | | | |
| | part of the year while an Arizona nonresident | | 00 | |
| | Divide line 7 by line 6, and enter the percentage | | % | |
| 9 | Multiply line 5 by the percentage on line 8 | | | 00 |
| | Expenses and Other Miscellaneous Expenses | | | |
| 10 | Miscellaneous expenses subject to the 2% federal adjusted gross income | | | |
| | limitation allowable on federal Form 1040, Schedule A, before applying the | | | |
| | limitation | 10 | 00 | |
| 11 | Amount on line 10 that you incurred and paid while an Arizona resident plus | | | |
| | the amount on line 10 from Arizona sources that you incurred and paid during | | | |
| | the part of the year while an Arizona nonresident | 11 | 00 | |
| | Divide line 11 by line 10, and enter the percentage | 12 | % | |
| 13 | Miscellaneous deductions subject to the 2% federal adjusted gross income | | 00 | |
| | limit allowable on federal Form 1040, Schedule A, after applying the limitation | 13 | 00 | |
| | <i>Multiply</i> line 13 by the percentage on line 12 | 14 | 00 | |
| 15 | Other miscellaneous expenses allowable on federal Form 1040, Schedule A, | | | |
| | not subject to the 2% federal adjusted gross income limitation that you | | | |
| | incurred and paid while an Arizona resident plus the amount of such | | | |
| | expenses from Arizona sources that you incurred and paid during the part of | | 00 | |
| ~ | the year while an Arizona nonresident | 15 | 00 | |
| | ip lines 16 through 20 if not deducting gambling losses. | 10 | 00 | |
| | Wagering losses included on line 15 | 16 | 00 | |
| 17 | Total gambling winnings included in your Arizona gross income | 17 | 00 | |
| 18 | Arizona lottery subtraction from Form 140PY, page 2, line D32 | <u>18</u> 19 | 00 | |
| 19 20 | Maximum allowable gambling loss deduction: <i>Subtract</i> line 18 from line 17 If line 19 is less than line 16, <i>subtract</i> line 19 from line 16; otherwise | 19 | 00 | |
| 20 | | 20 | 00 | |
| 21 | enter "zero" If you completed lines 16 through 20, <i>subtract</i> line 20 from line 15. If you | 20 | | |
| 21 | skipped lines 16 through 20, <i>enter amount on line 15 here</i> | 21 | 00 | |
| 22 | Add lines 14 and 21 | | | 00 |
| | Subtotal of Itemized Deductions: Add lines 1, 2, 3, 4, 9, and 22. Enter the total here | | | 00 |
| 10176 | | | 29 | 100 |

Part II: Portion of Itemized Deductions Allowable for the Part of the Year While a Nonresident

Adjustment to Medical and Dental Expenses

| 24 | Medical and dental expenses | 24 | 00 | | |
|--|--|---|--|----------|----|
| 25 | Amount of MSA distributions used to pay qualified medical expenses included | | | | |
| | on line 24 | 25 | 00 | | |
| 26 | Medical expenses allowed to be taken as a federal itemized deduction | 26 | 00 | | |
| 27 | Add lines 25 and 26, and enter the total | 27 | 00 | | |
| 28 | If line 24 is the same as or more than line 27, subtract line 27 from line 24. | | | | |
| | Otherwise, go to line 29 | | . | 28 | 00 |
| 29 | If line 27 is more than line 24, subtract line 24 from line 27 | | | 29 | 00 |
| Ad | justment to Interest Deduction | | | | |
| 30 | If you received a federal credit for interest paid on mortgage credit certificates (from fede | ral | | | |
| | Form 8396), enter the amount of mortgage interest you paid for 2012 that is equal to the | | | | |
| | amount of your 2012 federal credit | | | 30 | 00 |
| Ad | justment to Gambling Losses | Г <u> </u> | | | |
| 31 | Wagering losses allowed as a federal itemized deduction | | 00 | | |
| 32 | Total gambling winnings included in your federal adjusted gross income | | 00 | | |
| 33 | Arizona lottery subtraction from Form 140PY, page 2, line D32 | | 00 | | |
| 34 | Maximum allowable gambling loss deduction: Subtract line 33 from line 32 | 34 | 00 | | |
| | | | | | |
| 35 | If line 34 is less than line 31, subtract line 34 from line 31; otherwise enter "zero" | | | 35 | 00 |
| Ad | justment to Charitable Contributions | | | | |
| Ad | | | | 35 36 | 00 |
| Ad 36 Ad | justment to Charitable Contributions Amount of charitable contributions for which you are taking a credit under Arizona law justed Itemized Deductions | | | | |
| Ad 36 Ad | justment to Charitable Contributions Amount of charitable contributions for which you are taking a credit under Arizona law | 37 | 00 | | |
| Ad 36 Ad | justment to Charitable Contributions Amount of charitable contributions for which you are taking a credit under Arizona law justed Itemized Deductions | 37 38 | 00 | | |
| Ad 36 Ad 37 | justment to Charitable Contributions Amount of charitable contributions for which you are taking a credit under Arizona law justed Itemized Deductions Add the amounts on lines 28 and 30 | 37 38 39 | 00 00 00 | | |
| Ad 36 Ad 37 38 | justment to Charitable Contributions Amount of charitable contributions for which you are taking a credit under Arizona law justed Itemized Deductions Add the amounts on lines 28 and 30 Add lines 29, 35 and 36 | 37 38 39 40 | 00 00 00 00 | | |
| Ad 36 Ad 37 38 39 | justment to Charitable Contributions Amount of charitable contributions for which you are taking a credit under Arizona law justed Itemized Deductions Add the amounts on lines 28 and 30 Add lines 29, 35 and 36 Total itemized deductions allowed to be taken on federal return | 37 38 39 40 41 | 00 00 00 00 | | |
| Ad 36 Ad 37 38 39 40 | justment to Charitable Contributions Amount of charitable contributions for which you are taking a credit under Arizona law justed Itemized Deductions Add the amounts on lines 28 and 30 Add lines 29, 35 and 36 Total itemized deductions allowed to be taken on federal return Enter the amount from line 37 above. | 37 38 39 40 41 42 | 00 00 00 00 00 | | |
| Ad 36 Ad 37 38 39 40 41 | justment to Charitable Contributions Amount of charitable contributions for which you are taking a credit under Arizona law justed Itemized Deductions Add the amounts on lines 28 and 30 Add lines 29, 35 and 36 Total itemized deductions allowed to be taken on federal return Enter the amount from line 37 above Add the amount on lines 39 and 40 | 37 38 39 40 41 42 43 | 00 00 00 00 00 00 | | |
| Ad 36 Ad 37 38 39 40 41 42 | justment to Charitable Contributions Amount of charitable contributions for which you are taking a credit under Arizona law justed Itemized Deductions Add the amounts on lines 28 and 30 Add lines 29, 35 and 36 Total itemized deductions allowed to be taken on federal return Enter the amount from line 37 above Add the amount on lines 39 and 40 Enter the amount from line 38 above | 37 38 39 40 41 42 43 44 | 00 00 00 00 00 00 00 00 | | |
| Ad 36 Ad 37 38 39 40 41 42 43 | justment to Charitable Contributions Amount of charitable contributions for which you are taking a credit under Arizona law justed Itemized Deductions Add the amounts on lines 28 and 30 Add lines 29, 35 and 36 Total itemized deductions allowed to be taken on federal return Enter the amount from line 37 above Add the amount on lines 39 and 40 Enter the amount from line 38 above Subtract line 42 from line 41 Enter the amount on line 23 here Subtract line 44 from line 43 | 37 38 39 40 41 42 43 44 | 00 00 00 00 00 00 | | |
| Ad 36 37 38 39 40 41 42 43 44 | justment to Charitable Contributions Amount of charitable contributions for which you are taking a credit under Arizona law justed Itemized Deductions Add the amounts on lines 28 and 30 Add lines 29, 35 and 36 Total itemized deductions allowed to be taken on federal return Enter the amount from line 37 above Add the amount on lines 39 and 40 Enter the amount from line 38 above Subtract line 42 from line 41 Enter the amount on line 23 here | 37 38 39 40 41 42 43 44 | 00 00 00 00 00 00 00 00 00 | | |
| Ad 36 37 38 39 40 41 42 43 44 45 | justment to Charitable Contributions Amount of charitable contributions for which you are taking a credit under Arizona law justed Itemized Deductions Add the amounts on lines 28 and 30 Add lines 29, 35 and 36 Total itemized deductions allowed to be taken on federal return Enter the amount from line 37 above Add the amount on lines 39 and 40 Enter the amount from line 38 above Subtract line 42 from line 41 Enter the amount on line 23 here Subtract line 44 from line 43 Arizona percentage from line 4 of the worksheet on page 3 of the Schedule A(PYN) instructions | 37 38 39 40 41 42 43 44 45 46 | 00 00 00 00 00 00 00 00 00 00 | | |
| Ad 36 37 38 39 40 41 42 43 44 45 | justment to Charitable Contributions Amount of charitable contributions for which you are taking a credit under Arizona law justed Itemized Deductions Add the amounts on lines 28 and 30 Add lines 29, 35 and 36 Total itemized deductions allowed to be taken on federal return Enter the amount from line 37 above Add the amount on lines 39 and 40 Enter the amount from line 38 above Subtract line 42 from line 41 Enter the amount on line 23 here Subtract line 44 from line 43 Arizona percentage from line 4 of the worksheet on page 3 of the Schedule A(PYN) instructions | 37 38 39 40 41 42 43 44 45 46 | 00 00 00 00 00 00 00 00 00 | | |

For part-year residents who also had Arizona source income during the part of the year while an Arizona nonresident.

Completing Schedule A(PYN) Itemized Deductions

Before you complete Arizona Form 140PY, Schedule A(PYN), you must complete a federal Form 1040, Schedule A.

You may itemize your deductions on your Arizona return even if you do not itemize deductions on your federal return. For the most part, you can deduct those items that are allowable itemized deductions under the Internal Revenue Code (IRC).

A part-year resident who also has Arizona source income during the part of the year while an Arizona nonresident can deduct all of the following.

- 1. Those expenses incurred and paid during the part of the year while an Arizona resident.
- 2. Arizona source itemized deductions incurred and paid during the part of the year while a nonresident.
- 3. A portion of all other itemized deductions paid during the part of the year while a nonresident.

For more information, see Arizona Individual Income Tax Ruling ITR 94-10 at www.azdor.gov.

In some cases, the itemized deductions allowed on your Arizona return are not the same as those allowable under the IRC. The itemized deductions allowed on your Arizona return can differ if any of the following apply.

- 1. You are deducting medical and dental expenses.
- 2. You are claiming a federal credit (from federal Form 8396) for interest paid on mortgage credit certificates.
- 3. You are deducting gambling losses while claiming a subtraction for Arizona lottery winnings.
- 4. You are claiming a credit for any amount allowed as a charitable contribution.

PART I

Line 1 - Medical and Dental Expenses

Enter the amount of medical and dental expenses incurred and paid while an Arizona resident. Also enter the amount of such expenses from Arizona sources that you incurred and paid during the part of the year that you were a nonresident.

The medical and dental expenses that you can deduct on your Arizona return are the same expenses that you can deduct on your federal return.

Be sure you reduce these expenses by any payments received from insurance or other sources. Do not include insurance premiums you paid through an employer-sponsored health insurance plan (cafeteria plan) unless your employer included the premiums in Box 1 of your Form(s) W-2. Also do not include any other medical and dental expenses paid by the plan unless your employer included the amount paid in Box 1 of your Form(s) W-2. If self-employed, do not include any amount paid for health insurance that you deducted in computing your federal adjusted gross income.

Do not include any medical and dental expenses paid from your individual medical savings account.

Line 2 - Taxes

Enter the amount of taxes allowable on federal Form 1040, Schedule A, that you incurred and paid while an Arizona resident. Also enter the amount of such taxes from Arizona sources that you incurred and paid during the part of the year while a nonresident.

Do not include any state taxes paid to other states for prior years if you were not an Arizona resident for that prior year.

Line 3 - Interest Expense

Enter the amount of interest expense allowable on federal Form 1040, Schedule A, that you incurred and paid while an Arizona resident. Also enter the amount of such interest from Arizona sources that you incurred and paid during the part of the year while a nonresident.

If you received a federal credit for interest paid on mortgage credit certificates (from federal Form 8396), you may deduct some of the mortgage interest you paid for 2012 that you could not deduct for federal purposes. Include that portion of such interest that you incurred and paid during the part of the year while an Arizona resident.

Do not enter any interest expense that you incurred to purchase or carry U.S. obligations, the income from which is exempt from Arizona income tax.

Line 4 - Gifts to Charity

Enter the amount of gifts to charity allowable on federal Form 1040, Schedule A, that you incurred and paid while an Arizona resident. Also enter the amount of such gifts from Arizona sources that you incurred and paid during the part of the year while a nonresident.

If you claimed a credit for any charitable contribution, do not include any contribution for which you claimed a tax credit.

| For Example: | | | | | | | |
|--|---|--|--|--|--|--|--|
| If you claimed a credit on Arizona Form: | For contributions made to a: | | | | | | |
| 321 | Contributions to Qualifying Charitable Organizations | You can not take a deduction on the | | | | | |
| 322 | Contributions Made or Fees paid to Public Schools | Arizona Form 140PY, Schedule A (PYN) for the amount of that | | | | | |
| 323 | Contributions to School Tuition Organizations | contribution. | | | | | |
| 331 | School Site Donation | | | | | | |
| 340 | Donation to Military Family Relief Fund | | | | | | |
| 348 | Contributions to Certified School Tuition Organizations | | | | | | |

If you claimed a private school tuition credit on your 2011 return for a contribution that you made during 2012 (see Arizona Form 323), you must exclude this deduction on your 2012 Arizona return, even though you claimed the credit on your 2011 Arizona return.

If you are claiming a credit on your 2012 return for a contribution made during 2013 (see Arizona Forms 323 and 348), you must exclude this deduction on your 2013 return, even though you are claiming the credit on your 2012 return.

Line 5 - Casualty and Theft Losses

Enter the casualty loss(es) allowable on federal Form 1040, Schedule A, **after** applying the 10% federal adjusted gross income limitation and the \$100 per loss floor.

Line 6 -

Enter the casualty loss(es) allowable on federal Form 4684 **before** applying the 10% federal adjusted gross income limitation and the \$100 per loss floor.

Line 7 -

Enter the amount of casualty loss shown on line 6 that you incurred and paid while an Arizona resident. Also enter the amount of casualty loss shown on line 6 from Arizona sources that you incurred during the part of the year while a nonresident.

Lines 8 and 9 -

Complete lines 8 and 9 as instructed on the form.

Line 10 - Job Expenses and Other Miscellaneous Expenses

Enter the amount of miscellaneous expenses subject to the 2% federal adjusted gross income limitation allowable on federal Form 1040, Schedule A, before applying the limitation.

Lines 11 through 14 -

Complete lines 11 through 14 as instructed on Form 140PY, Schedule A(PYN).

Do not include on line 11 any amount that is allocable to income excluded from your Arizona taxable income. Such amounts would include employee business expenses attributable to income excluded from your Arizona taxable income.

Line 15 -

Enter the amount of other allowable miscellaneous expenses not subject to the 2% federal adjusted gross income limitation that you incurred and paid while an Arizona resident.

Also enter the amount of other allowable miscellaneous expenses not subject to the 2% federal adjusted gross income limitation from Arizona sources that you incurred and paid during the part of the year while a nonresident.

Lines 16 through 20 -

Skip lines 16 through 20 if not deducting gambling losses.

Line 16 -

Enter the amount of wagering losses included on line 15, Form 140PY Schedule A(PYN).

Line 17 -

Enter the total gambling winnings included in your Arizona gross income.

Line 18 -

Enter the Arizona lottery subtraction from Form 140PY, page 2, line D32.

Line 19 -

Maximum allowable gambling loss deduction. Subtract the amount on line 18 from the amount on line 17.

Line 20 -

If the amount on line 19 is less than the amount on line 16, subtract line 19 from line 16. Otherwise, enter zero (0).

Line 21 -

If you completed lines 16 through 20, subtract line 20 from line 15. If you skipped lines 16 through 20, enter the amount from line 15 here.

Line 22 -

Add lines 14 and 21.

Line 23 -

Add lines 1, 2, 3, 4, 9 and 22. Enter the total here.

PART II

Line 24 -

Enter the **total** of your medical and dental expenses after you reduce these expenses by any payments received from insurance or other sources. Do not reduce the amount on line 24 by amounts paid from an MSA.

Do not include insurance premiums you paid through an employer-sponsored health insurance plan (cafeteria plan) unless your employer included the premiums in Box 1 of your Form(s) W-2.

Also, do not include any other medical and dental expenses paid by the plan unless your employer included the amount paid in Box 1 of your Form(s) W-2. If self-employed, do not include any amount paid for health insurance that you deducted in computing your federal adjusted gross income.

The medical and dental expenses for Arizona purposes are the same as for federal purposes.

Line 25 -

Enter any amount of medical and dental expenses included on line 24 that were paid from your MSA.

Lines 26 through 35 -

Complete lines 26 through 35 as instructed on Form 140PY, Schedule A(PYN).

Line 36 -

You cannot claim both a deduction and a credit for the same charitable contributions.

Enter the amount of charitable contributions for which you are taking a credit.

| For Example: | | | | | | |
|--|--|---|--|--|--|--|
| If you claimed a credit on Arizona Form: | For contributions made to a: | You must make an | | | | |
| 321 | Contributions to Qualifying Charitable Organizations | entry here if you deducted the amount contributed as an itemized | | | | |
| 322 | Contributions Made or Fees paid to Public Schools | deduction on federal Form 1040, Schedule A. | | | | |
| 323 | Contributions to School Tuition Organizations | | | | | |
| 331 | School Site Donation | | | | | |
| 340 | Donation to Military Family Relief Fund | | | | | |
| 348 | Contributions to Certified School Tuition Oganizations | | | | | |

If you claimed a private school tuition credit on your 2011 return for a contribution that you made during 2012 (see Arizona Form 323), you must make this adjustment on your 2012 return, even though you claimed the credit on your 2011 return.

If you are claiming a credit on your 2012 return for contributions made during 2013 (see Arizona Forms 323 and 348), you must make this adjustment on your 2013 return, even though you are claiming the credit on your 2012 return.

2

Lines 37 through 45 -

Complete lines 37 through 45 as instructed on Form 140PY, Schedule A(PYN).

Line 46 -

Complete the following worksheet to determine what percentage to enter on line 46.

| Worksheet | | | | | | |
|-----------|---------------------------------|--------|--|--|--|--|
| 1. | Arizona source income | Amount | | | | |
| | a | a | | | | |
| | b | b | | | | |
| | c | c | | | | |
| | d | d | | | | |
| 2. | Add the amounts in lines 1a | | | | | |
| | through line 1d. | 2. | | | | |
| 3. | Enter the amount from Form | | | | | |
| | 140PY, page 2, line B18. | 3. | | | | |
| 4. | Divide the amount on line 2 by | | | | | |
| | the amount on line 3. Enter the | | | | | |
| | percent here and on Form 140PY, | | | | | |
| | Schedule A (PYN), Line 46. | 4. % | | | | |

Lines 47 and 48 -

Complete lines 47 and 48 as instructed on Form 140PY, Schedule A(PYN).

THIS PAGE INTENTIONALLY LEFT BLANK

Nonresident Personal Income Tax Return



| | Check box 82F if filing under extension | | | | |
|--|---|---|-------------------------|-----------------|-------------|
| Your F | irst Name and Middle Initial | .ast Name | Enter | r Social Secu | rity No. |
| Spous | e's First Name and Middle Initial (if box 4 or 6 checked) | Last Name your Sp SSN(s). | | ouse's Social S | Security No |
| Curre | t Home Address - number and street, rural route Apt. No. | Daytime Phone (<i>with area code</i>) | Home Phone (| with area cod | le) |
| | own or Post Office State Zip Code | | | | |
| 3 | | | | | |
| <u></u> | 4 Married filing joint return | REVI | NUE USE ONLY. DO | NOT MARK IN 1 | THIS AREA |
| FILING STATUS | NAME OF QUALIFYING CHILD OR DEL | PENDENT | | | |
| EMPTIONS FILING STATUS | | | | | |
| | 6 Married filing separate return. Enter spouse's name and So | ocial Security No. above. | | | |
| | 7 Single | | | | |
| EXEMPTIONS | • Enter the number claimed. Do not put a check mark. | 88 | | | |
| | Age 65 or over (you and/or spouse) | | | | |
| EME | Blind (you and/or spouse) | | | | |
| <u>j 🗄 1</u> | Dependents. From page 2, line A2 – Do not include sel | | | 80 | |
| | 3 Residency Status (check one): 11 Nonresident 12 N | | | - | |
| | Federal adjusted gross income (from your federal return) | | 00 | D | |
| 14 15 | Arizona income (from page 2, line B16) | | | 15 | C |
| | Additions to income (from page 2, line C21) | | | 16 | |
| 16 17 | Subtractions from income (from page 2, line D32) | | | 17 | 0 |
| 18 | Arizona adjusted gross income: Add lines 15 and 16 then subtract | <i>t</i> line 17 | | 18 | 0 |
| | Deductions: Check box and enter amount. See instructions, page | ge 13 19 I 🗌 ITEMIZED | | 19 | 0 |
| 20 | Personal exemptions. See page 13 of the instructions | | | 20 | C |
| 20 21 21 | Arizona taxable income: Subtract lines 19 and 20 from line 18 | | | 21 | C |
| 22 | Compute the tax using Tax Table X or Y | | | 22 | C |
| 22 | Tax from recapture of credits from Arizona Form 301, Part II, line | 35 | | 23 | C |
| 24 | Subtotal of tax: Add lines 22 and 23 | | | 24 | C |
| 25 | Credits from Arizona Form 301, Part II, line 68, or Forms 321, 322 | 2 and 323 if Form 301 is not requir | ed | 25 | C |
| 26 | Credit type: Enter form number of each credit claimed | | | | |
| 26 27 | Clean Elections Fund Tax Credit for donations made prior to Augu | ust 2, 2012 (from worksheet on page | 16 of the instructions) | 27 | C |
| 28 | Balance of tax: Subtract lines 25 and 27 from line 24. If the sum of line | es 25 and 27 is more than line 24, ente | zero | 28 | C |
| 29 | Arizona income tax withheld during 2012 | | | 29 | C |
| | Arizona estimated tax payments for 2012 | | | 30 | C |
| 30 31 32 33 34 35 36 | 2012 Arizona extension payment (Form 204) | | | 31 | C |
| 32 | Other refundable credits: Check the box(es) and enter the amount | <i>nt</i> 321 □Form 308 | -I 322 Form 342 | 32 | C |
| 33 | Total payments/refundable credits: Add lines 29 through 32 | | | 33 | C |
| 34 | TAX DUE: If line 28 is larger than line 33, subtract line 33 from line 28, a | and enter amount of tax due. Skip lines | 35, 36 and 37 | 34 | C |
| 35 | OVERPAYMENT: If line 33 is larger than line 28, subtract line 28 from li | line 33, and enter amount of overpayme | nt | 35 | C |
| 36 | Amount of line 35 to be applied to 2013 estimated tax | | | 36 | C |
| 37 | Balance of overpayment: Subtract line 36 from line 35 | | | 37 | C |
| 38 - | 47 Voluntary Gifts to: | | | | |
| | | ona Wildlife | 00 |) | |
| IAF | | nestic Violence Shelter | 00 |) | |
| | | ional Guard Relief Fund | 00 | | |
| | | cial Olympics | 00 | | |
| - | | tical Gift | 00 | | |
| 48 | Voluntary Political gift (check only one): 481 Americans Elect 482 | | ertarian 485 Republ | can | |
| 49 | Estimated payment penalty and MSA withdrawal penalty | | | 49 | 0 |
| 50 | Check applicable boxes 501 Annualized/Other 502 Farmer or | | | | - |
| 51 | Total of lines 38 through 47 and 49 | | | 51 | 0 |
| | REFUND: Subtract line 51 from line 37. If less than zero, enter amount | | | 52 | 0 |
| | Direct Deposit of Refund: Check box 52A if your deposit will be ultimate | | | | |
| A N | ROUTING NUMBER ACCOUNT NUMBER 98 I | | Checking or | | |
| | | | | | |

ARIZONA FORM

140NR

PART A: Dependents - do not list yourself or spouse

| A1 | List children and other dependents. If more s | d other dependents. If more space is needed, attach a separate sheet. | | | | | | |
|-----------|---|---|--|--|--------------|----------------------|--|--|
| | FIRST AND LAST NAME | SOCIAL SECURITY NO. | | | RELATIONSHIP | IN YOUR HOME IN 2012 | | |
| | | | | | | | | |
| | | | | | | | | |
| | | | | | | | | |
| A2 | 2 Enter total number of persons listed in A1 here and on the front of this form, box 10 | | | | | | | |

A3 a Enter the names of the dependents listed above who do not qualify as your dependent on your federal return:

b Enter dependents listed above who were not claimed on your federal return due to education credits:

PART B: Arizona Percent of Total Income

| B4 | Check box B4 if married and you are the spouse of an active duty military member | | 2012 FEDERAL | - | 2 ARIZONA |
|------------|---|-------------------|---------------------------|-----|----------------|
| | who qualifies for relief under the Military Spouses Residency Relief Act | An | nount from Federal Return | | ce Amount Only |
| B5 | Wages, salaries, tips, etc | B5 | | | 00 |
| B6 | Interest | B6 | 00 | | 00 |
| B7 | Dividends | B7 | 00 | | 00 |
| B 8 | Arizona income tax refunds | B 8 | 00 | | 00 |
| B 9 | Business income or (loss) from federal Schedule C | B9 | 00 | | 00 |
| B10 | Gains or (losses) from federal Schedule D | B10 | 00 | | 00 |
| B11 | Rents, royalties, partnerships, estates, trusts, small business corporations from federal Schedule E. | B11 | 00 | | 00 |
| B12 | Other income reported on your federal return | B12 | 00 | | 00 |
| B13 | Total income: Add lines B5 through B12 | B13 | 00 | | 00 |
| B14 | Other federal adjustments. Attach your own schedule | B14 | 00 | | 00 |
| B15 | Federal adjusted gross income. Subtract line B14 from line B13 in the FEDERAL column | B15 | 00 | | |
| B16 | Arizona income: Subtract line B14 from line B13 in the ARIZONA column. Enter here and on the front | s form on line 15 | B16 | 00 | |
| B17 | Arizona percentage: Divide line B16 by line B15, and enter the result (not over 100%) | | B17 | % | |
| PAF | RT C: Additions to Income | | | | |
| C18 | I.R.C. §179 expense in excess of allowable amount. Also see the instructions for line D30 | | C18 | 00 | |
| C19 | | | C19 | 00 | |
| C20 | Other additions to income. See instructions and attach your own schedule | | C20 | 00 | |
| C21 | Total: Add lines C18 through C20. Enter here and on the front of this form on line 16 | | C21 | 00 | |
| | RT D: Subtractions From Income | | | _ | |
| D22 | Exemption: Age 65 or over. Multiply the number in box 8, page 1, by \$2,100 | D22 | 00 | | |
| D23 | Exemption: Blind. Multiply the number in box 9, page 1, by \$1,500 | | 00 | | |
| D24 | Exemption: Dependents. <i>Multiply</i> the number in box 10, page 1, by \$2,300 | | 00 | | |
| D25 | Total exemptions: Add lines D22 through D24 | 00 | | | |
| D26 | Multiply line D25 by the percentage on line B17, and enter the result | | | D26 | 00 |
| D27 | Interest on U.S. obligations such as U.S. savings bonds and treasury bills included in the AF | | D27 | 00 | |
| D28 | Arizona state lottery winnings included on line B12 in the ARIZONA column (up to \$5,000 or | | D28 | 00 | |
| D29 | Agricultural crops contributed to Arizona charitable organizations | | D29 | 00 | |
| D30 | Adjustment for I.R.C. §179 expense not allowed | | D30 | 00 | |
| | Other subtractions from income. See instructions and attach your own schedule | | D31 | 00 | |
| | Total: Add lines D26 through D31. Enter here and on the front of this form on line 17 | | D32 | 00 | |

Part E: Last Name(s) Used in Prior Years - if different from name(s) used in current year

E33

| ERE | _ | | | • | | at to the best of my knowledge and belief, they are formation of which preparer has any knowledge. | | |
|----------|-----|--------------------------|---------------------|------|----------------------|--|--|--|
| GN H | → | YOUR SIGNATURE | | | DATE | OCCUPATION | | |
| E SI | • | SPOUSE'S SIGNATURE | | | DATE | SPOUSE'S OCCUPATION | | |
| -EAS | | PAID PREPARER'S SIGNATUR | RE | DATE | FIRM'S NAME (PREPA | RER'S IF SELF-EMPLOYED) | | |
| L | are | PAID PREPARER'S TIN P | AID PREPARER'S ADDR | | PO Box 52016 Phoenix | AZ 85072-2016 | | |

If you are expecting a refund or owe no tax, or owe tax but are not sending a payment, mail to Arizona Department of Revenue, PO Box 52138, Phoenix, AZ, 85072-2138.

2012 Nonresident Personal Income Tax Return

<u>Arizona Form</u> 140NR

e-file Leave the Paper Behind - e-file!

- Quick Refunds
- Accurate
- Proof of Acceptance
- Free **

No more paper, math errors, or mailing delays!

Refunds in as little as 7 to 10 days with direct deposit option. *e-file* today, pay by April 15, 2013, to avoid penalties and interest.

e-file through an Authorized IRS/DOR *e-file* provider or by using your personal computer and the Internet. Visit our web site at www.azdor.gov for a listing of approved *e-file* providers and on-line filing sources.

** For free *e-file* requirements, check out our web site at www.azdor.gov.

Are You Subject to Tax in Arizona?

You are subject to Arizona income tax on all income derived from Arizona sources. If you are in this state for a temporary or transitory purpose or did not live in Arizona but received income from sources within Arizona during 2012, you are subject to Arizona tax. Income from Arizona sources includes wages, rental income, business income, the sale of Arizona real estate, interest and dividends having a taxable or business situs in this state, or any other income from an Arizona source.

Do You Have to File?

| Arizona Filing Requirements These rules apply to all Arizona taxpayers. | | | |
|--|---|--|--|
| - | | axpayers. | |
| You must file if you are: | and your Arizona adjusted gross income is at least: | or your gross income is at least: | |
| Single | \$ 5,500 | \$15,000 | |
| Married filing joint | \$11,000 | \$15,000 | |
| • Married filing separate | \$ 5,500 | \$15,000 | |
| Head of household | \$ 5,500 | \$15,000 | |
| If you are a nonresident, you must report income derived from Arizona sources. | | | |
| To see if you have to file, figure your gross income the same as you would figure your gross income for federal income tax purposes. Then you should exclude income Arizona law does not tax. | | | |
| You can find your Arizona adjusted gross income on line | | | |

You can find your Arizona adjusted gross income on line 18 of Arizona Form 140NR.

NOTE: Even if you do not have to file, you must still file a return to get a refund of any Arizona income tax withheld.

Do You Have to File if You Are an American Indian?

You must file if you meet the Arizona filing requirements unless **all** the following apply to you.

• You are an enrolled member of an Indian tribe.

- You live on the reservation established for that tribe.
- You earned **all** of your income on that reservation.

The department has issued a ruling on the Arizona tax treatment of American Indians. This ruling is ITR 96-4. To see this ruling, visit our web site at www.azdor.gov and click on Legal Research and then click on Rulings.

Do You Have to File if You Are The Spouse of an American Indian and You Are Not an Enrolled Indian?

You must file if you meet the Arizona filing requirements. The department has issued a ruling on the tax treatment of spouses of American Indians. This ruling is ITR 96-4. To see this ruling, visit our web site at www.azdor.gov and click on Legal Research and then click on Rulings.

Do You Have to File if You Are in the Military?

You must file if you meet the Arizona filing requirements unless **all** the following apply to you.

- You are an active duty member of the United States armed forces.
- Your only income for the taxable year is pay received for active duty military service.
- There was no Arizona tax withheld from your active duty military pay.

If Arizona tax was withheld from your active duty military pay, you must file an Arizona income tax return to claim any refund you may be due from that withholding.

You must also file an Arizona income tax return if you have any other income besides pay received for active duty military service.

If you are an Arizona resident and you have to file an Arizona return, you should file using Form 140. If you were an Arizona resident when you entered the service, you remain an Arizona resident, no matter where stationed, until you establish a new domicile. As an Arizona resident, you must report all of your income to Arizona, no matter where stationed. You must include your military pay, but using Form 140, you may subtract all pay received for active duty military service; to the extent it is included in your federal adjusted gross income.

If you are not an Arizona resident, but stationed in Arizona, the following applies to you.

- You are not subject to Arizona income tax on your military pay.
- You must report any other income you earn in Arizona. Use Form 140NR, *Nonresident Personal Income Tax Return*, to report this income.

To find out more, see our brochure, Pub 704, *Taxpayers in the Military*, at www.azdor.gov and click on Publications.

If You Included Your Child's Unearned Income on Your Federal Return, Does Your Child Have to File an Arizona Return?

No. In this case, the child should not file an Arizona return. The parent must include that same income in his or her Arizona taxable income.

Residency Status

If you are not sure if you are an Arizona resident for state income tax purposes, we may be able to help.

The department has issued a procedure on determining residency status. This procedure is ITP 92-1. To see this procedure, visit our web site at www.azdor.gov and click on Legal Research and then click on Procedures.

Residents

You are a resident of Arizona if your domicile is in Arizona. Domicile is the place where you have your permanent home. It is where you intend to return if you are living or working temporarily in another state or country. If you leave Arizona for a temporary period, you are still an Arizona resident while gone. A resident is subject to tax on all income no matter where the resident earns the income.

If you are a full year resident, you must file Form 140, Form 140A, or Form 140EZ.

Part-Year Residents

If you are a part-year resident, you must file Form 140PY, *Part-Year Resident Personal Income Tax Return*.

You are a part-year resident if you did either of the following during 2012.

- You moved into Arizona with the intent of becoming a resident.
- You moved out of Arizona with the intent of giving up your Arizona residency.

Nonresidents

If you are a nonresident, you must file Form 140NR, Nonresident Personal Income Tax Return.

What if a Taxpayer Died?

If a taxpayer died before filing a return for 2012, the taxpayer's spouse or personal representative may have to file and sign a return for that taxpayer. A personal representative can be an executor, administrator, or anyone who is in charge of the deceased taxpayer's property.

If the deceased taxpayer did not have to file a return but had tax withheld, a return must be filed to get a refund.

The person who files the return should use the form the taxpayer would have used. If the department mailed the taxpayer a booklet, do not use the label. The person who files the return should print the word "deceased" after the decedent's name in the address section of the form. Also, enter the date of death after the decedent's name.

If your spouse died in 2012 and you did not remarry in 2012, or if your spouse died in 2013 before filing a return for 2012, you may file a joint return. If your spouse died in 2012, the joint return should show your spouse's 2012 income before death and your income for all of 2012. If your spouse died in 2013, before filing the 2012 return, the joint return should show all of your income and all of your spouse's income for 2012. Print "Filing as surviving spouse" in the area where you sign the return. If someone else is the personal representative, he or she must also sign the return.

Are any Other Returns Required?

You may also have to file a fiduciary income tax return (Form 141AZ). For details about filing a fiduciary income tax return, call the department at (602) 255-3381.

Claiming a Refund for a Deceased Taxpayer

If you are claiming a refund for a deceased taxpayer, you **must** complete Form 131, *Claim for Refund on Behalf of Deceased Taxpayer*. Attach this form to the **front** of the return.

What Are the Filing Dates and Penalties?

When Should You File?

Your 2012 calendar year tax return is due no later than midnight, April 15, 2013. File your return as soon as you can after January 1, but no later than April 15, 2013.

If you are a fiscal year filer, your return is due on the 15th day of the fourth month following the close of your fiscal year.

What if You Cannot File on Time?

You may request an extension if you know you will not be able to file on time.

NOTE: An extension does not extend the time to pay your income tax. For details, see the instructions for Arizona Form 204.

To get a filing extension, you can either:

- 1. Apply for a state extension (Form 204). To apply for a state extension, file Arizona Form 204 by April 15. See Form 204 for details. You do not have to attach a copy of the extension to your return when you file, but make sure that you check box **82F** on page 1 of the return. If you must make a payment, use Arizona Form 204, or visit www.aztaxes.gov to make an electronic payment.
- 2. You may use your federal extension (federal Form 4868). File your Arizona return by the same due date. You do not have to attach a copy of your federal extension to your return, but make sure that you check box **82F** on page 1 of the return.

When Should You File if You Are a Nonresident Alien?

The due date for your Arizona return is not the same as the due date for your federal return. Your Arizona return is due by April 15 even though your federal return is due on June 15. If you want to file your Arizona return after April 15, you must ask for a filing extension. You must file this request by April 15. Arizona will allow up to a 6-month extension. This will allow you to file your return by October 15, 2013. See Form 204 for extension filing details.

If you have a federal 6-month extension, you can file your Arizona return under that extension. If you file using your federal extension, Arizona will also allow you an extra 6 months. Because we will allow only 6 months, the due date for your Arizona return is not the same as the due date for your federal return. In this case, your Arizona return will be due by October 15 even though your federal return will not be due until December 15. If you file your 2012 Arizona calendar year return after October 15, 2013, your return will be late.

If you are a fiscal year filer, your return is due on the 15th day of the fourth month following the close of your fiscal year.

What if You File or Pay Late?

If you file or pay late, we will charge you interest and penalties on the amount you owe. If the U.S. Post Office postmarks your 2012 calendar year return by April 15, 2013, your return will not be late. You may also use certain private delivery services designated by the IRS to meet the "timely mailing as timely filed" rule.

Late Filing Penalty

If you file late, we will charge you a late filing penalty. This penalty is $4\frac{1}{2}\%$ (.045) of the tax required to be shown on the return for each month or fraction of a month the return is late. This penalty cannot exceed 25% (.25) of the tax found to be remaining due.

Late Payment Penalty

If you pay your tax late, we will charge you a late payment penalty. This penalty is $\frac{1}{2}$ of 1% (.005) of the amount shown as tax for each month or fraction of a month for which the failure continues. We charge this penalty from the original due date of the return until the date you pay the tax. This penalty cannot exceed a total of 10% (.10) of the unpaid tax.

Extension Underpayment Penalty

If you file your return under an extension, you must pay 90% of the tax shown on your return by the return's original due date. If you do not pay this amount, we will charge you a penalty. This penalty is $\frac{1}{2}$ of 1% (.005) of the tax not paid for each 30-day period or fraction of a 30-day period. We charge this penalty from the original due date of the return until the date you pay the tax. This penalty cannot exceed 25% (.25) of the unpaid tax. If we charge you the extension underpayment penalty, we will not charge you the late payment penalty under Arizona Revised Statutes (A.R.S.) § 42-1125(D).

NOTE: If you are subject to two or more of the above penalties, the total cannot exceed 25% of the unpaid tax.

Interest

We charge interest on any tax not paid by the due date. We will charge you interest even if you have an extension. If you have an extension, we will charge you interest from the original due date until the date you pay the tax. The Arizona interest rate is the same as the federal rate.

When Should You Amend a Return?

If you need to make changes to your return once you have filed, you should file Form 140X, *Individual Amended Income Tax Return*. You should file your amended return after your original return has processed. **Do not** file a new return for the year you are correcting. Generally, you have four years to amend a return to claim a refund.

If you amend your federal return for any year, you must also file an Arizona Form 140X for that year. You must file Form 140X within 90 days of the final determination of the IRS.

If the IRS makes a change to your federal taxable income for any year, you must report that change to Arizona. You may use one of the following two options to report this change.

Option 1

You may file a Form 140X for that year. If you choose this option, you must amend your Arizona return within 90 days of the final determination of the IRS. Attach a complete copy of the federal notice to your Form 140X.

Option 2

You may file a copy of the final federal notice with the department within 90 days of the final determination of the IRS. If you choose this option, you must include a statement in which you must:

- 1. Request that the department recompute your tax; and
- 2. Indicate if you agree or disagree with the federal notice.

If you do not agree with the federal notice, you must also include any documents that show why you do not agree.

If you choose option 2, mail the federal notice and any other documents to:

Arizona Department of Revenue Attention: Individual Income Audit 1600 W. Monroe Phoenix, AZ 85007-2650

Do You Need to Make Estimated Payments in 2013?

You must make Arizona estimated income tax payments during 2013 if:

| Your filing status | AND | AND |
|----------------------------|---|---|
| is: | Your Arizona gross income for 2012 was greater than: | Your Arizona gross income for 2013 exceeds: |
| Married Filing Joint | \$150,000 | \$150,000 |
| Single | \$75,000 | \$75,000 |
| Head of Household | \$75,000 | \$75,000 |
| Married Filing Separate | \$75,000 | \$75,000 |

If you met the income threshold for 2012, you must make estimated payments during 2013 unless you are sure you will not meet the threshold for 2013.

As a nonresident, your Arizona gross income is that part of your federal adjusted gross income derived from Arizona sources. Your Arizona gross income is on line 15 of the 2012 Arizona Form 140NR.

See the worksheet for Form 140ES to figure how much your payments should be.

What if You Make Your Estimated Payments Late?

We will charge you a penalty if you fail to make any required payments. We will charge you a penalty if you make any of your required payments late.

For details, see Arizona Form 221.

Can You Make Estimated Payments Even if You Do Not Have to?

If you do not have to make Arizona estimated income tax payments, you may still choose to make them. For details, see Arizona Form 140ES.

Line-by-Line Instructions

Tips for Preparing Your Return:

- Make sure that you write your SSN on your return.
- Complete your return using black ink.
- You **must** round dollar amounts to the nearest whole dollar. If 50 cents or more, round up to the next dollar. If less than 50 cents, round down. Do not enter cents.
- When asked to provide your own schedule, attach a separate sheet with your name and SSN at the top. Attach your own schedules to your return. Attach these schedules behind

page 2 of your return and behind your Schedules A, if itemizing.

- You must complete your federal return before you can start your Arizona return.
- Make sure you include your home telephone number. If your daytime number is not the same as your home number, make sure you include a daytime number.
- If filing a fiscal year return, fill in the period covered in the space provided at the top of the form.

Entering Your Name, Address, and SSN

Lines 1, 2, and 3 -

NOTE: *Make sure that you write your SSN on the appropriate line.*

If your booklet has a peel-off label, use that label if all the information is correct. **If any of the information on the label is incorrect, do not use the label.** Attach the label after you finish your return. If you do not have a peel-off label, print or type your name, address, and SSN in the space provided.

If you are filing a joint return, enter your SSNs in the same order as your names. *If your name appears first on the return, make sure your SSN is the first number listed.*

If you are married filing separately, enter your name and SSN on the first line 1. Then enter your spouse's name and SSN on the second line 1.

If you are a nonresident of the United States or a resident alien who does not have an SSN, use the individual taxpayer identification number (ITIN) the IRS issued to you.

For a deceased taxpayer, see page 2 of these instructions.

Use your current home address. The department will send your refund or correspond with you at that address.

NOTE: Make sure your SSN is correct. If you are filing a joint return, also make sure you list your SSNs in the same order every year.

Make sure that you enter your SSN on your return. Make sure that all SSNs are clear and correct. You may be subject to a penalty if you fail to include your SSN. It will take longer to process your return if SSNs are missing, incorrect, or unclear.

ID Numbers for Paid Preparers

If you pay someone else to prepare your return, that person must also include an ID number where requested.

A paid preparer may use any of the following.

- his or her SSN
- the EIN for the business

A paid preparer who fails to include the proper ID numbers may be subject to a penalty.

Determining Your Filing Status

The filing status that you use on your Arizona return may be different from that used on your federal return.

Use this section to determine your filing status. Check the correct box (4 through 7) on the front of Form 140NR.

Line 4 Box - Married Filing Joint Return

If you are married and filing a joint return, check box 4.

You may file a joint return if you were married as of December 31, 2012. It does not matter whether or not you

were living with your spouse. You may file a joint return, even if you and your spouse filed separate federal returns.

You may file a joint return with your deceased spouse if your spouse died during 2012 and you did not remarry in 2012. See page 2 of these instructions for details.

If you are married to an Arizona full year resident, you may file a joint return with your Arizona resident spouse. If filing a joint return with your Arizona resident spouse, you must use Form 140NR. The department has issued a ruling on filing a joint return with your full-year resident spouse. This ruling is ITR 95-2. To see this ruling, visit our web site at www.azdor.gov and click on legal research and then click on rulings.

Line 5 Box - Head of Household

If you are filing as a head of household, check box 5.

You may file as head of household on your Arizona return, only if one of the following applies.

- You qualify to file as head of household on your federal return.
- You qualify to file as a qualifying widow or widower on your federal return.

Line 6 Box - Married Filing Separate Return

If you are filing a separate return, check box 6 and enter your spouse's name and SSN on the second line 1.

If you were married as of December 31, 2012, you may choose to file a separate return. You may file a separate return, even if you and your spouse filed a joint federal return.

Arizona is a community property state. If you file a separate return, you must figure how much income to report using community property laws. If one spouse is a resident and the other spouse is not, special rules apply when filing a separate return. The department has issued a ruling on how to report income in this case. This ruling is ITR 93-20. To see this ruling, visit our web site at www.azdor.gov and click on Legal research and then click on Rulings.

NOTE: In some cases, you may treat community income as separate income. The department has issued a ruling on when you may treat community income as separate income. This ruling is ITR 93-22. To see this ruling, visit our web site at www.azdor.gov and click on Legal Research and then click on Rulings.

Line 7 Box - Single

If you are filing as single, check box 7.

Use this filing status if you were single on December 31, 2012. You are single if any of the following apply to you.

- You have never been married.
- You are legally separated under a decree of divorce or of separate maintenance.
- You were widowed before January 1, 2012, and you did not remarry in 2012, and you do not qualify to file as a qualifying widow or widower with dependent children on your federal return.

Exemptions

Write the number of exemptions you are claiming in boxes 8, 9, and 10. Do not put a checkmark. You may lose the

exemption if you put a checkmark in these boxes. You may lose the dependent exemption if you do not complete Part A on page 2.

Line 8 Box - Age 65 or Over

Enter "1" in box 8 if you or your spouse were 65 or older in 2012. Enter "2" in box 8 if both you and your spouse were 65 or older in 2012.

Line 9 Box - Blind

Enter "1" in box 9 if you or your spouse is totally or partially blind. Enter "2" in box 9 if both you and your spouse are totally or partially blind.

If you or your spouse were partially blind as of December 31, 2012, you must get a statement certified by your eye doctor or registered optometrist that:

- 1. You cannot see better than 20/200 in your better eye with glasses or contact lenses or
- 2. Your field of vision is 20 degrees or less.

If your eye condition is not likely to improve beyond the conditions listed above, you can get a statement certified by your eye doctor or registered optometrist to that effect instead. You must keep the statement for your records.

Line 10 Box - Dependents

You must complete Part A on page 2 of your return before you can total your dependent exemptions.

You may claim only the following as a dependent.

• A person that qualifies as your dependent on your federal return.

NOTE: If you do not claim a dependent exemption for a student on your federal return in order to allow the student to claim a federal education credit on the student's federal return, you may still claim the exemption on your Arizona return. For more information, see Arizona Individual Income Tax Ruling ITR 05-02 at www.azdor.gov.

- A person who is age 65 or over (related to you or not) that does not qualify as your dependent on your federal return, but one of the following applies.
 - 1. In 2012, you paid more than one-fourth of the cost of keeping this person in an Arizona nursing care institution, an Arizona residential care institution, or an Arizona assisted living facility. Your cost must be more than \$800.
 - 2. In 2012, you paid more than \$800 for either Arizona home health care or other medical costs for the person.
 - A stillborn child if the following apply.
 - 1. The stillbirth occurred in Arizona during 2012.
 - 2. You received a certificate of birth resulting in stillbirth from the Arizona Department of Health Services.
 - 3. The child would have otherwise been a member of your household.

Completing Line(s) A1

Enter the following on line(s) A1.

- 1. The dependent's name. If you are claiming an exemption for a stillborn child and the child was not named, enter "stillborn child" in place of a name.
- 2. The dependent's SSN. If you are claiming an exemption for a stillborn child enter the certificate number from the certificate of birth resulting in stillbirth.

- 3. The dependent's relationship to you.
- 4. The number of months the dependent lived in your home during 2012. If you are claiming an exemption for a stillborn child, enter the date of birth resulting in the stillbirth.

You may lose the exemption if you do not furnish this information.

Line A2 - Total Dependents

Enter the total number of persons listed on line(s) A1. Enter the same number on the front of the return in box 10.

Lines A3a and A3b - Persons You Did Not Take as Dependents on Your Federal Return

On line A3a, enter the following.

- 1. The names of any dependents age 65 or over listed on line(s) A1 that you cannot take as a dependent on your federal return.
- 2. The name of any stillborn child listed on line(s) A1, if the stillborn child was named. If the stillborn child was not named, enter "stillborn child" on line A3a. Also, enter the date of birth resulting in the stillbirth.

On line A3b, enter the name of any student listed on line(s) A1, that you did not claim as an exemption on your federal return in order to allow that student to claim a federal education credit on the student's federal return.

Reporting Your Residency Status

Check the appropriate box (11 through 13). Check only one box.

Line 11 Box - Nonresident

Check box 11, if you were not an Arizona resident during 2012, and were not on active military duty in Arizona.

Line 12 Box - Nonresident Active Military

Check box 12, if you were a nonresident on active duty military assignment in Arizona during 2012.

Line 13 Box - Composite Return

Check box 13, if this is a composite return to be filed by one of the following.

- 1. A partnership filing on behalf of its nonresident partners.
- 2. An S corporation filing on behalf of its nonresident shareholders.

For information on filing an Arizona nonresident composite income tax return, see Income Tax Ruling ITR 97-1 at www.azdor.gov.

Determining Arizona Income

Now complete Parts B, C, and D on page 2 of the return.

Use Part B to determine what portion of your total income is taxable by Arizona.

NOTE: If you are unable to determine the proper line to use, please call one of the numbers listed on the back cover.

FEDERAL Column

Enter the actual amounts shown on your 2012 federal income tax return in the FEDERAL column. Complete lines B5 through B15. Line B15 should equal the federal adjusted gross income shown on your 2012 federal return Form 1040, Form 1040A, Form 1040EZ, or Form 1040NR.

ARIZONA Column

Enter that portion of your federal income received from Arizona sources in the ARIZONA column. Such income includes wages earned in Arizona, Arizona rental and business income, and gains on the sale of Arizona property.

NOTE: If you are filing a joint return with your full year resident spouse, you must enter your Arizona source income in the ARIZONA column and your spouse must enter all income from all sources in the ARIZONA column. For details, see Arizona Department of Revenue Income Tax Ruling ITR 95-2 at www.azdor.gov.

The Tax Reform Act of 1986 limits the amount of losses that you may deduct from passive activities. A passive activity is one that involves the conduct of any trade or business in which the taxpayer does not materially participate.

As a nonresident, your Arizona gross income may include some of these losses. You may consider only those passive losses that arose from Arizona sources. Your 2012 Arizona gross income can include only Arizona source losses you used on your 2012 federal return.

Line B4 - Spouse of Active Duty Military Member

Check Box B4 if married and you are the spouse of an active duty military member and you qualify for relief under the Military Spouses Residency Relief Act. For information about who qualifies for relief, see the department's brochure, Pub 705, *Spouses of Active Duty Military Members*.

Lines B5 through B14 -

The following line-by-line instructions apply to the ARIZONA column.

Line B5 - Wages, Salaries, Tips, etc.

Enter all amounts received for services performed in Arizona.

NOTE: Active Duty Military Members Do not include active duty military pay unless the active duty military member is an Arizona resident filing a joint return with his or her Arizona nonresident spouse on Form 140NR. If you are an Arizona resident active duty military member including military pay on line B5 in the "ARIZONA" column, also include that amount in the amount entered as an "Other Subtraction From Income" on Form 140NR, page 2, line D31.

NOTE: Spouses of Active Duty Military Members *If you* are the spouse of an active duty military and you qualify for relief under the Military Spouses Residency Relief Act, do not enter any wages, salaries or tips you earned during the taxable year for services performed in Arizona.

Line B6 - Interest

If you have an Arizona business, enter only interest (including U.S. Government interest) you earned on accounts pledged as collateral. Also, enter your distributive share of interest from a partnership doing business in Arizona or an S corporation doing business in Arizona. Do not include any other interest income, even if it was earned in Arizona banks.

Line B7 - Dividends

If you have an Arizona business, enter only those dividends earned on stocks pledged as collateral, including dividends from small business corporations. Also, enter your distributive share of dividend income from a partnership doing business in Arizona or an S corporation doing business in Arizona. Do **not** include any other dividend income.

Line B8 - Arizona Income Tax Refunds

Enter the amount of Arizona income tax refunds received in 2012 that you included in your federal adjusted gross income.

Line B9 - Business Income or (Loss)

Enter income or (loss) from Arizona businesses.

Line B10 - Gains or (Losses)

Enter gains or (losses) on sales of Arizona property.

Line B11 - Rents, etc.

Enter rent or royalty income earned on Arizona properties. Enter income from Form 141AZ, Schedule K-1(NR), line 2, from estates or trusts. Also enter income or (loss) from Schedule(s) K-1(NR) from Arizona partnerships (Form 165), or small business corporations (Form 120S).

Line B12 - Other Income Reported on Your Federal Return

Enter other income from sources within Arizona. Do not include pension income or social security taxed by the federal government.

Net Operating Losses

Arizona does not have specific provisions for calculating the net operating loss of an individual. Generally, the amount of Arizona source net operating loss deduction included in your federal adjusted gross income is the amount allowable for Arizona purposes. However, there are instances when the amount allowable for Arizona purposes may be different.

As an Arizona nonresident, you may have had a loss from prior year Arizona business operations. However, the loss cannot offset this year's income unless the loss is a net operating loss for federal purposes. You can include the loss deduction in your Arizona gross income only to the extent included in your federal adjusted gross income. You cannot deduct any amount of that net operating loss that has been absorbed by non-Arizona income in any intervening years. Additionally, you cannot include any amount of that net operating loss that has already been deducted for Arizona purposes.

Enter the amount of net operating loss deduction included in your federal adjusted gross income that was derived from Arizona sources. Do not include any amount of the loss that has already been deducted for Arizona purposes.

For information on deducting a net operating loss carryback in cases where you did not make an election under Internal Revenue Code (IRC) § 172(b)(1)(H), see Arizona Department of Revenue Income Tax Procedure ITP 99-1. To see this procedure, visit our web site at www.azdor.gov and click on Legal Research and then click on Procedures.

If you made an election under IRC § 172(b)(1)(H), see the instructions for line D31, under "Other Subtractions From Income."

Line B13 - Total Income

Add lines B5 through B12 and enter the total.

Line B14 - Other Federal Adjustments

Include on line B14 any other federal adjustments included in your federal adjusted gross income that are attributable to the Arizona source income reported on your 2012 Arizona nonresident return.

Line B16 - Arizona Income

Complete line B16 as instructed on the form.

Line B17 - Arizona Percentage

Divide line B16 by line B15 and enter the result. (Do not enter more than 100 percent.) This is the Arizona percentage of your total income.

| Example: | | | |
|---|--|----------------------|--|
| Arizona Gross Income from line B16 | Federal Adjusted Gross Income from line B15 | Arizona percentage | |
| \$ 7,500 | \$ 30,000 | \$7,500/30,000 = 25% | |

Determining Additions to Income

Line C18 - IRC § 179 Expense in Excess of Allowable Amount

Enter the amount of IRC § 179 expense included in your Arizona gross income that exceeds \$25,000. If you make an entry here, also see the instructions for line D30, "Adjustment for IRC § 179 Expenses Not Allowed."

Line C19 - Total Depreciation Included in Arizona Gross Income

Enter the amount of depreciation deducted on the federal return that is included in Arizona gross income. If you make an entry here, also see the instructions for line D31, "Other Subtractions from Income."

Line C20 - Other Additions to Income

Use line C20 if any of the special circumstances below apply. Attach your own schedule to the back of your return, explaining any amounts entered on line C20.

A. Fiduciary Adjustment

A fiduciary uses Form 141AZ, Schedule K-1(NR), to report to you your share of the fiduciary adjustment from the trust or estate. Line 5 of Form 141AZ, Schedule K-1(NR), shows your share of the fiduciary adjustment from the estate or trust.

Depending on your situation, you may either add (line C20) or subtract (line D31) this amount.

If the amount reported on line 5 of your Arizona Form 141AZ, Schedule K-1(NR), is a positive number, enter that amount as an addition on line C20.

If the amount on line 5 of your Arizona Form 141AZ, Schedule K-1(NR), is a negative number, enter that amount as a subtraction from income on line D31.

B. Agricultural Water Conservation System Credit

If you take this credit (Form 312), you cannot deduct any expenses for which you claim the credit. If you take this credit, enter the amount of such expenses that you deducted on your federal return.

C. Items Previously Deducted for Arizona Purposes

Arizona statutes prohibit a taxpayer from deducting items more than once. However, under the operation of former Arizona law (1989 and prior), you could deduct certain items in greater amounts for Arizona purposes than federal purposes. Investment interest and passive activity losses were such items. In some cases, you could have deducted such amounts in their entirety on the Arizona return. For federal purposes, the deduction for these items was limited, with the unused portions being carried forward and deducted in future years. Your Arizona return may include these previously deducted items because of the difference between the federal and former Arizona treatment. If your Arizona taxable income includes items previously deducted for Arizona purposes, you must add such amounts to your Arizona gross income.

D. Claim of Right Adjustment for Amounts Repaid in 2012

You must make an entry here if **all** of the following apply.

- 1. During 2012, you were required to repay amounts held under a claim of right.
- 2. The amount required to be repaid was subject to Arizona income tax in the year included in income.
- 3. The amount required to be repaid during 2012 was more than \$3,000.
- 4. You took a deduction for the amount repaid on your 2012 federal income tax return.
- 5. The deduction taken on your federal income tax return is reflected in your Arizona taxable income.

If the above apply, enter the amount deducted on your federal income tax return which is reflected in your Arizona taxable income.

For more information on the Arizona claim of right provisions, see Arizona Department of Revenue Individual Income Tax Procedure ITP 95-1 at www.azdor.gov.

E. Claim of Right Adjustment for Amounts Repaid in Prior Taxable Years

You must make an entry here if **all** of the following apply.

- 1. During a year prior to 2012, you were required to repay income held under a claim of right.
- 2. You computed your tax for that prior year under Arizona's claim of right provisions.
- 3. A net operating loss or capital loss was established due to the repayment made in the prior year.
- 4. You are entitled to take that net operating loss or capital loss carryover into account when computing your 2012 Arizona taxable income.
- 5. The amount of the loss carryover included in your Arizona gross income is more than the amount allowed to be taken into account for Arizona purposes.

Enter the amount by which the loss carryover included in your Arizona gross income is more than the amount allowed for the taxable year under Arizona law.

F. Addition to S Corporation Income Due to Credits Claimed

Shareholders of an S corporation who claim a credit passed through from an S corporation must make an addition to income for the amount of expenses disallowed by reason of claiming the credit.

An S corporation that passes the following credits through to its shareholders must notify each shareholder of his or her pro rata share of the adjustment. You must enter an amount on this line when claiming any of the following credits.

- Environmental technology facility credit (Form 305)
- Agricultural water conservation system credit (Form 312)
- Pollution control credit (Form 315)

- Credit for solar hot water heater plumbing stub outs and electric vehicle recharge outlets (Form 319)
- Credit for employment of TANF recipients (320)
- Agricultural pollution control equipment credit (Form 325)
- Motion picture credits (Form 334)

G. Solar Hot Water Heater Plumbing Stub Outs and Electric Vehicle Recharge Outlet Expenses

If you take a credit for installing solar hot water heater plumbing stub outs or electric vehicle recharge outlets in a dwelling you constructed (Form 319), you cannot deduct any expenses for which you claim the credit. If you take this credit, enter the amount of such expenses that you deducted on your federal return.

H. Wage Expense for Employers of TANF Recipients

If you take a credit for employing TANF recipients (Form 320), you cannot deduct any wage expense for which you claim the credit. If you take this credit, enter the amount of such expenses that you deducted on your federal return.

I. Motion Picture Expenses

If you take a motion picture credit (Form 334), you cannot deduct any expenses related to the production or related to a transferred credit. Enter the amount of any such expenses that were deducted in computing Arizona gross income for which you claimed a credit.

J. Early Withdrawal of Arizona, County, City, or School Retirement System Contributions

If you meet all the following, you must enter an amount here.

- 1. You left your job with the State of Arizona or an Arizona county, city, or school district for reasons other than retirement.
- 2. When you left, you took out the contributions you had made to the retirement system while employed.
- 3. You deducted these contributions on your Arizona income tax returns that you filed in prior years.
- 4. You did not include these contributions in your federal adjusted gross income this year.

If you meet all these tests, you must report as income those contributions previously deducted on your prior year Arizona tax returns.

For more information, see Arizona Department of Revenue Income Tax Ruling ITR 93-7 at www.azdor.gov.

K. Medical Savings Account (MSA) Distributions

For information on Arizona's MSA provisions, see the department's MSA brochure, Pub 542 at www.azdor.gov.

You must add amounts received from an MSA here if any of the following apply.

1 - You Withdrew Funds From Your MSA for Other Than Qualified Expenses

You must make an entry here if all of the following apply.

- 1. You have an MSA that qualifies as an MSA under Arizona law.
- 2. If you are an employee, your high deductible health coverage is provided by your Arizona employer. If you are self-employed, your high deductible health coverage is provided by your Arizona business.
- 3. You withdrew money from your MSA during 2012.

- 4. You did not use the amount withdrawn to pay qualified medical expenses.
- 5. You did not have to include the withdrawal as income on your federal income tax return.

Enter the amount withdrawn.

2 - Deceased Account Holder Where the Named Beneficiary is Not the Decedent's Surviving Spouse

You must make an entry here if all of the following apply:

- 1. The account holder died during the year.
- 2. The account holder's MSA qualified as an MSA under Arizona law.
- 3. If the account holder was an employee, the account holder's high deductible health coverage was provided by his or her Arizona employer. If the account holder was self-employed, the account holder's high deductible health coverage was provided by his or her Arizona business.
- 4. You are the named beneficiary of the decedent's MSA.
- 5. You are not the decedent's surviving spouse.
- 6. You did not have to include the value of the MSA as income on your federal income tax return.

In this case, the MSA ceased to be an MSA. Enter the fair market value of the MSA as of the date of death, less the amount of MSA funds used within one year of the date of death, to pay the decedent's qualified medical expenses.

If the MSA has not paid all of the decedent's medical expenses by the time you file this return, reduce the fair market value by only those expenses the MSA paid.

If the MSA pays additional expenses for the decedent after you file, you may file an amended return to further reduce the fair market value of the MSA.

3 - Decedent's Final Return and no Named MSA Beneficiary

Make an entry here if all of the following apply.

- 1. The account holder died during the year.
- 2. The account holder's MSA qualified as an MSA under Arizona law.
- 3. If the account holder was an employee, the account holder's high deductible health coverage was provided by his or her Arizona employer. If the account holder was self-employed, the account holder's high deductible health coverage was provided by his or her Arizona business.
- 4. There is no named MSA beneficiary.
- 5. This is the decedent's final return.
- 6. The value of the MSA did not have to be included on the decedent's final federal income tax return.

In this case, the MSA ceases to be an MSA. Enter the fair market value of the MSA as of the date of death.

This rule applies in all cases in which there is no named beneficiary, even if the surviving spouse ultimately obtains the right to the MSA assets. **NOTE:** The following are not withdrawals. Do not enter any of the following.

- Amounts from the MSA used to pay qualified medical expenses
- A qualified return of excess contributions
- A qualified rollover
- The fair market value of an MSA received by a surviving spouse who was the deceased account holder's named beneficiary

For more information about the above items, see the department's MSA brochure, Pub 542 at www.azdor.gov.

L. Adjusted Basis in Property for Which You Have Claimed a Credit for Investment in Qualified Small Businesses

If you claim a credit for an investment in a qualified small business (Form 338), you must adjust your basis in the investment by the amount of the credit claimed. You must report this difference in basis on the Arizona return that you file for the taxable year in which you sell or otherwise dispose of the investment. If you sold or otherwise disposed of the investment during the 2012 taxable year, enter the amount by which the adjusted basis computed under the IRC with respect to that property exceeds the adjusted basis of the property computed under A.R.S.§ 43-1074.02.

M. Original Issue Discount (OID) on Reacquisition of Debt Instrument

For federal purposes, when a taxpayer made the special election to defer discharge of indebtedness (DOI) income under IRC § 108(i) (for 2009 or 2010), the taxpayer was not allowed to take a deduction with respect to the portion of any OID that accrued with respect to that DOI income, during the income deferral period. In this case, the taxpayer had to deduct the aggregate amount of the OID deductions disallowed ratably over a 5-year period, beginning with the period in which the income was includible in federal adjusted gross income.

Arizona did not adopt the federal provisions requiring a taxpayer to defer the OID deduction in cases where the taxpayer federally deferred the DOI income. For Arizona purposes, you had to report the Arizona source DOI income from a debt reacquisition in the year in which you reacquired the debt, and you were allowed to subtract any OID related to that DOI income in the year the OID accrued. (See the instructions for line D31, "Other Subtractions From Income.") If your Arizona gross income includes a deduction for any accrued OID that you have already subtracted for Arizona purposes, you must make an addition to Arizona income for the amount of deferred OID deducted on your federal return that you included in your Arizona gross income. Generally, this addition will not apply until taxable year 2014 through 2018. However, if you were required to accelerate reporting of the Arizona source DOI income for federal purposes and were allowed to deduct accrued OID attributable to that income on an Arizona return filed for a year prior to 2014, this addition may apply to an earlier year. On line C20, enter the amount of any previously deferred OID that you deducted in computing your 2012 Arizona gross income, to the extent that the amount was previously subtracted from Arizona gross income.

N. Qualified Health Insurance Plans

If you claimed a credit on AZ Form 347, you may not deduct any expenses for which you claim the credit. If you take this credit, enter the amount of such expenses that you deducted on your federal return.

O. Sole Proprietorship Loss of an Arizona Nonprofit Medical Marijuana Dispensary included in Federal Adjusted Gross Income

If you are registered as an Arizona sole proprietorship with the Arizona Department of Health Services to operate in this state as a nonprofit medical marijuana dispensary, you are required to add the amount of the loss from the dispensary that is included in the computation of your federal adjusted gross income. Include the amount of the loss on line C20.

NOTE: If the Arizona nonprofit medical marijuana dispensary is registered with the Arizona Department of Health Services as anything other than a sole proprietorship, this addition does not apply.

P. Other Adjustments

Other special adjustments may be necessary. You may need to make an addition for depreciation or amortization. You may also need to make an addition if you claimed certain tax credits. Call one of the numbers listed on the back cover if any of the following apply.

- You are a previously certified defense contractor that elected to amortize under A.R.S. § 43-1024.
- You sold or disposed of property that was held for the production of income and your basis was computed under the Arizona Income Tax Act of 1954.
- You claimed the environmental technology facility credit.
- You claimed the pollution control credit.
- You claimed the recycling equipment credit.
- You claimed the agricultural pollution control equipment credit.
- You elected to amortize the basis of a pollution control device or the cost of a childcare facility under Arizona law in effect before 1990. You are still deducting amortization or depreciation for that device or facility on your federal income tax return.

Line C21 - Total Additions

Add lines C18 through C20. Enter the total on line C21 and on the front of your return, line 16.

Determining Subtractions From Income

You may only subtract those items for which statutory authority exists. Without such authority, you cannot take a subtraction. If you have any questions concerning subtractions from income, call one of the numbers listed on the back cover.

NOTE: You may not subtract any amount which is allocable to income excluded from your Arizona income.

Line D22 - Exemption: Age 65 or Over

Multiply the number in box 8 on the front of your return by \$2,100 and enter the result.

Line D23 - Exemption: Blind

Multiply the number in box 9 on the front of your return by \$1,500 and enter the result.

Line D24 - Exemption: Dependents

Multiply the number in box 10 on the front of your return by \$2,300 and enter the result.

Line D25 - Total Exemptions

Add lines D22 through D24 and enter the total.

Line D26 - Prorated Exemptions

Multiply the amount on line D25 by your Arizona percentage from line B17 and enter the result.

NOTE: Active Duty Military Personnel Only: If you were on active duty in Arizona during 2012, but you were a resident of another state, you must prorate these exemptions.

Line D27 - Interest on U.S. Obligations

Enter the amount of interest income from U.S. Government obligations included as income on line B6 in the ARIZONA column. U.S. Government obligations include obligations such as savings bonds and treasury bills. You must reduce this subtraction by any interest or other related expenses incurred to purchase or carry the obligation. Reduce the subtraction only by the amount of such expenses included in your Arizona gross income.

Line D28 - Arizona Lottery Winnings

You may subtract up to \$5,000 of winnings received in 2012 for Arizona lottery prizes. Only subtract those Arizona lottery winnings that you included on line B12 in the ARIZONA column and reported on your federal income tax return.

If you subtract Arizona lottery winnings here, you may have to adjust the amount of gambling losses claimed as an itemized deduction.

Line D29 - Agricultural Crops Given to Arizona Charitable Organizations

Arizona law allows a subtraction for qualified crop gifts made during 2012 to one or more charitable organizations. To take this subtraction, all of the following must apply.

- 1. You must be engaged in the business of farming or processing agricultural crops.
- 2. The crop must be grown in Arizona.
- 3. You made your gift to a charitable organization located in Arizona that is exempt from Arizona income tax.

Beginning with 2012, the subtraction is the greater of the wholesale market price or the most recent sale price for the contributed crop.

The amount of subtraction cannot include any amount deducted pursuant to IRC § 170 with respect to crop contribution that exceeds the cost of producing the contributed crop.

To determine if your crop gift qualifies for this subtraction, see Income Tax Procedure ITP 12-1 at www.azdor.gov.

Line D30 - Adjustment for IRC § 179 Expense not Allowed

Enter 20% (.20) of the amount entered on line C18 for excess IRC § 179 expense. This same amount can be subtracted in each of the following four taxable years also, effectively amortizing the difference in treatment over five years. If you made an addition for IRC § 179 expense on your 2008, 2009, 2010 and/or 2011 return(s), also enter 20% (.20) of the amount added for 2008, 2009, 2010 and/or 2011.

Line D31 - Other Subtractions From Income

Use line D31 if any of the following special circumstances apply. Attach your own schedule to the back of the return, explaining any amounts entered here.

A. Certain Wages of American Indians

Enrolled members of American Indian tribes may subtract wages earned while living and working on their tribe's reservation. You can subtract only those amounts that you included on line B5, ARIZONA column. The federal government must recognize these tribes.

For more information, see Income Tax Ruling ITR 96-4 at www.azdor.gov.

B. Qualified Wood Stove, Wood Fireplace, or Gas Fired Fireplace

Arizona law provides a subtraction for converting an existing fireplace to one of the following.

- a qualified wood stove
- a qualified wood fireplace
- a gas fired fireplace and non-optional equipment directly related to its operation

You may subtract up to \$500 of the costs incurred for converting an existing fireplace on your property located in Arizona. When you figure your subtraction, do not include taxes, interest, or other finance charges.

A qualified wood stove or a qualified wood fireplace is a residential wood heater that was manufactured on or after July 1, 1990, or sold at retail on or after July 1, 1992. The residential wood heater must also meet the U.S. Environmental Protection Agency's July 1990 particulate emissions standards.

A qualified gas fired fireplace is any device that burns natural or liquefied petroleum gas as its fuel through a burner system that is permanently installed in the fireplace. The conversion of an existing wood burning fireplace to noncombustible gas logs that are permanently installed in the fireplace also qualifies as a gas fired fireplace.

C. Claim of Right Adjustment for Amounts Repaid in Prior Taxable Years

You must make an entry here if **all** of the following apply.

- 1. During a year prior to 2012, you were required to repay income held under a claim of right.
- 2. The amount required to be repaid was subject to Arizona income tax in the year included in income.
- 3. You computed your tax for that prior year under Arizona's claim of right provisions.
- 4. A net operating loss or capital loss was established due to the repayment made in the prior year.
- 5. You are entitled to take that net operating loss or capital loss carryover into account when computing your 2012 Arizona taxable income.
- 6. The amount of the loss carryover allowed to be taken into account for Arizona purposes is more than the amount included in your Arizona gross income.

Enter the amount by which the loss carryover allowed for the taxable year under Arizona law is more than the amount included in your Arizona gross income. For more information on the Arizona claim of right provisions, see Individual Income Tax Procedure ITP 95-1 at www.azdor.gov.

D. Deposits Made Into Your MSA

If you have an MSA, you may be able to subtract deposits made into that MSA. Make an entry here if all of the following apply.

1. You have an MSA that qualifies as an MSA under Arizona law, but not federal law.

- 2. If you are an employee, your high deductible health coverage is provided by your Arizona employer. If you are self-employed, your high deductible health coverage is provided by your Arizona business.
- 3. Either you or your employer made deposits into that MSA during the tax year.
- 4. You had to include the deposits in income on your federal income tax return.

You can subtract these deposits only to the extent included in your Arizona gross income. Enter these deposits here.

E. Employer Contributions Made to Employee MSAs

If you are an employer, you may subtract the amount contributed to your employees' MSAs that are established under Arizona law. You can subtract these contributions only to the extent not deductible for federal income tax purposes. You can subtract these contributions only to the extent included in your Arizona gross income. Enter these contributions here.

F. Certain Expenses not Allowed for Federal Purposes

You may subtract some expenses that you cannot deduct on your federal return when you claim certain federal tax credits. These federal tax credits include the following.

- the federal work opportunity credit
- the empowerment zone employment credit
- the credit for employer-paid social security taxes on employee cash tips
- the Indian employment credit

If you claimed any of the above federal tax credits for 2012, enter the portion of wages or salaries attributable to Arizona source income that you paid or incurred during the taxable year that is equal to the amount of those federal tax credits you claimed.

G. Recalculated Arizona Depreciation

Enter the total amount of depreciation attributable to assets used in your Arizona business allowable pursuant to IRC § 167(a) for the taxable year calculated as if you had elected not to claim bonus depreciation for eligible properties for federal purposes.

H. Basis Adjustment for Property Sold or Otherwise Disposed of During the Taxable Year

With respect to property used in an Arizona business that is sold or otherwise disposed of during the taxable year by a taxpayer who has complied with the requirement to add back all depreciation with respect to that property on tax returns for all taxable years beginning from and after December 31, 1999, enter the amount of depreciation that has been allowed pursuant to IRC § 167(a) to the extent that the amount has not already reduced Arizona taxable income in the current or prior years. (Note: The practical effect of this is to allow a subtraction for the difference in basis for any asset for which bonus depreciation has been claimed on the federal return.) You may make this adjustment only for property that was used in your Arizona business.

I. Fiduciary Adjustment

If the amount on Form 141AZ, Schedule K-1(NR), line 5, is a negative number, enter that amount as a subtraction from income on line D31.

J. Net Operating Loss Adjustment

NOTE: This subtraction applies to only those individuals who made an election under the special federal net operating loss rules for 2008 and 2009. Under the special rules for 2008 and 2009, you could have elected to carry the net operating loss back for 3, 4, or 5 years, instead of the normal 2 years. This election would have been allowed under IRC § 172(b)(1)(H) as amended by the American Recovery and Reinvestment Act of 2009 or the Worker, Homeownership, and Business Assistance Act of 2009.

Arizona did not adopt the special federal net operating loss rules for losses incurred during 2008 or 2009. For Arizona purposes, you must deduct an Arizona source net operating loss as if the loss was computed under IRC § 172 in effect prior to the enactment of those special rules. If you made an election to deduct your 2008 or 2009 federal net operating loss under IRC § 172(b)(1)(H), you may have to enter an amount here. Figure how much of the net operating loss carry forward would have been allowed as a deduction on your 2012 federal income tax return, if the election described in IRC § 172(b)(1)(H) had not been made in the year of the loss. Then figure how much of the carry forward computed under that method was derived from Arizona source losses. The amount you may take as a subtraction is the difference between the amount of Arizona source net operating loss carryover allowable as a deduction for federal purposes under the as if calculation and the amount of the Arizona source net operating loss deduction actually taken for federal purposes that you included in your Arizona gross income. On line D31, enter the amount of allowable Arizona source loss carry forward deduction that exceeds the actual amount of Arizona source net operating loss carry forward deduction that was deducted in arriving at Arizona gross income.

NOTE: As an Arizona nonresident, you may have had a loss from prior year Arizona business operations. However, the loss cannot offset this year's income unless the as if calculation results in an Arizona source net operating loss deduction for federal purposes. You can only take this subtraction if the as if federal net operating loss deduction for 2012 includes Arizona source losses that have not been absorbed by non-Arizona income in any intervening years. You cannot subtract any amount of that net operating loss that has been absorbed by non-Arizona income in any intervening years. You also cannot take a subtraction for any amount that has already been deducted for Arizona purposes.

K. Previously Deferred Discharge of Indebtedness (DOI) Income Adjustment

Generally, when a loan is settled for less than the amount owed, DOI income is realized by the debtor and usually must be included in the debtor's gross income. The amount of DOI income is generally equal to the amount of loan forgiveness. DOI income also occurs when a debtor repurchases his or her own debt at a discount (a price lower than the adjusted basis issue price of the debt instrument). In debt repurchase transactions, the amount of DOI income is generally equal to the difference between the adjusted issue price and the price paid for the debt instrument.

For federal purposes, a taxpayer may have made a special election for taxable years 2009 or 2010 to include DOI income in connection with the reacquisition of a business debt instrument, ratably over a 5-year period. A taxpayer that made this election will generally include this income in federal adjusted gross income beginning with the 2014 taxable year. A taxpayer would have made the federal

election under IRC § 108(i) as added by the American Recovery and Reinvestment Act of 2009.

Arizona did not adopt the special federal DOI income deferral provisions for the 2009 or 2010 taxable year. For Arizona purposes, if you made the federal election to defer the inclusion of Arizona source DOI income under IRC § 108(i), you were required to add the amount of that deferred DOI income to Arizona income for the year for which you made the election. If you made the required addition to Arizona income on the Arizona return filed for the year in which you reacquired the debt instrument (2009 or 2010), Arizona will not tax that Arizona source DOI income twice. In the year in which you include that deferred Arizona source DOI income in your federal adjusted gross income, and likewise your Arizona gross income, you may take a subtraction for the amount included for that year. Usually this subtraction will apply to taxable years 2014 through 2018. However, if you had to accelerate the deferral for federal purposes, this subtraction may apply to a taxable year prior to 2014. On line D31, enter the amount of previously deferred Arizona source DOI income that you included in your Arizona gross income for the current taxable year to the extent that the amount was previously added to your Arizona income.

L. Original Issue Discount (OID) on Reacquisition of Debt Instrument

For federal purposes, when a taxpayer made the special election to defer DOI income under IRC § 108(i), the taxpayer was not allowed to take a deduction with respect to the portion of any OID that accrued with respect to that DOI income, during the income deferral period. In this case, the taxpayer must deduct the aggregate amount of the OID deductions disallowed ratably over a 5-year period, beginning with the period in which the income is includible in federal adjusted gross income.

Arizona did not adopt the federal provisions requiring a taxpayer to defer the OID deduction in cases where the taxpayer federally deferred the DOI income under IRC § 108(i). For Arizona purposes, you were required to add the amount of deferred Arizona source DOI income to Arizona gross income on the return filed for the year in which you reacquired the debt instrument. Since Arizona taxed the federally deferred Arizona source income for 2009 or 2010 on your 2009 or 2010 Arizona return, you may subtract the amount of OID that accrued during the taxable year with respect to that Arizona source DOI income. On line D31, enter the amount of any OID related to that Arizona source income that was deferred and not allowed to be deducted in computing your federal adjusted gross income for 2012 under IRC § 108(i).

M. Sole Proprietorship Income of an Arizona Nonprofit Medical Marijuana Dispensary included in Federal Adjusted Gross Income

If you are registered as an Arizona sole proprietorship with the Arizona Department of Health Services to operate in this state as a nonprofit medical marijuana dispensary, you may subtract the amount of the income from the dispensary that is included in the computation of your federal adjusted gross income. Include the amount of the income on line D31.

NOTE: If the Arizona nonprofit medical marijuana dispensary is registered with the Arizona Department of Health Services as anything other than a sole proprietorship, this subtraction does not apply.

N. Other Adjustments

Other special adjustments may be necessary. Call one of the numbers listed on the back cover if any of the following apply.

- You are a previously certified defense contractor that elected to amortize under A.R.S. § 43-1024.
- You sold or disposed of property that was held for the production of income subject to Arizona tax and your basis was computed under the Arizona Income Tax Act of 1954.
- You deferred exploration expenses determined under IRC § 617 in a taxable year ending before January 1, 1990, and you have not previously taken a subtraction for those expenses.

Line D32 - Total Subtractions

Add lines D26 through D31. Enter the total here and on the front of your return on line 17.

Line E33 - Last Name(s) Used in Prior Years

Use line E33 if the last name that you are using on this return is not the same as the last name you used on Arizona returns filed for the last 4 years. On line E33, enter any other last name(s) that you used when filing your Arizona return during the last 4 years.

Totaling Your Income

Line 14 - Federal Adjusted Gross Income

You must complete your federal return before completing your Arizona return. You must complete a 2012 federal return to determine your federal adjusted gross income even if not filing a federal return.

Arizona uses federal adjusted gross income as a starting point to determine Arizona taxable income. Enter your federal adjusted gross income from page 2, line B15.

Line 15 - Arizona Income

Enter your Arizona income from page 2, line B16, of your return.

Line 16 - Additions to Income

Enter the amount from page 2, line C21, of your return.

Line 17 - Subtractions From Income

Enter the amount from page 2, line D32, of your return.

Line 18 - Arizona Adjusted Gross Income

Add lines 15 and 16, then subtract line 17 from the sum. You may also complete the following worksheet to figure your Arizona adjusted gross income.

| | Arizona Adjusted Gross Income Worksheet | | |
|----|--|----|--|
| 1. | Enter the amount from Form 140NR, page 1, line 15. | 00 | |
| 2. | Enter the amount from Form 140NR, page 1, line 16 | 00 | |
| 3. | Add line 1 to line 2. Enter the total. | 00 | |
| 4. | Enter the amount from Form 140NR, page 1, line 17. | 00 | |
| 5. | Subtract the amount on line 4 from the amount on line 3. Enter the difference here and also on Form 140NR, page 1, line 18. | 00 | |

Figuring Your Arizona Tax

Line 19 - Itemized or Standard Deductions

You must decide whether to take the standard deduction or to itemize your deductions. Your Arizona income tax will be less if you take the larger of your standard deduction or your itemized deductions.



When you *e-file*, the software completes the math for you.

Your Standard Deduction

Caution: You must prorate the standard deduction.

Nonresident individuals, who claim the standard deduction, must prorate the deduction by the percentage which the taxpayer's Arizona gross income is of the taxpayer's federal adjusted gross income. This will in effect prorate the standard deduction between income taxable to Arizona and income not taxable to Arizona and allow only that portion of the deduction allocable to income taxable to Arizona.

If you take the standard deduction, check box 19S.

| Standard Deduction Chart | | |
|---|---------|--|
| If your filing status is: Your standard deduction prior prorating is: | | |
| • Single | \$4,833 | |
| Married filing separate | \$4,833 | |
| Married filing joint | \$9,665 | |
| Head of household | \$9,665 | |

| Standard Deduction Worksheet | | |
|------------------------------|---|----|
| 1. | Amount from the standard deduction chart. Enter the amount shown for your filing status. | \$ |
| 2. | Enter your Arizona percentage from Form 140NR, page 2, line B17. | % |
| 3. | Multiply line 1 by the percent on line 2. Enter the result here and on Form 140NR, page 1, line 19. Also check box 19S if you are taking the standard deduction. | \$ |

Your Itemized Deduction

You may itemize deductions on your Arizona return even if you do not itemize deductions on your federal return. The itemized deductions allowed for Arizona purposes are those itemized deductions that are allowable under the IRC. As an Arizona nonresident, you must prorate these deductions by the percentage which your Arizona gross income is of your federal adjusted gross income.

To determine your Arizona itemized deductions, complete a federal Form 1040, Schedule A. Then complete the Arizona Form 140NR, Schedule A(NR). If you itemize deductions, check box 19I.

NOTE: If you itemize, you must attach a copy of your federal Schedule A and your Arizona Schedule A(NR) to your Arizona return.

Line 20 - Personal Exemptions

Your personal exemption depends on your filing status. See Personal Exemption Chart. Then complete the Personal Exemption Worksheet.

| Personal Exemption Chart | | | | |
|---|---|--|--|--|
| If you checked filing status: | Personal Exemption before proration: | | | |
| • Single (Box 7) | \$2,100 | | | |
| • Married filing joint return (Box 4) and claiming no dependents (Box 10) | \$4,200 | | | |
| • Married filing joint return (Box 4) and claiming at least one dependent (Box 10 excluding persons listed on Page 2, line A3a) | \$6,300 | | | |
| • Head of household and you are not married (Box 5) | \$4,200 | | | |
| • Head of household and you are a married person who qualifies to file as head of household (Box 5) | \$3,150 or Complete Form 202 <i>Personal</i> <i>Exemption Allocation</i> <i>Election</i> . | | | |
| • Married filing separate (Box 6) with neither spouse claiming any dependents (Box 10) | \$2,100 or Complete Form 202 <i>Personal</i> <i>Exemption Allocation</i> <i>Election</i> . | | | |
| • Married filing separate (Box 6) with one spouse claiming at least one dependent (Box 10 excluding persons listed on Page 2, line A3a) | \$3,150 or Complete Form 202 <i>Personal</i> <i>Exemption Allocation</i> <i>Election</i> . | | | |

NOTE: For Active Duty Military Personnel Only *if you* were on active duty in Arizona during 2012, but were a resident of another state, do not prorate your personal exemption. You are allowed a 100% deduction for the personal exemption (to include spouse).

| Personal Exemption Worksheet | | |
|------------------------------|--|----|
| 1. | Amount from the personal exemption chart. If you were an active duty military member during 2012, skip lines 2 and 3 and enter this amount on Form 140NR, page 1, line 20. All other taxpayers complete lines 2 and 3. | \$ |
| 2. | Enter your Arizona percentage from Form 140NR, page 2, line B17. | % |
| 3. | Multiply line 1 by the percent on line 2. Enter the result here and on Form 140NR, page 1, line 20. | \$ |

A married couple who does not claim any dependents may take one personal exemption of \$4,200 (prior to prorating). If the husband and wife file separate returns, either spouse may (prior to prorating) take the entire \$4,200 exemption, or the spouses may divide the \$4,200 (prior to prorating) between them. You and your spouse must complete Form 202 if either you or your spouse claim a personal exemption of more than \$2,100 (prior to prorating). If you and your spouse do not complete Form 202, you may (prior to prorating) take an exemption of only \$2,100 (one-half of the total \$4,200).

A married couple who claims at least one dependent may take one personal exemption of \$6,300 (prior to prorating). If the husband and wife file separate returns, either spouse may (prior to prorating) take the entire \$6,300 exemption, or the spouses may divide the \$6,300 (prior to prorating) between them. You and your spouse must complete Form 202 if either you or your spouse claim a personal exemption of more than \$3,150 (prior to prorating). If you and your spouse do not complete Form 202, you may (prior to prorating) take an exemption of only \$3,150 (one-half of the total \$6,300).

If you are a married person who qualifies to file as a head of household, you may take the entire \$6,300 (prior to prorating) personal exemption or you may divide the exemption with your spouse. You and your spouse must complete Form 202 if either you or your spouse claim a personal exemption of more than \$3,150 (prior to prorating). If you and your spouse do not complete Form 202, you may (prior to prorating) take an exemption of only \$3,150 (onehalf of the total \$6,300).

The spouse who claims more than one-half of the total personal exemption (prior to prorating) must attach the original Form 202 to his or her return. The spouse who claims less than one-half of the total personal exemption (prior to prorating) must attach a copy of the completed Form 202 to his or her return.

Line 21 - Taxable Income

Subtract lines 19 and 20 from line 18 and enter the difference. Use this amount to calculate your tax using Tax Table X or Y.

Line 22 - Tax Amount

Enter the tax from Tax Table X or Y.

Line 23 - Tax From Recapture of Credits From Arizona Form 301

Enter the amount of tax due from recapture of credits from Form 301, Part II, line 35.

Line 24 - Subtotal of Tax

Add lines 22 and 23.

Line 25 - Nonrefundable Credits From Arizona Form 301 or Forms 321, 322, and 323 if Form 301 is Not Required

Complete line 25 if you take any of the following credits. Also, make sure that you attach Arizona Form 301 if you are required to complete Form 301, and the appropriate credit form or forms to your return.

1. Enterprise Zone Credit. Taxpayers located in a former enterprise zone prior to June 30, 2011, may qualify to claim a second or third year credit for qualified employment positions. See Form 304 for more information.

2. Environmental Technology Facility Credit. You may qualify for this credit if your business incurred expenses in constructing a qualified environmental technology manufacturing facility. Use Form 305 to figure this credit.

3. **Military Reuse Zone Credit.** You may qualify for this credit if you have qualifying net increases in full-time employment within a military reuse zone. Use Form 306 to figure this credit.

4. **Recycling Equipment Credit.** The recycling equipment credit allowable to individuals has been repealed. You may not take this credit for taxable years beginning January 1, 2003 or later. However, the repeal did not affect any credit carryover that accrued prior to the repeal. Use Form 307 to figure any allowable credit carryover.

5. **Credit for Increased Research Activities - Individuals.** You may qualify for this credit if you incurred qualified research expenses for research conducted in Arizona. Use Form 308-I to figure this credit.

6. **Credit for Taxes Paid to Another State or Country.** You may qualify for this credit if you paid tax to Arizona and another state or country on the same income. Use Form 309 to figure this credit.

7. Agricultural Water Conservation System Credit. You may qualify for this credit if you incurred expenses to purchase and install an agricultural water conservation system in Arizona. Use Form 312 to figure this credit.

8. **Pollution Control Credit.** You may qualify for this credit if you purchased depreciable property used in a trade or business to reduce or prevent pollution. Use Form 315 to figure this credit.

9. Credit for Solar Hot Water Heater Plumbing Stub Outs and Electric Vehicle Recharge Outlets. You may qualify for this credit if you installed solar hot water heater plumbing stub outs or electric vehicle recharge outlets in houses or dwelling units you constructed. The taxpayer that constructed the dwelling may also transfer the credit to a purchaser. Use Form 319 to figure this credit.

10. **Credit for Employment of TANF Recipients.** You may qualify for this credit if you employed TANF recipients during the taxable year. Use Form 320 to figure this credit.

11. Credit for Contributions to Charities that Provide Assistance to the Working Poor. You may qualify for this credit if you made contributions to certain charities that provide help to the working poor. Use Form 321 to figure this credit.

12. Credit for Contributions Made or Fees Paid to Public Schools. You may qualify for this credit if you paid certain fees to public schools in Arizona. Use Form 322 to figure this credit.

13. Credit for Contributions to Private School Tuition Organizations. You may qualify for this credit if you made contributions to a school tuition organization that provides scholarships or grants to qualified schools. Use Form 323 to figure this credit.

14. **Agricultural Pollution Control Equipment Credit.** You may qualify for this credit if you are involved in commercial agriculture and incurred expenses to purchase tangible personal property that is primarily used in your trade or business in Arizona to control or prevent pollution. Use Form 325 to figure this credit.

15. **Credit for Donation of School Site.** You may qualify for this credit if you donated real property and improvements to a school district or a charter school for use as a school or as a site for the construction of a school. Use Form 331 to figure this credit.

16. **Credits for Healthy Forest Enterprises.** You may qualify for these credits if you had net increases in qualified employment positions in a healthy forest enterprise and net training and certifying costs. Use Form 332 to figure these credits.

17. Credit for Employing National Guard Members. You may qualify for this credit if you are an employer who has an employee that is a member of the Arizona National Guard if the employee is placed on active duty. Use Form 333 to figure this credit.

18. Motion Picture Credits. Motion picture production companies that produce motion pictures, commercials, music videos, or television series completely or partially in Arizona may claim a transferable income tax credit for production costs. To qualify, productions must have been preapproved by the Arizona Commerce Authority by December 31, 2010. See Form 334 for more information.

19. Credit for Solar Energy Devices - Commercial or Industrial Applications. This credit is available to taxpayers that install solar energy devices for commercial, industrial, or other nonresidential applications in Arizona. Use Form 336 to figure this credit.

20. Credit for Investment in Qualified Small Businesses. You may qualify for this credit if you made an investment in a qualified small business. Use Form 338 to figure this credit.

21. Credit for Donations to the Military Family Relief Fund. You may qualify for this credit if you made a cash contribution to the Arizona Military Family Relief Fund during the taxable year. Use Form 340 to figure this credit.

22. Renewable Energy Production Tax Credit. You may qualify for this credit if you produced electricity using renewable energy resources. Use Form 343 to figure this credit.

23. Solar Liquid Fuel Credit. You may qualify for this credit if you incurred expenses for research and development costs associated with solar liquid fuel. Use Form 344 to figure this credit.

24. Credit for New Employment. For taxable years beginning from and after June 30, 2011, you may qualify for this credit if your business had a net increase in qualified employment positions. Use Form 345 to figure this credit.

25. Additional Credit for Increased Research Activities for Basic Research Payments. You may qualify for this credit for qualified basic research payments for research conducted in Arizona. Approval by the Department of Revenue is required prior to claiming this credit. Use Form 346 to figure this credit.

26. Credit for Qualified Health Insurance Plans. You may qualify for this credit if your business provided qualified health insurance plans or made contributions to health savings accounts (HSA) for its employees who are Arizona residents. Use Form 347 to figure this credit.

27. Credit for Contributions to Certified School Tuition Organization (for the amounts that exceed the allowable credit on AZ Form 323). You many qualify for this credit if you made contributions to school tuition organization(s) that exceed the allowable credit amount on AZ Form 323. Use Form 348 to figure this credit.

Compute your credit on the appropriate form. Then complete Form 301 and enter the amount from Form 301, Part II, line 68. The amount on line 25 cannot reduce your tax below zero. These credits are not refundable credits.

Attach Arizona Form 301 along with any supporting documents to your return.

| Arizo | na Form 140N |
|---|--------------------------|
| ine 26 - Credit Type | |
| If you entered an amount on line 25, e number of each credit claimed. | nter the form |
| If you are claiming: | Enter form number: |
| 1. Enterprise Zone Credit | 304 |
| 2. Environmental Technology Facility Credit | y 305 |
| 3. Military Reuse Zone Credit | 306 |
| 4. Recycling Equipment Credit | 307 |
| 5. Credit for Increased Research Activities - Individuals | h 308 |
| 6. Credit for Taxes Paid to Another State or Country | e 309 |
| 7. Agricultural Water Conservation System Credit | n 312 |
| 8. Pollution Control Credit | 315 |
| Credit for Solar Hot Water Heate Plumbing Stub Outs and Electric Vehicle Recharge Outlets | |
| 10. Credit for Employment of TANI Recipients | F 320 |
| 11. Credit for Contributions to Charities Tha Provide Assistance to the Working Poor | ıt 321 |
| 12. Credit for Contributions Made or Fees Paid to Public Schools | 322 |
| 13. Credit for Contributions to Private School Tuition Organizations | e 323 |
| 14. Agricultural Pollution Contro Equipment Credit | 1 325 |
| 15. Credit for Donation of School Site | 331 |
| 16. Credits for Healthy Forest Enterprises | 332 |
| 17. Credit for Employing National Guard Members | d 333 |
| 18. Motion Picture Credits | 334 |
| 19. Credit for Solar Energy Devices Commercial or Industrial Applications | - 336 |
| 20. Credit for Investment in Qualified Smal Businesses | |
| 21. Credit for Donations to the Militar Family Relief Fund | y 340 |
| 22. Renewable Energy Production Tax Credi | t 343 |
| 23. Solar Liquid Fuel Credit | 344 |
| 24. Credit for New Employment | 345 |
| 25. Additional Credit for Increased Research Activities for Basic Research Payments | h 346 |
| 26. Credit for Qualified Health Insurance | e 347 |

26. Credit for Qualified Health Insurance 347 Plans 27. Credit for Contributions to Certified 348 School Tuition Organizations

Line 27 - Clean Elections Fund Tax Credit

NOTE: Arizona laws repealed section 16-954, effective August 2, 2012, which allowed a taxpayer to claim a credit for a donation made to the Citizens Clean Election Fund on the income tax return. If you donated to the fund prior to August 2, 2012, you may take a credit for that contribution.

For 2012, you may claim a credit for:

- Donations made directly to the fund during 2012 but prior to August 2, 2012.
- A donation made to the fund on your 2011 income tax return that you filed prior to August 2, 2012.

Complete the following worksheet to figure your credit.

| | Worksheet for Calculating the 2012 Clean Elections Fund Tax Credit | | |
|---|--|--|--|
| 1. | Enter the amount donated directly to the fund during 2012 but prior to August 2, 2012. | | |
| 2. | If you filed your tax return prior to August 2, 2012, enter the amount donated to the fund with your 2011 tax form. | | |
| 3. | Add line 1 and line 2. Enter the total. | | |
| 4. | Enter the amount from Form 140NR, page 1, line 24. | | |
| 5. | Enter the amount from Form 140NR, page 1, line 25. | | |
| 6. | Subtract line 5 from line 4. | | |
| 7. | Multiply line 6 by 20% (.20). | | |
| 8. | Enter \$670 if single, head of household or married filing separately. Enter \$1,340 if married filing joint. | | |
| 9. | Enter the larger of line 7 or line 8. | | |
| 10. | Enter the smaller of line 3, line 6, or line 9 here and also on Form 140NR, page 1, line 27. | | |
| NOTE: This credit will only reduce your tax and cannot be refunded. You may not carry forward any amount of unused credit. | | | |

Line 28 - Balance of Tax

Subtract lines 25 and 27 from line 24. If the sum of lines 25 and 27 is more than line 24, enter zero on line 28.

Totaling Payments

Line 29 - Arizona Income Tax Withheld

Enter the Arizona income tax withheld shown on the Form(s) W-2 from your employer. Do not include income taxes withheld by any other state. Attach the Form(s) W-2 after the last page of your return.

Line 30 - Arizona Estimated Tax Payments for 2012 and Amount Applied From 2011 Return

Use this line if you did one of the following.

- 1. Made estimated income tax payments to Arizona for 2012.
- 2. Applied any of your refund from your 2011 Arizona return to 2012 estimated taxes for Arizona.

Enter the total amount paid and/or applied to 2012 taxes.

NOTE: If you made joint Arizona estimated payments for 2012, but are filing separate 2012 Arizona income tax returns, see Arizona Department of Revenue Income Tax Ruling ITR 02-3 at www.azdor.gov.

Line 31 - 2012 Arizona Extension Payment (Form 204)

Use this line to report the payment you sent with your extension request or the electronic extension payment you made using www.aztaxes.gov.

Line 32 - Other Refundable Credits

Enter the total of refundable credits you are claiming from Form 308-I, *Credit for Increased Research Activities -Individuals*, or Form 342, *Credit for Renewable Energy Industry.*

If you enter an amount on this line, be sure you check the box or boxes to show which credits you are claiming. Also, be sure to attach the credit form (308-342 or I) to your return when you file.

Credit for Increased Research Activities - Individuals (Form 308-I)

You may qualify for the refundable increased research activities credit if you incurred qualified research expenses for research conducted in Arizona. For more information about this credit, and to see whether you may claim a refund of this credit, see Arizona Form 308-I.

If you are claiming a refund of the increased research activities credit from Form 308-I, enter the amount from Form 308-I, Part IV, line 31.

Credit for Renewable Energy Industry (Form 342)

You may qualify for the refundable credit for renewable energy industry if you expanded or located a qualified renewable energy operation in Arizona. For more information about this credit, see Arizona Form 342.

If you are claiming the renewable energy industry credit, from Form 342, enter the amount from Form 342, Part VI, line 18.

NOTE: If you are claiming a refundable credit from both Form 308-I and Form 342, add the amount from Form 308-I, Part IV, line 31 to the amount from Form 342, Part VI, line 18 and enter the total on Form 140NR, page 1, line 32.

Line 33 - Total Payments

Add lines 29 through 32. Enter the total.

Also, do the following if you computed your 2012 tax under Arizona's claim of right provisions.

- 1. Write "A.R.S. § 43-1029" and the amount of the prior year tax reduction in the space to the left of your total payment amount.
- 2. Include the credit for the prior year tax reduction in the total entered on line 33.
- 3. Attach a schedule explaining the amounts repaid and the computation of the prior year tax reduction.

For more information on Arizona's claim of right provisions, see Arizona Department of Revenue Individual Income Tax Procedure ITP 95-1 at www.azdor.gov.

Figuring Your Overpayment or Tax Due

Line 34 - Tax Due

If line 28 is more than line 33, you have tax due. Subtract line 33 from line 28. Skip lines 35, 36, and 37.

Line 35 - Overpayment

If line 33 is more than line 28, subtract line 28 from line 33. Complete lines 36 and 37.

Line 36 - Amount of Line 35 to Apply to 2013 Tax

If you want all or part of your refund applied to next year's Arizona estimated taxes, enter that amount.

NOTE: If you apply any of the amount shown on line 35 to 2013, you cannot use that amount to pay any tax that is later found to be due for 2012. You also may not claim a refund for that amount until you file your 2013 return.

Line 37 - Balance of Overpayment

Subtract line 36 from line 35 to determine your overpayment balance before voluntary gifts and any estimated payment penalty and MSA penalty.

Making Voluntary Gifts

You can make voluntary gifts to each of the funds shown below. A gift will reduce your refund or increase the amount due with your return.

NOTE: If you make a gift, you cannot change the amount of that gift later on an amended return.

Line 38 - Aid to Education Fund

You may give some or all of your refund to the Arizona Aid to Education Fund. You may also give more than your entire refund. If you send in additional money with your return, include that amount on line 53. Enter the amount you want to donate on line 38.

Gifts go to the Arizona Assistance for Education Fund. The Arizona Board of Education will distribute money in this fund to school districts.

Line 39 - Arizona Wildlife Fund

You may give some or all of your refund to the Arizona Wildlife Fund. You may also give more than your entire refund. If you send in additional money with your return, include that amount on line 53. Enter the amount you want to donate on line 39.

Your gift to the Arizona Wildlife Fund helps protect wildlife in the state. Many species like bald eagles, Apache trout and black-footed ferrets benefit from your gifts to this fund. Gifts are also used to improve areas for watching wildlife statewide.

Line 40 - Child Abuse Prevention Fund

You may give some or all of your refund to the Arizona Child Abuse Prevention Fund. You may also give more than your entire refund. If you send in additional money with your return, include that amount on line 53. Enter the amount you want to donate on line 40.

Gifts go to the Arizona Child Abuse Prevention Fund. This fund provides financial aid to community agencies for child abuse prevention programs.

Line 41 - Domestic Violence Shelter Fund

You may give some or all of your refund to the Domestic Violence Shelter Fund. You may also give more than your entire refund. If you send in additional money with your return, include that amount on line 53. Enter the amount you want to donate on line 41.

Gifts go to the Domestic Violence Shelter Fund. This fund provides financial aid to shelters for victims of domestic violence.

Line 42 - I Didn't Pay Enough Fund

You may give some or all of your refund to the I Didn't Pay Enough Fund. You may also give more than your entire refund. If you send in additional money with your return, include that amount on line 53. Enter the amount you want to donate on line 42.

Gifts that you make to the I Didn't Pay Enough Fund will aid the state by going to the Arizona general fund.

Line 43 - National Guard Relief Fund

You may give some or all of your refund to the National Guard Relief Fund. You may also give more than your entire refund. If you send in additional money with your return, include that amount on line 53. Enter the amount you want to donate on line 43.

Gifts go to the National Guard Relief Fund. This fund provides financial aid to families of Arizona National Guard members when the National Guard member is placed on active duty and is serving in a combat zone.

Line 44- Neighbors Helping Neighbors Fund

You may give some or all of your refund to the Neighbors Helping Neighbors Fund. You may also give more than your entire refund. If you send in additional money with your return, include that amount on line 53. Enter the amount you want to donate on line 44.

Gifts go to the Neighbors Helping Neighbors Fund. This fund provides eligible recipients with emergency aid in paying energy utility bills and conserving energy.

Line 45 - Special Olympics Fund

You may give some or all of your refund to the Special Olympics Fund. You may also give more than your entire refund. If you send in additional money with your return, include that amount on line 53. Enter the amount you want to donate on line 45.

Gifts go to the Special Olympics Fund. This fund helps provide programs of the Arizona Special Olympics.

Line 46 - Veterans' Donations Fund

You may give some or all of your refund to the Veterans' Donations Fund. You may also give more than your entire refund. If you send in additional money with your return, include that amount on line 53. Enter the amount you want to donate on line 46.

Gifts go to the Veterans' Donations Fund, which may be used for veterans in Arizona.

Line 47 - Political Gift

You may give some or all of your refund to a political party. You may also give more than your entire refund. If you send in additional money with your return, include that amount on line 53. Enter the amount you want to donate on line 47. Gifts go to one of the following political parties.

- Americans Elect
- Democratic
- Green
- Libertarian
- Republican

Line 48 - Political Party

Check the box for the political party to which you wish to give. Select only one party. If you do not select a political party, the department will return the amount on line 47.

Line 49 - Estimated Payment Penalty and MSA Withdrawal Penalty

Estimated Payment Penalty

NOTE: Do not complete Form 221, Underpayment of Estimated Tax by Individuals, *if the amount on Form 140NR*, page 1, line 29 is more than the amount on Form 140NR, page 1, line 28. If the amount on Form 140NR, page 1, line 29, is more than the amount on Form 140NR, page 1, line 28, skip line 49, unless you must report an MSA penalty.

You must have made Arizona estimated income tax payments during 2012 if:

| puyments during 2012 II. | | | | |
|----------------------------|---|--|--|--|
| Your filing status | AND | AND | | |
| is: | Your Arizona gross income for 2011 was greater than: | Your Arizona gross income for 2012 exceeded: | | |
| Married Filing Joint | \$150,000 | \$150,000 | | |
| Single | \$75,000 | \$75,000 | | |
| Head of Household | \$75,000 | \$75,000 | | |
| Married Filing Separate | \$75,000 | \$75,000 | | |

If you report as a farmer or fisherman for federal purposes, you were not required to make estimated payments during 2012 if the following apply.

- 1. You are a calendar year filer. You file your Arizona return by March 1, 2013. You pay in full the amount stated on your return as owed.
- 2. You are a fiscal year filer. You file your Arizona return by the first day of the third month after the end of your fiscal year. You pay in full the amount stated on your return as owed.

If the above applies, check box 502 on line 50 and do not complete Form 221.

An individual who fails to make the required estimated payments is subject to penalty on any estimated tax payment that is late or underpaid.

Complete and attach Form 221, *Underpayment of Estimated Tax by Individuals*, to determine if any penalty is due. Enter the total penalty from Form 221.

MSA Withdrawal Penalty

You must pay a withdrawal penalty if you made an MSA withdrawal during 2012 and all of the following apply.

- 1. You have an MSA that qualifies as an MSA under Arizona law.
- 2. You used the amount withdrawn for purposes other than to pay for qualified medical expenses.
- 3. You made the withdrawal on a day other than the last business day of the year.
- 4. The withdrawal is not subject to the federal withdrawal penalty.

The penalty is equal to 10% of the withdrawal. The withdrawal penalty is not subject to abatement. You must remit this penalty with your income tax return filed for the year in which you made the withdrawal.

Multiply the amount of your withdrawal subject to penalty by 10%. Enter the result.

The following withdrawals are not subject to the penalty.

- 1. Any withdrawal subject to the federal withdrawal penalty.
- 2. Withdrawals made from your MSA on the last business day of the tax year.
- 3. Any withdrawal made by an account holder who is at least age 59 1/2 when he or she makes the withdrawal.

NOTE: *The following are not withdrawals. Do not enter a penalty for any of the following.*

- Amounts from the MSA used to pay qualified medical expenses
- A qualified return of excess contributions
- A qualified rollover
- The fair market value of an MSA received by a surviving spouse who was the deceased account holder's named beneficiary

For more information about the above items, see the department's MSA brochure, Pub 542 at www.azdor.gov.

Line 50 -

Box 1 - Check box 501 if any of the following applies to you.

- 1. You checked the box on line 1 of Form 221.
- 2. You completed the annualized income worksheet on Form 221.
- 3. You elected to be treated as a nonresident alien on your federal income tax return. You made three estimated payment installments. Your first installment equaled 50% of the total of all of your required installments.
- **Box 2** If you are an individual who for federal purposes reports as a farmer or fisherman, check box 502.
- **Box 3** If you completed and attached Form 221, check box 503.
- Box 4 If you included an MSA penalty on line 49, check box 504.

Figuring Your Refund or Tax Due

Line 52 - Refund

Subtract line 51 from line 37. Enter your refund on line 52 and skip line 53. If less than zero, enter amount owed on line 53.

If you owe money to any Arizona state agency, court, county, incorporated city or town and certain federal agencies, your refund may go to pay some of the debt. If so, the department will let you know by letter.

Tax Tip: If you change your address before you get your refund, let the department know. Write to: Refund Desk, Arizona Department of Revenue, 1600 W Monroe, Phoenix,

AZ 85007. Include your SSN in your letter.

Direct Deposit of Refund

Complete the direct deposit line if you want us to directly deposit the amount shown on line 52 into your account at a bank or other financial institution (such as a mutual fund, brokerage firm or credit union) instead of sending you a check.

NOTE: Check the box on line 52A if the direct deposit will ultimately be placed in a foreign account. If you check box 52A, do not enter your routing or account numbers. If this box is checked, we will not direct deposit your refund. We will send you a check instead.

Why Use Direct Deposit?

• You will get your refund fast - even faster if you e-file!

- Payment is more secure since there is no check to get lost.
- It is more convenient. No trip to the bank to deposit your check.
- Saves tax dollars. A refund by direct deposit costs less to process than a check.

NOTE: We are not responsible for a lost refund if you enter the wrong account information. Check with your financial institution to get the correct routing and account numbers and to make sure your direct deposit will be accepted.

Routing Number

MAKE SURE YOU ENTER THE CORRECT ROUTING NUMBER

The routing number must be 9 digits. The first 2 digits must be 01 through 12 or 21 through 32. Otherwise, the direct deposit will be rejected and a check will be sent instead. On the sample check below, the routing number is 250250025.

Your check may state that it is payable through a financial institution different from the one at which you have your checking account. If so, **do not** use the routing number on that check. Instead, contact your financial institution for the correct routing number to enter here.

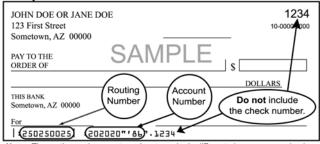
Account Number

MAKE SURE YOU ENTER THE CORRECT ACCOUNT NUMBER

The account number can be up to 17 characters (both numbers and letters). **DO NOT** include hyphens, spaces or special symbols. Enter the number from left to right and leave any unused boxes blank. On the sample check that follows, the account number is 20202086. Be sure **not** to include the check number.

NOTE: *If the direct deposit is rejected, a check will be sent instead.*

Sample Check



Note: The routing and account numbers may be in different places on your check.

Line 53 - Amount Owed

Add lines 34 and 51. Enter the amount you owe on line 53. If you are making voluntary donations on lines 38 through 47 in excess of your overpayment, enter the difference on line 53. You may pay only with a check, electronic check, money order, or credit card.

Check or money order

NOTE: Attach your check to the front of your return in the lower left hand corner where indicated. Please do not send cash.

Make your check payable to Arizona Department of Revenue. Write your SSN on the front of your check or money order.

The department cannot accept checks or money orders in foreign currency. You must make payment in U.S. dollars.

Electronic payment from your checking or savings account

You can make an electronic payment from your checking or savings account to pay your balance due for 2012. There is no fee to use this method. To make an electronic payment, go to www.aztaxes.gov and click on the "Make a Payment" link. The "E-Check" option in the "Payment Method" dropdown box will debit the amount from the checking or savings account that you specify. If you make an electronic payment from your checking or savings account, you will receive a confirmation number. **Please keep this confirmation number as proof of payment**.

NOTE: You may not make an electronic payment from your checking or savings account if the payment will ultimately be coming from a foreign account. In this case, you must pay by check or money order.

Credit card payment

You can pay with your Discover, MasterCard, Visa, or American Express credit card. Go to www.aztaxes.gov and click on the "Make a Payment" link and choose the credit card option. This will take you to a third party vendor site (provider). The provider **will charge** you a convenience fee based on the amount of your tax payment. The provider will tell you what the fee is during the transaction; you will have the option to continue or cancel the transaction. If you complete the credit card transaction, you will receive a confirmation number. **Please keep this confirmation number as proof of payment.**

Installment Payments

If you cannot pay the full amount shown on line 53 when you file, you may ask to make monthly installment payments. To make this request, complete Arizona Form 140-IA and mail the completed form to the address on the Form 140-IA. **Do not mail Form 140-IA with your income tax return.** You may obtain Arizona Form 140-IA from our web site at www.azdor.gov.

If you cannot pay the full amount shown on line 53, you will be charged interest and may be charged a late payment penalty on the tax not paid by April 15, 2013. To limit the interest and penalty charges, pay as much of the tax as possible when you file.

Sign Your Return

You must sign your return. If married filing a joint return, both you and your spouse must sign even if only one had income. Form 140NR is not considered a valid return unless you sign it. The department cannot send a refund check without proper signatures on the return.

Instructions Before Mailing

- Make sure your SSN is on your return.
- Be sure you enter your home telephone number in the space provided on the front of your return. If your daytime telephone number is not the same as your home number, also enter a daytime number.
- Check to make sure that your math is correct. A math error can cause delays in processing your return.
- Make sure your **name** is on the return. If you received your return in the mail, use the preprinted label. If the label is not correct, do not use it.
- If claiming **dependent** exemptions, write the number of dependents claimed on the **front** of the return. On page

2 of the return, write each dependent's name, relationship, SSN, and the number of months that he or she lived in your home.

- Check the **boxes** to make sure you filled in all required boxes.
- If you requested a filing extension, make sure that you check box 82F on page 1 of the return.
- Sign your return and have your spouse sign if filing jointly.
- Write your SSN on the front of your check. Attach your check to the front of your return in the lower left hand corner where indicated.

The Department of Revenue may charge you \$25 for a check returned unpaid by your financial institution.

- Attach all required documents. Place these documents to the back of your return. Use just one staple to attach your documents where shown on page 1 of the return. Please do not use tape. Documents you must attach include those items listed in numbers 1 through 4 below.
- 1. Attach *Form(s) W*-2 after the last page of your return.
- 2. Attach Arizona Form 301, applicable credit forms, and your own schedules after page 2 of your return. If itemizing, attach these forms after your Arizona Schedule A and your federal Schedule A.
- 3. If claiming a credit for taxes paid to another state or country, attach a copy of the other state's or country's filed return.
- 4. If you itemize, be sure to attach Arizona Schedule A (NR) and a copy of the federal Schedule A. Attach the Arizona Schedule A (NR) and the federal Schedule A directly after page 2 of your return. Attach other forms and schedules behind the Schedules A.
- Do not send correspondence with your return.

Filing Your Return

Before you mail your return, make a copy of your return. Also, make a copy of any schedules that you are sending in with your return. Keep the copies for your records. Be sure that you mail the original and not a copy.

To mail your return, use the envelope that came in your booklet. To avoid delays, if you are mailing more than one tax return, please use separate envelopes for each return.

Where Should I File My Return?

If you are sending a payment with this return, use the white address label attached to the envelope. If the envelope or label is missing, send the return to Arizona Department of Revenue, PO Box 52016, Phoenix, AZ 85072-2016

If you are expecting a refund, or owe no tax, or owe tax but are not sending a payment, use the yellow address label attached to the envelope. If the envelope or label is missing, send the return to Arizona Department of Revenue, PO Box 52138, Phoenix, AZ 85072-2138.

Make sure you put enough postage on the envelope.

The U.S. Post Office must postmark your return or extension request by midnight April 15. A postage meter postmark will not qualify as a timely postmark. *Only a postmark from the U.S. Post Office will qualify.*

You may also use certain private delivery services designated by the IRS to meet the "timely mailing as timely filed" rule.

How Long To Keep Your Return

You must keep your records as long as they may be needed for the administration of any provision of Arizona tax law. Generally, this means you must keep records that support items shown on your return until the period of limitations for that return runs out.

The period of limitations is the period of time in which you can amend your return to claim a credit or refund or the department can assess additional tax. A period of limitations is the limited time after which no legal action can be brought. Usually, this is four years from the date the return was due or filed.

In some cases, the limitation period is longer than four years. The period is six years from when you file a return if you underreport the income shown on that return by more than 25%. The department can bring an action at any time if a return is false or fraudulent, or you do not file a return.

To find out more about what records you should keep, get federal Publication 552.

Where's My Refund

If you e-filed, you can expect your refund within 2 weeks of the date you filed. If you filed a paper return, you can expect your refund within 12 weeks of the date you filed.

You can check on your refund by visiting www.azdor.gov and clicking on "Where's my refund?"

If you have not received your refund within the noted time frames, you may call one of the numbers listed on the back cover. Before you call, be sure to have a copy of your 2012 tax return on hand. You will need to know your SSN, your filing status and your 5-digit Zip code.

Calling the Department

Your tax information on file with the department is confidential. If you want the department to discuss your tax matters with someone other than yourself, you must authorize the department to release confidential information to that person.

You may use Form 285, General Disclosure/Representation Authorization Form, to authorize the department to release confidential information to your appointee. See Form 285 for details.

ARIZONA SCHEDULE

Itemized Deductions For Nonresidents

2012

Attach to your return.

| Your N | lame as shown on Form 140NR | | Your Social Security Nu | mber |
|--------|--|--------------|-------------------------|----------|
| Spous | e's Name as shown on Form 140NR | | Spouse's Social Securit | y Number |
| | | | | |
| Adius | tment to Medical and Dental Expenses | | | |
| - | Medical and dental expenses | 1 | 00 | |
| | Amount of medical savings account (MSA) distributions used to pay qualified | | | |
| - | medical expenses included on line 1 | 2 | 00 | |
| 3 | Medical expenses allowed to be taken as a federal itemized deduction | 3 | 00 | |
| 4 | Add line 2 and line 3, and enter the result | 4 | 00 | |
| 5 | If line 1 is the same as or more than line 4, <i>subtract</i> line 4 from line 1; otherwise, <i>go</i> | to line 6 | | 00 |
| 6 | If line 4 is more than line 1, <i>subtract</i> line 1 from line 4 | | | 00 |
| | | | | |
| - | tment to Interest Deduction | | | |
| 7 | If you received a federal credit for interest paid on mortgage credit certificates (from | | | |
| | enter the amount of mortgage interest you paid for 2012 that is equal to the amount | | | |
| | federal credit | | | 00 |
| | | | | |
| Adjus | tment to Gambling Losses | | | |
| 8 | | 8 | 00 | |
| 9 | Total gambling winnings included in your federal adjusted gross income | 9 | 00 | |
| 10 | Arizona lottery subtraction from Form 140NR, page 2, line D28 | 10 | 00 | |
| 11 | | 11 | 00 | |
| 12 | If line 11 is less than line 8, subtract line 11 from line 8; otherwise enter "zero" | | | 00 |
| ۸diua | tment to Charitable Contributions | | | |
| | Amount of charitable contributions for which you are taking a credit under Arizona la | 14/ | | 00 |
| 15 | | vv | | 100 |
| Itemiz | zed Deductions | | | |
| 14 | Add the amounts on lines 5 and 7 | 14 | 00 | |
| 15 | Add the amounts on lines 6, 12 and 13 | 15 | 00 | |
| 16 | Total federal itemized deductions allowed to be taken on federal return | 16 | 00 | |
| 17 | Enter the amount from line 14 above | 17 | 00 | |
| 18 | Add lines 16 and 17 | 18 | 00 | |
| 19 | Enter the amount from line 15 above | 19 | 00 | |
| 20 | Adjusted itemized deductions: Subtract line 19 from line 18 | 20 | 00 | |
| 21 | , | 21 | % | |
| 22 | Arizona itemized deductions: Multiply line 20 by the percentage on line 21. Enter the | ne result he | ere and | |
| | on Form 140NR, page 1, line 19 | | | 00 |



You must attach a copy of federal Form 1040, Schedule A to your return if you itemize your deductions on your Arizona return.

For Nonresidents Only

Before you complete this form, you must complete a federal Form 1040, Schedule A.

Even if you don't itemize deductions on your federal return, you must attach a copy of the federal Form 1040, Schedule A, to this form.

The itemized deductions allowed for Arizona purposes are those itemized deductions that are allowable under the Internal Revenue Code (IRC). As an Arizona nonresident, you must prorate these deductions by the percentage which your Arizona gross income is to your federal adjusted gross income.

In some cases, the amount allowed for medical and dental expenses, mortgage interest, gambling losses, and charitable contributions may be different for Arizona purposes than for federal purposes. You must complete lines 1 through 13 if any of the following apply.

- 1. You are deducting medical and dental expenses.
- 2. You are claiming a federal credit (from federal Form 8396) for interest paid on mortgage credit certificates.
- 3. You are deducting gambling losses while claiming a subtraction for Arizona lottery winnings.
- 4. You are claiming a credit for a charitable contribution for which you are also taking a credit under Arizona law.

If any of the above items apply, complete lines 1 through 13 as instructed below.

Medical and Dental Expenses

Skip lines 1 through 6 if you are not deducting medical and dental expenses.

Line 1 -

Enter the total of your medical and dental expenses after you reduce these expenses by any payments received from insurance or other sources. Do not reduce the amount you enter on line 1 by amounts paid from a Medical Savings Account (MSA). Do not include insurance premiums you paid through an employer-sponsored health insurance plan (cafeteria plan) unless your employer included the premiums in Box 1 of your Form(s) W-2. Also do not include any other medical and dental expenses paid by the plan unless the amount paid is included in Box 1 of your Form(s) W-2. If self-employed, do not include any amount paid for health insurance that you deducted in computing your federal adjusted gross income. The medical and dental expenses for Arizona purposes are the same as for federal purposes.

Line 2 -

Enter any amount of medical and dental expenses included on line 1 that were paid from your MSA.

Lines 3 through 6 -

Complete lines 3 through 6 as instructed on the form.

Interest Paid on Mortgage Credit Certificates

Line 7 -

Skip line 7 if you are not claiming a federal credit for interest paid on mortgage credit certificates.

If you received a federal credit for interest paid on mortgage credit certificates (from federal Form 8396), you may deduct some of the mortgage interest you paid for 2012 that you could not deduct for federal purposes.

Gambling Losses

Lines 8 through 12 -

Skip lines 8 through 12 if you are **not** deducting gambling losses.

You can deduct wagering losses only to the extent of wagering gains. If you take a subtraction for Arizona lottery winnings, you may have to adjust your deduction for gambling losses.

Complete lines 8 through 12 as instructed on the form.

Gifts to Charity

Line 13 -

Skip line 13 if you are **not** taking a credit for any of your charitable contributions.

You cannot claim both a deduction and a credit for the same charitable contributions. Enter the amount of charitable contributions for which you are taking a credit.

| | For Example: | | | | | |
|--|---|---|--|--|--|--|
| If you claimed a credit on Arizona Form: | For contributions made to a: | You must make an entry here if you deducted the amount contributed as an | | | | |
| 321 | Qualifying Charitable Organizations | itemized deduction on federal Form | | | | |
| 322 | Contributions Made or Fees Paid to Public School | 1040, Schedule A. | | | | |
| 323 | School Tuition Organization | | | | | |
| 331 | School Site Donation | | | | | |
| 340 | Donation to Military Family Relief Fund | | | | | |
| 348 | Certified School Tuition Organization | | | | | |

If you claimed a private school tution credit on your 2011 return for a contribution that you made during 2012 (see Arizona Form 323), you must make this adjustment on your 2012 return, even though you claimed the credit on your 2011 return.

If you are claiming a credit on your 2012 return for a contribution made during 2013 (see Arizona Forms 323 and 348), you must make this adjustment on your 2013 return, even though you are claiming the credit on your 2012 return.

Adjusted Itemized Deductions

Lines 14 through 22 -

Complete lines 14 through 22 as instructed on the form.





| ur First | Name and Middle Initial | 1 | L | Last Name | | Enter Your Social Security N |
|--|---|---|--|---|---|--------------------------------------|
| a joint re | eturn, Your Spouse's Fir | st Name and Middle Initia | al L | Last Name | | your SSN(s). Spouse's Social Secu |
| Current Home Address - number and street, rural route Apt. No. | | | | Daytime Phone (with | area code) | Home Phone (with area code) |
| Tity, Town or Post Office State Zip Co | | | | de | REVEN | UE USE ONLY. DO NOT MARK IN THIS |
| DO NO | | TO MAKE DELINQU | | | TS. | |
| Check | | first time Arizona inc | | | 10 88 | |
| | | | | | | |
| The enclosed amount is payment for quarter number | | | | | | |
| Pavm | ent: Vou must rou | nd vour estimated n | avment to | a whole dollar (r | | ter the |
| - | | nd your estimated p l osed | | | | <i>ter</i> the \$ |
| - | nt of payment encl Be sure to rev | | IMP(| PORTANT and adjust your p | ayments as i | \$ |
| - | nt of payment encl Be sure to rev the year. Pay | iew your estimated | IMP(<i>income al</i> ar year fi Because Ju | PORTANT and adjust your p Tilers are due as une 15 th falls on a | ayments as r | necessary during |
| - | nt of payment encl Be sure to rev the year. Pay Payment 1: | iew your estimated ments for calend April 15, 2013 June 15, 2013 – E June 17, 2013 to | IMP(income al ar year fi Because Ju make this D13 – Beca | PORTANT and adjust your p Tilers are due as une 15 th falls on a s payment. ause September 1 | ayments as i follows: Saturday, yo | necessary during |
| - | Be sure to rev the year. Pay Payment 1: Payment 2: | iew your estimated ments for calend April 15, 2013 June 15, 2013 – E June 17, 2013 to September 15, 20 | IMP(income al ar year fi Because Ju make this D13 – Beca I6, 2013 to | PORTANT and adjust your p Tilers are due as une 15 th falls on a s payment. ause September 1 | ayments as i follows: Saturday, yo | necessary during |

- \checkmark Complete and submit this form in its entirety. Do not cut this page in half.
- \checkmark Make your check payable to Arizona Department of Revenue.
- $\checkmark~$ Write your SSN on your payment.
- \checkmark Attach your payment to the lower left corner of this page.
- \checkmark Mail to Arizona Department of Revenue, PO Box 29085, Phoenix, AZ 85038-9085.

ADOR 10575 (12)

STAPLE PAYMENT HERE. NO TAPE.

Worksheet for Computing Estimated Payments for Individuals For use with Arizona Form 140ES

| Step 1: | Estimated Arizona Taxable Income | | |
|---------|--|-----------------|----------|
| | 1 Use the estimated tax worksheet attached to IRS Form 1040ES and enter here the amount | | |
| | shown as income on your federal worksheet | 1 | 00 |
| Stop 2: | Additions | | |
| Step Z. | | | |
| | Below are common items of income that are not taxable under the Internal Revenue Code but are taxable under Arizona Revised Statutes. <i>Estimate amounts and</i> | | |
| | | | |
| | enter in the spaces provided: | 20 | |
| | | <u>00</u> | |
| | 3 Ordinary income portion of lump-sum distributions (excluded on your | 20 | |
| | | <u>00</u> 00 | |
| | | | 00 |
| | 5 Total additions to income: Add lines 2 through 4 | 6 | <u> </u> |
| | 6 Add line 1 and line 5 | 0 | 00 |
| Step 3: | Subtractions | | |
| | Below are common items not subject to tax in Arizona but taxable under the Internal | | |
| | Revenue Code. Estimate amounts and enter in the spaces provided: | | |
| | 7 Amounts received as annuities from certain federal, Arizona state, or local | | |
| | government retirement and disability funds (up to \$2,500) that are subject to | | |
| | federal tax 7 | 00 | |
| | 8 Interest income on obligations of the United States (e.g. U.S. savings bonds, | | |
| | treasury bills, etc.) | 00 | |
| | 9 Arizona state lottery winnings (up to \$5,000) included as income on | | |
| | federal return | 00 | |
| | 10 U.S. Social Security benefits or Railroad Retirement Act benefits included | | |
| | as income on federal return 10 | 00 | |
| | 11 Other exempt income 11 | 00 | |
| | 12 Total subtractions: Add lines 7 through 11 | 12 | 00 |
| | 13 Subtract line 12 from line 6 | 13 | 00 |
| - | | | |
| Step 4: | Deductions and Exemptions | | |
| | 14 If you plan to itemize deductions, <i>enter the estimated total of your deductions.</i> | | |
| | If you do not plan to itemize deductions, see the instructions for the | _ | |
| | | 00 | |
| | ······································ | 00 | |
| | 16 Total deductions and exemptions: Add line 14 and line 15 | | 00 |
| | 17 Subtract line 16 from line 13 | 17 | 00 |
| Step 5: | Estimated Arizona Income Tax | | |
| • | 18 Using Tax Table X or Y, use the amount on line 17 to calculate your Arizona | | |
| | estimated tax liability. Enter your estimated tax liability here | 18 | 00 |
| | | 00 | <u>.</u> |
| | 20 Enter the preceding year's Arizona tax liability if you were required to file | | |
| | | 00 | |
| | 21 If you entered an amount on line 20, <i>enter the smaller of</i> line 19 or line 20. Otherwise, <i>enter the</i> | | |
| | amount from line 19 | 21 | 00 |
| | 22 Total Arizona income tax expected to be withheld (include all employment and pensions) | | 00 |
| | 23 Subtract line 22 from line 21, and base estimated payments on this amount | | 00 |
| | 24 If the first payment you are required to make is due April 15, 2013, enter 1/4 of line 23 (minus any | | |
| | 2012 overpayment that you are applying to this installment) here and on your 140ES | | 00 |
| | | | |

Phone Numbers

| For more information or help, call one of t below. | he numbers listed |
|--|-------------------|
| Phoenix | (602) 255-3381 |
| From area codes 520 and 928, toll-free | (800) 352-4090 |
| Hearing impaired TDD user | |
| Phoenix | (602) 542-4021 |
| From area codes 520 and 928, toll-free | (800) 397-0256 |

For tax rulings, tax procedures, tax forms and instructions, and other tax information, access our home page at www.azdor.gov.

Who Should Use Form 140ES

All of the following should use Form 140ES:

- An individual making a voluntary or mandatory estimated payment.
- A partnership making a voluntary estimated payment on behalf of its nonresident individual partners participating in the filing of a composite return.
- An S corporation making a voluntary estimated payment on behalf of its nonresident individual shareholders participating in the filing of a composite return.

General Information

- Please type or print your name, SSN, and current address. If you are married making a joint estimated payment, enter your SSNs in the same order as your first names and in the same order as they will be shown on your joint Arizona income tax return.
- If you are a partnership or S corporation using Form 140ES to make a voluntary estimated income tax payment for its nonresident partners or shareholders participating in the filing of a composite income tax return, enter the partnership's or S corporation's EIN in the area designated for an individual's SSN.
- Complete Form 140ES using black ink.
- Once you make an estimated payment, you must file a tax return for that year in order to claim the estimated payment.
- You must round each estimated payment to whole dollars (no cents).
- Use Tax Table X or Y (in the 2012 tax instruction booklet) to help estimate this year's tax liability. Figure this tax on your total annual income.

Required Payments

Arizona requires certain individuals to make estimated income tax payments.

| You must make Arizona estimated income tax payments during 2013 if: | | | | | |
|---|--|---|--|--|--|
| Your filing status | AND | AND | | | |
| is: | Your Arizona gross income for 2012 was greater than: | Your Arizona gross income for 2013 exceeds: | | | |
| Married Filing Joint | \$150,000 | \$150,000 | | | |
| Single | \$75,000 | \$75,000 | | | |
| Head of Household | \$75,000 | \$75,000 | | | |
| Married Filing Separate | \$75,000 | \$75,000 | | | |

If you met the income threshold for 2012, you must make estimated payments during 2013 unless you are sure you will not meet the threshold for 2013. The department will charge you a penalty if you fail to make any required estimated payment. Use Form 221, *Underpayment of Estimated Tax by Individuals*, to figure the amount of this penalty. The penalty is equal to the interest that would accrue on the underpayment. The penalty cannot be more than 10% of the underpayment.

What is Arizona Gross Income for the Purpose of Estimated Income Tax Payments?

If you are a **full year resident**, your Arizona gross income is your federal adjusted gross income.

If you are a **part-year resident**, your Arizona gross income is that part of your federal adjusted gross income that you must report to Arizona.

If you are a **nonresident**, your Arizona gross income is that part of your federal adjusted gross income derived from Arizona sources.

How Much Should My Estimated Payments Total?

If you have to make estimated payments, your payments, when added to your Arizona withholding, must total either 90% of the tax due for 2013, or 100% of the tax due for 2012.

You can use your 2012 tax to figure the amount of payments that you must make during 2013 only if you were required to file and did file a 2012 Arizona income tax return.

Worksheet for Computing Estimated Payments for Individuals

Use the worksheet on page 2 of the form to calculate your required estimated tax payments. Follow the instructions on the worksheet to complete Steps 1 through 5.

Note: Deductions (Line 14) - If you plan to itemize deductions for tax year 2013, enter the estimated total of your itemized deductions on line 14 of the worksheet. If you do not plan to itemize deductions, enter your allowable 2012 standard deduction on line 14. To determine the allowable standard deduction amount for your filing status, see the instructions for the 2012 forms.

Exemptions (Line 15) - Enter the allowable 2012 exemption amount. To determine the allowable exemption amount for your filing status, see the instructions for the 2012 form.

When Should I Make My Estimated Payments?

For the most part, you must make your payments in four equal installments.

| Payments f | or calendar year filers are due as follows: |
|---|---|
| Payment 1 | April 15, 2013 |
| Payment 2 | June 15, 2013 – Because June 15, 2013 falls on a Saturday, you have until June 17, 2013 to make this payment. |
| Payment 3September 15, 2013 – Because September 15, 2013 falls on a Sunday, you have up September 16, 2013 to make this payment | |
| Payment 4 | January 15, 2014 |

For fiscal years, the payments are due on the 15th day of the fourth, sixth and ninth months of the current fiscal year, and the first month of the next fiscal year. If the due date falls

<u>Arizona Form</u> 140ES

on a Saturday, Sunday or legal holiday, you may pay by midnight on the next business day following that day.

If 1 through 3 below apply, you do not have to make your payments in four equal installments.

1. File and pay by January 31, 2014 If you file your Arizona return by January 31, 2014, and pay in full the amount stated on the return as payable, you do not have to make the **fourth** estimated tax payment. Fiscal year filers must file and pay by the last day of the month following the close of the fiscal year.

2. **Farmer or fisherman**. If you report as a farmer or fisherman for federal purposes, you only have to make one installment for a taxable year. The due date for this installment for a calendar year filer is January 15, 2014. The due date for a fiscal year filer is the 15th day of the first month after the end of a fiscal year. There is no requirement to make this payment if you file your Arizona return on or before March 1, 2014, and pay in full the amount stated on the return as payable. Because March 1, 2014, falls on a Saturday, you have until March 3, 2014, to file and pay in full. Fiscal year filers must file and pay on or before the first day of the third month after the end of the fiscal year.

3. **Nonresident alien.** If you are an individual who elects to be treated as a nonresident alien on the federal income tax return, you may make three estimated payments. The due dates for these installments are June 15, 2013, September 15, 2013, and January 15, 2014. The first installment must equal 50% of your total required payments. You may make the June 15, 2013 payment on June 17 since the 15th falls on Saturday. You may make the 15th falls on a Sunday.

Voluntary Payments

An individual who does not have to make Arizona estimated income tax payments may choose to make them. Taxpayers who make such an election may choose one of the following methods to make their payments.

Method 1: If you file federal estimated tax, you can file an *Arizona Individual Estimated Income Tax Payment*, Form 140ES, at the same time. The amount that you remit with Form 140ES should be 10%, 15%, or 20% of the amount that you paid on the federal **Form 1040-ES**.

Method 2: You may file installments using Arizona *Individual Estimated Income Tax Payment*, Form 140ES.

| Payments for calendar year filers are due as follows: | | | | |
|---|---|--|--|--|
| Payment 1 | April 15, 2013 | | | |
| Payment 2 | June 15, 2013 – Because June 15, 2013 falls on a Saturday, you have until June 17, 2013, to make this payment. | | | |
| Payment 3 | September 15, 2013 – Because September 15, 2013 falls on a Sunday, you have until September 16, 2013, to make this payment. | | | |
| Payment 4 | January 15, 2014 | | | |

If you are a fiscal year filer, use the due dates established for federal filing.

The sum of the amounts remitted should equal your estimated end-of-tax-year liability.

Method 3: You may file an *Arizona Individual Estimated Income Tax Payment*, Form 140ES, with a single, lump-sum payment before January 15, 2014. The payment should reflect your estimated end-of-tax-year liability.

| Record of Estimated Payments | | | | | |
|-------------------------------------|-----------|--------|--|--|--|
| Payment # | Date Made | Amount | | | |
| Amount of 2012 | | | | | |
| overpayment applied | | | | | |
| to 2013 estimated tax | | | | | |
| 1 | | | | | |
| 2 | | | | | |
| 3 | | | | | |
| 4 | | | | | |
| | Total: | | | | |

Sending Your Payment

Individuals may make estimated payments by check, electronic check, money order, or credit card. Partnerships or S corporations making estimated payments on behalf of nonresidents participating in the filing of a composite return must make those payments by check or money order.

Check or money order

Fill in the amount of your payment on Form 140ES. Round your payment to the nearest dollar (no cents). Your payment is the amount you figured using the worksheet for computing estimated payments. Make your check payable to Arizona Department of Revenue and mail your check along with Form 140ES to Arizona Department of Revenue, PO Box 29085, Phoenix, AZ 85038-9085.

The department cannot accept checks or money orders in foreign currency. You must make payment in U.S. dollars.

Electronic payment from your checking or savings account

NOTE: You may not make an electronic payment from your checking or savings account if the payment will ultimately be coming from a foreign account. In this case, you must pay by check or money order.

You can pay your 2013 estimated tax with an electronic payment from your checking or savings account. There is no fee to use this method. To make an electronic payment, go to www.aztaxes.gov and click on the "Make a Payment" link. The "E-Check" option in the "Payment Method" dropdown box will debit the amount from the checking or savings account that you specify. If you make an electronic payment from your checking or savings account, you will receive a confirmation number. **Please keep this confirmation number as proof of payment.**

NOTE: If you are paying by electronic check, **do not** use Form 140ES. We will apply your estimated tax payment to your account. You must claim the estimated payment on your original return when you file.

Credit card payment

You can pay your 2013 estimated tax through a third-party service provider using your Visa, MasterCard, Discover, or American Express credit card. Go to www.aztaxes.gov, click on the "Make a Payment" link and choose the credit card option. This will take you to a third party vendor site (provider). The provider will charge you a convenience fee based on the amount of your tax payment. If you complete the credit card transaction, you will receive a confirmation number. **Please keep this confirmation number as proof of payment.**

NOTE: If you are paying by credit card, **do not** use Form 140ES. We will apply your estimated tax payment to your account. You must claim the estimated payment on your original return when you file.

ARIZONA FORM **140ET**

Credit for Increased Excise Taxes



| 4 | | Check box 95 if an ame and Middle Initial | | | | Last Name | | | E | nter Yo | ur Soc | ial Securit |
|--|---|---|---|--|---|--|---|---|---|---|--|--------------|
| Spouse's First Name and Middle Initial (if box 4 or 6 checked) | | | Last Name | | | у | our Sr | ouse's | Social Se | | | |
| 1 | | | | | , | | | | | SN(s). | | |
| Curr 2 | ent Hon | ne Address - number an | d street, rura | al route | Apt. No. | Daytime Pho | ne (<i>with a</i> | rea code) | | lome Phone | e (with | area code |
| City, 3 | Town o | r Post Office | State | Zip Code | 1 | | | RE | VENUE U | SE ONLY. DO | D NOT I | MARK IN TI |
| FI | LING | STATUS (check the | e appropri | iate box): | : | - | | | | | | |
| 4 | Шм | arried filing joint claim | NAME OF | QUALIFYING | CHILD OR D | EPENDENT | | _ | | | | |
| 5 | | ead of household | . ► | | | | | 88 | | | | |
| 6 7 | | arried filing separate cla | aim. <i>Enter s</i> j | pouse's nai | me and So | ocial Security N | lo. above. | | | | | |
| ' | | ingle | | | | | | 81 | | | 80 | |
| | | USE FORM 140E 140ET only if you n | | | | | | | | | | |
| | Your fe • \$25,0 • \$12,5 • \$25,0 | state, or federal pris deral adjusted gross 000 or less if you are 500 or less if single; 000 or less if you are 500 or less if married | income is: married fil filing as he | ling a join ead of hou | usehold; | fo (h) De | rms. o not file | Form 14 | DET if y | et in the ir ou are filir rm 140PT(| ıg Forr | |
| | | e read the above info | | | | | | | | | | — |
| | | | | | that I du | alify to claim | this credi | t on this f | orm | | 8 | |
| | List a | lependents (see instru | | - | - | - | | | | | | U YES |
| | | | uctions). If | - | - | - | | up to 2 de | epender | | | |
| | List a 9 A1 9 A2 | lependents (see instru | uctions). If | married f | - | - | | up to 2 de | epender | ts; all othe | | |
| 9 | 9A1 9A2 9A3 | lependents (see instru FIRST NAME | uctions). If | T NAME | iling a joi | nt claim, you | may list ι | up to 2 de SOCIAL S | pender SECURIT | ts; all othe Y NUMBER | ers ma | |
| 9 10 | 9 A1 9 A2 9 A3 Total | Iependents (see instru FIRST NAME | ts entered | married f | iling a join | nt claim, you | may list u | up to 2 de SOCIALS | Pender | ts; all othe Y NUMBER | ers ma | |
| 9 10 11 | 9 A1 9 A2 9 A3 Total If you | lependents (see instru FIRST NAME | ts entered | married f T NAME on lines 9, per "2" her | iling a join A1 throug e. If you | nt claim, you gh 9A3 checked box | may list u | up to 2 de SOCIAL S | ependen SECURIT | ts; all othe Y NUMBER | ers ma | |
| 9 10 11 | 9 A1 9 A2 9 A3 Total If you <i>Add</i> t | FIRST NAME FIRST NAME number of dependen checked box 4, <i>ente</i> the amount on line 10 bly the amount on line | ts entered and line 1 e 12 by \$25 | on lines 9 oner "2" her 1. Enter t. 5. Enter th | A1 throug e. If you he total he result. | nt claim, you gh 9A3 checked box | may list u 5, 6, or 7 | up to 2 de SOCIAL S | ependen SECURIT | ts; all othe <u>Y NUMBER</u> | ers ma 10 e. 11 12 13 | |
| 9 10 11 12 | 9 A1 9 A2 9 A3 Total If you <i>Add</i> t <i>Multip</i> | PRST NAME FIRST NAME number of dependen a checked box 4, <i>ente</i> the amount on line 10 by the amount on line 15 | ts entered r the numb and line 1 [°] 12 by \$25 | married f TNAME on lines 9, oer "2" her 1. Enter ti 5. Enter ti | A1 throug A1 throug e. If you he total he result. | nt claim, you gh 9A3 checked box | may list (5, 6, or 7 | Ip to 2 de SOCIAL S | ependen SECURIT | ts; all othe YNUMBER | ers ma 10 e. 11 . 12 | |
| 9 10 11 12 13 | 9A1 9A2 9A3 Total If you Add t Multij Enter Direct | FIRST NAME FIRST NAME number of dependen checked box 4, <i>ente</i> the amount on line 10 bly the amount on line | ts entered and line 1 and line 1 and sor \$100.0 bk box 14A if y | married f TNAME on lines 9, oer "2" her 1. Enter ti 5. Enter ti | A1 throug e. If you he total he result. | nt claim, you gh 9A3 checked box | may list (5, 6, or 7 | Ip to 2 de SOCIAL S | ependen SECURIT | ts; all othe <u>Y NUMBER</u> eer "1" here <u>s.</u> 14 A ecking or | ers ma 10 e. 11 12 13 | |
| 9 10 11 12 13 | 9A1 9A2 9A3 Total If you Add t Multij Enter Direct 98 | Iependents (see instru- FIRST NAME number of dependen a checked box 4, <i>ente</i> the amount on line 10 by the amount on line 13 Deposit of Refund: Chec DUTING NUMBER | ts entered and line 1 e 12 by \$25 or \$100.0 k box 14A if y | on lines 9, per "2" her 1. Enter ti 5. Enter ti 0 | A1 throug e. If you <i>he total</i> <i>he result</i> . will be ultim | nt claim, you gh 9A3 checked box ately placed in a | may list (5, 6, or 7 foreign ac | 7, enter th | penden SECURIT | ts; all othe <u>Y NUMBER</u> <i>er "1"</i> here <u>s.</u> 14 A ecking or <i>v</i> ings | ers ma 10 e. 11 12 13 | |
| 9 10 11 12 13 | 9A1 9A2 9A3 Total If you Add t Multij Enter Direct 98 | FIRST NAME FIRST NAME number of dependen i checked box 4, enter the amount on line 10 bly the amount on line 13 Deposit of Refund: Chec DUTING NUMBER is is your first claim is is an amended clain | LAS LAS LAS ts entered ts entered and line 1 e 12 by \$25 3 or \$100.0 k box 14A if y for 2012, \$ | on lines 9, ber "2" her 1. Enter t. 5. Enter th 0 your deposit COUNT NUME | A1 throug e. If you he total he result will be ultim BER RE, AND | ht claim, you | foreign ac | , enter th | ne numb | ts; all othe <u>Y NUMBER</u> <i>Per "1"</i> here <u>s.</u> 14A ecking or <u>vings</u> DW. | ers ma 10 e. 11 12 13 14 | |
| 9 10 11 12 13 14 | 9A1 9A2 9A3 Total If you Add t Multij Enter Direct 98 If thi If thi AME | PERST NAME FIRST NAME number of dependen i checked box 4, ente the amount on line 10 by the amount on line 13 Deposit of Refund: Chec DUTING NUMBER is is your first claim is is an amended cla NDED | LAS LAS LAS ts entered and line 1 e 12 by \$25 3 or \$100.0 k box 14A if y for 2012, s aim, comp | on lines 9, ber "2" her 1. Enter t. 5. Enter th 0 your deposit COUNT NUME STOP HE Iete lines | A1 throug e. If you he total he result BER RE, AND 15 throu | ht claim, you gh 9A3 checked box ately placed in a ately placed in a GO TO THE igh 17, and c | foreign ac | r, enter the count; see | ne numb | ts; all other <u>Y NUMBER</u> <i>er "1"</i> here <u>s.</u> 14A <u>ecking or</u> <u>yings</u> <u>of the for</u> | m. | |
| 9 10 11 12 13 14 | 9A1 9A2 9A3 Total If you Add t Multij Enter Direct 98 If thi If thi AME Enter | PERST NAME FIRST NAME number of dependen i checked box 4, enter the amount on line 10 by the amount on line 13 Deposit of Refund: Chec DUTING NUMBER is is an amended class NDED the amount from line | LAS LAS LAS ts entered and line 1 and line 1 and line 1 and line 1 b and line 1 for 2012, s aim, comp | on lines 9, oer "2" her 1. Enter t. 5. Enter th 0 | A1 throug e. If you he total he result RE, AND 15 throu on page 3 | ht claim, you gh 9A3 checked box ately placed in a GO TO THE Igh 17, and o 3 of the instru | foreign ac SIGNAT | T, enter the social soc | ependen SECURIT | ts; all other <u>Y NUMBER</u> <i>er "1"</i> here <u>s.</u> 14A <u>ecking or</u> <u>vings</u> <u>DW.</u> <u>of the for</u> | m. 10 11 12 13 14 <u>m.</u> | |
| 9 10 11 12 13 14 | 9A1 9A2 9A3 Total If you Add t Multip Enter Direct 98 If thi If thi AME Enter Addit | PERST NAME FIRST NAME number of dependen i checked box 4, ente the amount on line 10 by the amount on line 13 Deposit of Refund: Chec DUTING NUMBER is is your first claim is is an amended cla NDED | ts entered and line 1 e 12 by \$25 or \$100.0 k box 14A if y for 2012, \$ aim, comp e 5 of the w 4 is larger f | on lines 9/ on lines 9/ oer "2" here 1. Enter the 5. Enter the our deposit STOP HE lete lines | A1 throug e. If you <i>he total</i> <i>he result</i> . will be ultim BER RE, AND 15 throu on page 3 | ht claim, you gh 9A3 checked box ately placed in a GO TO THE Igh 17, and c 3 of the instru- tot line 15 from | foreign ac SIGNAT Check the Inctions m line 14 | r, enter the social soc | instruction C C Ch S BELC X BELC | ts; all other <u>Y NUMBER</u> <u>er "1" here</u> <u>s.</u> 14A <u>ecking or</u> <u>vings</u> <u>of the for</u> | m. 10 10 11 12 13 14 m. 15 16 | |
| 9 10 11 12 13 14 15 16 | 9A1 9A2 9A3 Total If you Add t Multip Enter Direct 98 If thi If thi Enter Addit Amou Arizo | FIRST NAME FIRST NAME number of dependen a checked box 4, ente the amount on line 10 bly the amount on line 13 Deposit of Refund: Chec DUTING NUMBER is is an amended classion Sinder Deposit of Refund: Chec DUTING NUMBER is is an amended classion in a Department of Refund: If line 14 | LAS LAS LAS LAS ts entered or the numb and line 1 e 12 by \$25 3 or \$100.0 k box 14A if y for 2012, \$ aim, comp e 5 of the w 4 is larger f s less than venue; inc. | on lines 9, oor lines 9, oer "2" here 1. Enter the 5. Enter the our deposit STOP HE lete lines vorksheet of than line 1 line 15, s lude SSN | A1 throug e. If you he total he result. will be ultim BER 15 throu on page 3 15, subtract bubtract lin on payr | ately placed in a GO TO THE GO TO THE Igh 17, and c 3 of the instru- the 14 from lin- ment . Attach | foreign ac 5, 6, or 7 foreign ac SIGNAT check the actions m line 14 he 15. Ma payment | T, enter the social soc | penden securit me numb | ts; all other <u>Y NUMBER</u> <u>er "1" here</u> <u>s.</u> 14A <u>ecking or</u> <u>rings</u> <u>of the for</u> <u>payable to</u> at left | m. 10 10 11 12 13 14 m. 15 16 17 | list up t |
| 9 10 11 12 13 14 15 16 17 Ш | 9A1 9A2 9A3 Total If you Add t Multij Enter Direct 98 If thi AME Enter Addit Amou Arizo | Interpretendents (see instruc- FIRST NAME number of dependen in checked box 4, enter the amount on line 10 boly the amount on line 13 Deposit of Refund: Chec DUTING NUMBER is is your first claim is is an amended claim is is an amended claim is not be amount from line ional refund: If line 14 unt to pay: If line 14 is | LAS LAS LAS LAS LAS LAS LAS LAS LAS LAS | on lines 9, per "2" her 1. Enter to 5. Enter to 10 | A1 throug e. If you he total he result will be ultim BER RE, AND 15 throu on page 3 15, subtract libtract lin I on payr Inder pena | t claim, you ht claim, you gh 9A3 checked box ately placed in a ately placed in a GO TO THE Igh 17, and c 3 of the instru- atel ine 15 from he 14 from line nent. Attach lities of perjury, | foreign ac 5, 6, or 7 foreign ac SIGNAT check the actions m line 14 he 15. <i>Ma</i> <i>paymenti</i> , I declare | Type to 2 de SOCIAL S SOCIAL S | ependen SECURIT De numb | ts; all othe <u>Y NUMBER</u> <u>wer "1" here</u> <u>s.</u> 14A <u>ecking or</u> <u>vings</u> <u>DW.</u> <u>of the for</u> <u>bayable to</u> <u>at left</u> ny knowled | m. 10 10 11 12 13 14 m. 15 16 17 ge and | ly list up t |
| 9 10 11 12 13 14 15 16 17 Ш | 9A1 9A2 9A3 Total If you Add t Multij Enter Direct 98 If thi AME Enter Addit Amou Arizo | Interpretendents (see instruc- FIRST NAME Interpretendent Inte | LAS LAS LAS LAS LAS LAS LAS LAS LAS LAS | on lines 9, per "2" her 1. Enter to 5. Enter to 10 | A1 throug e. If you he total he result will be ultim BER RE, AND 15 throu on page 3 15, subtract libtract lin I on payr Inder pena | t claim, you ht claim, you gh 9A3 checked box ately placed in a ately placed in a GO TO THE Igh 17, and c 3 of the instru- atel ine 15 from he 14 from line nent. Attach lities of perjury, | foreign ac 5, 6, or 7 foreign ac SIGNAT check the actions m line 14 he 15. <i>Ma</i> <i>paymenti</i> , I declare | Up to 2 de SOCIAL S SOCIAL S S | ependen SECURIT De numb | ts; all other <u>Y NUMBER</u> <u>Per "1" here</u> <u>s.</u> 14A <u>ecking or</u> <u>vings</u> <u>DW.</u> <u>of the for</u> <u>oayable to</u> <u>at left</u> | m. 10 10 11 12 13 14 m. 15 16 17 ge and | ly list up t |
| 9 10 11 12 13 14 15 16 17 | 9A1 9A2 9A3 Total If you Add t Multij Enter Direct 98 If thi If thi AME Enter Addit Amou Arizo I have true, c YOUR | In the amount of line 13 Deposit of Refund: Check DUTING NUMBER Is is your first claim is is an amended claim is na Department of Refund: If line 14 is na Department of Refund: If line 14 is na Department of Refund: If line 14 is na Department of Refund: Department of Refund: If line 14 is na Department of Refund: Department of Refund: If line 14 is na Department of Refund: Department of Refund: If line 14 is na Department of Refund: Department of | LAS LAS LAS LAS LAS LAS LAS LAS LAS LAS | on lines 9, per "2" her 1. Enter to 5. Enter to 10 | A1 throug e. If you he total he result will be ultim BER RE, AND 15 throu on page 3 15, subtract libtract lin I on payr Inder pena | ht claim, you ht claim, you ht 9A3 checked box ately placed in a ately placed in a GO TO THE Igh 17, and c 3 of the instru- the 14 from line ne 14 from line ne 1 | foreign ac 5, 6, or 7 foreign ac SIGNAT check the actions m line 14 he 15. <i>Ma</i> <i>paymenti</i> , I declare | Ip to 2 de SOCIAL S SOCIAL S S | ependen SECURIT De numb mstruction C C Ch S Sa X BELC the top dicated best of r on of whi CUPATION | ts; all other <u>Y NUMBER</u> <u>Per "1" here</u> <u>s.</u> 14A <u>ecking or</u> <u>vings</u> <u>DW.</u> <u>of the for</u> <u>oayable to</u> <u>at left</u> | m. 10 10 11 12 13 14 m. 15 16 17 ge and | ly list up t |

THIS PAGE INTENTIONALLY LEFT BLANK

Phone Numbers

| For more information or help, call one of t below. | he numbers listed |
|--|----------------------------------|
| Phoenix From area codes 520 and 928, toll-free Hearing impaired TDD user | (602) 255-3381 (800) 352-4090 |
| Phoenix From area codes 520 and 928, toll-free | (602) 542-4021 (800) 397-0256 |

For tax rulings, tax procedures, tax forms and instructions, and other tax information, access our home page at www.azdor.gov.

Who Can Use Form 140ET?

NOTE: Do not file Form 140ET if you are filing an income tax return using Form 140, Form 140A, Form 140EZ, or Form 140PY. You may claim this credit on those forms by completing the worksheet in the instructions for those forms.

File Form 140ET only if you meet the following.

- 1. You are not required to file an income tax return and you do not qualify for the property tax credit on Form 140PTC.
- 2. You were an Arizona resident during 2012.
- 3. You are not claimed as a dependent by any other taxpayer.
- 4. You were not sentenced for at least 60 days of 2012 to a county, state, or federal prison.
- 5. Your federal adjusted gross income is:
 - \$25,000 or less if you are married filing a joint claim;
 - \$25,000 or less if you are filing as head of household;
 - \$12,500 or less if single;
 - \$12,500 or less if married filing a separate claim.

Your federal adjusted gross income is income that you must report on your federal income tax return less adjustments to income allowed on the federal income tax return. If you are not sure if your federal adjusted gross income meets the limit, you may want to complete a federal income tax return.

If you meet **all** of 1 through 5 above, you may claim a credit for increased excise taxes paid. Complete Form 140ET to figure your credit.

NOTE: The credit cannot exceed \$100 per household. Do not file Form 140ET if someone else in your household has already claimed \$100 of the credit. If someone else in your household has filed Form 140ET claiming less than \$100, you may file Form 140ET. The total of all credit claims filed from your household cannot be more than \$100.

How do I Know if I Must File an Income Tax Return?

You must file an Arizona income tax return if:

- Your gross income is \$15,000 or more. Figure your gross income the same as you would figure your gross income for federal income tax purposes.
- Your Arizona adjusted gross income is \$11,000 or more if married filing a joint return.
- Your Arizona adjusted gross income is \$5,500 or more if single, head of household, or married filing a separate return.

Your Arizona adjusted gross income is your federal adjusted gross income modified by additions and subtractions allowed under Arizona law. If you are not sure if your Arizona adjusted gross income meets this limit, you may want to complete an Arizona income tax return.

How do I Know if I Qualify for the Property Tax Credit?

You may take the property tax credit using Form 140PTC if you meet **all** the following.

- You were either 65 or older in 2012 or, if under age 65, you were receiving SSI Title 16 income from the Social Security Administration.
- You were an Arizona resident for the full year in 2012.
- You paid property tax on your Arizona home in 2012. You paid rent on taxable property for the entire year or you did a combination of both.
- If you lived alone, your total household income was under \$3,751. If you lived with others, the total household income was under \$5,501. To see what income is included in household income, see the Form 140PTC instructions.

Do not file Form 140ET if you are filing Form 140PTC. You may claim this credit on Form 140PTC.

When Should I File?

You should file this form by April 15, 2013. You may request an extension using Form 204.

How to File Form 140ET

Complete Form 140ET and mail the completed Form 140ET to:

Arizona Department of Revenue

P.O. Box 52138 Phoenix, AZ 85072-2138

What if a Claimant Died?

If a claimant died before filing a claim for 2012, the taxpayer's spouse or personal representative may file and sign a Form 140ET for that person. A personal representative can be an executor, administrator, or anyone who is in charge of the deceased taxpayer's property.

Enter the word "deceased" after the decedent's name in the address section of the form. Also enter the date of death after the decedent's name.

You must also complete **Form 131**, *Claim for Refund on Behalf of Deceased Taxpayer*. Attach this form to the **front** of Form 140ET.

How do I Amend a Claim?

For 2012, if you need to make changes to your claim once you have filed, you should file a corrected Form 140ET. Be sure to check box 95 at the top of the claim form.

General Instructions

Taxpayer Identification Number

Make sure that you enter your SSN on your claim form. Make sure that all SSNs are clear and correct. You may be subject to a penalty if you fail to include your SSN. It will take longer to process your claim form if SSNs are missing, incorrect, or unclear.

If you are filing a joint claim, enter your SSNs in the same order as your names. If your name appears first on Form 140ET, make sure your SSN is the first number listed.

ID Numbers for Paid Preparers

If you pay someone else to prepare your claim form, that person must also include an ID number where asked. A paid preparer may use any of the following.

- his or her SSN
- his or her PTIN
- the EIN for the business

A paid preparer who fails to include the proper numbers may be subject to a penalty.

Line-by-Line Instructions

Line 1 -

Type or print your name in black ink. Include your first name, middle initial, and last name. Enter your SSN in the space provided. If a joint claim, also enter your spouse's name and SSN.

Line 2 -

Print or type your current address. Include your house or building number and street or rural route. Include your apartment number if you live in an apartment. Include your mobile home lot number if you live in a mobile home.

Line 3 -

Print or type the name of your city, town, or post office. Also include your state and zip code.

Filing Status Lines 4 through 7 -

Use this section to determine your filing status. Check the correct box (4 through 7) on the front of Form 140ET.

Line 4 - Married Filing Joint Claim

You may file a joint claim if you were married as of December 31, 2012. You may also file a joint claim if your spouse died in 2012 and you did not remarry in 2012.

Line 5 - Head of Household

You may use the head of household status, only if one of the following applies.

- You qualify to file as head of household for federal income tax purposes.
- You qualify to file as a qualifying widow or widower for federal income tax purposes.

For federal income tax purposes, you may be able to file as head of household if you meet all of the following requirements.

- 1. You are unmarried or considered unmarried on the last day of the year.
- 2. You paid more than half the cost of keeping up a home for the year.
- 3. A qualifying person must live with you in the home for more than half the year (except for temporary absences, such as school).

To find out more about being a head of household or a qualifying widow or widower, see federal publication 501.

Line 6 - Married Filing Separate Claim

You may use this filing status if married as of December 31, 2012, and you elect to file a separate claim.

If you are filing a separate claim, check box 6 and enter your spouse's name and SSN on the second box 1.

Line 7 - Single

File a single claim if you were single on December 31, 2012. You are single if any of the following apply to you.

- You have never been married.
- You are legally separated under a decree of divorce or of separate maintenance.
- You were widowed before January 1, 2012, and you did not remarry in 2012, and you do not qualify to file as a qualifying widow or widower with dependent children for federal income tax purposes.

Line 8 -

Read the information on page 1, under the heading "Who Can Use Form 140ET?" and answer the question on line 8.

Line 9 - Dependents

You may claim this credit for dependents that are residents of Arizona. You cannot claim this credit for a dependent that is an Arizona nonresident. List only those people that qualify as your dependent for federal income tax purposes. **Do not list any dependent that is not an Arizona resident.**

On lines 9A1 through 9A3, enter each dependent's name and SSN.

For federal income tax purposes, a dependent is either a qualifying child or a qualifying relative. A qualifying child or relative must be a U.S. citizen or resident alien, or a resident of Canada or Mexico. There is an exception for certain adopted children.

To claim a **qualifying child** as a dependent for federal purposes, you must meet the following 5 tests:

- 1. **Relationship test.** The child must be your son, daughter, stepchild, foster child, brother, sister, half brother, half sister, stepbrother, stepsister, or a descendant of any of them.
- 2. Age test. The child must be under age 19 at the end of the year and younger than you, or under age 24 at the end of 2012 if a full-time student (and younger than you), or any age if permanently and totally disabled.
- 3. **Domicile test.** The child must live with you for more than half of the year. Temporary absences for special circumstances, such as for school, vacation, medical care, military service, or detention in a juvenile facility count as time lived at home.
- 4. **Support test.** The child must not have provided over half of his or her own support during the year.
- 5. **Joint Return Test.** If the child is married, the child is not filing a joint federal return for the year, unless that joint return is filed only as a claim for refund.

To claim a **qualifying relative** as a dependent for federal purposes, you must meet the following 4 tests:

1. **Relationship Test.** The person must be either your relative or have lived in your home as a member of your household all year. The person cannot be a qualifying child.

- 2. **Joint Return Test.** If the person is married, he or she cannot file a joint federal return. But the person can file a joint federal return if the return is filed only as a claim for refund.
- 3. **Income Test.** The person's gross income must be less than \$3,800.
- 4. **Support Test.** You must have provided over half of the person's total support in 2012.

To learn more about who may be a dependent, see federal publication 501.

Lines 10 through 14 -

Complete lines 10 through 14 as instructed on the form.

Direct Deposit of Refund

Complete the direct deposit line if you want us to directly deposit the amount shown on line 14 into your account at a bank or other financial institution (such as a mutual fund, brokerage firm or credit union) instead of sending you a check.

NOTE: Check box 14A if the direct deposit will ultimately be placed in a foreign account. If you check box 14A, do not enter your routing or account numbers. If this box is checked, we will not direct deposit your refund. We will send you a check instead.

Why Use Direct Deposit?

- You get your refund fast!
- Payment is more secure, there is no check to get lost.
- More convenient. No trip to the bank to deposit your check.Saves tax dollars. A refund by direct deposit costs less
- Saves tax donars. A retund by direct deposit costs less to process than a check.

NOTE: We are not responsible for a lost refund if you enter the wrong account information. Check with your financial institution to get the correct routing and account numbers and to make sure your direct deposit will be accepted.

Routing Number

MAKE SURE YOU ENTER THE CORRECT ROUTING NUMBER

The routing number must be 9 digits. The first 2 digits must be 01 through 12 or 21 through 32. Otherwise, the direct deposit will be rejected and a check sent instead. On the sample check, the routing number is 250250025.

Your check may state that it is payable through a financial institution different from the one at which you have your checking account. If so, **do not** use the routing number on that check. Instead, contact your financial institution for the correct routing number to enter here.

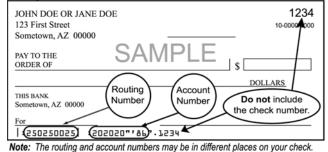
Account Number

MAKE SURE YOU ENTER THE CORRECT ACCOUNT NUMBER

The account number can be up to 17 characters (both numbers and letters). **DO NOT** include hyphens, spaces or special symbols. Enter the number from left to right and leave any unused boxes blank. On the sample check, the account number is 20202086. Be sure **not** to include the check number.

NOTE: *If the direct deposit is rejected, a check will be sent instead.*





Instructions for Amending

Use this form to correct your credit if Form 140ET is the only form that you have filed.

If amending, check box 95 on the top of Form 140ET.

Use the following lines to correct an already filed 2012 Form 140ET.

Line 15 -

Use the following worksheet to figure the amount to enter on this line.

| 1. Enter the total credit you received from your original 2012 Form 140ET. | \$ |
|---|----|
| 2. If this is not your first amended claim, enter any additional credit received from previously filed amended 2012 140ET claims. | \$ |
| 3. Add lines 1 and 2. Enter the total. | \$ |
| 4. If this is not your first amended claim, enter any amount of credit you repaid with previously filed amended 2012 140ET claims. | \$ |
| 5. Subtract line 4 from line 3. Enter the difference here and on Form 140ET, line 15. | \$ |

Line 16 -

If line 14 is larger than line 15, subtract line 15 from line 14. Enter the difference.

This is the amount of additional credit you will receive as a refund if you owe no other taxes.

Line 17 -

If line 14 is less than line 15, subtract line 14 from line 15. Enter the difference. This is the amount of the credit that you must repay to the state.

Make checks payable to: Arizona Department of Revenue. Write your SSN on the check. Attach your check to the front of Form 140ET in the lower left hand corner.

Before Filing

- Check to make sure that your math is correct.
- Sign your claim in the space provided on the bottom of the form.
- Mail your claim to the address listed on page 1 of these instructions.
- If amending a claim for a year before 2012, call one of the numbers listed on page 1 of these instructions.

THIS PAGE INTENTIONALLY LEFT BLANK

| ARIZON | NA FORM |
|--------|---------|
| 140 | PTC |

Property Tax Refund (Credit) Claim

You must file this form, or Form 204, by April 15, 2013.



| 5 L | Check box 95 if amended for year 2012 | Last Name | | Var | ur Social Securit | v No |
|---------------------|--|---------------------------|--|----------------|-------------------|---------|
| 1 | | | | Enter | | y NO. |
| ^r a joii | nt claim. Spouse's First name and Middle Initial II ast name | | your SSN(s). Spouse's Social Security I | | | |
| 1 | | | | | | |
| 2 | nt Home Address - number and street, rural route Apt. No. | Daytime Phone (with are | ea code) | Home Phone (| (with area code |) |
| | own or Post Office State Zip Code | Your Date of Birth | REVENUE | | NOT MARK IN TH | IIS ARE |
| 3 | | | ΥΥ | | | |
| | ALIFICATIONS FOR CREDIT (Check the boxes that a | nnly). | | | | |
| | On December 31, 2012, were you renting or did you or | | n | | | |
| | If you own a mobile home but rent the space, check "F | | 88 | | | |
| | Were you an Arizona resident for all of 2012? If "No", | | | | | |
| | You do not qualify | | | | | |
| | Did you pay property taxes on your home, pay rent, or | | 81 | | 80 | |
| | combination of both in 2012? See instructions for qua | | 1 | | | |
| | If "No", STOP . You do not qualify | | l | | | |
| | Is this the only Property Tax Refund being claimed in y | | 1 | | | |
| | household? If "No", STOP . You do not qualify | | 1 | | | |
| | box 79 above | | | | | |
| | Did you receive Title 16, SSI payments in 2012? If "Y | | 1 | | | |
| | attach proof. If you answered "No" to both 8 and 9, S | | | | | |
| | You do not qualify | | | | | |
| INC | OME | | | | | |
| | Total Household Income: Enter the amount from page | 2, Part I, line J, column | 4 | | 10 | |
| | EDIT | | | | | |
| 11 | a If you lived alone, enter the amount of credit from pa | | | | | |
| | check the box | | | Schedule I | | |
| | b If you lived with your spouse or one or more other per credit from page 2, Part I, Schedule II, and check the | | | Cohodulo II | 4.4 | |
| 12 | If you owned your property, enter property taxes actual | | | Schedule II | 11 | |
| | property taxes paid during 2012 | | - | | 12 | |
| | If you rented, enter property taxes paid by your landlor | | | | | |
| | Total property taxes paid in 2012. Add lines 12 and 13 | | | | 14 | |
| | Amount of Property Tax Credit: Enter the smaller of | | | | 15 | |
| | If you have been claimed as a dependent on anyone e | | | | | |
| | Name Of Taxpayer Who Claimed You | Social Security No. | | 7 | | |
| | | | | _ | | |
| | Address: | | | | | |
| | If you are not claimed as a dependent on anyone else | | | mplete Part II | '. | |
| | If someone else claims you as a dependent, skip lines | - | | | | |
| | Credit for increased excise taxes from Form 140PTC, | | | | 17 | |
| | Enter the number from page 2, Part II, line 2, here | | | | | |
| | Total Credit: Add lines 15 and 17, and <i>enter the total.</i> See page 5 of the instructions if you have to file Arizona Form 140 or Form 140A | | | | | |
| | Direct Deposit of Refund: Check box 19A if your deposit will be ultimately placed in a foreign account; see instructions 19A | | | | | |
| | ROUTING NUMBER ACCOUNT NUMBER COUNT NUMBER COUNT NUMBER | | | | | |
| | If this is your first claim for 2012, STOP HERE AND GO TO THE SIGNATURE BOX ON PAGE 2. If | | | | | |
| | this is an amended claim, complete lines 20 throug | | | | | |
| | ENDED | ,, | | | | |
| | Enter the amount from line 5 of the worksheet on page | 6 of the instructions | | | 20 | |
| 21 | Additional refund: If line 19 is larger than line 20, subt | | | | | |
| | Amount to pay: If line 19 is less than line 20, subtract | | | | | |
| | Arizona Department of Revenue; include SSN on pay | | | | 22 | |
| | | | | | | |

| Your Name (as shown on page 1) | Your Social Security No. |
|--------------------------------|--------------------------|

| Part I Schedule of Household Income | | (1) YOU | (2) YOUR SPOUSE | (3) OTHER PERSONS | (4) TOTAL (1+2+3) |
|---|----|------------|--------------------|----------------------|----------------------|
| A Salaries, wages, tips, etc., received in 2012 | A | | | | |
| B Dividend and interest income received in 2012 | В | | | | |
| C Business and farm income | C | | | | |
| D Gain or loss from sale or exchange of property | D | | | | |
| E Pension and annuity income. Include Arizona state and loc | al | | | | |
| retirement benefits, civil service, and military retirement. De |) | | | | 1 |
| not include social security or railroad retirement benefits | E | | | | |
| F Rent and royalty income | F | | | | |
| G Partnership, estate, and trust income | G | | | | |
| H Alimony | н | | | | |
| I Other Income: Specify source on separate sheet | | | | | |
| J Total household income: Add lines A through I in column 4. | | | | | |
| Enter here and on the front of this form, line 10 | | | | J | 1 |

Use the amount on line J, column 4, to compute your credit from the proper schedule below.

| 2012 Schedule I | | | | 2012 Schedule II | | | | |
|-----------------|--------------------------------|--|------------------|------------------|--------|------------------|-------|--|
| lf you | use this Schedule. | If you live with your spouse or another person, use this Schedule. | | | | | | |
| Household | Тах | Household | Tax Household Ta | | Тах | Household | Тах | |
| Income | ne Credit Income Credit Income | | Credit | Income | Credit | | | |
| \$ 0 - 1,750 | \$502 | \$ 2,751 - 2,850 | \$256 | \$ 0 - 2,500 | \$502 | \$ 4,001 - 4,150 | \$256 | |
| 1,751 - 1,850 | 479 | 2,851 - 2,950 | 234 | 2,501 - 2,650 | 479 | 4,151 - 4,300 | 234 | |
| 1,851 - 1,950 | 457 | 2,951 - 3,050 | 212 | 2,651 - 2,800 | 457 | 4,301 - 4,450 | 212 | |
| 1,951 - 2,050 | 435 | 3,051 - 3,150 | 189 | 2,801 - 2,950 | 435 | 4,451 - 4,600 | 189 | |
| 2,051 - 2,150 | 412 | 3,151 - 3,250 | 167 | 2,951 - 3,100 | 412 | 4,601 - 4,750 | 167 | |
| 2,151 - 2,250 | 390 | 3,251 - 3,350 | 145 | 3,101 - 3,250 | 390 | 4,751 - 4,900 | 145 | |
| 2,251 - 2,350 | 368 | 3,351 - 3,450 | 123 | 3,251 - 3,400 | 368 | 4,901 - 5,050 | 123 | |
| 2,351 - 2,450 | 345 | 3,451 - 3,550 | 100 | 3,401 - 3,550 | 345 | 5,051 - 5,200 | 100 | |
| 2,451 - 2,550 | 323 | 3,551 - 3,650 | 78 | 3,551 - 3,700 | 323 | 5,201 - 5,350 | 78 | |
| 2,551 - 2,650 | 301 | 3,651 - 3,750 | 56 | 3,701 - 3,850 | 301 | 5,351 - 5,500 | 56 | |
| 2,651 - 2,750 | 279 | 3,751 and up | 0 | 3,851 - 4,000 | 279 | 5,501 and up | 0 | |

Enter the amount of credit on the front of this form, line 11.

Part II Credit for Increased Excise Taxes

Do not complete Part II if you completed line 16 on page 1 of Form 140PTC. Do not complete Part II if you were sentenced for at least 60 days of 2012 to a county, state, or federal prison.

1 List dependents. See page 4 of the instructions.

| | | | | | NO. OF MONTHS LIVED | | |
|----------------------------|---|---------------------|----------------|------------|-----------------------|-------------------|-------------|
| FIRST AND LAST NAME SOCIAL | | | TY NO. RELAT | IONSHIP | IN YOUR HOME IN 2012 | | |
| 1 | a | | | | | | |
| 1 | b | | | | | | |
| 1 | c | | | | | | |
| 2 E | Enter total number of dependents listed on | lines 1a through 1c | | | | 2 | |
| | If you are married filing a joint claim, enter the number "2" here. Otherwise, enter | | | | | 3 | |
| | Add the amount on line 2 and line 3, and e | | | | | 4 | |
| | <i>Aultiply</i> the amount on line 4 by \$25, and e | | | | | 5 | 00 |
| | Enter the smaller of line 5 or \$100. Also, enter this amount on Form 140PTC, page 1, line 17 | | | | 6 | 00 | |
| 뽀 | → | | | | | | |
| SIGN F | | | | | OCCUPATION | | |
| E SIC | SPOUSE'S SIGNATURE | | DATE | SP | OUSE'S OCCUPATION | | |
| ASI | | | | | | | |
| Щ | PAID PREPARER'S SIGNATURE | DATE | FIRM'S NAME | (PREPARER | S IF SELF-EMPLOYED) |) | |
| Ы | PAID PREPARER'S TIN PAID PREPARE | R'S ADDRESS | | | <u>(</u> PAID PREP |) PÁRER'S PHON | √E NO. |
| | | | nue. PO Box 52 | 138. Phoer | nix, AZ, 85072-2138 | | - |
| | P 10567 (12) | | 140PTC (2012) | , | ·····,···,····,···· | | Page 2 of 2 |

٦

2012 Property Tax Refund (Credit) Claim

NOTICE: If you are age 70 or over and meet certain tests, you may be able to defer the payment of your property taxes on your home. You should contact your county assessor for details. If you defer your property taxes, you cannot claim the property tax credit for those taxes.

Phone Numbers

For more information or help, call one of the numbers listed below.

| Phoenix From area codes 520 and 928, toll-free | (602) 255-3381 (800) 352-4090 |
|---|----------------------------------|
| Hearing impaired TDD user | |
| Phoenix | (602) 542-4021 |
| From area codes 520 and 928, toll-free | (800) 397-0256 |
| For tax rulings, tax procedures, tax forms | and instructions. |

For tax rulings, tax procedures, tax forms and instructions, and other tax information, access our home page at www.azdor.gov.

Purpose of Form

Use Form 140PTC to file an original claim for the property tax credit. If you are claiming the property tax credit, you may also use Form 140PTC to claim a credit for increased excise taxes.

Also, use Form 140PTC to amend a 2012 Form 140PTC. If amending, check box 95 on the top of the form.

Who Can Use Form 140PTC?

File Form 140PTC only if you meet the following.

- 1. You were a resident of Arizona for the whole year. (From January 1, 2012 to December 31, 2012.)
- 2. You were either 65 or older by December 31, 2012, or if you were under age 65, you were receiving Title 16 Supplemental Security Income (SSI) payments during 2012. (You must meet only one of these requirements.)
- 3. Your total household income was less than \$3,751 if you lived alone. If others lived with you, your total household income was less than \$5,501.
- 4. You paid property taxes or rent on your main home in Arizona during 2012. You may also have paid both property taxes and rent for the whole year of 2012. If you only paid rent during 2012, you must have rented for the whole year. You also meet this requirement if one of the following applies.
- You were a resident of a nursing home in Arizona. The nursing home was subject to and paid property taxes. You used your social security or other personal funds to pay the nursing home.
- You were a shareholder of a cooperative corporation in Arizona. The unit that you lived in was your main home during 2012.
- You were a member of a condominium association in Arizona. Your unit was your main home during 2012.

If you meet **all** of 1 through 4 above, you may claim a refund of Arizona property taxes. Complete Form 140PTC to figure your credit.

When Should I File?

Form 140PTC is due by April 15, 2013. File your claim as soon as you can after January 1, but no later than April 15, 2013. You must file this form by April 15, 2013. We will disallow your credit if you do not file on time.

What if I Cannot File on Time?

You may ask for an extension if you know you will not be able to file on time. We can grant an extension for up to six (6) months.

To apply for an extension, file Arizona Form 204. You must file Form 204 by April 15. See Form 204 for details. If you are filing Form 140PTC under an extension, make sure that you check box **82F** on page 1 of the return.

We cannot allow your credit if the U.S. Post Office does not postmark your request by April 15, 2013. You may also use certain private delivery services designated by the Internal Revenue Service (IRS) to meet the "timely mailing as timely filed" rule.

How to File Form 140PTC

If you must file an Arizona tax return (Form 140 or Form 140A), attach the completed Form 140PTC to your return.

If you do not have to file an Arizona income tax return, complete only the Form 140PTC. Mail Form 140PTC to

Arizona Department of Revenue P O Box 52138 Phoenix, AZ 85072-2138

What Must I Attach When I File?

When you file a PTC claim, you must attach certain documents to your claim. Attach all required documents after page 2 of Form 140PTC, using only one staple where shown. If you do not attach the required documents to your PTC claim, the department will disallow your claim. To find out what you must attach, look at the following list. Find the heading(s) that applies to you.

Title 16 Supplemental Security Income (SSI) Recipient

When you file your PTC claim, **you must attach** a statement from the Social Security Administration (SSA).

Attach this statement to the back of your claim. This statement must show all of the following.

- 1. Your name and address
- 2. Your SSN
- 3. The payments you received or are due to receive are Title 16 SSI payments
- 4. The period for which you received or are due to receive Title 16 SSI payment.
- 5. The date the SSA issued the statement

Homeowner

When you file your PTC claim, **you must attach** a copy of a statement showing your property taxes that you **paid in 2012**. Attach this statement to the back of your claim. This statement may be one of the following.

- 1. A copy of your property tax statement from your mortgage company.
- 2. A copy of your paid receipt from your county treasurer.
- 3. Your property tax bill with copies of both the fronts and backs of your canceled checks that were cashed in 2012.

Renter

When you file your PTC claim, **you must attach** a completed Form 201, *Renter's Certificate of Property Taxes Paid.* Attach this statement to the back of your claim. You must get Form 201 from your landlord. You must fill out lines 13 through 15 unless they already contain the correct information. Your landlord must complete and sign the Form 201. The Arizona Form 201 provides your proof of property taxes paid from your rent.

If you own a mobile home but rent the space, complete the Form 140PTC as a renter. Attach a completed Form 201 **and** a statement showing your property taxes you paid in 2012. See the "homeowner" instructions to find out what kind of property tax statement you should attach.

Nursing Home Resident

When you file your PTC claim, **you must attach** a completed Form 201. Attach the Form 201 to the back of your claim.

You must get Form 201 from your nursing home administrator. Your nursing home administrator must complete and sign the Form 201. The nursing home will let you know how much of the amount paid to the nursing home is allocable to rent.

Shareholder of a Cooperative Corporation

When you file your PTC claim, **you must attach** a statement that shows your share of the assessed property taxes. Attach this statement to the back of your claim. You must get this statement from the cooperative corporation. You must also attach one of the following.

- 1. A copy of a statement from the mortgage company showing the corporation's total property tax.
- 2. A copy of the corporation's tax bill stamped "paid."

Member of a Condominium Association

When you file your PTC claim, **you must attach** a statement that shows your share of the assessed property taxes. Attach this statement to the back of your claim. You must get this statement from the condominium association. You must also attach one of the following.

- 1. A copy of a statement from the mortgage company showing the association's total property tax.
- 2. A copy of the association's tax bill stamped "paid."

What if a Claimant Died?

If a claimant died before filing a return for 2012, the taxpayer's spouse or personal representative may file and sign a Form 140PTC for that person.

Enter the word "deceased" after the decedent's name in the address section of the form. Also enter the date of death after the decedent's name.

How do I Claim a Refund for a Deceased Claimant?

If you are claiming a refund, you must complete **Form 131**, *Claim for Refund on Behalf of Deceased Taxpayer*. Attach this form to the **front** of the PTC claim.

General Instructions

Taxpayer Identification Number

Make sure that you enter your SSN on your return. Make sure that all SSNs are clear and correct. You may be subject to a penalty if you fail to include your SSN. It will take longer to process your return if SSNs are missing, incorrect, or unclear.

If you are filing a joint claim, enter your SSNs in the same order as your names. If your name appears first on Form 140PTC, make sure your SSN is the first number listed.

ID Numbers for Paid Preparers

If you pay someone else to prepare your return, that person must also include an ID number where asked.

A paid preparer may use any of the following.

- his or her SSN
- the federal employer identification number for the business

A paid preparer who fails to include the proper numbers may be subject to a penalty.

Line-by-Line Instructions

Line 1 -

Type or print your name in black ink. Include your first name, middle initial and last name. Enter your SSN in the space provided. If filing a joint return, include your spouse's name and SSN.

Line 2 -

Print or type your current address. Include your house or building number and street or rural route. Include your apartment number if you live in an apartment. Include your mobile home lot number if you live in a mobile home.

Make sure you include your home phone number. Include a daytime phone number if your daytime number is not the same as your home number.

Line 3 -

Print or type the name of your city, town, or post office. Also include your state and zip code.

Enter your date of birth in the space provided.

Line 4 -

Check the box marked "Own" if one of the following applies.

- 1. You owned your home on December 31, 2012. You paid property tax during 2012.
- 2. You were a member of a condominium association.

3. You were a shareholder of a cooperative corporation. Check the box marked "Rent" if one of the following applies.

- 1. You were renting a home.
- 2. You were renting an apartment.
- 3. You were renting a mobile home lot.
- 4. You were a nursing home resident.

Line 5 -

Check "Yes" if you were a resident of Arizona for the whole year, (from January 1, 2012, to December 31, 2012.) To qualify for the property tax credit, you must have lived in Arizona for the whole year.

Line 6 -

Check "Yes" if one of the following applies.

- 1. You **paid** property taxes on your main home in Arizona during 2012.
- 2. You **paid** rent on your main home in Arizona for all of 2012.
- 3. You **paid** both rent and property taxes on your main home in Arizona for all of 2012.
- 4. You were a resident of a nursing home in Arizona. That nursing home was subject to and paid property taxes. You used your social security or other personal funds to pay the nursing home.
- 5. You were a shareholder of a cooperative corporation in Arizona. The unit that you lived in was your main home during 2012.
- 6. You were a member of a condominium association in Arizona. Your unit was your main home during 2012.

Line 7 -

Check "Yes" if this is the only PTC being claimed in your household.

NOTE: Arizona law allows only one 140PTC claimant per household per year. If someone else in your household has already filed a 140PTC claim for 2012, do not file this claim. If you have already filed a claim for 2012, do not file another Form 140PTC for 2012, unless you are amending your original claim for 2012.

To qualify for the tax credit, your answers to questions 5 through 7 must be "Yes."

Line 8 -

Check "Yes" if you were 65 or older on December 31, 2012. (You must enter your date of birth in the space provided on line 3 - Box 79.)

Line 9 -

Check "Yes" if you received Title 16 SSI payments in 2012.

NOTE: This is not the normal social security disability. This is for people with limited incomes who are either blind, disabled, or over age 65.

To qualify for the tax credit you must have answered "Yes" to either question 8 or 9.

Income

Turn the form over and complete the "Schedule of Household Income" under Part I.

You must list all income that you, your spouse, and any other member of your household received or earned in 2012.

Anyone who lives in the same dwelling unit as you is a member of your household. Enter the total for each line in column 4.

You must figure the income for each household member. Household income is the total of each household member's income. Enter your income in column 1. If your spouse lived with you, enter your spouse's income in column 2. If you lived with another person, enter that person's income in column 3. If you lived with more than one other person, fill out a separate schedule for each other person.

In the proper column list all income, except as noted below.

Do not include income from the following.

- Social security benefits
- Railroad Retirement benefits
- Workers' Compensation "Loss of Time" insurance payments
- Arizona unemployment insurance payments
- Veteran's disability pensions
- Welfare payments, surplus food, or other relief provided by a governmental agency
- Gifts from non-governmental sources
- Form 140PTC refunds received last year

Line A -

Enter the salaries, wages, tips, etc., received by each member of the household in 2012.

Line B -

Enter all dividend and interest income. Enter all amounts received by each member of the household in 2012. You must include interest income that Arizona does not tax. Interest income that you must enter here includes the following.

- Interest income from federal obligations
- Interest income from Arizona municipalities

Line C -

Enter all of the business and farm income. Enter all business and farm income for each member of the household.

Line D -

For each member of the household combine gains and losses from the sale or exchange of property. If the result is a gain, enter the gain. If the result is a loss, enter only up to a maximum of (\$1,500).

When figuring household income, the maximum net loss of \$1,500 is applicable to *each* household member who had capital gains and losses during the year when the net result for that person resulted in a loss.

Line E -

Enter the income that each member of the household received from pensions and annuities in 2012. You should **not** include income from the following:

- Social security benefits
- Railroad Retirement benefits
- Veteran's disability pensions

You must include income from **all** other pensions and annuities. Pension income that you must enter here includes the following.

• All retirement payments from the federal government, except those listed above

- All retirement payments from the State of Arizona
- All retirement payments from any local government (including police and school districts)
- Any IRA distributions

Line F -

Enter all rent and royalty income received by each member of the household in 2012.

Line G -

Enter all partnership, estate, or trust income received by each member of the household in 2012.

Line H -

Enter all alimony received by each member of the household in 2012.

Line I -

Enter any other income that each member of the household received in 2012. Attach a schedule listing the source of the income for all amounts listed. Some examples of income you should enter here are:

- Strike benefits exempt from tax; and
- Unemployment insurance payments from states other than Arizona.

Line J -

Enter the total of column 4, lines A through I, on line J, column 4, and on the front page, line 10.

To find out more about household income and adjusted gross income for this credit, see the department's tax ruling ITR 92-4 at www.azdor.gov and click on Legal Research then click on Rulings.

Now return to the front of the form.

Line 11a -

If you lived alone, place an "X" in box marked 11a "Schedule I." Look at Schedule I under Part I on the back of the form. Under "Household Income", find the amount you entered on line 10.

Find the amount shown next to your "Household Income" in the "Tax Credit" column. Enter that amount on line 11.

Line 11b -

If you lived with your spouse or one or more other persons, place an "X" in box marked 11b "Schedule II." Look at Schedule II under Part I on the back of the form. Under "Household Income", find the amount you entered on line 10.

Find the amount shown next to your "Household Income" in the "Tax Credit" column. Enter that amount on line 11.

Line 12 - Complete if You Own Your Home

If you owned your home, enter the total amount of property taxes that you **actually** paid in 2012.

If you pay your property taxes in two payments, use only those amounts actually paid in 2012. The following example will show you how to figure these amounts.

Example:

John owns his own home. Every year, John pays his property taxes in two payments. John makes the first payment in October. John makes the second payment in March. To figure how much property tax John paid in 2012, John must look at taxes paid for both 2011 and 2012.

| and 2012. | |
|--|-------|
| John's 2011 property taxes were | \$600 |
| John paid 1/2 of his 2011 property taxes on October 1, 2011 | \$300 |
| John paid the other 1/2 of his 2011 property taxes on March 1, 2012 | \$300 |
| John's 2012 property taxes were | \$700 |
| John paid 1/2 of the 2012 taxes on October 1, 2012 | \$350 |
| John paid the other 1/2 of his 2012 property taxes on March 1, 2013 | \$350 |

During 2012, John paid property taxes for both 2011 and 2012. John paid 2011 taxes of \$300 on March 1, 2012. John also paid 2012 taxes of \$350 on October 1, 2012. John would enter \$650 on line 12. This is the amount John actually paid in 2012.

Line 13 - Complete if You Rented During 2012

If you rented during 2012, enter the amount from Form 201, Part III, Line 15.

Line 14 -

Add lines 12 and 13.

Line 15 - Property Tax Credit

Enter the smaller of line 11 or line 14.

Line 16 -

Complete line 16 if someone else claimed you as a dependent on his or her tax return. Enter the name, address, and SSN of the person who claimed you as a dependent.

NOTE: If you complete line 16, do not complete lines 1 through 6 on Page 2, Part II.

Line 17 -

If you are **not** claimed as a dependent on anyone else's tax return, turn the form over and complete Part II. If you are claimed as a dependent on someone else's tax return, enter zero "0" here.

Page 2, Part II, Credit for Increased Excise Taxes

Lines 1 through 6 -

NOTE: The credit on Part II, line 6 cannot exceed \$100 per household. Do not claim this credit if someone else in your household has already claimed \$100 of the credit.

If someone else in your household has claimed less than \$100, you may claim the credit, if eligible, as long as all credit claims filed from your household do not exceed \$100. **NOTE**: If you were sentenced for at least 60 days of 2012 to a county, state or federal prison, you are not eligible to claim the credit for increased excise taxes for 2012. In this case, do not complete Part II.

Part II, Line 1 -

List your dependents. You may claim this credit for dependents that are residents of Arizona. You cannot claim this credit for a dependent that is an Arizona nonresident. List only those people that qualify as your dependent for federal income tax purposes. Except do not list any dependent that is not an Arizona resident.

Enter the following on line(s) 1a through 1c.

- 1. The dependent's name.
- 2. The dependent's SSN.
- 3. The dependent's relationship to you.
- 4. The number of months the dependent lived in your home during 2012.

For federal income tax purposes, a dependent is either a qualifying child or a qualifying relative. A qualifying child or relative must be a U.S. citizen or resident alien, or a resident of Canada or Mexico. There is an exception for certain adopted children.

To claim a **qualifying child** as a dependent for federal purposes, you must meet the following 5 tests:

- 1. **Relationship test.** The child must be your son, daughter, stepchild, foster child, brother, sister, half brother, half sister, stepbrother, stepsister, or a descendant of any of them.
- 2. Age test. The child must be under age 19 at the end of the year and younger than you, or under age 24 at the end of 2012 if a full-time student (and younger than you), or any age if permanently and totally disabled.
- 3. **Domicile test.** The child must live with you for more than half of the year. Temporary absences for special circumstances, such as for school, vacation, medical care, military service, or detention in a juvenile facility count as time lived at home.
- 4. **Support test.** The child must not have provided over half of his or her own support during the year.
- 5. **Joint Return Test.** If the child is married, the child is not filing a joint federal return for the year, unless that joint return is filed only as a claim for refund.

To claim a **qualifying relative** as a dependent for federal purposes, you must meet the following 4 tests:

- 1. **Relationship Test.** The person must be either your relative or have lived in your home as a member of your household all year. The person cannot be a qualifying child.
- 2. **Joint Return Test.** If the person is married, he or she cannot file a joint federal return unless the return is filed only as a claim for refund and no tax liability would exist for either spouse if they had filed separate returns.
- 3. **Income Test.** The person's gross income must be less than \$3,800.
- 4. **Support Test.** You must have provided over half of the person's total support in 2012.

To learn more about who may be a dependent, see federal publication 501.

Complete Part II, lines 2 through 6 as instructed on the form. Make sure you enter the amount on Part II, line 6 on Form 140PTC, page 1, line 17.

Line 18 -

Enter the number from page 2, Part II, line 2 here.

Line 19 -

Add the amounts on line 15 and line 17. Enter the total. This is your total credit. If you have to file an Arizona Form 140 enter the amount from Form 140PTC, page 1, line 15 on Form 140, page 1, line 31 and enter the amount from Form 140PTC, page 1, line 17 on Form 140, page 1, line 30.

If you have to file an Arizona Form 140A enter the amount from Form 140PTC, page 1, line 15 on Form 140A, page 1, line 30 and enter the amount from Form 140PTC, page 1, line 17 on Form 140A, page 1, line 29.

Direct Deposit of Refund

Complete the direct deposit line if you want us to directly deposit the amount shown on line 19 into your account at a bank or other financial institution (such as a mutual fund, brokerage firm or credit union) instead of sending you a check.

NOTE: Check the box on line 19A if the direct deposit will ultimately be placed in a foreign account. If you check box 19A, do not enter your routing or account numbers.

If this box is checked, we will not direct deposit your refund. We will send you a check instead.

Why Use Direct Deposit?

- You get your refund fast!
- Payment is more secure, there is no check to get lost.
- More convenient. No trip to the bank to deposit your check.
- Saves tax dollars. A refund by direct deposit costs less to process than a check.

NOTE: We are not responsible for a lost refund if you enter the wrong account information. Check with your financial institution to get the correct routing and account numbers and to make sure your direct deposit will be accepted.

Routing Number

MAKE SURE YOU ENTER THE CORRECT ROUTING NUMBER

The routing number must be 9 digits. The first 2 digits must be 01 through 12 or 21 through 32. Otherwise, the direct deposit will be rejected and a check sent instead. On the sample check, the routing number is 250250025.

Your check may state that it is payable through a financial institution different from the one at which you have your checking account.

If so, **do not** use the routing number on that check. Instead, contact your financial institution for the correct routing number to enter here.

Account Number

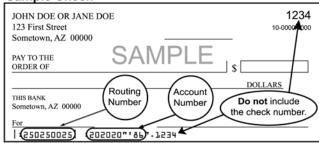
MAKE SURE YOU ENTER THE CORRECT ACCOUNT NUMBER

The account number can be up to 17 characters (both numbers and letters). **DO NOT** include hyphens, spaces or special symbols. Enter the number from left to right and leave any unused boxes blank.

On the sample check below, the account number is 20202086. Be sure **not** to include the check number.

NOTE: *If the direct deposit is rejected, a check will be sent instead.*

Sample Check



Note: The routing and account numbers may be in different places on your check.

Lines 20 through 22 -

Skip lines 20, 21, and 22 if this is your original claim. Complete lines 20, 21 and 22 only if you are amending a 2012 Form 140PTC claim.

Instructions for Amending

Use this form to correct your credit if Form 140PTC is the only form that you have filed. If you filed Form 140 or Form 140A with your 140PTC claim, do not use this form to correct your credit. Instead use Form 140X.

Use the following lines to correct an already filed 2012 Form 140PTC.

Line 20 -

Use the following worksheet to figure the amount to enter on this line.

| 1. | Enter the total credit you received from your original 2012 Form | |
|----|---|----|
| | 140PTC. | \$ |
| 2. | If this is not your first amended | |
| | claim, enter any additional credit | |
| | received from previously filed | |
| | amended 2012 140PTC claims. | \$ |
| 3. | Add lines 1 and 2. Enter the total. | |
| | | \$ |
| 4. | If this is not your first amended | |
| | claim, enter any amount of credit | |
| | you repaid with previously filed | |
| | amended 2012 140PTC claims. | \$ |
| 5. | Subtract line 4 from line 3. Enter | |
| | the result here and on Form | |
| | 140PTC, line 20. | \$ |

Line 21 -

If line 19 is larger than line 20, subtract line 20 from line 19. Enter the difference.

This is the amount of additional credit you will receive as a refund if you owe no other taxes.

Line 22 -

If line 19 is less than line 20, subtract line 19 from line 20. Enter the difference.

This is the amount of the credit that you must repay to the state.

Make your check payable to: Arizona Department of Revenue. Write your SSN on the check. Attach your check to the front of Form 140PTC in the lower left hand corner.

Before Filing

Check to make sure that your math is correct.

Make sure you have attached all required documents. Sign your claim in the space provided on the bottom of the form.

Mail your claim to the address listed on page 1 of these instructions.

If amending a claim for a year before 2012, call the department at one of the phone numbers listed on page 1 of these instructions.

| ARIZONA FORM |
|---------------------|
| 140X |

Individual Amended Income Tax Return



| i) | - | I4UX Individual Amended Income Tax Return | | 2012 | |
|------------|-------------|---|----------|---------------------|----------|
| | | OR \Box Fiscal Year beginning $[M, M, 2, 0, 1, 2]$ and ending $[M, M, 2, 0, Y, Y]$ | | | |
| | ′our 1 | First Name and Middle Initial Last Name Enter You | r So | cial Security No. | |
| | | se's First Name and Middle Initial (<i>if box 4 or 6 checked</i>) Last Name | use' | s Social Security N | No. |
| | 1 | SSN(s). | 400 | | |
| | Curre | nt Home Address - number and street, rural route Apt. No. Daytime Phone (with area code) Home Phone (| with | area code) | |
| | 2 | 94 | | | |
| | 3 | Town or Post Office State ZIP Code | | | |
| _ | <u> </u> | Check a box to indicate both filing and residency status: REVENUE USE ONLY. DO | NOT | MARK IN THIS ARI | EA. |
| corner. | STATUS | 4 Married filing joint return NAME OF QUALIFYING CHILD OR DEPENDENT | | | |
| ft c | S | 5 Head of household | | | |
| upper left | FILING | 6 Married filing separate return: Enter spouse's name and Social Security No. above. | | | |
| aan | 囸 | | | | |
| e to | b S | 8 Resident | | | _ |
| aplo | Ľ. | 9 ∐ Nonresident 10 □ Nonresident active military | | | |
| 2: st | S S D | 11 Part-year resident | | | |
| ge ; | RESIDENCY | 12 Part-year resident active military [81] | 80 | | |
| ä | ┢┷┶ | Exemption – Age 65 or over: Enter number claimed ► 13 15 Exemption – Dependents: Enter number claimed | | ▶ 15 | _ |
| 140X | 14 | Exemption – Blind: Enter number claimed | | | |
| Form | 17 | Federal adjusted gross income | 17 | | 00 |
| er F | 18 | Nonresidents and part-year residents only: Enter Arizona gross income here | 18 | | 00 |
| after | | 18a Arizona Residency: If you checked box 9, 10, 11 or 12 above, <i>divide</i> line 18 by line 17 | | | |
| ents | 19 | Additions to income | 19 | | 00 |
| m | 20 | Subtotal: Residents: Add line 17 and line 19. Nonresidents and part-year residents: Add lines 18 and 19 | 20 | | 00 |
| doc. | 21 | Subtractions from income | 21 | | 00 |
| other | 22 | Arizona adjusted gross income: Subtract line 21 from line 20. | 22 | | 00 |
| oro | 23 | Deductions | 23 | | 00 00 |
| lles | 24 | Personal exemptions Arizona taxable income: Subtract lines 23 and 24 from line 22 | 24 25 | | 00 |
| nedt | 25 | Tax from tax table: Table X or Y (140, 140NR or 140PY) Optional Table (140, 140A or 140EZ) | 25 | | 00 |
| Z scl | 27 | Tax from recapture of credits from Arizona Form 301, Part II, line 35 | 27 | | 00 |
| Id A. | 28 | Subtotal of tax: Add lines 26 and 27 | 28 | | 00 |
| al ar | 29 | Family income tax credit (Arizona residents only) | 29 | | 00 |
| er | 30 | Credits from Arizona Form 301, Part II, line 68; or Forms 310, 321, 322 or 323 | 30 | | 00 |
| d fed | 31 | Credit type: Enter form number of each credit claimed | | | |
| uire | 32 | Subtract lines 29 and 30 from line 28 | 32 | | 00 |
| req | 33 | Clean Elections Fund Tax Credit for donations made prior to August 2, 2012. See instructions | 33 | | 00 |
| anv | 34 | Balance of tax: Subtract line 33 from line 32. If line 33 is more than line 32, enter "zero" | 34 | | 00 |
| Place | 35 | Payments (withholding, estimated, or extension) | 35 | | 00 00 |
| 4 | 36 | Increased Excise Tax Credit (Arizona residents only) | 36 37 | | 00 |
| | 37 38 | Other refundable credits | 38 | | 00 |
| | 39 | Payment with original return plus all payments after it was filed | 39 | | 00 |
| ΔPE | 40 | Total payments and refundable credits: Add lines 35 through 39. | 40 | | 00 |
| | 41 | Overpayment from original return or as later adjusted. See instructions | 41 | | 00 |
| ž | 42 | Balance of credits: Subtract line 41 from line 40 | 42 | | 00 |
| ш | 43 | OVERPAYMENT: If line 34 is less than line 42, subtract line 34 from line 42 | 43 | | 00 |
| TER | 44 | Amount of line 43 to be applied to 2013 estimated tax. If zero, enter "0" | 44 | | 00 |
| н | 45 | REFUND: Subtract line 44 from line 43. If less than zero, <i>enter amount owed on line 46</i> | 45 | | 00 |
| NEN | | Direct Deposit of Refund: Check box 45A if your deposit will be ultimately placed in a foreign account; see instructions. 45A | | | |
| PAYN | | 98 Savinas | | | |
| E P | | AMOUNT OWED: If line 34 is more than line 42, <i>subtract</i> line 42 from line 34, and <i>enter the amount owed</i> | 46 | | 00 |
| PLE | 47 | Check box 47 if this amended return is the result of a net operating loss, and enter the year the loss was incurred | 47 | □ <u>2,0,Y,Y</u> | - |
| T A | | | | | |

Be sure to write your SSN on payment and attach to this page where indicated at left.

| Your Name (as shown on page 1) | Your Social Security No. |
|--------------------------------|--------------------------|
| | |

PART I: Dependent Exemptions

Complete Part I only if you are making a change to the number of dependents you are claiming on line 15. Even if not making a change, *enter the total number you are claiming* on page 1, line 15. Do not list yourself or your spouse as dependents on line 15.

| | | | | - | | | OF MONTHS | | |
|-----------|---|-----------|----------|-------------|---------------------|-----------|---------------------------|-----|--------|
| A1 | FIRST AND LAST NAME: | SOCIA | AL SECUR | RITY NO. | RELATIONSHIP | | N YOUR HOME IRING 2012 | ADD | DELETE |
| | | | | | | | | | |
| | | | | | | | | | |
| | | | | | | | | | |
| | | | | | | | | | |
| A2 | If adding dependents, enter the name of any dependent | ent added | above w | ho does not | qualify as a depend | ent on yo | our federal returr | ו: | |
| | | | | | | | | | |

A3 If adding dependents, enter the name of any dependent added above not claimed as a dependent on your federal return due to education credits:

PART II: Qualifying Parents or Grandparents (Arizona residents only)

Complete Part II only if you are making a change to the number of qualifying parents or grandparents you are claiming on page 1, line 16. Even if not making a change, *enter the total number you are claiming* on page 1, line 16.

| | | NO. OF MONTHS LIVED IN YOUR HOME | | | | | |
|----------------------|------|-------------------------------------|----------|--------------|-------------|-----|--------|
| FIRST AND LAST NAME: | SOCI | AL SECUI | RITY NO. | RELATIONSHIP | DURING 2012 | ADD | DELETE |
| | | | | | | | |
| | | | | | | | |
| | | | | | | | |

PART III: Income, Deductions, and Credits

On Part III, column (a), *list the items you are changing*. In column (b), enter the amount claimed on your original return or most recent amended return. In column (c), enter the amount of the change. In column (d), enter the corrected amount for the item you are changing.

| (a) | (b) | (c) | | (d) |
|------|-----------------|-----------------|----|------------------|
| | ORIGINAL AMOUNT | AMOUNT TO | | |
| ITEM | REPORTED | ADD OR SUBTRACT | 0 | CORRECTED AMOUNT |
| | \$.00 | \$.00 | \$ | .00 |
| | \$.00 | \$.00 | \$ | .00 |
| | \$.00 | \$.00 | \$ | .00 |
| | \$.00 | \$.00 | \$ | .00 |

PART IV: Reason for the Change - give the reason for each changed listed in Part III

| PART V: | Name and Address on Original Return | |
|---------|-------------------------------------|--|

If your name and address is the same on this amended return as it was on your original return, write "same" on the line below

| Name | Num | ber and Street, R.R. | | Apt. No. | City, | Town or | Post Office | State | ZIP Cod |
|---|--------------|----------------------|-----------|--------------|----------|---------|-------------------|-----------|------------|
| | | | | | | | | | |
| I have read this return and true, correct and complete | | | | | | | | | |
| YOUR SIGNATURE | | | DATE | 0 | CCUPA | TION | | | |
| SPOUSE'S SIGNATURE | | | DATE | SI | POUSE | 'S OCCL | IPATION | | |
| PAID PREPARER'S SIGNATI | JRE | DATE | FIRM'S NA | ME (PREPAREF | R'S IF S | ELF-EM | PLOYED) | | |
| PAID PREPARER'S TIN | PAID PREPARE | R'S ADDRESS | | | | | () PAID PREPAR | RER'S PHO | DNE NO. |
| you are sending a payment with this i you are expecting a refund or owe no | | | | | | | Box 52138 P | hoenix A7 | 85072-2138 |

2012 Individual Amended Income Tax Return

Phone Numbers

| For additional information or help, call or listed below. | e of the numbers |
|---|------------------|
| Phoenix | (602) 255-3381 |
| From area codes 520 and 928, toll-free | (800) 352-4090 |
| Hearing impaired TDD user | |
| Phoenix | (602) 542-4021 |
| From area codes 520 and 928, toll-free | (800) 397-0256 |
| For tax rulings, tax procedures, tax forms and other tax information, access our | |

and other tax information, access our home page a www.azdor.gov.

Who Should Use Form 140X?

Use the 2012 Arizona Form 140X to correct an individual income tax return (Form 140, 140A, 140EZ, 140PY, or 140NR) **for taxable year 2012, only**. If you are amending a return for any other tax year, you should use the amended return (140X) that is available for that specific tax year. For example, if you are amending your return for tax year 2010, use the 2010 Arizona Form 140X.

The department will compute the interest and either include it in your refund or bill you for the amount due.

Form 140X will be your new tax return. This return will change your original return to include the new information. The entries you make on Form 140X are the entries you would have made on your original return had it been done correctly.

NOTE: Do not use Form 140X to change an earlier filed Form 140PTC. To change an earlier filed Form 140PTC, use the Form 140PTC for the year you are changing. Do not use Form 140X to change an earlier filed Form 140ET. To change an earlier filed Form 140ET, use the Form 140ET for the year you are changing.

You cannot amend an estimated payment penalty when you reduce your tax on an amended return, unless you file your amended return after filing your original return, but before the due date of that original return.

For more information on this topic, see Individual Income Tax Ruling ITR 02-4 at www.azdor.gov.

What Will I Need To Complete Form 140X?

To complete Form 140X, you will need the following.

- A copy of the 2012 tax return you are amending, including supporting forms, schedules and worksheets.
- Any notices you received from the Internal Revenue Service (IRS) or the department for the tax year you are amending.
- Instructions for the return you are amending. If you have any questions about income items, deductions, or exemptions, you should refer to the 2012 instructions for your original return. If you do not have the instructions for the form you are amending, you can find them online at the website shown above.

Allow 8 to 12 weeks for your Form 140X to process.

When Should I File an Amended Return?

You can file Form 140X only after filing an original return.

You should file your amended return *after* your original return has processed. If you are filing Form 140X for a refund, you must generally file within four years from the date you filed the original return.

If you amend your federal return for 2012, you must also file an Arizona Form 140X for 2012. You must file the Form 140X within 90 days of the final determination of the IRS.

If the IRS makes a change to your federal taxable income for 2012, you must report that change to Arizona. You may use one of the following two options to report this change.

Option 1

You may file a Form 140X. If you choose this option, you must amend your Arizona return within 90 days of the final determination of the IRS. Attach a complete copy of the federal notice to your Form 140X.

Option 2

You may file a copy of the final federal notice with the department within 90 days of the final determination of the IRS. If you choose this option, you must include a statement in which you must:

1. Request that the department recompute your tax; and

2. Indicate if you agree or disagree with the federal notice.

If you do not agree with the federal notice, you must also include any documents that show why you do not agree.

If you choose option 2, mail the federal notice and any other documents to

Arizona Department of Revenue Attention: Individual Income Audit 1600 W. Monroe Phoenix, AZ 85007-2650

When Should I Pay any Tax Owed?

Payment is due in full at the time you file your amended return. If paying by check, please make your check payable to Arizona Department of Revenue. Be sure to enter your SSN on the front of your check.

To make an electronic payment, visit www.aztaxes.gov.

What if a Taxpayer Died?

If you are a surviving spouse amending a joint return, enter the word "Deceased" after the decedent's name. Also enter the date of death after the decedent's name. Sign your name. Write "Filing as Surviving Spouse" in the area for the deceased spouse's signature. (If someone else serves as personal representative for your spouse's estate, he or she must also sign the return.)

If a refund is due, complete Arizona Form 131, *Claim for Refund on Behalf of Deceased Taxpayer*. Attach this form to the **front** of your amended return.

Penalties

We will impose a late payment penalty on your amended return if **all** of the following apply.

- You file your amended return after the due date of your original return.
- There is tax due on your amended return.
- You do not pay that tax when you file the amended return.

Even if you do pay the tax due when you file your amended return, we may impose a late payment penalty if any of the following apply.

- You are under audit by the department.
- The department has requested or demanded that you file an amended income tax return.
- The total additional tax you owe is a substantial underpayment. You have a substantial underpayment if the amount due is at least 10% of the actual tax liability for the tax year or \$2,000.

We will also impose a late filing penalty if you did not file your original return on time. These penalties apply to taxes due and remaining unpaid after the due date of the original return. Combined late filing and late payment penalties can go up to 25% of the unpaid tax.

Interest

We charge interest on any tax not paid by the due date even if you have an extension. We charge interest from the original due date to the date of payment. The Arizona rate of interest is the same as the federal rate. Contact one of the phone numbers listed on page 1 for the current interest rate.

General Instructions

NOTE: You must round dollar amounts to the nearest whole dollar. If 50 cents or more, round up to the next dollar. If less than 50 cents, round down.

The line numbers on the Arizona Form 140X do not match the line numbers on Arizona's individual income tax forms. The proper line on which to enter your change(s) will depend on the nature of the change.

To decide where to enter your changes, use the line descriptions from your original return. To help you, we have included some examples, starting on page 8 of these instructions. If you still need some help, call one of the numbers listed on page 1.

For specific information about tax rates, additions, subtractions, exemptions or deductions, see the form instructions for the year you are amending.

Tax Year

File this form to amend only a 2012 tax return. If you are amending a return for a fiscal year, check the fiscal year box and enter the beginning and ending dates of the fiscal tax year.

Entering Your Name, Address, and Social Security Number (SSN)

Please type or print your name, SSN, and current address.

If you are filing a joint amended return, enter your SSNs in the same order as your first names and in the same order as shown on your original return.

If your name appears first on the return, make sure your SSN is the first number listed.

If you are changing from a separate return to a joint return and your spouse did not file an original return, enter your name and SSN first. If you are changing your filing status from married filing separate to married filing joint, you must include your spouse's name and SSN on the second line 1.

Make sure that you put your SSN on every return, statement, or document that you file with the department. Make sure that all SSNs are clear and correct.

You may be subject to a penalty if you fail to include your SSN. It may take longer to process your return if SSNs are missing, incorrect, or unclear.

ID Numbers for Paid Preparers

If you pay someone to prepare your return, that person must also include an ID number where requested.

A paid preparer may use any of the following.

- his or her SSN
- the EIN for the business

A paid preparer who fails to include the proper numbers may also be subject to a penalty.

Filing Status

Check the box for the filing status you are using on this amended return.

Changing from a joint return to a separate return

If you have an amount due from the joint return that you want to amend, you must pay that amount before you can change your filing status to separate. If we have issued a proposed assessment for that joint return, you must also pay that amount before you can change your filing status.

Changing from a separate return to joint return

If you or your spouse have an amount due from a separate return that you want to amend, you must pay that amount before you can change your filing status to married filing joint. If we have issued a proposed assessment for either separate return, you must also pay that amount before you can change your filing status.

If you and your spouse are changing from separate returns to a joint return, begin by combining the amounts from your return as originally filed or as previously adjusted (either by you or the department) and the amounts from your spouse's return as originally filed or adjusted. Then make your changes to the combined amounts.

If your spouse did not file an original return, include your spouse's income, deductions, credits, etc., to determine the amounts to enter on the appropriate lines of this form.

Generally, if you file a joint return, both you and your spouse have joint and several liability. This means both of you are responsible for the tax and any interest or penalties due on the return, as well as any amount that may become due later. If one spouse does not pay the tax due, the other may have to.

Both of you must sign and date Form 140X.

Residency Status

Check the box for the residency status you are using on this amended return.

| If you are filing this amended return as a: | Check Box | See the following form instructions for the return you are amending |
|---|--------------|--|
| Full year resident | 8 | 140 |
| Nonresident | 9 | 140NR |
| Nonresident Active Military | 10 | 140NR |
| Part-Year Resident | 11 | 140PY |
| Part-Year Resident Active Military | 12 | 140PY |

Exemptions

Write the number of exemptions you are claiming in boxes 13, 14, 15, and 16. **Do not put a checkmark**.

Include the exemption amounts with your subtractions from income on line 21. For exemption amounts, see the instructions for the form you are amending.

Line 13 -

On line 13, enter the number of age 65 or over exemptions you are claiming on this amended return.

Line 14 -

On line 14, enter the number of blind exemptions you are claiming on this amended return.

Line 15 -

On line 15, enter the number of dependent exemptions you are claiming on this amended return. If you are making a change to the number of dependents you are claiming on line 15, you must also complete Part I on page 2 of Form 140X.

NOTE: Do not include yourself or your spouse as dependents on line 15.

Line 16 - Arizona Residents Only

On line 16, enter the number of qualifying parent or grandparent exemptions you are claiming on this amended return. If you are making a change to the number of qualifying parents or grandparents you are claiming on line 16, you must also complete Part II on page 2 of Form 140X. To see who is a qualifying parent or grandparent, see the instructions for the form you are amending.

Line-by-Line Instructions

Line 17 - Federal Adjusted Gross Income

Enter your correct federal adjusted gross income.

NOTE: If you were a nonresident or a part-year resident for the year you are amending, you must enter your federal adjusted gross income on line 17, then enter your Arizona gross income on line 18.

Line 18 - Arizona Gross Income - Nonresidents and Part-Year Residents Only

Skip line 18 if you were a full year resident for the year you are amending (you checked box 8).

Complete line 18 if you were a nonresident or a part-year resident for the year you are amending (you checked box 9, 10, 11 or 12).

If required to complete line 18, enter your corrected Arizona gross income. For information about how to figure your Arizona gross income, see Form 140PY or Form 140NR.

Line 18a - Arizona Residency Percentage

If you completed line 18, divide the amount on line 18 by the amount on line 17. Enter the percentage.

If you are a nonresident or a part-year resident, you will use this percentage to prorate exemption amounts and the standard deduction amount when required.

Line 19 - Additions to Income

If you have no additions, enter zero.

If you have additions to income, enter the corrected amount of additions to income. For a list of items that must be added to income, see the 2012 instructions for the form you are amending.

Line 20 - Subtotal

Full Year Residents

If you were a full year resident for 2012 (you checked box 8), add line 17 and line 19. Enter the total.

Nonresidents and Part-Year Residents

If you were a nonresident or a part-year resident for 2012 (you checked box 9, 10, 11 or 12), add line 18 and line 19. Enter the total.

Line 21 - Subtractions From Income

NOTE: You may only subtract those items for which statutory authority exists. Without such authority you cannot take a subtraction. For a list of items that may be subtracted from income, see the instructions for the form you are amending.

If you are claiming age 65 or over, blind, dependents, or qualifying parent or grandparent exemptions, include the amounts for these exemptions on line 21.

If you have no subtractions or exemptions for age 65 or over, blind, dependents, and qualifying parents or grandparents, enter zero here.

Enter any subtractions from income and exemption amounts for age 65 or over, blind, dependents, and qualifying parents or grandparents you are taking on this amended return.

Line 22 - Arizona Adjusted Gross Income

Subtract line 21 from line 20. Enter the difference.

Line 23 - Deductions

Standard Deduction

If you are taking the standard deduction on this amended return check box 23S. Enter your standard deduction on line 23.

For standard deduction amounts see the instructions for the form you are amending. If you originally filed Form 140EZ, see the Form 140 instructions for the standard deduction amounts.

NOTE: Nonresident individuals who claim the standard deduction, must prorate the deduction by the percentage which the taxpayer's Arizona gross income is of the taxpayer's federal adjusted gross income. This will in effect prorate the standard deduction between income taxable to Arizona and income not taxable to Arizona. Only that portion of the deduction allocable to income taxable to Arizona is allowed. To figure the correct amount of standard deduction, see the 2012 Form 140NR instructions.

Itemized Deductions

If you are claiming itemized deductions on this amended return, check box 23I. Enter your itemized deductions on line 23.

If you are changing itemized deduction amounts, be sure to attach a copy of the corrected Arizona Schedule A. Also attach a copy of your corrected federal Schedule A.

For allowable itemized deductions, see the 2012 instructions for the form you are amending.

Line 24 - Personal Exemptions

Do not enter amounts for dependent, blind, age 65 or over, or qualifying parent or grandparent exemptions. You must enter these amounts on line 21.

Enter the correct amount of personal exemption you are claiming on this amended return. You can find the personal exemption amounts in the instructions for the year you are amending. If you originally filed Form 140EZ, see the Form 140 instructions for 2012 for the personal exemption amounts.

Line 25 - Arizona Taxable Income

Subtract lines 23 and 24 from line 22. Enter the difference.

Line 26 - Tax

Compute your tax. Use the proper tax table. Enter the correct tax on line 26. You can find the 2012 tax tables in the instructions for the form you are amending. You can view the instructions on our website at www.azdor.gov.

Line 27 - Tax From Recapture of Credits From Form 301

Enter the amount of recapture tax from Form 301, Part II, line 35. If you do not have a tax from recapture of tax credits, enter zero.

Attach a copy of your corrected Form 301.

Line 28 - Subtotal of Tax

Add lines 26 and 27. Enter the total.

Line 29 - Family Income Tax Credit (Arizona Residents Only)

If you are eligible for the credit, enter the amount of family income tax credit you are claiming on this amended return.

For details about the family income tax credit, see the 2012 instructions for the form you are amending.

Line 30 - Nonrefundable Credits From Arizona Form 301 or Forms 310, 321, 322, and/or 323, if Form 301 is Not Required

Enter your credits from Form 301, Part II, line 68; or Forms 310, 321, 322, and 323 that you are claiming on this amended return.

If you were required to complete Form 301, attach Form 301, (and supporting documents) filed with your original return. If this is the first time you are claiming the credits, you must complete an Arizona Form 301, if required. You must attach Form 301 along with the required supporting documents to your amended return.

Line 31 - Credit Type

If you entered an amount on line 30, write the form number(s) of the credit(s) from Arizona Form 301, Part I.

| nun | number(s) of the credit(s) from Arizona Form 301, Part I. | | | | | |
|-----|--|--------------------------|--|--|--|--|
| | If you are claiming: | Enter form number: | | | | |
| 1. | Enterprise Zone Credit | 304 | | | | |
| 2. | Environmental Technology Facility Credit | 305 | | | | |
| 3. | Military Reuse Zone Credit | 306 | | | | |
| 4. | Recycling Equipment Credit | 307 | | | | |
| 5. | Credit for Increased Research Activities - Individuals | 308 | | | | |
| 6. | Credit for Taxes Paid to Another State or Country | 309 | | | | |
| 7. | Credit for Solar Energy Devices | 310 | | | | |
| 8. | Agricultural Water Conservation System Credit | 312 | | | | |
| 9. | Pollution Control Credit | 315 | | | | |
| | Credit for Solar Hot Water Heater Plumbing Stub Outs and Electric Vehicle Recharge Outlets | 319 | | | | |
| 11. | Credit for Employment of TANF Recipients | 320 | | | | |
| 12. | That Provide Assistance to the Working Poor | 321 | | | | |
| 13. | Credit for Contributions Made or Fees Paid to Public Schools | 322 | | | | |
| 14. | School Tuition Organizations | 323 | | | | |
| 15. | Equipment Credit | 325 | | | | |
| 16. | Credit for Donation of School Site | 331 | | | | |
| 17. | Credits for Healthy Forest Enterprises | 332 | | | | |
| | Credit for Employing National Guard Members | 333 | | | | |
| | Motion Picture Credits | 334 | | | | |
| | Credit for Solar Energy Devices - Commercial or Industrial Applications | 336 | | | | |
| | Credit for Investment in Qualified Small Businesses | 338 | | | | |
| | Credit for Water Conservation Systems | 339 | | | | |
| 23. | Credit for Donations to the Military Family Relief Fund | 340 | | | | |
| 24. | Renewable Energy Production Tax Credit | 343 | | | | |
| 25. | 1 | 344 | | | | |
| 26. | Credit for New Employment | 345 | | | | |
| 27. | Additional Credit for Increased Research Activities for Basic Research Payments | 346 | | | | |
| 28. | Credit for Qualified Health Insurance Plans | 347 | | | | |
| 29. | Credit for Contributions to Certified School Tuition Organizations | 348 | | | | |

Line 32 -

Subtract lines 29 and 30 from line 28. Enter the difference.

Line 33 - Clean Elections Fund Tax Credit

Enter the amount of Clean Elections Fund tax credit you are claiming on this amended return for donations made during 2012, but prior to August 2, 2012.

If this is the first time you are claiming this credit for the tax year, use the worksheet from the Form 140, 140A, 140EZ, 140PY, or 140NR instructions to figure your credit.

Line 34 - Balance of Income Tax

Subtract line 33 from line 32. Enter the difference. If line 33 is more than line 32, enter zero.

Line 35 - Payments (Withholding, Estimated, Extension)

Enter the total amounts of Arizona income tax withheld, estimated income tax payments, and payments made with an extension request reported on your original (or most recent amended) return for 2012.

You may use the following worksheet to help you figure the amount of these payments that you should enter on line 35.

| | Payment Worksheet | | | | | | |
|----|--|-----------------|--------|--|--|--|--|
| C | Payments Withholding, Est., Ext.) | Date of Payment | Amount | | | | |
| 1. | Estimated Payment 1 | | | | | | |
| 2. | Estimated Payment 2 | | | | | | |
| 3. | Estimated Payment 3 | | | | | | |
| 4. | Estimated Payment 4 | | | | | | |
| 5. | Extension Requ | iest Payment | | | | | |
| 6. | Arizona incom Form(s) W-2 | | | | | | |
| 7. | Add lines 1 th total here and a page 1, line 35. | | | | | | |

NOTE: *Do not include payments sent with original return here. You should enter those amounts on line 39.*

Line 36 - Increased Excise Tax Credit (Arizona Residents Only)

If you qualify to take the increased excise tax credit, enter the correct amount of credit you are claiming on line 36. If this is the first time you are claiming this credit for 2012, use the worksheet from the 2012 Form 140, 140A, 140EZ, or 140PY instructions for 2012 to figure your credit.

If you are amending an increased excise tax credit claimed on Form 140ET, use the 2012 Form 140ET to amend that claim. In this case, do not use Form 140X.

Line 37 - Property Tax Credit (Arizona Residents Only)

If you claimed the property tax credit on your original return, enter the amount claimed on your original return. If you are making an adjustment to the credit, be sure to attach copies of your Form 140PTC, or Form 201. Also attach all supporting documents filed with the original return.

NOTE: Use Form 140X to adjust a previously filed credit only if you claimed the credit using Form 140 or Form 140A. Use Form 140PTC if you were not required to file an Arizona income tax return for 2012. If you did not claim a credit on your original return, you may not claim it on Form 140X, unless you file Form 140X by the due date of your original return.

Line 38 - Other Refundable Credits

If you claimed a refund of the increased research activities credit from Form 308-I, for 2012, enter that credit here.

If you claimed a refund of the renewable energy industry credit from Form 342, for 2012, enter that credit here.

Enter the correct amount you are claiming on this amended return.

If you have credits from more than one form, enter the total from all credit forms here.

If you enter an amount on this line, be sure you check the box or boxes to show which credits you are claiming. Also, be sure to attach the credit form (Form 308-I or 342) to your return when you file.

Line 39 - Payment With Original Return (Plus All Additional Payments After it Was Filed)

You may use the following worksheet to help you figure the amount of the payments that you should enter on line 39.

| NOTE: <i>Do not include payments reported on line 35 here.</i> | | | | | | | |
|---|-----------------------------------|-----------------|--------|--|--|--|--|
| | Payment Worksheet | | | | | | |
| | Payments | Date of Payment | Amount | | | | |
| | (Other) | | | | | | |
| 1. | Payment | | | | | | |
| | with original | | | | | | |
| | return | | | | | | |
| 2. | Payment | | | | | | |
| 3. | Payment | | | | | | |
| 4. | Payment | | | | | | |
| 5. | | | | | | | |
| | total here and also on Form 140X, | | | | | | |
| | page 1, line 39. | | | | | | |
| | | | | | | | |

Line 40 - Total Payments and Refundable Credits

Add lines 35 through 39.

Also, do the following if you computed your tax under Arizona's claim of right provisions.

- 1. Write "A.R.S. § 43-1029" and the amount of the prior year tax reduction in the space to the left of your total payment amount.
- 2. Include the credit for the prior year tax reduction in the total entered on line 40.
- 3. Attach a schedule explaining the amounts repaid and the computation of the prior year tax reduction.

For more information on Arizona's claim of right provisions, see Individual Income Tax Procedure ITP 95-1 by visiting www.azdor.gov and click on Procedures.

Line 41 - Overpayment From Original Return

If your original (or most recent amended) return for 2012 resulted in an overpayment of taxes, enter the overpayment amount.

On your original return, you reported this amount on the following lines.

| 2012 Income Tax Return | | | |
|------------------------|------|--|--|
| Form | Line | | |
| 140 | 35 | | |
| 140A | 33 | | |
| 140EZ | 18 | | |
| 140PY | 37 | | |
| 140NR | 35 | | |

NOTE: If the department changed amounts on your original return, use the changed amounts. If the department changed amounts on an earlier filed amended return, use those amounts.

Your overpayment may have been distributed or applied by one of the following means.

- 1. You have received all or a portion of the overpayment in the form of a refund.
- 2. You may have applied all or a portion of the overpayment to your next year's estimated income taxes.
- 3. You may have applied all or a portion of the overpayment to one of the voluntary gifts specified on the Arizona income tax return.
- 4. All or a portion of your refund may have been paid to a government agency, court, county, or an incorporated city or town for an obligation owed to that court, county, city, town or agency (e.g., prior year taxes, child support, etc.).

Regardless of how the overpayment was distributed or applied, enter the overpayment amount.

Line 42 - Balance of Credits

Subtract line 41 from line 40. Enter the difference.

Line 43 - Overpayment

If line 34 is less than line 42, subtract line 34 from line 42 and enter the difference.

Line 44 - Amount of Line 43 to be Applied to 2013 Estimated Taxes

If you are filing this amended return prior to the original due date of your 2013 return and you want all or part of the amount on line 43 applied to your 2013 estimated taxes, enter that amount. If you want all of the amount on line 43 refunded, enter zero.

Line 45 - Refund

Subtract line 44 from line 43. Enter the difference. If you owe money to any Arizona state agency, court, county, incorporated city or town and certain federal agencies, your refund may go to pay some of the debt.

Tax Tip: If you change your address before you get your refund, let the department know. Write to: Refund Desk, Arizona Department of Revenue, 1600 W Monroe, Phoenix AZ 85007. Include your SSN in your letter.

Direct Deposit of Refund

Complete the direct deposit line if you want us to directly deposit the amount shown on line 45 into your account at a bank or other financial institution (such as a mutual fund, brokerage firm or credit union) instead of sending you a check.

NOTE: Check the box on line 45A if the direct deposit will ultimately be placed in a foreign account. If you check box 45A, do not enter your routing or account numbers. If this box is checked, we will not direct deposit your refund. We will send you a check instead.

NOTE: We are not responsible for a lost refund if you enter the wrong account information. Check with your financial institution to get the correct routing and account numbers and to make sure your direct deposit will be accepted.

Routing Number

MAKE SURE YOU ENTER THE CORRECT ROUTING NUMBER.

The routing number must be 9 digits. The first 2 digits must be 01 through 12 or 21 through 32. Otherwise, the direct deposit will be rejected and a check sent instead. On the following sample check, the routing number is 250250025.

Your check may state that it is payable through a financial institution different from the one at which you have your checking account. If so, **do not** use the routing number on that check. Instead, contact your financial institution for the correct routing number to enter here.

Account Number

MAKE SURE YOU ENTER THE CORRECT ACCOUNT NUMBER.

The account number can be up to 17 characters (both numbers and letters). **DO NOT** include hyphens, spaces or special symbols. Enter the number from left to right and leave any unused boxes blank. On the sample check that follows the account number is 20202086. Be sure **not** to include the check number.

Sample Check

| JOHN DOE OR JANE D 123 First Street | OE | | 1234 10-0000 |
|--|-------------------|-------------------|-------------------------------------|
| Sometown, AZ 00000 | | | — / |
| PAY TO THE ORDER OF | SAN | /IPLE | \$ |
| THIS BANK Sometown, AZ 00000 | Routing Number | Account Number | Do not include the check number. |
| For (250250025) (200 | 2020"' 46''. | | |

Note: The routing and account numbers may be in different places on your check.

Line 46 - Amount Owed

If line 34 is more than line 42, you owe additional tax. Subtract line 42 from line 34 and enter the difference. You may pay only with a check, electronic check, money order, or credit card. The department will bill you for any interest and penalty due.

Check or money order

NOTE: Attach your check or money order to the front of your return in the lower left hand corner where indicated. Please do not send cash.

Make your check payable to Arizona Department of Revenue. Write your SSN on the front of your check or money order.

The department cannot accept checks or money orders in foreign currency. You must make payment in U.S. dollars.

Electronic payment from your checking or savings account

You can make an electronic payment from your checking or savings account to pay your balance due. There is no fee to use this method. To make an electronic payment, go to www.aztaxes.gov and click on the "Make a Payment" link. The "E-Check" option in the "Payment Method" drop-down box will debit the amount from the checking or savings account that you specify. If you make an electronic payment from your checking or savings account, you will receive a confirmation number. **Please keep this confirmation number as proof of payment.**

Credit card payment

You can pay with your Discover, MasterCard, Visa, or American Express credit card. Go to www.aztaxes.gov and click on the "Make a Payment" link and choose the credit card option. This will take you to a third party vendor site (provider). The provider **will charge** you a convenience fee based on the amount of your tax payment. The provider will tell you what the fee is during the transaction; you will have the option to continue or cancel the transaction. If you complete the credit card transaction, you will receive a confirmation number. **Please keep this confirmation number as proof of payment.**

Line 47 - Net Operating Loss Carryback Question

If you are filing this amended return as a result of a net operating loss carryback, check the box on line 47 and enter the tax year in which the net operating loss was incurred. This may speed up the processing of your refund.

Page 2 Instructions

Part I Dependent Exemptions

NOTE: *Complete Part I only if you are making a change to the number of dependents you are claiming on line 15.*

Line A1

On Part I, line A1, only enter the names of people you are either adding or deleting as a dependent. Enter that dependent's name, SSN, relationship and the number of months that person lived in your home during 2012.

If you are adding this person as a dependent, put a checkmark in the "Add" column. If you are deleting this person as a dependent, put a checkmark in the "Delete" column.

Line A2

If you are adding a person as a dependent on line A1, and that person does not qualify as a dependent on your federal return, enter the name of that person on Part I, line A2.

Line A3

If you are adding a person as a dependent on line A1, and you did not claim that person as a dependent on your federal return due to education credits, enter the name of that person on Part I, line A3.

For details about who qualifies to be claimed as a dependent, see the instructions for the form you are amending.

Part II Qualifying Parent or Grandparent Exemption

Arizona Residents Only

NOTE: Complete Part II only if you are making a change to the number of qualifying parents or grandparents you are claiming on line 16.

On Part II, only enter the names of people you are either adding or deleting as a qualifying parent or grandparent. Enter that person's name, SSN, relationship and the number of months that person lived in your home 2012. If you are adding this person as a qualifying parent or grandparent, put a checkmark in the "Add" column. If you are deleting this person as a qualifying parent or grandparent, put a checkmark in the "Delete" column.

For details about who qualifies to be claimed as a qualifying parent or grandparent, see the instructions for the form you are amending.

Part III Income, Deductions, and Credits

Explanation of Changes

We need to know what items you are changing on this amended return. We also need to know the amount of each change.

Column (a)

In column (a), list each item you are changing.

Column (b)

In column (b), enter the amount reported on your original return or the most recently amended return for the tax year you are amending. If the department changed amounts on your original return, use the changed amounts. If the department changed amounts on an earlier filed amended return, use those amounts.

Column (c)

In column (c), enter the amount you are adding to **or** subtracting from the column (b) amount.

Column (d)

In column (d), enter the corrected amount (b+c=d **or** b-c=d).

Part IV - Reason for Changes

We need to know why you are filing Form 140X. For example, did you

- Receive a notice from the IRS that changed your federal return?
- Amend your federal income tax return?
- Forget to claim a tax credit?
- Forget to claim a subtraction from income?
- Forget to make an addition to income?
- Forget to claim an exemption?

In Part IV, let us know the reason for each change. List the line reference from page 1 for which you are reporting a change. Give the reason for each change and attach any supporting document required. If you received a notice from the IRS, include a copy of that notice.

Part V - Name and Address on Original Return

Enter the name and address used on your original return. (If they are the same, write "SAME".)

Examples for Completing Form 140X

The following examples show how to complete Parts I, II, III and IV on page 2 of Form 140X. The examples also show how amounts should be entered on the proper lines on page 1 of Form 140X.

Example 1

Sue, a full year resident, forgot to claim a dependent on her 2012 original return. Sue is filing this amended return to claim that dependent. Sue's son Joe was away at college and Sue did not claim him on her federal income tax return so that Joe could claim a federal education credit. Because Sue is adding a dependent exemption, Sue must complete Part I of page 2 of Form 140X. Sue would complete Part I as follows:

Part I

| A1 Name | SSN | Relation -ship | No. of months lived in home | Add | Delete |
|--------------|-------------|-------------------|---|-----|--------|
| Joe Smith | 111-11-1111 | Son | 3 | Х | |

A2 If adding dependents, enter the name of any dependent added above who you did not claim as a dependent on your federal return due to education credits.

Joe Smith

Part III

Sue would complete Part III as follows:

| (a) | (b) | (c) | (d) |
|-----------|--------------------------------|-----------------------------------|---------------------|
| Item | Original Amount Reported | Amount to Add or (Subtract) | Corrected Amount |
| Dependent | 0 | \$2,300 | \$2,300 |

Part IV

Sue would complete Part IV as follows:

Line 21, subtractions from income increased to reflect dependent not claimed on original return.

Form 140X, page 1

When Sue completes page 1 of Form 140X, Sue would include the additional exemption amount of \$2,300 on line 21, "Subtractions from Income". When Sue filed her original return she did not have any subtractions from income, so when she completes this Form 140X, Sue will enter \$2,300 (0 + \$2,300) on Form 140X, page 1, line 21.

Example 2

Jane, a full year resident, received a Form 1099INT showing interest income of \$1,500 after she filed her original 2012 return. Jane is filing this amended return to report that interest income.

Jane's original return, reported a federal adjusted gross income of \$50,000, which included \$2,500 of interest income.

Part III

Jane would complete form 140X, page 2, Part III as follows:

| (a) | (b) | (c) | (d) |
|--------------------|--------------------------------|-----------------------------------|---------------------|
| Item | Original Amount Reported | Amount to Add or (Subtract) | Corrected Amount |
| Interest Income | \$2,500 | \$1,500 | \$4,000 |

Part IV

Because the interest income would be included in Jane's federal adjusted gross income, Jane would complete Part IV as follows:

Line 17, federal adjusted gross income increased by interest income reported on additional Form 1099INT.

Form 140X, page 1

When Jane completes page 1 of Form 140X, Jane would include this interest income in her federal adjusted gross income reported on page 1, line 17. On Jane's original return, she reported a federal adjusted gross income of \$50,000. On this amended return, Jane will report a federal adjusted gross income \$51,500 (\$50,000 +\$1,500).

Example 3

Sam, a full year resident, took a subtraction from income for Arizona state retirement income on his original 2012 return for \$3,500. Sam is filing this amended return to claim the allowable subtraction of \$2,500.

Part III

Sam would complete Part III as follows.

| (a) | (b) | (c) | (d) |
|----------------------------|--------------------------------|-----------------------------------|---------------------|
| Item | Original Amount Reported | Amount to Add or (Subtract) | Corrected Amount |
| Subtraction from income | \$3,500 | (\$1,000) | \$2,500 |

Part IV

Sam would complete Part IV as follows:

Line 21, subtractions from income decreased to reflect the allowable subtraction for Arizona state retirement claimed on original return.

Form 140X, page 1

When Sam completes page 1 of Form 140X, Sam would enter \$2,500 (\$3,500 - \$1,000) on line 21.

Instructions Before Mailing

- Sign your return and mail it to the address listed below. If you are filing a joint amended return, both you and your spouse must sign.
- Be sure you enter your home telephone number in the space provided on the front of your return. If your daytime telephone number is not the same as your home number, also enter a daytime number.
- Check to make sure that your math is correct. A math error can cause delays in processing your return.
- Make sure your **NAME** is on the return.
- Write your SSN on the front of your check. Attach your check to the front of your return in the lower left hand corner where indicated.

The Department of Revenue may charge you \$25 for a check returned unpaid by your financial institution.

- Check the **boxes** to make sure you have filled in any that apply to you.
- Make certain you have attached **all** required documents and/or schedules.

Filing Your Return

Before you mail your return, make a copy of your return. Also make a copy of any schedules that you are sending in with your return. Keep the copies for your records. Be sure that you mail the original and not a copy.

The department cannot accept checks or money orders in foreign currency. You must make payment in U.S. dollars.

To avoid delays, if you are amending more than one tax return, please use a separate envelope for each return.

Where Should I Mail My Amended Return?

Make sure you put enough postage on your envelope.

If you are sending a payment with this return, mail the amended return to

Arizona Department of Revenue PO Box 52016 Phoenix, AZ 85072-2016

If you are expecting a refund, or owe no tax, or owe tax but are not sending a payment, mail your amended return to

Arizona Department of Revenue PO Box 52138 Phoenix, AZ 85072-2138

How Long to Keep Your Return

You must keep your records as long as they may be needed for the administration of any provision of Arizona tax law.

Generally, this means you must keep records that support items shown on your return until the period of limitations for that return runs out.

The period of limitations is the period of time in which you can amend your return to claim a credit or refund or the department can assess additional tax.

A period of limitations is the limited time after which no legal action can be brought. Usually, this is four years from the date the return was due or filed.

In some cases, the limitation period is longer than four years. The period is six years from when you file a return if you underreport the income shown on that return by more than 25%. The department can bring an action at any time if a return is false or fraudulent, or you do not file a return.

To find out more about what records you should keep, get federal Publication 552 at www.irs.gov.

Calling the Department

Your tax information on file with the department is confidential. If you want the department to discuss your tax matters with someone other than yourself, you must authorize the department to release confidential information to that person.

You may use Form 285, *General Disclosure/Representation Authorization Form*, to authorize the department to release confidential information to your appointee. See Form 285 for details

THIS PAGE INTENTIONALLY LEFT BLANK

ARIZONA FORMRequest for Innocent Spouse Relief and200Separation of Liability and Equitable Relief

Do not file with your tax return.

Do not use Form 200 to make an injured spouse claim. You are an injured spouse if your share of an overpayment shown on your joint return was, or is expected to be, applied against your spouse's past-due state taxes, child support or spousal maintenance, or debts owed to another Arizona state agency, the IRS, or a court. If you are an injured spouse, see the note on page 1 of the instructions.

| Your First Name and Middle Initial | | Last Name | | Your Social Security No. | |
|---|------------------|-----------|------------------|--------------------------|--|
| Current Home Address - number and street, rural route | Apartment Number | | Daytime Pho (| ne No. (optional)) | |
| City, Town or Post Office | State | Zip Code | | , | |

Part I Type of Relief. You must complete this part for each tax year.

IMPORTANT: You must have filed an Arizona income tax return for each year for which you are requesting relief.

Tax Year 1 Tax Year 2 Tax Year 3* 1 Enter each tax year you want relief. It is important to enter the correct year. For example, if the department used your 2010 income tax refund to pay a 2008 tax amount you jointly owned, enter tax year 2008, not tax year 2010 1 2 Check the box for each year you would like a refund if you qualify for relief. You Π П Π may be required to provide proof of payment. See instructions 2 3 For each year, check the box for the type of relief claimed. See the instructions before you check any boxes on lines 3a through 3c. Also be sure to attach all required statements for the type of relief you are requesting. Check all that apply: \Box \Box **3a** Separation of Liability..... 3a 3b Innocent Spouse Relief..... 3b П П 3c Equitable Relief..... 3c Yes No No Yes No Yes 4 Did you file a joint return for the tax year listed on line 1?..... П 4 * If you want relief for more than 3 years, attach a separate schedule.



ATTACHMENTS REQUIRED:

- If you were granted relief by the IRS, please attach a copy of the IRS letter.
- Attach a copy of your completed federal Form 8857.
- Sign Form 200 on page 5.
- Mail to the address shown below.

Mail Form 200 to:

Arizona Department of Revenue • Individual Income Tax Audit Room 520, Attention Form 200 1600 West Monroe • Phoenix, AZ 85007-2650

Continued on page 2 \rightarrow

П

| Your Name (as shown on page 1) | Your Social Security No. |
|--------------------------------|--------------------------|
| | |

If you need more room to write your answer to any question, attach more pages. Write your name and social security number on the top of each page you attach.

| Part | II Information About You and Your Spous | se (or for | mer spouse) | | |
|------|---|------------|------------------|--------------------------------|---|
| 5 | Spouse's (or former spouse's) Current Name | | | Social Security No. (if known) | |
| | Current Home Address - number and street, rural route | | Apartment Number | Daytime Phone No. | |
| | City, Town or Post Office | State | Zip Code | |) |

6 What is the current marital status between you and the person on line 5? Check one box:

| | ☐ Married and still living together. | | |
|--------|--------------------------------------|--|----|
| | Married and living apart since: | [M,M] D $[Y,Y,Y]$ Y | |
| \geq | ☐ Widowed since: | M,M,D,D,Y,Y,Y,Y). <i>Attach a photocopy</i> of the death certificate and will if one exists. | |
| nents | Legally separated since: | [M,M]D,D]Y,Y,Y,Y]. Attach a photocopy of your entire separation agreement | t. |
| | Divorced since: | M.M.D.D.Y.Y.Y.Y. Attach a photocopy of your entire divorce decree. | |

NOTE: A divorce decree stating that your former spouse must pay all taxes does not necessarily mean you qualify for relief.

7 What was the highest level of education you had completed when the return(s) were filed? If the answers are *not* the same for all tax years, *explain*.

High school diploma, equivalent, or less

□ Some college

College degree or higher. List any degrees you have:

List any college-level business or tax-related courses you completed:

Explain:

8 Were you a victim of spousal abuse or domestic violence during any of the tax years you want relief? If the answers are *not* the same for all tax years, *explain*.

☐ Yes. *Attach a statement* to explain the situation and *when* it started. Provide photocopies of any documentation, such as police reports, a restraining order, a doctor's report or letter, or a notarized statement from someone who was aware of the situation.

🗌 No.

9 Did you sign the return(s)? If the answers are *not* the same for all tax years, *explain*.

☐ Yes. If you were forced to sign under duress (threat of harm or other form of coercion), *check this box:* ☐. See instructions.
 ☐ No. Your signature was forged. See instructions.

10 When any of the returns were signed, did you have a mental or physical health problem, or do you have a mental or physical health problem now? If the answers are *not* the same for all tax years, *explain*.



☐ Yes. *Attach a statement* to explain the problem and *when* it started. Provide photocopies of any documentation, such as medical bills or a doctor's report or letter.

🗌 No.

| Your Name (as shown on page 1) | Your Social Security No. |
|--------------------------------|--------------------------|
| | |

If you need more room to write your answer to any question, attach more pages. Write your name and social security number on the top of each page you attach.

Part III Your Financial and Return Preparation Involvement

11 How were you involved with preparing the returns? *Check all that apply and explain,* if necessary. If the answers are *not* the same for all tax years, *explain*:

You filled out or helped fill out the returns.

You gathered receipts and cancelled checks.

☐ You gave the tax documents (such as Forms W-2, 1099, etc.) to the person who prepared the returns.

- You reviewed the returns before they were signed.
- You did not review the returns before they were signed. *Explain below.*
- You were not involved in preparing the returns.
- Other:

Explain how you were involved: _____

12 When the returns were signed, were you concerned that any of the returns were incorrect or missing information? *Check all that apply and explain,* if necessary. If the answers are *not* the same for all tax years, *explain*:

You knew something was incorrect or missing, but you said nothing.

- ☐ You knew something was incorrect or missing and asked about it.
- ☐ You did not know anything was incorrect or missing. *Explain:* _____
- **13** When any of the returns were signed, what did you know about the income of the person on line 5? If the answers are *not* the same for all tax years, *explain:*

You knew that person had income.

List each type of income on a separate line. (Examples are wages, social security, gambling winnings, or self-employment business income.) Enter each tax year and the amount of income for each type listed. If you don't know any details, *enter*, *"I don't know."*

| Type of Income | Who paid it to that person? | Tax Year 1 | Tax Year 2 | Tax Year 3 |
|----------------|-----------------------------|------------|------------|------------|
| | | \$ | \$ | \$ |
| | | \$ | \$ | \$ |
| | | \$ | \$ | \$ |

You knew that person was self-employed and you helped with the books and records.

☐ You knew that person was self-employed and *you did not help* with the books and records.

You knew that person had no income.

- You *did not know* if that person had income.
 - Explain:
- 14 When the returns were signed, did you know any amount was owed to the department for those tax years? If the answers are *not* the same for all tax years, *explain*.

Yes. Explain when and how you thought the amount of tax reported on the return would be paid:

No. Explain:

| Your Name (as shown on page 1) | Your Social Security No. |
|--------------------------------|--------------------------|
| | |

| 15 | When any of the returns were signed, were you having financial problems (<i>for example, bankruptcy or bills you could not pay</i>)? It the answers are <i>not</i> the same for all tax years, <i>explain</i> . |
|----|---|
| | Yes. Explain: |
| | □ No. |
| | Did not know. |
| | Explain: |
| 16 | For the years you want relief, how were you involved in the household finances? <i>Check all that apply.</i> If the answers are <i>not</i> the same for all tax years, <i>explain.</i> |
| | ☐ You knew the person on line 5 had separate accounts. |
| | ☐ You had joint accounts but you had limited use of them or did not use them. <i>Explain below.</i> |
| | ☐ You used joint accounts. You made deposits, paid bills, balanced the checkbook, or reviewed the monthly bank statements. |
| | ☐ You made decisions about how money was spent. For example, you paid bills or made decisions about household purchases |
| | You were not involved in handling money for the household. |
| | Other: |
| | Explain anything else you want to tell us about your household finances: |
| | |
| 17 | Has the person on line 5 ever transferred assets (money or property) to you? Property includes real estate, stocks, bonds, or other property to which you have title. See instructions. |
| | ☐ Yes. <i>List</i> the assets and the dates they were transferred. <i>Explain why</i> the assets were transferred. |

🗌 No.

| Your Name (as shown on page 1) | Your Social Security No. |
|--------------------------------|--------------------------|
| | |

If you need more room to write your answer to any question, attach more pages. Write your name and social security number on the top of each page you attach.

Part IV Your Current Financial Situation

18 Tell us the number of people currently in your household: Adults

Children

19 Tell us your current average monthly income and expenses for your entire household. If family or friends are helping to support you, include the amount of support as gifts under Monthly Income. Under Monthly Expenses, enter all expenses, including expenses paid with income from gifts.

| Monthly Income | Amount | Monthly Expenses | Amount |
|--|----------|---|----------|
| | | Federal, state, and local taxes deducted from | |
| Gifts | \$ | your paycheck | \$ |
| | | | |
| Wages (gross pay) | \$ | Rent or mortgage | \$ |
| | | | |
| Pensions | \$ | Utilities | \$ |
| | | | • |
| Unemployment | \$ | Telephone | \$ |
| | ¢ | | ¢ |
| Social security | \$ | Food | \$ |
| Government assistance, such as housing, | | | |
| food stamps, grants | \$ | Car expenses, payments, insurance etc | \$ |
| | | | |
| Alimony | \$ | Medical expenses, including medical insurance | \$ |
| | | | |
| Child support | \$ | Life insurance | \$ |
| | ¢ | | A |
| Self-employment business income | \$ | Clothing | \$ |
| Rental income | \$ | Child care | \$ |
| Rental income | Ψ | | Ψ |
| Interest and dividends | \$ | Public transportation | \$ |
| | • | | Ψ |
| Other income, such as disability payments, | | Other expenses, such as real estate taxes, | |
| gambling winnings, etc. List the type below: | | child support, etc. List the type below: | |
| - | ¢ | _ | ¢ |
| Туре: | \$ | Туре: | \$ |
| Туре: | \$ | Туре: | \$ |
| туре | Ψ | туре | Ψ |
| Туре: | \$ | Туре: | \$ |
| .) | · • | .,,,,,,,,,,,,,,,,,,,,,,,,,,,,,,,,,,,,,, | Ť |
| Total Monthly Income | \$ | Total Monthly Expenses | \$ |

Please provide any other information you want us to consider in determining whether it would be unfair to hold you liable for the 20 tax:

CAUTION: By signing this form, you understand that, by law, we must contact the person on line 5. See instructions for line 5.

| HERE | | | are true, correct and con | | any accompanying schedules and of preparer (other than taxpayer) is | | |
|--------|-------------|--------------------------|---------------------------|-----------------|--|---------------------------|------|
| E SIGN | > | YOUR SIGNATURE | | DATE | | | |
| LEASI | | PAID PREPARER'S SIGNATUR | E | DATE | FIRM'S NAME (PREPARER'S IF SE | ELF-EMPLOYED) | - |
| ٩ | | PAID PREPARER'S TIN | PAID PREPARER'S ADD | RESS | | PAID PREPARER'S PHONE NO. | _ |
| ADOR | 101 | 180 (12) | | AZ Form 200 (20 | 12) | Page 5 o | of 5 |

THIS PAGE INTENTIONALLY LEFT BLANK

Phone Numbers

| For more information or help, call one of t below. | he numbers listed |
|--|-------------------|
| Phoenix | (602) 255-3381 |
| From area codes 520 and 928, toll-free | (800) 352-4090 |
| Hearing impaired TDD user | |
| Phoenix | (602) 542-4021 |
| From area codes 520 and 928, toll-free | (800) 397-0256 |
| | (800) 397-0256 |

For tax rulings, tax procedures, tax forms and instructions, and other tax information, access our home page at www.azdor.gov.

General Information

We know that some of the questions on this form involve sensitive subjects, but we need this information to determine whether you qualify for relief.

Purpose of Form

Use Form 200 to request relief from liability for tax, plus related penalties and interest, that you think only your spouse (or former spouse) should pay.

You may be allowed one or more of these three types of relief.

- Separation of liability
- Innocent spouse relief, or
- Equitable relief.

To be eligible for relief, you must have filed a joint return for the year(s) for which you are requesting relief.

You do not need to figure the tax, interest, and penalties that qualify for relief. We will figure these amounts for you.

NOTE: Do not use Form 200 to make an injured spouse claim. You are an injured spouse if your share of an overpayment shown on your joint return was, or is expected to be, applied against your spouse's past-due state taxes, child support or spousal maintenance, or debts owed to another Arizona state agency.

If you are an injured spouse, you may be entitled to receive a refund of your share of the overpayment. For information about amounts held for:

- 1. **Past-due state taxes**, call one of the phone numbers listed on this page.
- 2. *Child support or spousal maintenance*, contact the *Arizona Department of Economic Security.*
- 3. Another Arizona state agency, contact that agency.
- 4. The IRS, contact the IRS.
- 5. A court, contact that court.
- 6. An Arizona city or town, contact that city or town.

When and Where to File

File Form 200 as soon as you become aware of an unpaid tax liability that you think your spouse (or former spouse) should pay. The following are some of the ways you may become aware of such a liability.

- We have examined your tax return.
- We sent you a notice.

Do not file Form 200 with your tax return. Mail Form 200 to

Arizona Department of Revenue Individual Income Tax Audit, Room 520 Attention Form 200 1600 W Monroe Phoenix, AZ 85007-2650

Mail Form 200 to the above address, even if you are working with a department employee due to an audit, an appeal or collection.

What Happens After You File Form 200

We will review your form to make sure it is complete. We will contact your spouse or former spouse to ask if he or she wants to take part in the process. Once we have all of the information needed to make a decision, we will send a determination letter to you and your spouse or former spouse. If you or your spouse does not appeal the decision within 90 days, the decision will become final.

Refunds Under Relief

The amount that may be refunded may be limited by the statute of limitations. In the following situations, you are eligible to receive a refund of certain payments you made.

Underpaid tax. If you are granted relief for an underpaid tax, you are eligible for a refund of separate payments that you made. You are not eligible for refunds of payments made with the joint return, joint payments, or payments that your spouse (or former spouse) made. For example, withholding tax and estimated tax payments cannot be refunded because they are considered joint payments made on the joint return.

Understated tax. If you are granted relief for an understated tax, you are eligible for a refund of certain payments made under an installment agreement that you entered into with the department if you have not defaulted on the installment agreement. Only installment payments made after the date you filed Form 200 are eligible for a refund.

Line-by-Line Instructions

Note: You must have filed an Arizona income tax return for each year for which you are requesting relief.

You must complete lines 1 through 4 of Form 200. When you complete lines 3a through 3c, be sure to read the instructions for those lines. Be sure you complete any required statements for the type of relief you are requesting. Also be sure you attach those required statements to Form 200 when you submit it. See the instructions for lines 3a through 3c to determine what statements you must attach to Form 200.

If you completed federal Form 8857, you only need to complete lines 1 through 4 of Arizona Form 200. You may skip lines 5 through 20. In this case, do the following.

- Check the box to indicate you completed federal Form 8857.
- Attach all required statements for the type of relief you are requesting.

- Attach a copy of your completed federal Form 8857.
- Sign Form 200 on page 5 of the form.
- Mail Form 200 to the address shown on page 1 of Form 200.

NOTE: If you were granted relief by the IRS, please attach a copy of the IRS letter to your Form 200.

Part I - Type of Relief

Line 1 - Relief Year(s)

Enter each tax year you want relief. If you are asking for relief for more than one tax year, you need to file only one Form 200. If you are asking for relief for more than three tax years, you must attach a separate schedule.

Line 2 - Are You Asking for a Refund?

Check the box for each year you would like a refund, if you qualify for relief. You may have to provide proof of payment.

We will only refund payments you made with your own money. You must provide proof that you made the payment with your own money. Examples of proof are a copy of your bank statement or a canceled check. No proof is required if your individual refund was used by the department to pay tax you owed on a joint tax return for another year.

Lines 3a through 3c - Type of Relief Being Claimed

You may request innocent spouse relief for an understatement of tax no matter how small the amount. If you are divorced, separated, or no longer living with your spouse, you may request separation of liability between you and your spouse (or former spouse) for an understatement of tax on a joint return. Also, the department will consider your request for equitable relief in situations where it would be unfair to hold you liable for tax that should be paid only by your spouse (or former spouse).

On lines 3a through 3c, check the box for the type of relief you are claiming. Check all boxes that apply. Before, you check the box(es) for the type of relief you are claiming, you should understand the following terms.

- Joint and several liability
- Understatement of tax
- Underpayment of tax

Joint and Several Liability

Joint and several liability applies to all joint returns. This means that both you and your spouse (or former spouse) are liable for any underpayment of tax (tax shown on a return but not paid) plus any understatement of tax that may become due later. This is true even if a divorce decree states that your former spouse will be responsible for any amounts due on previously filed joint returns. Form 200 allows you to request that joint and several liability not apply to part or all of any unpaid tax.

Understatement of Tax

An understatement of tax, or deficiency, is the difference between the total amount of tax that the department determines should have been shown on the return, and the amount that actually was shown on the return.

Underpayment of Tax

An underpayment of tax is tax that is properly shown on the return, but not paid.

Community Property Laws

You must generally follow community property laws when filing a tax return, if you are married. Generally, community property laws require you to allocate community income and expenses equally between both spouses. However, community property laws are not taken into account in determining whether an item belongs to you or your spouse (or former spouse) for purposes of requesting any relief from liability.

Line 3a - Separation of Liability

If you filed a joint return for the year(s) entered on line 1, you may be able to separate liability for any **understatement** of tax on the return(s) between you and your spouse (or former spouse). You can request to do so if you and that person:

- Are no longer married, or
- Are legally separated, or
- Have lived apart at all times during the 12-month period prior to the date you file Form 200.

| NOTE: A | widow | or | widower | is | considered | no | longer |
|----------|-------|----|---------|----|------------|----|--------|
| married. | | | | | | | |

Even if you meet the above requirements, the department

will not grant your request for separation of liability if any of the following applies.

- You and your spouse transferred assets as part of a fraudulent scheme.
- At the time you signed your joint return (unless signed under duress), you had actual knowledge that items giving rise to the deficiency and allocable to your spouse were incorrect.
- You transferred property to your spouse (or former spouse) just to avoid tax or the payment of tax.

Requesting Separation of Liability

If you are asking for separation of liability, check the box on line 3a.

Required attachment (even if you attached a completed federal Form 8857).

If you checked box 3a, attach a statement to Form 200 that shows the total amount of the understatement of tax. For each item that resulted in an understatement of tax, explain whether the item is attributable to you, your spouse (or former spouse), or both of you. For example, unreported income earned by your spouse (or former spouse), would be allocated to that person. An overstated deduction of home mortgage interest on a home you owned jointly that was paid from a joint checking account would generally be allocated equally between both of you.

Line 3b - Innocent Spouse Relief

If you qualify for separation of liability, you may not need to request innocent spouse relief. The amount of relief allowed by requesting separation of liability will usually be equal to or greater than the amount allowed by requesting innocent spouse relief. However, you may still request innocent spouse relief, if you wish.

You may be allowed innocent spouse relief if all of the following apply.

- You filed a joint return for the year(s) entered on line 1.
- There is an **understatement** of tax on the return(s) that is due to erroneous items of your spouse (or former spouse).
- You can show that when you signed the return(s) you did not know and had no reason to know that the understatement of tax existed (or the extent to which the understatement existed).
- Taking into account all the facts and circumstances, it would be unfair to hold you liable for the understatement of tax.

Erroneous Items

Erroneous items are either of the following.

- 1. **Unreported income.** This is any gross income item received by your spouse that is not reported.
- 2. **Incorrect deduction, credit, or basis.** This is any improper deduction, credit, or property basis claimed by your spouse.

The following are examples of erroneous items.

- 1. The expense for which the deduction was taken was never made. For example, your spouse deducted \$10,000 of advertising expenses on federal Schedule C, but never paid for any advertising.
- 2. The expense does not qualify as a deductible expense. For example, your spouse claimed a business fee deduction of \$10,000 that was for the payment of state fines: fines are not deductible.
- 3. No legal argument can be made to support the deductibility of the expense. For example, your spouse claimed \$4,000 for security costs related to a home office, which were actually veterinary and food costs for your family's two dogs.

Any income, deduction, or credit is an erroneous item if **all** of the following apply.

- It is omitted from or incorrectly reported on the joint return.
- It is attributable to your spouse (or former spouse).
- It results in an understatement of tax.
- You did not know and had no reason to know about the understatement or the extent of it (see **Partial Innocent Spouse Relief** next).

Partial Innocent Spouse Relief

If you knew about any of the erroneous items, but not the full extent of the item(s), you may be allowed relief for part of the understatement. Explain in the statement you attach to Form 200, how much you knew and why you did not know, and had no reason to know, the full extent of the item(s).

Requesting Innocent Spouse Relief

If you are asking for innocent spouse relief, check the box on line 3b.

Required attachment (even if you attached a completed federal Form 8857).

If you checked box 3b, attach a statement to Form 200 explaining why you believe you qualify. The statement will vary depending on your circumstances, but should include **all** of the following.

- The amount and a detailed description of each erroneous item, including why you had no reason to know about the item or the extent to which you knew about the item.
- The amount of the understatement of tax for which you are liable and are seeking relief.
- Why you believe it would be unfair to hold you liable for the understatement of tax.

Line 3c - Equitable Relief

You may be allowed equitable relief if, taking into account all the facts and circumstances, it would be unfair to hold you liable for any understatement or underpayment of tax that should be paid only by your spouse (or former spouse).

You can be allowed equitable relief only for an underpayment of tax, or part or all of any understatement of tax that does not qualify for either separation of liability or innocent spouse relief. You should request separation of liability or innocent spouse relief for any understatement of tax; unless you are sure you are not eligible. The department will consider equitable relief if it determines that innocent spouse relief and separation of liability do not apply.

Requesting Equitable Relief

If you are asking for equitable relief, check the box on line 3c.

Required attachment (even if you attached a completed federal Form 8857).

If you checked box 3c, attach an explanation of why you believe it would be unfair to hold **you** liable for the tax instead of your spouse (or former spouse). If you are attaching a statement for separation of liability or innocent spouse relief, include only the additional information you believe supports your request for equitable relief.

Part II - Information About You and Your Spouse (or Former Spouse)

Line 5 -

The department must contact your spouse or former spouse. There are no exceptions, even for victims of spousal abuse or domestic violence.

We will inform your spouse or former spouse that you filed Form 200 and will allow him or her to participate in the process. If you are asking for relief from joint and several liability on a joint return, we must also inform him or her of our determination regarding your request for relief.

To protect your privacy, we will not disclose your personal information like your current name, address or phone number. We will not disclose information about your employer, your income or assets, or any other information that does not relate to making a determination about your request for relief from liability.

On line 5, enter the current name and SSN of the person to whom you were married at the end of the year(s) listed on line 1. If the name of your spouse (or former spouse) shown on that year's tax return(s) is different from the current name, enter it in parentheses after the current name. For example: Joan Oak (formerly Joan Pine). Enter the current address and phone number if you know it.

Lines 6 through 10 -

Answer questions 6 through 10.

Part III - Your Financial and Return Preparation Involvement

Lines 11 through 17 -

Answer questions 11 through 17.

By law, if a person's name is signed to a return, it is presumed to be signed by that person. You must prove that your signature on the joint return was forged or that you signed under duress (threat of harm or other form of coercion). Attach a statement explaining why you believe your signature was forged or why you signed under duress.

Forged Signature

Your signature on a joint return is considered to be forged if it was not signed by you and you did not authorize (give tacit consent) the signing of your name to the return.

Tacit Consent

Tacit consent means that, based on your actions at the time the joint return was filed, you agreed to the filing of the joint return. You may be considered to have given tacit consent if any of the following apply.

- You gave tax information (such as Forms W-2 and 1099) to your spouse.
- You did not object to the filing.
- You did not have a valid reason to refuse to file jointly.
- There was an apparent advantage to you in filing a joint return.

We will also consider whether you filed joint returns with your spouse or former spouse in prior years and whether you filed a separate income tax return for that year.

Signed Under Duress

You are considered to have signed under duress (threat of harm or other form of coercion) if you were unable to resist demands to sign the return and you would not have signed the return except for the constraint applied by your spouse or former spouse. The duress must be directly connected with the signing of the joint return.

Part IV - Your Current Financial Situation

Lines 18 through 20 -

Complete lines 18 through 20.

Sign and Date Form 200 -

Sign Form 200 in the space provided. We cannot consider your Form 200 if you do not sign it. If you do not sign it, we will return it to you. Also be sure to date it.

Paid Preparer Must Sign Form 200 -

Anyone that you pay to prepare Form 200 for you must sign the Form 200 in the space provided. The preparer must give you a copy of the completed Form 200 for your records. Someone who prepares Form 200 but does not charge you should not sign Form 200.

If you pay someone else to prepare your Form 200, that person must also include an ID number where requested.

A paid preparer may use any of the following.

- his or her SSN
- the EIN for the business

A paid preparer who fails to include the proper ID numbers may be subject to a penalty.

ARIZONA FORM 201

Renter's Certificate of Property Taxes Paid

Use Form 201 if you rented in 2012 and are claiming the property tax credit. This certificate shows what portion of your rent money went to pay taxes. Your landlord or designated agent must sign and complete this form in order for you to qualify for your credit. **USE BLACK INK ONLY.**

HOW TO USE THIS FORM

Homeowners:

1. If you own the home you live in, **do not** use this form. Homeowners claiming a property tax credit rebate **must** send a statement of property taxes paid rather than this form. *See Form 140PTC instructions.*

Renters Seeking a Tax Rebate on Form 140PTC:

- 1. Ask your landlord to complete Part II of this form.
- 2. Complete Parts I and III if you qualify. See instructions.
- 3. Use this information to complete your Form 140PTC.
- 4. Attach this certificate to your Form 140PTC and keep a copy for your tax records.

IMPORTANT: For 2012, be sure to have your landlord complete this form well before **April 15** or request an extension to protect the credit. Landlords may not have the information immediately available.

Part I: To be Completed by Tenant

| First Name and Initial - also give spouse's name and initial | Last Name | Social Security Number |
|--|-----------|------------------------|
| | | |

Part II: To be Completed by Your Landlord

| 2 | Number and Street Address | | | | | | |
|----|---|--|--------------------|----------|--|--|--|
| 2 | City | County | State | ZIP Code | | | |
| 3 | Business Name of Rental Pro | perty (if applicable) | | | | | |
| 4 | | | | | | | |
| | Number and Street Address | | | | | | |
| 5 | City | County | State | ZIP Code | | | |
| 6 | | County | Otate | | | | |
| | | | L | 1 | | | |
| 7 | If any of your tenants received rent subsidies in 2012, <i>check this box</i> | | | | | | |
| 8 | If the property was exempt | t from property tax during 2012, check to | his box | | | | |
| - | | nts may not claim the property tax credi | | | | | |
| 9 | If you occupy any portion | of the property you rent or lease to othe | rs check this hav | | | | |
| 3 | in you occupy any portion of | in the property you rent or lease to other | 13, CHECK III3 DOX | | | | |
| 10 | Enter property tax factor | | | 10 | | | |
| | re of Responsible Pa | | | | | | |

| 11 | SIGNATURE OF OWNER, LESSOR, OR MANAGER OF RENTAL PROPERTY | DATE |
|----|---|---|
| 12 | PRINT OR TYPE NAME OF SIGNING PARTY | () OWNER'S OR PROPERTY MANAGER'S PHONE NUMBER (for verification of information only) |

Part III: Tenant Claiming Property Tax Credit Must Complete Part III

| 13 | Enter total rents paid in 2012 not including subsidies | 13 | .00 |
|----|---|----|-----|
| 14 | Enter property tax factor from Part II, line 10 | 14 | • |
| 15 | Multiply line 13 by line 14. Enter the result here and on Form 140PTC, line 13. This is the | | |
| | amount of rent which constitutes property taxes | 15 | .00 |
| | | | |

Notice to Landlord

If your tenant requests a Form 201, you must provide that tenant with Form 201 to comply with Arizona law (Arizona Revised Statutes § 43-1072). You must complete and sign the Form 201 before you give the form to your tenant.

Part I - To Be Completed By the Tenant

Use black ink only. Type or print your first name, middle initial and last name. Make sure you write your social security number (SSN) in the space provided.

Part II - To Be Completed By the Landlord or the Designated Agent

The landlord or the landlord's agent must complete Part II of this form and furnish the form to the tenant. The tenant will need the information in Part II to claim the property tax credit.

Lines 1, 2, and 3 -

Use black ink only. Type or print your name, address, and ZIP code.

Lines 4, 5, and 6 -

Type or print the business name. Also type or print the address of the rental property.

Line 7 -

Check the box on line 7 if one or more of your tenants received a rent subsidy from federal, state, or local government.

NOTE: Public housing operated by the city, county, state, or qualified charitable institutions that do not pay property taxes will report a property tax factor of zero on line 10. Add any rent (or property tax) paid by a government agency (i.e., HUD, Arizona Department of Economic Security, etc.) to the rent received from the tenant to calculate the property tax factor.

For more information, see Arizona Department of Revenue Income Tax Ruling ITR 94-6. To get a copy of this ruling, visit our web site at www.azdor.gov.

Line 8 -

Check the box on line 8 if the property was **exempt** from property tax during 2012. If you check this box, tenants may not claim the property tax credit on any form or schedule.

Line 9 -

Check the box on line 9 if **you** occupy any portion of the property **you** rent or lease to others.

Line 10 -

The landlord must provide a property tax factor to each tenant requesting a Form 201. Use the following formula to calculate the factor.

<u>Total property tax paid on rental units</u> = Property tax factor

Total rental income

Example:

Landlord L owns a duplex. Landlord L had three tenants during 2012. During 2012 Landlord L received \$20,000 of rental income from these tenants. During 2012, each tenant paid the following amount of rent.

| Tenant A rented unit one for 8 months | \$ 7,200 |
|---------------------------------------|------------------|
| Tenant B rented unit one for 4 months | \$ 3,400 |
| Tenant C rented unit two for the full | <u>\$ 9,400</u> |
| year | |
| Total rental income | <u>\$ 20,000</u> |

Landlord L paid \$2,120 in property taxes for 2012. Landlord L figures the property tax factor as follows: Landlord L divides the property taxes paid in 2012 by

the total rental income received in 2012. \$2,120 =.106 = Property Tax Factor

 $\frac{52,120}{20,000} = .106 = Property 1ax Factor$ \$20,000

Each tenant uses the same factor.

Line 11 -

The owner, lessor, or manager of the rental property must sign and date the Form 201.

Line 12 -

Type or print the name signed on line 11. Also type or print the telephone number the department can use to verify information on the form.

Part III - To Be Completed By the Tenant (after Landord (or agent) completes Part II)

NOTE: Only one renter in each rental unit can claim the property tax credit. If you are filing a joint Arizona return, enter your names (in the space provided above Part I) as they appear on your return. Only enter the social security number of the person claiming the credit.

Some qualifications to claim the Property Tax Credit are as follows:

- You paid rent.
- You are 65 or older on December 31, 2012, **OR** if you are under age 65, you are on SSI Title 16.
- You do not live in public housing operated by the city, county, state, or qualified charitable institutions that do not pay property taxes.

Line 13 -

Enter the total rents you paid for the taxable year. Do not include any rent subsidies you received from federal, state, or local governments.

Line 14 -

If property tax factor, line 10, is **zero**, you may **not** claim a property tax credit from this form.

Important: Keep one copy of this form for your tax records.

Important: Keep one cop records.



For calendar year 2012, or fiscal year beginning (M, M_1D, D_1Y, Y, Y, Y) and ending (M, M_1D, D_1Y, Y, Y, Y) .

- The spouse claiming *more than* one-half (1/2) of the total personal exemption must attach the **original** election to his or her Arizona income tax return.
- The spouse claiming *less than* one-half (1/2) of the total personal exemption must attach a **copy** of the election to his or her Arizona income tax return.
- Both spouses must sign and date this form on page 2.

| Name of Spouse – claiming more than one-half (1/2) of the total exemption | Social Security Number | | r |
|---|------------------------|--|---|
| | | | |
| Name of Spouse – claiming less than one-half (1/2) of the total exemption | Social Security Number | | r |
| | | | |

Who Must File Form 202

The following taxpayers must complete Form 202:

- 1. Married taxpayers filing separate returns, claiming no dependents, with one spouse claiming a personal exemption of more than \$2,100 of the \$4,200 exemption. *Complete Part I or Part II.*
- 2. Married taxpayers filing separate returns, claiming at least one dependent, with one spouse claiming a personal exemption of more than \$3,150 of the \$6,300 exemption. *Complete Part III or Part IV.*
- 3. A married person who qualifies to file as head of household, with one spouse claiming a personal exemption of more than \$3,150 of the \$6,300 exemption. *Complete Part III or Part IV.*

Once you make this election for the tax year, you cannot change the agreed upon amounts for that year without making another election. You must complete a new Form 202, and each spouse must file an amended Arizona income tax return (Form 140X) to change an election.

Original Election

Amended Election

If one spouse is a full-year resident and the other spouse is a part-year resident or nonresident, the full-year resident should complete the appropriate column in Part I or Part III, and the part-year resident or nonresident should complete the appropriate column in Part IV.

| | | | SPOUSE CLAIMING | SPOUSE CLAIMING |
|-----|--|---|-----------------|-----------------|
| Par | t I For Full-Year Residents Only (Form 140 or 140A) | | MORE THAN 1/2 | LESS THAN 1/2 |
| | Claiming No Dependents | | | |
| 1 | Total personal exemption allowed married taxpayers claiming no dependents | 1 | \$ 4,200.00 | \$ 4,200.00 |
| 2 | Amount of personal exemption each spouse is claiming on his or her separate Arizona return. | | | |
| | Enter the result here. Also enter the result on Form 140, page 1, line 17, or Form 140A, page 1, | | | |
| | line 20. If one spouse is a nonresident or part-year resident, that spouse should complete | | | |
| | Part II below | 2 | \$.00 | \$.00 |

| Ра | rt II For Part-Year Residents (Form 140PY) or | | SPOUSE CLAIMING | SPOUSE CLAIMING |
|----|---|---|-----------------|-----------------|
| | Nonresidents (Form 140NR) Claiming No Dependents | | MORE THAN 1/2 | LESS THAN 1/2 |
| 1 | Total personal exemption allowed (prior to prorating) married taxpayers claiming no dependents. | 1 | \$ 4,200.00 | \$ 4,200.00 |
| 2 | Amount of personal exemption each spouse is claiming (prior to prorating) on his or her | | | |
| | separate Arizona return. If you are a part-year resident who is an active duty military member | | | |
| | who either began or gave up Arizona residency during 2012, skip lines 3 and 4, and | | | |
| | enter this amount on Form 140PY, page 1, line 20. If you are a nonresident who is an active | | | |
| | military member, skip lines 3 and 4, and enter this amount on Form 140NR, page 1, line 20. | | | |
| | All other taxpayers complete lines 3 and 4 | 2 | \$.00 | \$.00 |
| 3 | If you are a part-year resident, enter your Arizona percentage from Form 140PY, page 2, | | | |
| | line B20. If you are a nonresident, enter your Arizona percentage from | | | |
| | Form 140NR, page 2, line B17 | 3 | % | % |
| 4 | Multiply line 2 by the percentage on line 3. If you are a part-year resident, enter the result here | | | |
| | and on Form 140PY, page 1, line 20. If you are a nonresident, enter the result here and on | | | |
| | Form 140NR, page 1, line 20 | 4 | \$.00 | \$.00 |

| Name of | Spouse – claiming more than 1/2 of the total exemption as shown on page 1 | Social Security No. |
|---------|--|---------------------|
| Name of | Spouse – claiming less than 1/2 of the total exemption as shown on page 1 | Social Security No. |

Part III For Full-Year Residents Only (Form 140 or 140A) Claiming at Least One Dependent

| | Claiming at Least One Dependent | | SPOUSE CLAIMING | SPOUSE CLAIMING |
|---|--|---|-----------------|-----------------|
| | | | MORE THAN 1/2 | LESS THAN 1/2 |
| 1 | Total personal exemption allowed married taxpayers claiming at least one dependent | 1 | \$ 6,300.00 | \$ 6,300.00 |
| 2 | Amount of personal exemption each spouse is claiming on his or her separate Arizona return. | | | |
| | Enter the result here. Also enter the result on Form 140, page 1, line 17, or Form 140A, page 1, | | | |
| | line 20. If one spouse is a nonresident or part-year resident, that spouse should | | | |
| | complete Part IV below | 2 | \$.00 | \$.00 |

Part IV For Part-Year Residents (Form 140PY) or Nonresidents (Form 140NR) Claiming at Least One Dependent

| | Nonresidents (Form 140NR) Claiming at Least One Dependent | | SPOUSE CLAIMING MORE THAN 1/2 | SPOUSE CLAIMING LESS THAN 1/2 |
|---|--|---|----------------------------------|----------------------------------|
| 1 | Total personal exemption allowed (prior to prorating) married taxpayers claiming at least one dependent | 1 | \$ 6,300.00 | \$ 6,300.00 |
| 2 | Amount of personal exemption each spouse is claiming (prior to prorating) on his or her separate Arizona return. If you are a part-year resident who is an active duty military member who either began or gave up Arizona residency during 2012, <i>skip lines 3 and 4</i> , and enter this amount on Form 140PY, page 1, line 20. If you are a nonresident who is an active military member, <i>skip lines 3 and 4</i> , and enter this amount on Form 140NR, page 1, line 20. | | | |
| | All other taxpayers complete lines 3 and 4 | 2 | \$.00 | \$.00 |
| 3 | If you are a part-year resident, enter your Arizona percentage from Form 140PY, page 2, line B20. If you are a nonresident, enter your Arizona percentage from Form 140NR, | | | |
| | page 2, line B17 | 3 | % | % |
| 4 | <i>Multiply line 2 by the percentage on line 3.</i> If you are a part-year resident, enter the result here and on Form 140PY, page 1, line 20. If you are a nonresident, enter the result here and on | | • | |
| | Form 140NR, page 1, line 20 | 4 | \$.00 | \$.00 |

We, the undersigned, agree to divide the personal exemption as shown in Part I, Part II, Part II or Part IV of this form. *Both* spouses must sign:

Signature of spouse claiming more than one-half (1/2) of total personal exemption

Signature of spouse claiming *less than* one-half (1/2) of total personal exemption

€

➔

Date

Date

| 60 | |
|----|---------------------|
| 11 | ARIZONA FORM |
| 7 | 204 |
| u | 204 |
| 5 | |

Application for Filing Extension For Individual Returns Only



OR FISCAL YEAR BEGINNING (M.M.D.D.Y.Y.Y.Y.Y) AND ENDING (M.M.D.D.Y.Y.Y.Y.Y).

| Your First Name and Middle Initial | | Last Name | | Enter | ır Social Seo | curity No. |
|---|---------------|-----------------------------|---------|-----------------|---------------|-----------------|
| If a joint return, Spouse's First Name and Middle Initial | | Last Name | | your SSN(s). | ouse's Socia | al Security No. |
| Present Home Address - number and street, rural route 2 | Apt. No. | Daytime Phone (with area co | de) | Home Phone (| with area co | ode) |
| City, Town or Post Office | State | Zip Code | REVENUE | USE ONLY. DO | NOT MARK I | N THIS AREA. |
| Check box 1 if you are a first time Arizona income ta | x return file | er 1 | | | | |
| Resident Personal Income Tax Forms – Check of | / | | 88 | | | |
| 140 140A 140EZ 140P Part-Year Resident Personal Income Tax, Form 1 Nonresident Personal Income Tax, Form 140NR | | 40ET | 81 | | 80 | |

All extension requests must be postmarked on or before the original due date of the return, unless the original due date falls on a Saturday, Sunday, or legal holiday. In that case, your request must be postmarked on or before the business day following that Saturday, Sunday, or legal holiday. If you are a calendar year filer, your request for a 2012 filing extension must be postmarked on or before April 15, 2013.

An Arizona extension cannot be granted for more than six months beyond the original due date of the return. Arizona will grant an automatic six-month extension to individuals filing Forms 140, 140A, 140EZ, 140NR, 140PY, 140PTC or 140ET. Arizona will accept a valid federal extension for the period covered by the federal extension. This includes the automatic six-month individual federal filing extension.

| CHECK ONE BOX: | Fiscal Tax Year Ending | Return Due Date |
|--|------------------------|------------------|
| Individual Calendar Year Filers: | | |
| (filing Forms 140, 140A, 140EZ, 140NR, 140PY, 140PTC or 140ET) | | |
| This is a request for an automatic 6-month filing extension | | October 15, 2013 |
| Individual Fiscal Year Filers: | | |
| (automatic 6-month extension period) | | |
| Enter taxable year-end date and 6-month extended due date | M _M DDYYYYY | M,MID,DIY,Y,Y,Y |

A federal extension will be used to file this tax return. This form is being used to transmit the Arizona extension payment.

| | 1 | Tax liability for 2012. You may estimate this amount | | | | | |
|---------|---|---|--|--|--|--|--|
| | | Arizona income tax withheld during 2012 | | | | | |
| | 3 | Arizona estimated tax payments for 2012 | | | | | |
| | 4 | Credits you will claim on your 2012 return. See Form 301 for a list of credits | | | | | |
| | 5 | Add lines 2 through 4 5 00 | | | | | |
| Ш | 6 | Balance of Tax: Subtract line 5 from line 1 | | | | | |
| TAPE | 7 | Enter the amount of payment. Round your payment to the nearest dollar | | | | | |
| 읤 | | | | | | | |
| . | | Attach your payment to the lower left corner of this page. | | | | | |
| HERE. | | | | | | | |
| | • IMPORTANT: If you are filing under a federal extension but are making an Arizona extension <i>payment by credit card</i> or electronic payment, do not mail Form 204 to us. We will apply your estimated tax payment to your account. | | | | | | |
| PAYMENT | If you <i>are</i> sending a payment with this request, mail to Arizona Department of Revenue, PO Box 29085, Phoenix, AZ 85038-9085. | | | | | | |
| TAPLE F | | If you are <i>not</i> sending a payment with this request, mail to Arizona Department of Revenue, PO Box 52138, Phoenix, AZ 85072-2138. | | | | | |
| STA | | | | | | | |

- Attach your payment to the lower left corner of this page.
 - IMPORTANT: If you are filing under a federal extension but are making an Arizona extension payment by credit card or electronic payment, do not mail Form 204 to us. We will apply your estimated tax payment to your account.

2012 Filing Extension For Individuals

<u>Arizona Form</u> 204

Use of Form 204

Leave the paper behind and e-file your Arizona extension request. Visit www.azdor.gov for e-file requirements.

Use Form 204 to apply for an extension of time to file an Arizona Form 140, 140A, 140EZ, 140ET, 140PTC, 140PY, or 140NR. Individuals use this form to apply for an automatic six (6) month extension.

If you are using Form 204 to request a filing extension for a composite return, enter the partnership's or S corporation's employer identification number (EIN) in the area designated for an individual's social security number (SSN).

Also, use Form 204 to remit an extension payment whether you are requesting an Arizona extension or using a valid federal extension. However, if you are filing under a federal extension, but making an electronic extension payment or making an extension payment using a credit card, you do not need to send in Form 204.

Arizona will accept your federal extension for the period covered by the federal extension.

When to File

For 2012, you must file Form 204 by April 15, 2013 (or by the original due date of your return).

Complete Form 204 to request an automatic six (6) month extension. Mark your envelope "Extension Request."

If you are sending a payment with this request, mail the request to:

Arizona Department of Revenue PO Box 29085 Phoenix, AZ 85038-9085

If you are not sending a payment with your request, mail the request to:

Arizona Department of Revenue PO Box 52138 Phoenix, AZ 85072-2138

The department will not return a copy of the Form 204 to you. Be sure to keep a copy of the completed Form 204.

An extension does not extend the time to pay your income tax. You must still pay your tax liability by April 15 (or by the original due date of your return). If you do not pay at least 90% (.90) of the income tax liability disclosed by your return by the return's original due date, you will be subject to the extension underpayment penalty. We charge interest from the original due date to the date of payment.

Extension Underpayment Penalty: We impose this penalty if you do not pay at least 90% (.90) of the income tax liability shown on your return filed under an extension by the return's original due date. The extension underpayment penalty is $\frac{1}{2}$ of 1% (.005) of the income tax not paid for each 30-day period or fraction of a 30-day period. We impose this penalty from the original due date of the return until you pay the tax. The extension underpayment penalty cannot exceed 25% (.25) of the unpaid income tax. If we charge you the extension underpayment penalty, we will not charge you the late payment penalty under Arizona Revised Statutes (A.R.S.) § 42-1125(D).

Nonresident Aliens

The due date for your Arizona return is not the same as the due date for your federal return. Your Arizona return is due

by April 15 even though your federal return is due on June 15. If you want to file your Arizona return after April 15, you must ask for a filing extension. You must file this request by April 15. Arizona will allow up to a 6-month extension. This will allow you to file your return by October 15, 2013.

If you have a federal 6-month extension, you can file your Arizona return under that extension. If you file using your federal extension, Arizona will also allow you an extra 6 months. Because we will allow only 6 months, the due date for your Arizona return is not the same as the due date for your federal return. In this case, your Arizona return will be due by October 15 even though your federal return will not be due until December 15. If you file your 2012 Arizona calendar return after October 15, 2013, your return will be late.

Making Your Payment

Individuals may make extension payments by check, electronic check, money order, or credit card. Partnerships or S corporations making an extension payment on behalf of nonresidents participating in the filing of a composite return must make those payments by check or money order.

Check or money order

If paying by check or money order, make your check or money order payable to Arizona Department of Revenue. Write your **SSN** and **2012 extension** on the **front** of your check or money order. Attach your check to the front of Form 204 where shown.

Electronic payment from your checking or savings account

You can make an electronic payment from your checking or savings account to pay your balance due for 2012. There is no fee to use this method. To make an electronic payment, go to www.aztaxes.gov click on the "Make a Payment" link. The "E-Check" option in the "Payment Method" drop-down box will debit the amount from the checking or savings account that you specify. If you make an electronic payment from your checking or savings account, you will receive a confirmation number. **Please keep this confirmation number as proof of payment.**

NOTE: You may not make an electronic payment from your checking or savings account if the payment will ultimately be coming from a foreign account. In this case, you must pay by check or money order.

Credit card payment

You can pay with your Visa, MasterCard, Discover, or American Express credit card. Go to www.aztaxes.gov and click on the "Make a Payment" link and choose the credit card option. This will take you to a third party vendor site (provider). The provider **will charge** you a convenience fee based on the amount of your tax payment. The provider will tell you what the fee is during the transaction; you will have the option to continue or cancel the transaction. If you complete the credit card transaction, you will receive a confirmation number. **Please keep this confirmation number as proof of payment**.

Instructions Before Mailing

Make sure that you have completed all the information requested on the **front** of the form.

To avoid an extension underpayment penalty, make sure you pay at least 90% (.90) of your Arizona tax liability.

Underpayment of Estimated Tax by Individuals

| | Attach to your return. | | | | | - |
|----|---|------|------------------|--------------|-----------------|-----------|
| Na | me (first, middle initial, last) If joint return, also give spouse's name and middle initial. | | | Soci | al Security Num | nber |
| | with Calculation of Undernovment | | | | | |
| | Int A Calculation of Underpayment I am claiming an exception from the imposition of the estimated payment penalty becaus | ا مع | qualified for fe | deral relief | | |
| ' | under IRC §6654. Check box and see instructions | | | | 1 | |
| 2 | Amount of tax for 2012 from Form 140, page 1, line 21, or form 140PY, page 1, line 24, | | | | | 00 |
| | Tax credits claimed on your 2012 Arizona return | | | - | | 00 |
| 4 | Subtract line 3 from line 2 | | | | | 00 |
| - | Arizona tax withheld during 2012. Do not include any estimated tax payments or extens | | | | | 00 |
| 6 | Subtract line 5 from line 4. If less than \$1,000, stop here. You do not owe the penalty. | | | | | 00 |
| | Multiply line 4 by 90% (.90) | | | | | 00 |
| 8 | Enter the immediately preceding year's tax liability after tax credits. See instructions | | | | | 00 |
| | Required Annual Payment: Enter the lesser of line 7 or line 8 | | | | | 00 |
| Ũ | | | (a) | (b) | (c) | (d) |
| 10 | Payment date | 10 | | | | |
| | Divide the amount on line 9 by the number of payments required for the year (usually | | | | | |
| | four). Enter the result in appropriate columns. If you use any other installment | | | | | |
| | method, <i>check this box</i> . If you annualize, complete the worksheet on page 2 of | | | | | |
| | this form and enter the amount from line 23 of that worksheet in each column of line 11. | 11 | | | | |
| 12 | Estimated tax paid and income tax withheld. See instructions | | | | | |
| | Overpayment: See instructions | | | | | |
| | Add lines 12 and 13 | | | | | |
| | Underpayment: Subtract line 14 from line 11; or | 14 | | | | |
| | Overpayment: Subtract line 11 from line 14 | 15 | | | | |
| Pa | IT B Underpayment of Estimated Tax Penalty | | | | | |
| | Rate Period One: 3% (Apr-17-12 through Jun-30-12) | | | | | |
| | Computation starting date for this period | 16 | Apr-17-12 | Jun-15-12 | | |
| 17 | Number of days after the date on line 16 through the date the amount on line 15 | | | | | |
| | was paid or June 30, 2012 whichever is earlier | 17 | Davs: | Days: | | |
| 18 | Number of days on line 17 | | | | | |
| | $\frac{\text{Number of days on line 17}}{366} \times 3\% \times \text{underpayment on line 15}$ | 18 | | | | |
| | Rate Period Two: 3% (Jul-1-12 through Sep-30-12) | | | | | |
| | Computation starting date for this period | 19 | Jun-30-12 | Jun-30-12 | Sep-17-12 | |
| 20 | Number of days after the date on line 19 through the date the amount on line 15 | | | | | |
| | was paid or September 30, 2012 whichever is earlier | 20 | Davs: | Days: | Days: | |
| 21 | $\frac{\text{Number of days on line 20}}{366} \times 3\% \times \text{underpayment on line 15}$ | | | | | |
| | 366 × 3% × underpayment on line 15 | 21 | | | | |
| 22 | Rate Period Three: 3% (Oct-1-12 through Dec-31-12) | | | | | |
| | Computation starting date for this period | 22 | Sep-30-12 | Sep-30-12 | Sep-30-12 | |
| 23 | Number of days after the date on line 22 through the date the amount on line 15 | | | | | |
| | was paid or December 31, 2012 whichever is earlier | 23 | Days: | Days: | Days: | |
| 24 | $\frac{\text{Number of days on line 23}}{366} \times 3\% \times \text{underpayment on line 15}$ | | | | | |
| | 366 × 3% × underpayment on line 15 | 24 | | | | |
| 25 | Rate Period Four: <u>*</u> % (Jan-1-13 through Apr-15-13) | | | | | |
| | Computation starting date for this period | 25 | Dec-31-12 | Dec-31-12 | Dec-31-12 | Jan-15-13 |
| 26 | Number of days after the date on line 25 through the date the amount on line 15 | | | | | |
| | was paid or April 15, 2013 whichever is earlier | 26 | Days: | Days: | Days: | Days: |
| 27 | Number of days on line 26 * of underpayment on line 15 plus any penalty from | | | | | |
| | $\frac{\text{Number of days on line 26}}{365} \times \frac{*}{-}\% \times and erpayment on line 15 plus any penalty from Rate Periods One, Two and Three if the the second seco$ | | | | | |
| | underpayment is unpaid as of January 1, 2013 | 27 | | | | |
| 28 | Penalty: | | | | | |
| | Column (a) - Add lines 18, 21, 24, 27. Enter the total on line 28 of column a. | | | | | |
| | Column (b) - Add lines 18, 21, 24, 27. Enter the total on line 28 of column b. | | | | | |
| | Column (c) - Add lines 21, 24, 27. Enter the total on line 28 of column c. Column (d) - Enter the amount from column d, line 27 | 28 | | | | |
| 29 | Penalty Limitation: In columns a through d, <i>list the smaller of</i> line 15 x 10% or | | | | | |

00

30

Annualized Income Installment Worksheet

Complete lines 1 through 23 of one column before completing the next column.

| | | | Jan-1-12 to Mar-31-12 | Jan-1-12 to May-31-12 | Jan-1-12 to Aug-31-12 | Jan-1-12 to Dec-31-12 |
|----|--|------|-----------------------------|-----------------------------|-----------------------------|-----------------------------|
| 1 | Enter your Arizona adjusted gross income without your dependent, qualifying parent or grandparent, blind, or over 65 exemptions for each period | . 1 | | | | |
| 2 | Annualization amounts | 2 | 4.0 | 2.4 | 1.5 | 1.0 |
| | Annualized income: <i>Multiply</i> line 1 by line 2 Enter your itemized deductions for the period shown in each column. If you | | | | | |
| F | do not itemize, <i>enter "zero"</i> and <i>skip to line</i> 7 | | 4.0 | 2.4 | 1.5 | 1.0 |
| | Annualized amounts | | 4.0 | 2.4 | 1.5 | 1.0 |
| | Annualized itemized deductions: <i>Multiply</i> line 4 by line 5 Enter your standard deduction from Arizona Form 140, line 16, Form 140PY, line 19, or Form 140NR, line 19 | | | | | |
| 8 | Enter the amount from line 6 or line 7, whichever is larger | . 8 | | | | |
| | Subtract line 8 from line 3 | 9 | | | | |
| 10 | Enter the amount allowed for personal, blind, over 65, dependent, and qualifying parent or grandparent exemptions claimed on your | | | | | |
| | Arizona Form 140, Form 140PY, or Form 140NR | 10 | | | | |
| 11 | Subtract line 10 from line 9 | . 11 | | | | |
| | Figure your tax on the amount on line 11 using Tax Table X or Y For each period, enter the amount of tax credits allowed on your Arizona Form 140, Form 140PY, or Form 140NR | | | | | |
| 14 | Subtract line 13 from line 12. If zero or less, enter "zero" | . 14 | | | | |
| 15 | Applicable percentages | 15 | 22.5% | 45% | 67.5% | 90% |
| 16 | Multiply line 14 by line 15 | . 16 | | | | |
| 17 | Enter the combined amounts of line 23 from all preceding columns | . 17 | | | | |
| | Subtract line 17 from line 16. If less than zero, <i>enter "zero"</i> Divide line 9 from page 1, of this Form 221, by four (4), and <i>enter the result</i> | | | | | |
| | in each column | . 19 | | | | |
| 20 | Enter the amount from line 22 of the preceding column of this worksheet | 20 | | | | |
| | Add lines 19 and 20, and enter the total If line 21 is more than line 18, <i>subtract</i> line 18 from line 21. Otherwise, | 21 | | | | |
| 22 | enter "zero" | 22 | | | | |
| 23 | Enter the smaller of line 18 or line 21 here and on page 1, line 11 | 23 | | | | |

166

Phone Numbers

For more information or help, call one of the numbers listed below.

| Phoenix | (602) 255-3381 | | | |
|--|----------------|--|--|--|
| From area codes 520 and 928, toll-free | (800) 352-4090 | | | |
| Hearing impaired TDD user | | | | |
| Phoenix | (602) 542-4021 | | | |
| From area codes 520 and 928, toll-free | (800) 397-0256 | | | |
| | 1 | | | |

For tax rulings, tax procedures, tax forms and instructions, and other tax information, access our home page at www.azdor.gov.

Purpose of Form

Certain people must make estimated income tax payments. We will charge a penalty if a person fails to make any required payment.

Use Form 221 to figure if you paid enough estimated tax. Also, use this form to see if you are subject to penalty for any late or underpaid payment.

Am I Subject to the Penalty?

You are subject to the penalty if you had to make estimated payments, but did not pay the right amount or made a payment late.

| You | must have | made estimated | payments | during | | |
|-----|------------------------------|----------------|----------|--------|--|--|
| | 2012 if the following apply: | | | | | |
| | a | | | | | |

| Your filing status | AND | AND |
|--------------------|------------------|------------------|
| is: | Your Arizona | Your Arizona |
| | gross income for | gross income for |
| | 2011 was greater | 2012 exceeded: |
| | than: | |
| Married Filing | \$150,000 | \$150,000 |
| Joint | | |
| Single | \$75,000 | \$75,000 |
| Head of | \$75,000 | \$75,000 |
| Household | | |
| Married Filing | \$75,000 | \$75,000 |
| Separate | | |

What is My Arizona Gross Income for Estimated Payment Purposes?

| If you are a: | Your Arizona gross income is: | | | |
|-------------------------------|---|--|--|--|
| Full year Arizona resident | Your federal adjusted gross income. This amount is found on line 12 of your 2011 and 2012 Arizona Form 140. | | | |
| Part year Arizona resident | That part of your federal adjusted gross income that you must report to Arizona. This amount is found on line 15 of your 2011 and 2012 Arizona Form 140PY. | | | |
| Arizona nonresident | That part of your federal adjusted gross income derived from Arizona sources. This amount is found on line 15 of your 2011 and 2012 Arizona Form 140NR. | | | |

If your Arizona gross income was less than the prescribed thresholds (\$75,000 or \$150,000 if married filing joint) for either 2011 or 2012, you are not subject to the penalty.

Should I Complete This Form?

If you had to make estimated payments during 2012, you must complete this form unless one of the following applies.

- 1. Your 2012 Arizona tax liability is less than \$1,000. This is the amount of tax shown on your return reduced by any Arizona income tax withheld during the taxable year and any allowable tax credits that you are claiming.
- 2. The Arizona tax withheld from your wages or withheld from other payments during 2012 is equal to, or is more than, your required annual payment (Form 221, line 9).
- 3. You report as a farmer or fisherman for federal purposes and you are a calendar year filer **and**:
 - You file your Arizona return by March 1, 2013.
 - You pay in full the amount stated as payable on the return.
- 4. You report as a farmer or fisherman for federal purposes and you are a fiscal year filer **and**:
 - You file your Arizona return on or before the first day of the third month after the end of the fiscal year.
 - You pay in full the amount stated as payable on the return.

If any of items 1 through 4 above apply to you, you do not have to complete Form 221. Otherwise, complete this form to see if you are subject to the penalty. If you have to complete Form 221, you must attach the completed Form 221 to your Arizona Form 140, Form 140PY, or Form 140NR.

If you had to make estimated payments, your payments, when added to your Arizona withholding, must total either 90% of the tax due for 2012, or 100% of the tax due for 2011.

You can use your 2011 tax to figure the amount of payments that you must have made during 2012 only if you filed a 2011 Arizona income tax return.

Part A - Calculation of Underpayment

If you file an amended return by the due date of your original return, use the amounts shown on your amended return to figure your underpayment. If you file an amended return after the due date, use the amounts shown on your original return. For more information, see Individual Income Tax Ruling ITR 02-4 at www.azdor.gov and click on Legal Research then click on Rulings.

Line 1 -

Complete line 1 if you are claiming an exception from the penalty because you qualified for federal relief under Internal Revenue Code (IRC) § 6654. You may claim either an exception from the penalty, or you may claim a penalty waiver.

Penalty Exceptions

You will not have to pay the penalty if either 1 or 2 on the following page apply.

- 1. You had no federal tax liability for 2011. You were also a U.S. citizen or resident of the U.S. for the entire year and your 2011 tax return was (or would have been had you been required to file) for a full 12 months.
- 2. The total tax shown on your 2012 federal income tax return minus your federal withholding is less than \$1,000.

To request a penalty exception because either 1 or 2 above apply, do the following.

- Check the box on line 1.
- **Do not** complete the rest of Form 221.
- Attach Form 221 to Form 140, 140PY, or 140NR.

Penalty Waivers

If you have an underpayment on line 15, the department will waive all or part of the penalty for that underpayment if the department determines that either 1 or 2 below apply.

- 1. The underpayment was due to a casualty, disaster, or other unusual circumstances, and it would be inequitable to impose the penalty.
- 2. In 2011 or 2012, you retired after age 62 or became disabled, and your underpayment was due to reasonable cause.

To request a waiver for an underpayment described in either 1 or 2 above, do the following.

- Check the box on line 1.
- Complete Form 221 through line 30 without regard to the waiver. Write the amount you want waived in parentheses in the area next to line 30. Subtract this amount from the total penalty you figured without regard to the waiver, and enter the result on line 30.
- Attach Form 221 and a statement to your return explaining why you could not meet the estimated tax requirements. Also, show the time period for which you are requesting a waiver.
- If you are asking for a penalty waiver due to a casualty, disaster, or other unusual conditions, attach documentation such as copies of police and insurance company reports.
- If you are asking for a penalty waiver due to retirement or disability, attach documentation that shows your retirement date (and your age on that date) or the date you became disabled.

Lines 2 through 15 -

Complete lines 2 through 15 to see if you underpaid your 2012 estimated income tax payments.

Line 2 -

Enter your 2012 income tax liability from Form 140, page 1, line 21, or Form 140PY, page 1, line 24, or Form 140NR, page 1, line 24.

NOTE: If you compute your tax liability under the claim of right provisions enter the net tax liability as computed under the claim of right provisions.

Line 3 -

Enter any tax credits claimed on your 2012 income tax return.

Line 4 -

Subtract line 3 from line 2.

Line 5 -

Enter the Arizona income tax withheld shown on the Form(s) W-2 from your employer. Also enter the Arizona income tax withheld shown on your Form(s) 1099-R (distributions from pensions, annuities, etc.). Do not include any income tax withheld for another state.

Line 6 -

Subtract line 5 from line 4. If less than \$1,000, you do not owe the penalty, stop here and do not file Form 221.

Line 7 -

Multiply the amount on line 4 by 90% (.90). Enter the result.

Line 8 -

Enter your 2011 tax liability (after tax credits). Only enter an amount on line 8 if you filed an Arizona personal income tax return for 2011. If you did not file an Arizona personal income tax return for 2011, skip this line.

Line 9 -

If you completed line 8, enter the smaller of line 7 or line 8. If you did not complete line 8, enter the amount from line 7.

Line 10 -

In columns (a) through (d), enter the due dates for your federal estimated income tax payments. Enter a date here only if these dates are different from the preprinted dates.

Line 11 -

Divide the amount on line 9 by four (4). Enter the result in each column. In some cases, you did not have to make your payments in four equal installments. If you did not have to make your payments in four equal installments, check the box and enter the amount of your required payment(s) in the proper column. You did not have to make payments in four equal installments if you made your payments under any of the following methods.

- 1. The annualized income installment method. If you use the annualized income installment method, complete the worksheet on Form 221, page 2. Also, enter the amount from line 23 of that worksheet in each column of line 11. If you use the annualized income installment method, you must check the box on line 11.
- 2. File and pay by January 31, 2013. If you file your Arizona return by January 31, 2013, and pay in full the amount stated on the return as payable, you do not have to make the fourth estimated tax payment. Fiscal year filers must file and pay by the last day of the month following the close of the fiscal year.
- 3. **Farmer or fisherman.** If you report as a farmer or fisherman for federal purposes, you only have to make one installment for a taxable year. The due date for this installment for a calendar year filer was January 15, 2013. The due date for a fiscal year filer is the 15th day of the first month after the end of the fiscal year. You do not have to make this payment if you file your Arizona return on or before March 1, 2013, and pay in full the amount stated on the return as payable. Fiscal year filers must file and pay on or before the first day of the third month after the end of the fiscal year.

4. **Nonresident alien**. If you are an individual who elects to be treated as a nonresident alien on the federal income tax return, you may make three estimated payments. The due dates for these installments were June 15, 2012, September 17, 2012, and January 15, 2013. The first installment must have equaled 50% of the total required payments.

Line 12 - Estimated Tax Paid and Withheld

Enter the estimated tax payments you made plus any Arizona income tax withheld for that quarter.

In column (a), enter the tax payments you made by April 17, 2012, that were for the 2012 tax year. In column (b), enter payments you made after April 17 through June 15, 2012. In column (c), enter payments you made after June 15, 2012, through September 17, 2012. In column (d), enter payments you made after September 17, 2012, through January 15, 2013.

When figuring your payment dates and the amounts to enter on line 12 of each column, apply the following rules.

- 1. Include ¼ of your Arizona income tax withheld in each column. The department considers you to have paid ¼ of Arizona income tax withheld on each payment due date unless you can show otherwise.
- 2. Include in your estimated tax payments any overpayment of tax from your 2011 return that you elected to apply to your 2012 estimated tax. You should report this amount in column (a).
- 3. If you file your return and pay the tax due by January 31, 2013, include on line 12, column (d), the amount of tax you pay with your return. In this case, you will not owe a penalty for the payment due by January 15, 2013.

NOTE: If line 12 equals or is more than line 11 in all columns, you do not owe a penalty. Do not complete the rest of this form. You must attach a copy of this form to your return.

Lines 13 through 15 - Overpayments or Underpayments

Complete lines 13 through 15 for one payment period **before** you go to the next period.

If you have an overpayment on line 15 for the period, you may apply it to a prior period underpayment to stop the accrual of penalty on that underpayment. If you apply an overpayment in this manner, use the date the overpayment was paid when you figure the penalty on the underpayment on line 15. You may then carry the remainder of the overpayment forward to line 13 of the next period. If you do not choose to stop the accrual of penalty on a prior underpayment, you may carry the entire overpayment forward to line 13 of the next period.

Part B - Underpayment of Estimated Tax Penalty

Compute the penalty by applying the applicable rate to each underpayment. Compute the penalty for the number of days that the underpayment remained unpaid.

The penalty is equal to the interest that would accrue on the underpayment. The penalty cannot be more than 10% of the underpayment. Calculate this penalty like interest.

The penalty rates are established at various times during the year. The rate for the first quarter of 2013 (January 1, 2013, through March 31, 2013) was not established by the time the department printed this form. To get the interest rate that applies from January 1, 2013 to April 15, 2013, call one of the numbers listed on page 1 of these instructions.

| NO | TE: If | you h | ave not paid | the under | раут | ent by D | ecei | mber |
|-----|---------|-------|---------------|-----------|--------|----------|------|------|
| 31, | 2012, | the | outstanding | penalty | that | relates | to | that |
| und | 'erpaym | ent w | vill compound | on Janu | ary 1, | 2013. | | |

Use lines 16 through 29 to compute the penalty for each rate period. List your payments to figure the penalty applicable to these installments.

| to these instantients. | |
|------------------------|----------------------|
| TAB | LE 1 |
| Payments after 4/17 | 7/12 through 6/30/12 |
| (a) Date | (b) Payments |
| | |
| TAB | LE 2 |
| Payments after 6/30 | 0/12 through 9/30/12 |
| (a) Date | (b) Payments |
| | |
| ТАВ | LE 3 |
| Payments after 9/30/ | /12 through 12/31/12 |
| (a) Date | (b) Payments |
| | |
| ТАВ | LE 4 |
| Payments after 12/3 | 1/12 through 4/15/13 |
| (a) Date | (b) Payments |
| | |

List only the payments made during the dates shown in the table heading. Apply the following rules.

1. If you have any withheld Arizona income tax, the department considers you to have paid ¹/₄ of these amounts on each payment due date. You may treat these amounts paid on a different due date, if you can show otherwise.

For example, if you had \$4,000 of Arizona income tax withheld during 2012, list \$1,000 as being paid on June 15, 2012, September 17, 2012, and January 15, 2013, in the proper table. Do not list the withholding attributable to the first payment due date April 17, 2012.

2. List any amount that you pay with your tax return as a payment. Use the date you file your return as the payment date, unless you file late. In that case, use April 15, 2013.

Chart of Total Days per Period

If an underpayment remained unpaid for an entire period, use the chart below to determine the number of days to enter on line 17, columns (a) and (b), line 20, columns (a), (b), and (c), line 23, columns (a), (b), and (c), and line 26 columns (a), (b), (c), and (d).

| Rate Period | (a) | (b) | (c) | (d) |
|-------------|-----|-----|-----|-----|
| 1 (line 17) | 74 | 15 | | |
| 2 (line 20) | 92 | 92 | 13 | |
| 3 (line 23) | 92 | 92 | 92 | |
| 4 (line 26) | 105 | 105 | 105 | 90 |

For example, if you have an underpayment on line 15, column (a), but show no payments, you would enter "74" on line 17.

Rate Period 1

Enter on line 17 the number of days from 4/17/12 to the date of the first payment listed in Table 1. If no payments are listed, enter "74".

If You Listed a Payment in Table 1

On a separate sheet of paper, apply the payment to the underpayment shown on line 15. The underpayment for the computation on line 18 is the amount of the payment applied to the line 15 underpayment. If the payment is more than the underpayment, apply only an amount equal to the underpayment and use that amount for the line 18 computation.

If You Did Not List Any Payments in Table 1

The underpayment is the whole underpayment balance since the entire underpayment was unpaid for the whole rate period.

Determine if You Need to Make More Computations

Use the following information to see if you need to make more computations.

- 1. The payment listed in the table reduced the underpayment to zero. You do not need to make any further computations for column (a). Calculate the penalty for any other underpayments shown in columns (b) through (d) of line 15.
- 2. You did not list any payments in the table. You will need to calculate the penalty for rate periods 2, 3, and 4. To do this, complete column (a) of lines 20, 21, 23, 24, 26, and 27.
- 3. The payment listed in the table did not reduce the underpayment to zero, and no other payments are listed. Make another computation on lines 20, 21, 23, 24, 26, and 27 to calculate the penalty on the underpayment balance that remained unpaid for the entire rate period. In this case, enter another number in the entry space for lines 17 and 18, as follows:

On line 17, enter "74". This is the total number of days in the first rate period (see the chart).

On line 18, make the computation and enter the result. The "underpayment" in this computation is the balance of the underpayment remaining in the period.

4. Other payments are listed in the table and the first payment was not enough to reduce the underpayment to zero. Make a separate computation for each payment listed until the underpayment is reduced to zero. If there is still an underpayment balance after applying all of the payments, you will need to calculate the penalty on the balance of the underpayment in the same manner as explained in number 2 above.

Rate Periods 2, 3, and 4

If an underpayment balance remains after applying any payments in Table 1, compute the penalty attributable to that balance on lines 20 and 21, then if necessary, on lines 23 and 24 and 26 and 27. Use the same steps as explained under Rate Period 1 above, but use the date and penalty rate shown on lines 20 and 21, or lines 23 and 24, or lines 26 and 27.

- When figuring the penalty for rate period 2, be sure to use only the payments listed in Table 2.
- When figuring the penalty for rate period 3, be sure to use only the payments listed in Table 3.
- When figuring the penalty for rate period 4, be sure to use only the payments listed in Table 4.

NOTE: Penalty compounds annually on January 1 of each year. Add any penalty outstanding on that date to the principal amount of the tax (installment underpayment/late payment). The amount added to the principal becomes a part of the principal and accrues penalty until paid.

Line 30 - Total Penalty

Add the amounts in columns (a), (b), (c), and (d), line 29. Enter the total. Also, enter this amount on Form 140, page 1, line 49, or Form 140PY, page 1, line 51, or Form 140NR. Page 1, line 49.

Annualized Income Installment Worksheet

If your income varied during the year because, for example, you operated your business on a seasonal basis, you may be able to lower or eliminate the amount of one or more required installments by using the annualized income installment method.

Use the Annualized Income Installment Worksheet to figure the amounts to enter on line 11 of Form 221.

If you use the Annualized Income Installment Worksheet for any payment due date, you must use it for all payment due dates. To figure the amount of each required installment, the worksheet automatically selects the smaller of the annualize income installment or the regular installment (increased by the amount saved by using the annualized income installment method in figuring any earlier installments). For more information about the annualized income installment method, see federal Pub. 505.

2012 Optional Tax Tables

If your taxable income is less than \$50,000, use the Optional Tax Tables. If your taxable income is \$50,000 or more, use Tax Table X or Y. Also, if your taxable income is \$50,000 or more, you cannot use Form 140EZ or Form 140A to file for 2012. In this case, you must file using Form 140.

To Find Your Tax: Read down the income column until you find your taxable income shown on Form 140, line 18, or Form 140A, line 21, or Form 140EZ, line 8. Read across until you find your filing status as shown on Form 140, or Form 140A, or Form 140EZ. Enter the tax on Form 140, line 19, or Form 140A, line 22, or Form 140EZ, line 9.

| | | IIIIe I | э, ог гоги | 1 140A, III | 1e ZZ, UI 1 | | , iiiie 3. | | | | |
|----------------|---------------------|--|--|----------------------------|----------------------------|--|--|----------------|---------------------|--|---|
| Example: | Form \$19,36 | 140, line 1 50. First, tl | 18, or Forn hey find th | n 140Å, lir e \$19,350- | ne 21, or H \$19,400 in | neir taxable Form 140E2 ncome line. ead down tl | Z, line 8 is Next they | At least | But less than | Single or Married Filing Separately | Married Filing Jointly or Head of Household |
| | | | | ••• | • | ing status co | | - | | Your Tax | L |
| | | | | | | ng status ee 1 Form 140, | | 19,300 | 19,350 | 528 | 501 |
| | | | 22, or Forn | • | | 110111140, | inc 19, 01 | 19,350 | 19,400 | 529 | 502 |
| | POILI | 140A, IIIC | 22, 01 1 011 | 1 1 4 0EZ, 11 | IIC 9. | | | 19,400 | 19,400 | 530 | 502 |
| | | Cinala on | Married | | | Cincle on | Married | 19,400 | 19,450 | | |
| At least | But less than | Single or Married Filing Separately | Filing Jointly or Head of Household | At least | But less than | Single or Married Filing Separately | Filing Jointly or Head of Household | At least | But less than | Single or Married Filing Separately | Married Filing Jointly or Head of Household |
| If less than | \$20 tax is | 0 Your | Fax Is | \$2, | 000 | Your Tax | Is | \$4,(|)00 | Your Tax | Is |
| 20 50 | 50 100 | 1 2 | 1 2 | 2,000 2,050 | 2,050 2,100 | 52 54 | 52 54 | 4,000 4,050 | 4,050 4,100 | 104 106 | 104 106 |
| 100 | 150 | $\frac{2}{3}$ | 3 | 2,030 | 2,100 2,150 | 55 | 54 55 | 4,100 | 4,150 | 100 | 100 |
| 150 | 200 | 5 | 5 | 2,150 | 2,200 | 56 | 56 | 4,150 | 4,200 | 108 | 108 |
| 200 | 250 | 6 | 6 | 2,200 | 2,250 | 58 | 58 | 4,200 | 4,250 | 109 | 109 |
| 250 | 300 | 7 | 7 | 2,250 | 2,300 | 59 | 59 | 4,250 | 4,300 | 111 | 111 |
| 300 350 | 350 400 | 8 10 | 8 10 | 2,300 2,350 | 2,350 2,400 | 60 62 | 60 62 | 4,300 4,350 | 4,350 4,400 | 112 113 | 112 113 |
| 400 | 450 | 11 | 11 | 2,400 | 2,450 | 63 | 63 | 4,400 | 4,450 | 115 | 115 |
| 450 | 500 | 12 | 12 | 2,450 | 2,500 | 64 | 64 | 4,450 | 4,500 | 116 | 116 |
| 500 | 550 | 14 | 14 | 2,500 | 2,550 | 65 | 65 | 4,500 | 4,550 | 117 | 117 |
| 550 | 600 (50 | 15 | 15 | 2,550 | 2,600 | 67 | 67 | 4,550 | 4,600 | 118 | 118 |
| 600 650 | 650 700 | 16 17 | 16 17 | 2,600 2,650 | 2,650 2,700 | 68 69 | 68 69 | 4,600 4,650 | 4,650 4,700 | 120 121 | 120 121 |
| 700 | 750 | 19 | 19 | 2,700 | 2,750 | 71 | 71 | 4,700 | 4,750 | 122 | 122 |
| 750 | 800 | 20 | 20 | 2,750 | 2,800 | 72 | 72 | 4,750 | 4,800 | 124 | 124 |
| 800 | 850 | 21 | 21 | 2,800 | 2,850 | 73 | 73 | 4,800 | 4,850 | 125 | 125 |
| 850 900 | 900 950 | 23 24 | 23 24 | 2,850 2,900 | 2,900 2,950 | 74 76 | 74 76 | 4,850 4,900 | 4,900 4,950 | 126 128 | 126 128 |
| 950 | 1,000 | 24 | 24 | 2,950 | 3,000 | 70 | 70 | 4,950 | 5,000 | 120 | 120 |
| \$1,00 | 0 | Your Tax | Is | \$3, | 000 | Your Tax | Is | \$5,0 |)00 | Your Tax | Is |
| 1,000 | 1,050 | 27 | 27 | 3,000 | 3,050 | 78 | 78 | 5,000 | 5,050 | 130 | 130 |
| 1,050 | 1,100 | 28 | 28 | 3,050 | 3,100 | 80 | 80 | 5,050 | 5,100 | 131 | 131 |
| 1,100 1,150 | 1,150 1,200 | 29 30 | 29 30 | 3,100 3,150 | 3,150 3,200 | 81 82 | 81 82 | 5,100 5,150 | 5,150 5,200 | 133 134 | 133 134 |
| 1,200 | 1,250 | 32 | 32 | 3,200 | 3,250 | 84 | 84 | 5,200 | 5,250 | 134 | 134 |
| 1,250 | 1,300 | 33 | 33 | 3,250 | 3,300 | 85 | 85 | 5,250 | 5,300 | 137 | 137 |
| 1,300 | 1,350 | 34 | 34 | 3,300 | 3,350 | 86 | 86 | 5,300 | 5,350 | 138 | 138 |
| 1,350 | 1,400 1,450 | 36 | 36 | 3,350 | 3,400 | 87 | 87 | 5,350 | 5,400 | 139 | 139 |
| 1,400 1,450 | 1,450 | 37 38 | 37 38 | 3,400 3,450 | 3,450 3,500 | 89 90 | 89 90 | 5,400 5,450 | 5,450 5,500 | 141 142 | 141 142 |
| 1,500 | 1,550 | 39 | 39 | 3,500 | 3,550 | 91 | 91 | 5,500 | 5,550 | 143 | 143 |
| 1,550 | 1,600 | 41 | 41 | 3,550 | 3,530 3,600 | 91 93 | 91 93 | 5,550 | 5,600 | 143 | 143 |
| 1,600 | 1,650 | 42 | 42 | 3,600 | 3,650 | 94 | 94 | 5,600 | 5,650 | 146 | 146 |
| 1,650 1,700 | 1,700 1,750 | 43 45 | 43 45 | 3,650 3,700 | 3,700 3,750 | 95 96 | 95 96 | 5,650 5,700 | 5,700 5,750 | 147 148 | 147 148 |
| | | | | | | | | | | | |
| 1,750 1,800 | 1,800 1,850 | 46 47 | 46 47 | 3,750 3,800 | 3,800 3,850 | 98 99 | 98 99 | 5,750 5,800 | 5,800 5,850 | 150 151 | 150 151 |
| 1,850 | 1,900 | 47 | 47 | 3,850 | 3,900 | 100 | 100 | 5,850 | 5,900 | 151 | 151 |
| 1,900 | 1,950 | 50 | 50 | 3,900 | 3,950 | 102 | 102 | 5,900 | 5,950 | 153 | 153 |
| 1 950 | 2 000 | 51 | 51 | 3 950 | 4 000 | 103 | 103 | 5 950 | 6 000 | 155 | 155 |

1,950

2,000

51

51

3,950

4,000

103

103

5,950

6,000

155

155

| | | Single or | Married | | | Single or | Married | | | Single or | Married |
|----------------|----------------|------------|----------------------|------------------|------------------|------------|----------------------|------------------|------------------|------------|----------------------|
| | But | Married | Filing | | But | Married | Filing | | But | Married | Filing |
| At | less | Filing | Jointly or | At | less | Filing | Jointly or | At | less | Filing | Jointly or |
| least | than | Separately | Head of Household | least | than | Separately | Head of Household | least | than | Separately | Head of Household |
| \$6,0 | 00 | Your Tax | | \$9,(| 000 | Your Tax | | \$12. | .000 | Your Tax | • |
| 6,000 | 6,050 | 156 | 156 | 9,000 | 9,050 | 234 | 234 | 12,000 | 12,050 | 317 | 311 |
| 6,050 | 6,100 | 157 | 157 | 9,050 | 9,100 | 235 | 235 | 12,050 | 12,100 | 319 | 313 |
| 6,100 | 6,150 | 159 | 159 | 9,100 | 9,150 | 236 | 236 | 12,100 | 12,150 | 320 | 314 |
| 6,150 | 6,200 | 160 | 160 | 9,150 | 9,200 | 238 | 238 | 12,150 | 12,200 | 322 | 315 |
| 6,200 | 6,250 | 161 | 161 | 9,200 | 9,250 | 239 | 239 | 12,200 | 12,250 | 323 | 317 |
| 6,250 | 6,300 | 163 | 163 | 9,250 | 9,300 | 240 | 240 | 12,250 | 12,300 | 325 | 318 |
| 6,300 | 6,350 | 164 | 164 | 9,300 | 9,350 | 242 | 242 | 12,300 | 12,350 | 326 | 319 |
| 6,350 | 6,400 | 165 | 165 | 9,350 | 9,400 | 243 | 243 | 12,350 | 12,400 | 327 | 321 |
| 6,400 | 6,450 | 166 | 166 | 9,400 | 9,450 | 244 | 244 | 12,400 | 12,450 | 329 | 322 |
| 6,450 | 6,500 | 168 | 168 | 9,450 | 9,500 | 245 | 245 | 12,450 | 12,500 | 330 | 323 |
| 6,500 | 6,550 | 169 | 169 | 9,500 | 9,550 | 247 | 247 | 12,500 | 12,550 | 332 | 324 |
| 6,550 | 6,600 | 170 | 170 | 9,550 | 9,600 | 248 | 248 | 12,550 | 12,600 | 333 | 326 |
| 6,600 | 6,650 | 172 | 172 | 9,600 | 9,650 | 249 | 249 | 12,600 | 12,650 | 335 | 327 |
| 6,650 | 6,700 | 173 | 173 | 9,650 | 9,700 | 251 | 251 | 12,650 | 12,700 | 336 | 328 |
| 6,700 | 6,750 | 174 | 174 | 9,700 | 9,750 | 252 | 252 | 12,700 | 12,750 | 337 | 330 |
| 6,750 | 6,800 | 175 | 175 | 9,750 | 9,800 | 253 | 253 | 12,750 | 12,800 | 339 | 331 |
| 6,800 | 6,850 | 177 | 177 | 9,800 | 9,850 | 254 | 254 | 12,800 | 12,850 | 340 | 332 |
| 6,850 | 6,900 | 178 | 178 | 9,850 | 9,900 | 256 | 256 | 12,850 | 12,900 | 342 | 333 |
| 6,900 | 6,950 | 179 | 179 | 9,900 | 9,950 | 257 | 257 | 12,900 | 12,950 | 343 | 335 |
| 6,950 | 7,000 | 181 | 181 | 9,950 | 10,000 | 258 | 258 | 12,950 | 13,000 | 345 | 336 |
| \$7,0 | | Your Tax | | \$10, | | Your Tax | | \$13, | | Your Tax | |
| 7,000 | 7,050 | 182 | 182 | 10,000 | 10,050 | 260 | 260 | 13,000 | 13,050 | 346 | 337 |
| 7,050 | 7,100 | 183 | 183 | 10,050 | 10,100 | 261 | 261 | 13,050 | 13,100 | 348 | 339 |
| 7,100 7,150 | 7,150 | 185 | 185 | 10,100 | 10,150 | 263 | 262 | 13,100 | 13,150 | 349 | 340 |
| 7,150 7,200 | 7,200 7,250 | 186 187 | 186 187 | 10,150 10,200 | 10,200 10,250 | 264 265 | 264 265 | 13,150 13,200 | 13,200 13,250 | 350 352 | 341 343 |
| | | | | | | | | | | | |
| 7,250 | 7,300 | 188 | 188 | 10,250 | 10,300 | 267 | 266 | 13,250 | 13,300 | 353 | 344 |
| 7,300 | 7,350 | 190 | 190 | 10,300 | 10,350 | 268 | 267 | 13,300 | 13,350 | 355 | 345 |
| 7,350 7,400 | 7,400 7,450 | 191 192 | 191 192 | 10,350 10,400 | 10,400 10,450 | 270 271 | 269 270 | 13,350 13,400 | 13,400 13,450 | 356 358 | 346 348 |
| 7,400 | 7,430 | 192 | 192 194 | 10,400 | 10,450 | 271 273 | 270 271 | 13,400 | 13,450 | 358 | 348 349 |
| | | | | | | | | , i | | | |
| 7,500 | 7,550 7,600 | 195 | 195 | 10,500 | 10,550 10,600 | 274 | 273 | 13,500 | 13,550 | 361 | 350 |
| 7,550 7,600 | 7,650 | 196 197 | 196 197 | 10,550 10,600 | 10,650 | 276 277 | 274 275 | 13,550 13,600 | 13,600 13,650 | 362 363 | 352 353 |
| 7,650 | 7,700 | 197 | 197 | 10,000 | 10,030 | 278 | 275 | 13,650 | 13,700 | 365 | 354 |
| 7,700 | 7,750 | 200 | 200 | 10,000 | 10,750 | 280 | 278 | 13,700 | 13,750 | 366 | 355 |
| | 7,800 | | | - | 10,800 | | | 13,750 | 13,800 | | |
| 7,750 7,800 | 7,800 | 201 203 | 201 203 | 10,750 10,800 | 10,800 | 281 283 | 279 280 | 13,750 | 13,800 | 368 369 | 357 358 |
| 7,850 | 7,900 | 203 | 203 204 | 10,850 | 10,900 | 283 | 280 | 13,850 | 13,900 | 371 | 359 |
| 7,900 | 7,950 | 205 | 205 | 10,900 | 10,950 | 286 | 283 | 13,900 | 13,950 | 372 | 361 |
| 7,950 | 8,000 | 207 | 207 | 10,950 | 11,000 | 287 | 284 | 13,950 | 14,000 | 373 | 362 |
| \$8,0 | 00 | Your Tax | Is | \$11, | ,000 | Your Tax | Is | \$14, | ,000 | Your Tax | Is |
| 8,000 | 8,050 | 208 | 208 | 11,000 | 11,050 | 289 | 286 | 14,000 | 14,050 | 375 | 363 |
| 8,050 | 8,100 | 209 | 209 | 11,050 | 11,100 | 290 | 287 | 14,050 | 14,100 | 376 | 365 |
| 8,100 | 8,150 | 210 | 210 | 11,100 | 11,150 | 291 | 288 | 14,100 | 14,150 | 378 | 366 |
| 8,150 | 8,200 | 212 | 212 | 11,150 | 11,200 | 293 | 289 | 14,150 | 14,200 | 379 | 367 |
| 8,200 | 8,250 | 213 | 213 | 11,200 | 11,250 | 294 | 291 | 14,200 | 14,250 | 381 | 368 |
| 8,250 | 8,300 | 214 | 214 | 11,250 | 11,300 | 296 | 292 | 14,250 | 14,300 | 382 | 370 |
| 8,300 | 8,350 | 216 | 216 | 11,300 | 11,350 | 297 | 293 | 14,300 | 14,350 | 384 | 371 |
| 8,350 | 8,400 | 217 | 217 | 11,350 | 11,400 | 299 | 295 | 14,350 | 14,400 | 385 | 372 |
| 8,400 8,450 | 8,450 | 218 | 218 | 11,400 | 11,450 | 300 | 296 207 | 14,400 | 14,450 | 386 | 374 |
| 8,450 | 8,500 | 220 | 220 | 11,450 | 11,500 | 301 | 297 | 14,450 | 14,500 | 388 | 375 |
| 8,500 | 8,550 | 221 | 221 | 11,500 | 11,550 | 303 | 298 | 14,500 | 14,550 | 389 | 376 |
| 8,550 | 8,600 | 222 | 222 | 11,550 | 11,600 | 304 | 300 | 14,550 | 14,600 | 391 | 377 |
| 8,600 8,650 | 8,650 8,700 | 223 | 223 225 | 11,600 11,650 | 11,650 11,700 | 306 307 | 301 302 | 14,600 14,650 | 14,650 14,700 | 392 394 | 379 380 |
| 8,050 8,700 | 8,700 8,750 | 225 226 | 225 226 | 11,050 | 11,700 | 307 309 | 302 304 | 14,050 | 14,700 | 394 395 | 380 381 |
| | | | | | | | | | | | |
| 8,750 | 8,800 | 227 | 227 | 11,750 | 11,800 | 310 | 305 | 14,750 | 14,800 | 397 | 383 |
| 8,800 8,850 | 8,850 8,900 | 229 | 229 230 | 11,800 11,850 | 11,850 11,900 | 312 313 | 306 308 | 14,800 14,850 | 14,850 14,900 | 398 399 | 384 385 |
| 8,850 8,900 | 8,900 8,950 | 230 231 | 230 231 | 11,850 | 11,900 | 313 314 | 308 309 | 14,850 | 14,900 | 399 401 | 385 387 |
| 8,900 8,950 | 8,950 9,000 | 231 | 231 | 11,900 | 12,000 | 314 | 309 | 14,900 | 14,950 | 401 402 | 388 |
| 0,000 | -,000 | | | | | 510 | 510 | 1 19200 | 10,000 | 704 | 500 |

| | But | Single or Married | Married Filing | | But | Single or Married | Married Filing | | But | Single or Married | Married Filing |
|--|--|---|---|--|--|--|--|--|--|--|--|
| At least | less | Filing Separately | Jointly or Head of | At least | less than | Filing Separately | Jointly or Head of | At least | less than | Filing Separately | Jointly or Head of |
| \$15,0 | 000 | Your Tax | Household | \$18, | 000 | Your Tax | Household | ¢21 | ,000 | Your Tax | Household |
| | | | | | | | | | , | | |
| 15,000 15,050 | 15,050 15,100 | 404 | 389 | 18,000 18,050 | 18,050 18,100 | 490 | 467 | 21,000 21,050 | 21,050 21,100 | 577 | 548 |
| 15,050 | 15,100 | 405 407 | 390 392 | 18,050 | 18,100 | 492 493 | 468 469 | 21,050 21,100 | 21,100 21,150 | 578 579 | 549 550 |
| 15,100 | 15,200 | 407 | 392 | 18,150 | 18,200 | 494 | 409 | 21,100 | 21,130 | 581 | 552 |
| 15,200 | 15,250 | 408 | 394 | 18,200 | 18,250 | 496 | 472 | 21,130 | 21,250 | 582 | 553 |
| | | | | | | | | | | | |
| 15,250 | 15,300 | 411 | 396 | 18,250 | 18,300 | 497 | 473 | 21,250 | 21,300 | 584 | 555 |
| 15,300 15,350 | 15,350 15,400 | 412 414 | 397 398 | 18,300 18,350 | 18,350 18,400 | 499 | 475 | 21,300 21,350 | 21,350 21,400 | 585 587 | 556 |
| 15,350 | 15,400 | 414 | 398 400 | 18,350 | 18,400 | 500 502 | 476 477 | 21,350 21,400 | 21,400 21,450 | 588 | 558 559 |
| 15,450 | 15,500 | 417 | 400 | 18,450 | 18,500 | 502 | 479 | 21,400 | 21,500 | 589 | 560 |
| , | , | | | , | | | | | | | |
| 15,500 | 15,550 | 418 | 402 | 18,500 | 18,550 18,600 | 505 | 480 | 21,500 | 21,550 | 591 | 562 |
| 15,550 15,600 | 15,600 15,650 | 420 421 | 403 405 | 18,550 18,600 | 18,650 | 506 507 | 481 482 | 21,550 21,600 | 21,600 21,650 | 592 594 | 563 565 |
| 15,000 | 15,050 | 421 422 | 403 | 18,650 | 18,050 | 509 | 482 484 | 21,650 | 21,050 21,700 | 594 595 | 566 |
| 15,700 | 15,750 | 424 | 400 | 18,700 | 18,750 | 510 | 485 | 21,000 | 21,750 | 595 | 568 |
| , | , | | | | <i>,</i> | | | <i>,</i> | | | |
| 15,750 15,800 | 15,800 15,850 | 425 | 409 | 18,750 18,800 | 18,800 18,850 | 512 | 486 | 21,750 21,800 | 21,800 21,850 | 598 | 569 |
| 15,800 | 15,850 | 427 428 | 410 411 | 18,800 | 18,850 | 513 515 | 488 489 | 21,800 | 21,850 21,900 | 600 601 | 571 572 |
| 15,850 | 15,900 | 428 | 411 412 | 18,900 | 18,900 | 515 | 489 490 | 21,850 21,900 | 21,900 | 602 | 573 |
| 15,950 | 16,000 | 431 | 412 | 18,950 | 19,000 | 517 | 491 | 21,950 | 22,000 | 604 | 575 |
| \$16,0 | , | Your Tax | | \$19, | · · · | Your Tax | | | ,000 | Your Tax | |
| . , | | 433 | 415 | . , | | 519 | 493 | | | 605 | 576 |
| 16,000 16,050 | 16,050 16,100 | 433 | 415 | 19,000 19,050 | 19,050 19,100 | 520 | 493 | 22,000 22,050 | 22,050 22,100 | 607 | 578 |
| 16,050 | 16,100 | 434 | 410 | 19,050 | 19,100 | 520 522 | 494 495 | 22,050 | 22,100 | 608 | 578 579 |
| 16,150 | 16,200 | 437 | 419 | 19,100 | 19,200 | 523 | 497 | 22,150 | 22,200 | 610 | 581 |
| 16,200 | 16,250 | 438 | 420 | 19,200 | 19,250 | 525 | 498 | 22,200 | 22,250 | 611 | 582 |
| 16,250 | 16,300 | 440 | 422 | 19,250 | 19,300 | 526 | 499 | 22,250 | 22,300 | 613 | 584 |
| 16,250 | 16,350 | 440 441 | 422 423 | 19,250 | 19,300 | 528 | 499 501 | 22,250 22,300 | 22,300 | 613 | 585 |
| 16,350 | 16,400 | 443 | 423 | 19,350 | 19,400 | 528 | 502 | 22,350 | 22,330 | 615 | 586 |
| 16,400 | 16,450 | 444 | 425 | 19,400 | 19,450 | 530 | 502 | 22,400 | 22,450 | 617 | 588 |
| 16,450 | 16,500 | 445 | 427 | 19,450 | 19,500 | 532 | 504 | 22,450 | 22,500 | 618 | 589 |
| 16,500 | 16,550 | 447 | 428 | 19,500 | 19,550 | 533 | 506 | 22,500 | 22,550 | 620 | 591 |
| 16,550 | 16,600 | 448 | 429 | 19,550 | 19,600 | 535 | 507 | 22,550 | 22,600 | 621 | 592 |
| 16,600 | 16,650 | 450 | 431 | 19,600 | 19,650 | 536 | 508 | 22,600 | 22,650 | 623 | 594 |
| 16,650 | 16,700 | 451 | 432 | 19,650 | 19,700 | 538 | 510 | 22,650 | 22,700 | 624 | 595 |
| 16,700 | 16,750 | 453 | 433 | 19,700 | 19,750 | 539 | 511 | 22,700 | 22,750 | 625 | 596 |
| 16,750 | 16,800 | 454 | 434 | 19,750 | 19,800 | 541 | 512 | 22,750 | 22,800 | 627 | 598 |
| 16,800 | 16,850 | 456 | 436 | 19,800 | 19,850 | 542 | 513 | 22,800 | 22,850 | 628 | 599 |
| 16,850 | 16,900 | 457 | 437 | 19,850 | 19,900 | 543 | 515 | 22,850 | 22,900 | 630 | 601 |
| 16,900 16,950 | 16,950 17,000 | 458 460 | 438 440 | 19,900 19,950 | 19,950 20,000 | 545 546 | 516 517 | 22,900 22,950 | 22,950 23,000 | 631 633 | 602 604 |
| <u> </u> | , | Your Tax | | \$20, | , | Your Tax | | | ,000 | Your Tax | |
| 17,000 | 17,050 | 461 | 441 | 20,000 | 20,050 | 548 | 519 | 23,000 | 23,050 | 634 | 605 |
| 17,050 | 17,100 | 463 | 442 | 20,050 | 20,100 | 549 | 520 | 23,050 | 23,100 | 636 | 607 |
| 17,100 | 17,150 | 464 | 444 | 20,100 | 20,150 | 551 | 522 | 23,100 | 23,150 | 637 | 608 |
| 17,150 | 17,200 | 466 | 445 | 20,150 | 20,200 | 552 | 523 | 23,150 | 23,200 | 638 | 609 |
| 17,200 | 17,250 | 467 | 446 | 20,200 | 20,250 | 553 | 524 | 23,200 | 23,250 | 640 | 611 |
| 17,250 | 17,300 | 469 | 447 | 20,250 | 20,300 | 555 | 526 | 23,250 | 23,300 | 641 | 612 |
| 17,300 | 17,350 | 470 | 449 | 20,300 | 20,350 | 556 | 527 | 23,300 | 23,350 | 643 | 614 |
| 17,350 | 17,400 | 471 | 450 | 20,350 | 20,400 | 558 | 529 | 23,350 | 23,400 | 644 | 615 |
| 17,400 | 17,450 | 473 | 451 | 20,400 | 20,450 | 559 | 530 | 23,400 | 23,450 | 646 | 617 |
| 17,450 | 17,500 | 474 | 453 | 20,450 | 20,500 | 561 | 532 | 23,450 | 23,500 | 647 | 618 |
| 17,500 | | 1 - 2 | 454 | 20,500 | 20,550 | 562 | 533 | 23,500 | 23,550 | 649 | 620 |
| | 17,550 | 476 | | | | | 535 | | | | 621 |
| 17,550 | 17,600 | 477 | 455 | 20,550 | 20,600 | 564 | 555 | 23,550 | 23,600 | 650 | |
| 17,550 17,600 | 17,600 17,650 | 477 479 | 455 456 | 20,600 | 20,650 | 565 | 536 | 23,600 | 23,650 | 651 | 622 |
| 17,550 17,600 17,650 | 17,600 17,650 17,700 | 477 479 480 | 455 456 458 | 20,600 20,650 | 20,650 20,700 | 565 566 | 536 537 | 23,600 23,650 | 23,650 23,700 | 651 653 | 622 624 |
| 17,550 17,600 | 17,600 17,650 | 477 479 | 455 456 | 20,600 | 20,650 | 565 | 536 | 23,600 | 23,650 | 651 | 622 |
| 17,550 17,600 17,650 17,700 17,750 | 17,600 17,650 17,700 17,750 17,800 | 477 479 480 | 455 456 458 | 20,600 20,650 20,700 20,750 | 20,650 20,700 20,750 20,800 | 565 566 | 536 537 | 23,600 23,650 23,700 23,750 | 23,650 23,700 23,750 23,800 | 651 653 | 622 624 |
| 17,550 17,600 17,650 17,700 17,750 17,800 | 17,600 17,650 17,700 17,750 17,800 17,850 | 477 479 480 481 | 455 456 458 459 | 20,600 20,650 20,700 20,750 20,800 | 20,650 20,700 20,750 20,800 20,850 | 565 566 568 569 571 | 536 537 539 | 23,600 23,650 23,700 23,750 23,800 | 23,650 23,700 23,750 23,800 23,850 | 651 653 654 | 622 624 625 |
| 17,550 17,600 17,650 17,700 17,750 17,800 17,850 | 17,600 17,650 17,700 17,750 17,800 17,850 17,900 | 477 479 480 481 483 484 486 | 455 456 458 459 460 462 463 | 20,600 20,650 20,700 20,750 20,800 20,850 | 20,650 20,700 20,750 20,800 20,850 20,900 | 565 566 568 569 571 572 | 536 537 539 540 542 543 | 23,600 23,650 23,700 23,750 23,800 23,850 | 23,650 23,700 23,750 23,800 23,850 23,900 | 651 653 654 656 657 659 | 622 624 625 627 628 630 |
| 17,550 17,600 17,650 17,700 17,750 17,800 | 17,600 17,650 17,700 17,750 17,800 17,850 | 477 479 480 481 483 484 | 455 456 458 459 460 462 | 20,600 20,650 20,700 20,750 20,800 | 20,650 20,700 20,750 20,800 20,850 | 565 566 568 569 571 | 536 537 539 540 542 | 23,600 23,650 23,700 23,750 23,800 | 23,650 23,700 23,750 23,800 23,850 | 651 653 654 656 657 | 622 624 625 627 628 |

| | | Single or | Married | | | Single or | Married | | | Single or | Married |
|------------------|------------------|------------|-----------------------|------------------|------------------|------------|-----------------------|------------------|------------------|------------|----------------------|
| | But | Married | Filing | | But | Married | Filing | | But | Married | Filing |
| At | less | Filing | Jointly or Head of | At | less | Filing | Jointly or Head of | At | less | Filing | Jointly or |
| least | than | Separately | Household | least | than | Separately | Household | least | than | Separately | Head of Household |
| \$24, | 000 | Your Tax | | \$27, | 000 | Your Tax | | \$30 | ,000 | Your Tax | |
| 24,000 | 24,050 | 663 | 634 | 27,000 | 27,050 | 759 | 720 | 30,000 | 30,050 | 860 | 807 |
| 24,050 | 24,100 | 664 | 635 | 27,050 | 27,100 | 761 | 722 | 30,050 | 30,100 | 862 | 808 |
| 24,100 | 24,150 | 666 | 637 | 27,100 | 27,150 | 762 | 723 | 30,100 | 30,150 | 863 | 810 |
| 24,150 | 24,200 | 667 | 638 | 27,150 | 27,200 | 764 | 725 | 30,150 | 30,200 | 865 | 811 |
| 24,200 | 24,250 | 669 | 640 | 27,200 | 27,250 | 766 | 726 | 30,200 | 30,250 | 867 | 812 |
| 24,250 | 24,300 | 670 | 641 | 27,250 | 27,300 | 767 | 728 | 30,250 | 30,300 | 868 | 814 |
| 24,300 | 24,350 | 672 | 643 | 27,300 | 27,350 | 769 | 729 | 30,300 | 30,350 | 870 | 815 |
| 24,350 | 24,400 | 673 | 644 | 27,350 | 27,400 | 771 | 730 | 30,350 | 30,400 | 872 | 817 |
| 24,400 | 24,450 | 674 | 645 | 27,400 | 27,450 | 772 | 732 | 30,400 | 30,450 | 873 | 818 |
| 24,450 | 24,500 | 676 | 647 | 27,450 | 27,500 | 774 | 733 | 30,450 | 30,500 | 875 | 820 |
| 24,500 | 24,550 | 677 | 648 | 27,500 | 27,550 | 776 | 735 | 30,500 | 30,550 | 877 | 821 |
| 24,550 | 24,600 | 679 | 650 | 27,550 | 27,600 | 778 | 736 | 30,550 | 30,600 | 878 | 823 |
| 24,600 | 24,650 | 680 | 651 | 27,600 | 27,650 | 779 | 738 | 30,600 | 30,650 | 880 | 824 |
| 24,650 | 24,700 | 682 | 653 | 27,650 | 27,700 | 781 | 739 | 30,650 | 30,700 | 882 | 825 |
| 24,700 | 24,750 | 683 | 654 | 27,700 | 27,750 | 783 | 740 | 30,700 | 30,750 | 883 | 827 |
| 24,750 | 24,800 | 685 | 656 | 27,750 | 27,800 | 784 | 742 | 30,750 | 30,800 | 885 | 828 |
| 24,800 | 24,850 | 686 | 657 | 27,800 | 27,850 | 786 | 743 | 30,800 | 30,850 | 887 | 830 |
| 24,850 | 24,900 | 687 | 658 | 27,850 | 27,900 | 788 | 745 | 30,850 | 30,900 | 888 | 831 |
| 24,900 24,950 | 24,950 | 689 | 660 | 27,900 | 27,950 | 789 | 746 | 30,900 | 30,950 | 890 | 833 |
| 24,950 | 25,000 | 690 | 661 | 27,950 | 28,000 | 791 | 748 | 30,950 | 31,000 | 892 | 834 |
| \$25, | | Your Tax | | \$28, | | Your Tax | | | ,000 | Your Tax | |
| 25,000 | 25,050 | 692 | 663 | 28,000 | 28,050 | 793 | 749 | 31,000 | 31,050 | 893 | 836 |
| 25,050 25,100 | 25,100 25,150 | 694 695 | 664 666 | 28,050 28,100 | 28,100 28,150 | 794 796 | 751 752 | 31,050 31,100 | 31,100 31,150 | 895 897 | 837 838 |
| 25,100 | 25,150 | 693 | 667 | 28,100 | 28,150 | 798 798 | 752 | 31,100 | 31,200 | 897 | 838 840 |
| 25,200 | 25,250 | 699 | 668 | 28,200 | 28,250 | 798 | 755 | 31,200 | 31,250 | 900 | 840 841 |
| <i>,</i> | | | | | | | | | | | |
| 25,250 25,300 | 25,300 25,350 | 700 702 | 670 671 | 28,250 28,300 | 28,300 28,350 | 801 803 | 756 758 | 31,250 31,300 | 31,300 31,350 | 902 904 | 843 844 |
| 25,300 25,350 | 25,350 25,400 | 702 704 | 673 | 28,300 | 28,350 | 803 804 | 738 759 | 31,350 | 31,330 | 904 905 | 844 846 |
| 25,400 | 25,450 | 704 | 674 | 28,400 | 28,450 | 806 | 761 | 31,400 | 31,400 | 907 | 847 |
| 25,450 | 25,500 | 707 | 676 | 28,450 | 28,500 | 808 | 762 | 31,450 | 31,500 | 909 | 848 |
| 25,500 | 25,550 | 709 | 677 | 28,500 | 28,550 | 809 | 764 | 31,500 | 31,550 | 910 | 850 |
| 25,550 | 25,600 | 710 | 679 | 28,550 | 28,600 | 811 | 765 | 31,550 | 31,600 | 912 | 851 |
| 25,600 | 25,650 | 712 | 680 | 28,600 | 28,650 | 813 | 766 | 31,600 | 31,650 | 914 | 853 |
| 25,650 | 25,700 | 714 | 681 | 28,650 | 28,700 | 814 | 768 | 31,650 | 31,700 | 915 | 854 |
| 25,700 | 25,750 | 715 | 683 | 28,700 | 28,750 | 816 | 769 | 31,700 | 31,750 | 917 | 856 |
| 25,750 | 25,800 | 717 | 684 | 28,750 | 28,800 | 818 | 771 | 31,750 | 31,800 | 919 | 857 |
| 25,800 | 25,850 | 719 | 686 | 28,800 | 28,850 | 820 | 772 | 31,800 | 31,850 | 920 | 859 |
| 25,850 | 25,900 | 720 | 687 | 28,850 | 28,900 | 821 | 774 | 31,850 | 31,900 | 922 | 860 |
| 25,900 | 25,950 | 722 | 689 | 28,900 | 28,950 | 823 | 775 | 31,900 | 31,950 | 924 | 861 |
| 25,950 | 26,000 | 724 | 690 | 28,950 | 29,000 | 825 | 776 | 31,950 | 32,000 | 925 | 863 |
| \$26, | | Your Tax | | \$29, | | Your Tax | | | ,000 | Your Tax | |
| 26,000 | 26,050 | 725 | 692 | 29,000 | 29,050 | 826 | 778 | 32,000 | 32,050 | 927 | 864 |
| 26,050 | 26,100 | 727 | 693 | 29,050 | 29,100 | 828 | 779 | 32,050 | 32,100 | 929 | 866 |
| 26,100 26,150 | 26,150 26,200 | 729 730 | 694 696 | 29,100 29,150 | 29,150 29,200 | 830 831 | 781 782 | 32,100 32,150 | 32,150 32,200 | 930 932 | 867 869 |
| 26,200 | 26,200 | 730 | 690 697 | 29,130 | 29,200 | 833 | 782 | 32,130 | 32,250 | 932 934 | 870 |
| | | | | | | | | | | | |
| 26,250 26,300 | 26,300 26,350 | 734 736 | 699 700 | 29,250 29,300 | 29,300 29,350 | 835 836 | 785 787 | 32,250 32,300 | 32,300 32,350 | 935 937 | 872 873 |
| 26,300 | 26,350 26,400 | 736 | 700 702 | 29,300 29,350 | 29,350 29,400 | 830 | 787 788 | 32,300 | 32,350 32,400 | 937 939 | 873 874 |
| 26,400 | 26,450 | 739 | 702 | 29,400 | 29,400 | 840 | 789 | 32,400 | 32,400 | 940 | 876 |
| 26,450 | 26,500 | 741 | 704 | 29,450 | 29,500 | 841 | 791 | 32,450 | 32,500 | 942 | 877 |
| 26,500 | 26,550 | 742 | 706 | 29.500 | 29,550 | 843 | 792 | 32,500 | 32,550 | 944 | 879 |
| 26,500 | 26,550 26,600 | 742 744 | 706 707 | 29,500 29,550 | 29,550 29,600 | 843 845 | 792 794 | 32,550 | 32,550 32,600 | 944 946 | 879 880 |
| 26,600 | 26,650 | 746 | 707 | 29,600 | 29,650 | 846 | 795 | 32,600 | 32,650 | 947 | 882 |
| 26,650 | 26,700 | 747 | 710 | 29,650 | 29,700 | 848 | 797 | 32,650 | 32,700 | 949 | 883 |
| 26,700 | 26,750 | 749 | 712 | 29,700 | 29,750 | 850 | 798 | 32,700 | 32,750 | 951 | 884 |
| 26,750 | 26,800 | 751 | 713 | 29,750 | 29,800 | 851 | 800 | 32,750 | 32,800 | 952 | 886 |
| 26,800 | 26,850 | 752 | 715 | 29,800 | 29,850 | 853 | 800 | 32,800 | 32,800 | 952 954 | 887 |
| 26,850 | 26,900 | 754 | 716 | 29,850 | 29,900 | 855 | 802 | 32,850 | 32,900 | 956 | 889 |
| 26,900 | 26,950 | 756 | 717 | 29,900 | 29,950 | 856 | 804 | 32,900 | 32,950 | 957 | 890 |
| 26,950 | 27,000 | 757 | 719 | 29,950 | 30,000 | 858 | 805 | 32,950 | 33,000 | 959 | 892 |
| | , | | | | , | | | . , | , | | |

| At least | But less than | Single or Married Filing | Married Filing Jointly or Head of | At least | But less than | Single or Married Filing | Married Filing Jointly or Head of | At least | But less than | Single or Married Filing | Married Filing Jointly or Head of |
|--|--|----------------------------------|--|--|--|----------------------------------|--|----------------------------|----------------------------|----------------------------------|--|
| least | tnan | Separately | Head of Household | least | than | Separately | Head of Household | least | than | Separately | Head of Household |
| \$33,(| 000 | Your Tax | Is | \$36, | 000 | Your Tax | Is | \$39 | ,000 | Your Tax | Is |
| 33,000 | 33,050 | 961 | 893 | 36,000 | 36,050 | 1,061 | 980 | 39,000 | 39,050 | 1,162 | 1,066 |
| 33,050 | 33,100 | 962 | 895 | 36,050 | 36,100 | 1,063 | 981 | 39,050 | 39,100 | 1,164 | 1,067 |
| 33,100 | 33,150 | 964 | 896 | 36,100 | 36,150 | 1,065 | 982 | 39,100 | 39,150 | 1,166 | 1,069 |
| 33,150 33,200 | 33,200 33,250 | 966 967 | 897 899 | 36,150 36,200 | 36,200 36,250 | 1,066 1,068 | 984 985 | 39,150 39,200 | 39,200 39,250 | 1,167 1,169 | 1,070 1,072 |
| | | | | | | | | | | | |
| 33,250 | 33,300 | 969 | 900 | 36,250 | 36,300 | 1,070 | 987 | 39,250 | 39,300 | 1,171 | 1,073 |
| 33,300 33,350 | 33,350 33,400 | 971 972 | 902 903 | 36,300 36,350 | 36,350 36,400 | 1,072 1,073 | 988 990 | 39,300 39,350 | 39,350 39,400 | 1,172 | 1,075 |
| 33,400 | 33,400 | 972 974 | 903 905 | 36,350 | 36,400 | 1,075 | 990 991 | 39,330 39,400 | 39,400 39,450 | 1,174 1,176 | 1,076 1,077 |
| 33,450 | 33,500 | 976 | 906 | 36,450 | 36,500 | 1,077 | 992 | 39,450 | 39,500 | 1,177 | 1,079 |
| , i | , | 077 | 008 | | | | 004 | 39,500 | <i>,</i> | | |
| 33,500 33,550 | 33,550 33,600 | 977 979 | 908 909 | 36,500 36,550 | 36,550 36,600 | 1,078 1,080 | 994 995 | 39,500 39,550 | 39,550 39,600 | 1,179 1,181 | 1,080 1,082 |
| 33,600 | 33,650 | 981 | 909 910 | 36,600 | 36,650 | 1,080 | 995 997 | 39,600 | 39,650 | 1,181 | 1,082 |
| 33,650 | 33,700 | 982 | 912 | 36,650 | 36,700 | 1,083 | 998 | 39,650 | 39,700 | 1,184 | 1,085 |
| 33,700 | 33,750 | 984 | 913 | 36,700 | 36,750 | 1,085 | 1,000 | 39,700 | 39,750 | 1,186 | 1,086 |
| 33,750 | 33,800 | 986 | 915 | 36,750 | 36,800 | 1,087 | 1,001 | 39,750 | 39,800 | 1,187 | 1,088 |
| 33,800 | 33,850 | 988 | 915 916 | 36,800 | 36,850 | 1,087 | 1,001 | 39,800 | 39,850 | 1,187 | 1,088 |
| 33,850 | 33,900 | 989 | 918 | 36,850 | 36,900 | 1,090 | 1,005 | 39,850 | 39,900 | 1,191 | 1,090 |
| 33,900 | 33,950 | 991 | 919 | 36,900 | 36,950 | 1,092 | 1,005 | 39,900 | 39,950 | 1,192 | 1,092 |
| 33,950 | 34,000 | 993 | 920 | 36,950 | 37,000 | 1,093 | 1,007 | 39,950 | 40,000 | 1,194 | 1,093 |
| \$34,0 | 000 | Your Tax | Is | \$37, | 000 | Your Tax | Is | \$40 | ,000 | Your Tax | Is |
| 34,000 | 34,050 | 994 | 922 | 37,000 | 37,050 | 1,095 | 1,008 | 40,000 | 40,050 | 1,196 | 1,095 |
| 34,050 | 34,100 | 996 | 923 | 37,050 | 37,100 | 1,097 | 1,010 | 40,050 | 40,100 | 1,198 | 1,096 |
| 34,100 | 34,150 | 998 | 925 | 37,100 | 37,150 | 1,098 | 1,011 | 40,100 | 40,150 | 1,199 | 1,098 |
| 34,150 | 34,200 | 999 | 926 | 37,150 | 37,200 | 1,100 | 1,013 | 40,150 | 40,200 | 1,201 | 1,099 |
| 34,200 | 34,250 | 1,001 | 928 | 37,200 | 37,250 | 1,102 | 1,014 | 40,200 | 40,250 | 1,203 | 1,100 |
| 34,250 | 34,300 | 1,003 | 929 | 37,250 | 37,300 | 1,103 | 1,016 | 40,250 | 40,300 | 1,204 | 1,102 |
| 34,300 | 34,350 | 1,004 | 931 | 37,300 | 37,350 | 1,105 | 1,017 | 40,300 | 40,350 | 1,206 | 1,103 |
| 34,350 | 34,400 | 1,006 | 932 | 37,350 | 37,400 | 1,107 | 1,018 | 40,350 | 40,400 | 1,208 | 1,105 |
| 34,400 34,450 | 34,450 34,500 | 1,008 1,009 | 933 935 | 37,400 37,450 | 37,450 37,500 | $1,108 \\ 1,110$ | 1,020 1,021 | 40,400 40,450 | 40,450 40,500 | 1,209 1,211 | 1,106 1,108 |
| , í | | | | | | | | , í | <i>,</i> | | |
| 34,500 | 34,550 | 1,011 | 936 | 37,500 | 37,550 | 1,112 | 1,023 | 40,500 | 40,550 | 1,213 | 1,109 |
| 34,550 34,600 | 34,600 34,650 | 1,013 1,014 | 938 939 | 37,550 37,600 | 37,600 37,650 | $1,114 \\ 1,115$ | 1,024 1,026 | 40,550 40,600 | 40,600 40,650 | 1,214 1,216 | $1,111 \\ 1,112$ |
| 34,650 | 34,030 | 1,014 | 939 941 | 37,650 | 37,030 | 1,115 | 1,020 | 40,650 | 40,030 | 1,210 | 1,112 |
| 34,700 | 34,750 | 1,010 | 942 | 37,700 | 37,750 | 1,119 | 1,027 | 40,700 | 40,750 | 1,210 | 1,115 |
| 34,750 | 34,800 | 1,019 | 944 | 37,750 | 37,800 | 1,120 | 1,030 | 40,750 | 40.800 | 1,221 | 1,116 |
| 34,750 | 34,800 | 1,019 | 944 945 | 37,800 | 37,800 | 1,120 | 1,030 | 40,750 | 40,800 | 1,221 | 1,110 |
| 34,850 | 34,900 | 1,021 | 946 | 37,850 | 37,900 | 1,122 | 1,031 | 40,850 | 40,900 | 1,223 | 1,110 |
| 34,900 | 34,950 | 1,024 | 948 | 37,900 | 37,950 | 1,125 | 1,034 | 40,900 | 40,950 | 1,226 | 1,121 |
| 34,950 | 35,000 | 1,026 | 949 | 37,950 | 38,000 | 1,127 | 1,036 | 40,950 | 41,000 | 1,228 | 1,122 |
| \$35,0 | 000 | Your Tax | Is | \$38, | 000 | Your Tax | Is | \$41 | ,000 | Your Tax | Is |
| 35,000 | 35,050 | 1,028 | 951 | 38,000 | 38,050 | 1,129 | 1,037 | 41,000 | 41,050 | 1,229 | 1,124 |
| 35,050 | 35,100 | 1,030 | 952 | 38,050 | 38,100 | 1,130 | 1,039 | 41,050 | 41,100 | 1,231 | 1,125 |
| 35,100 | 35,150 | 1,031 | 954 | 38,100 | 38,150 | 1,132 | 1,040 | 41,100 | 41,150 | 1,233 | 1,126 |
| 35,150 35,200 | 35,200 35,250 | 1,033 1,035 | 955 956 | 38,150 38,200 | 38,200 38,250 | 1,134 1,135 | 1,041 1,043 | 41,150 41,200 | 41,200 41,250 | 1,234 1,236 | 1,128 1,129 |
| - | | | | | | | | | | | |
| 35,250 | 35,300 | 1,036 | 958 | 38,250 | 38,300 | 1,137 | 1,044 | 41,250 | 41,300 | 1,238 | 1,131 |
| 35,300 | 35,350 | 1,038 | 959 | 38,300 38,350 | 38,350 | 1,139 | 1,046 | 41,300 | 41,350 | 1,240 | 1,132 |
| 35,350 35,400 | 35,400 35,450 | 1,040 1,041 | 961 962 | 38,350 38,400 | 38,400 38,450 | $1,140 \\ 1,142$ | 1,047 1,049 | 41,350 41,400 | 41,400 41,450 | 1,241 1,243 | 1,134 1,135 |
| 35,400 | 35,500 | 1,041 | 902 964 | 38,400 | 38,500 | 1,142 | 1,049 | 41,400 | 41,500 | 1,245 | 1,135 |
| - | | | | | | | | | | | |
| 35,500 | 35,550 35,600 | 1,045 1,046 | 965 967 | 38,500 38,550 | 38,550 38,600 | 1,145 1,147 | 1,052 1,053 | 41,500 41,550 | 41,550 41,600 | 1,246 1,248 | 1,138 1,139 |
| 12 221 | | 1,040 | | | 38,650 | 1,147 | 1,055 | 41,550 | 41,650 | 1,248 | 1,139 |
| 35,550 35,600 | 35.650 | 1 048 | 968 | | | | | 111000 | | 1,400 | 1,1-11 |
| 35,600 35,650 | 35,650 | 1,048 1,050 | 968 969 | 38,600 38,650 | | | | 41,650 | 41,700 | | 1,142 |
| 35,600 | 35,650 35,700 35,750 | 1,048 1,050 1,051 | | 38,650 38,700 | 38,700 38,750 | 1,150 1,152 | 1,056 1,057 | 41,650 41,700 | 41,700 41,750 | 1,251 1,253 | 1,142 1,144 |
| 35,600 35,650 35,700 | 35,650 35,700 35,750 | 1,050 1,051 | 969 971 | 38,650 38,700 | 38,700 38,750 | 1,150 1,152 | 1,056 1,057 | 41,700 | 41,750 | 1,251 1,253 | 1,144 |
| 35,600 35,650 35,700 35,750 | 35,650 35,700 35,750 35,800 | 1,050 1,051 1,053 | 969 971 972 | 38,650 38,700 38,750 | 38,700 38,750 38,800 | 1,150 1,152 1,154 | 1,056 1,057 1,059 | 41,700 41,750 | 41,750 41,800 | 1,251 1,253 1,255 | 1,144 1,145 |
| 35,600 35,650 35,700 35,750 35,800 35,850 | 35,650 35,700 35,750 35,800 35,850 35,900 | 1,050 1,051 | 969 971 | 38,650 38,700 38,750 38,800 38,850 | 38,700 38,750 38,800 38,850 38,900 | 1,150 1,152 | 1,056 1,057 | 41,700 | 41,750 | 1,251 1,253 | 1,144 |
| 35,600 35,650 35,700 35,750 35,800 | 35,650 35,700 35,750 35,800 35,850 | 1,050 1,051 1,053 1,055 | 969 971 972 974 | 38,650 38,700 38,750 38,800 | 38,700 38,750 38,800 38,850 | 1,150 1,152 1,154 1,156 | 1,056 1,057 1,059 1,060 | 41,700 41,750 41,800 | 41,750 41,800 41,850 | 1,251 1,253 1,255 1,256 | 1,144 1,145 1,147 |

| | _ | Single or | Married | | _ | Single or | Married | | _ | Single or | Married |
|------------------|------------------|-------------------|----------------------|------------------|------------------|-------------------|----------------------|------------------|------------------|-------------------|----------------------|
| At | But less | Married Filing | Filing Jointly or | At | But less | Married Filing | Filing Jointly or | At | But less | Married Filing | Filing Jointly or |
| least | than | Separately | Head of | least | than | Separately | Head of | least | than | Separately | Head of |
| \$42,0 | 000 | Your Tax | Household | \$45, | 000 | Your Tax | Household | \$48, | 000 | Your Tax | Household |
| 42.000 | 42,050 | 1,263 | 1,152 | 45,000 | 45,050 | 1,364 | 1,239 | 48,000 | 48,050 | 1,465 | 1,325 |
| 42,000 | 42,100 | 1,265 | 1,152 | 45,050 | 45,100 | 1,366 | 1,240 | 48,050 | 48,100 | 1,466 | 1,325 |
| 42,100 | 42,150 | 1,266 | 1,155 | 45,100 | 45,150 | 1,367 | 1,242 | 48,100 | 48,150 | 1,468 | 1,328 |
| 42,150 | 42,200 | 1,268 | 1,157 | 45,150 | 45,200 | 1,369 | 1,243 | 48,150 | 48,200 | 1,470 | 1,329 |
| 42,200 | 42,250 | 1,270 | 1,158 | 45,200 | 45,250 | 1,371 | 1,244 | 48,200 | 48,250 | 1,471 | 1,331 |
| 42,250 | 42,300 | 1,271 | 1,160 | 45,250 | 45,300 | 1,372 | 1,246 | 48,250 | 48,300 | 1,473 | 1,332 |
| 42,300 | 42,350 | 1,273 | 1,161 | 45,300 | 45,350 | 1,374 | 1,247 | 48,300 | 48,350 | 1,475 | 1,334 |
| 42,350 | 42,400 | 1,275 | 1,162 | 45,350 | 45,400 | 1,376 | 1,249 | 48,350 | 48,400 | 1,476 | 1,335 |
| 42,400 42,450 | 42,450 42,500 | 1,276 1,278 | 1,164 1,165 | 45,400 45,450 | 45,450 45,500 | 1,377 1,379 | 1,250 1,252 | 48,400 48,450 | 48,450 48,500 | 1,478 1,480 | 1,337 1,338 |
| | <i>,</i> | | | , | | | | · · | | | |
| 42,500 42,550 | 42,550 42,600 | 1,280 | 1,167 | 45,500 45,550 | 45,550 45,600 | 1,381 | 1,253 | 48,500 48,550 | 48,550 48,600 | 1,481 | 1,340 |
| 42,550 | 42,650 | 1,282 1,283 | $1,168 \\ 1,170$ | 45,550 | 45,650 | 1,382 1,384 | 1,255 1,256 | 48,600 | 48,650 | 1,483 1,485 | 1,341 1,342 |
| 42,650 | 42,700 | 1,285 | 1,170 | 45,650 | 45,700 | 1,386 | 1,250 | 48,650 | 48,700 | 1,485 | 1,344 |
| 42,700 | 42,750 | 1,287 | 1,172 | 45,700 | 45,750 | 1,387 | 1,259 | 48,700 | 48,750 | 1,488 | 1,345 |
| 42,750 | 42,800 | 1,288 | 1,174 | 45,750 | 45,800 | 1,389 | 1,260 | 48,750 | 48,800 | 1,490 | 1,347 |
| 42,730 | 42,850 | 1,288 | 1,174 | 45,800 | 45,850 | 1,389 | 1,260 | 48,800 | 48,850 | 1,490 | 1,347 |
| 42,850 | 42,900 | 1,290 | 1,177 | 45,850 | 45,900 | 1,392 | 1,263 | 48,850 | 48,900 | 1,493 | 1,350 |
| 42,900 | 42,950 | 1,293 | 1,178 | 45,900 | 45,950 | 1,394 | 1,265 | 48,900 | 48,950 | 1,495 | 1,351 |
| 42,950 | 43,000 | 1,295 | 1,180 | 45,950 | 46,000 | 1,396 | 1,266 | 48,950 | 49,000 | 1,497 | 1,352 |
| \$43,0 | 000 | Your Tax | Is | \$46, | 000 | Your Tax | Is | \$49, | 000 | Your Tax | Is |
| 43,000 | 43,050 | 1,297 | 1,181 | 46,000 | 46,050 | 1,397 | 1,268 | 49,000 | 49,050 | 1,498 | 1,354 |
| 43,050 | 43,100 | 1,298 | 1,183 | 46,050 | 46,100 | 1,399 | 1,269 | 49,050 | 49,100 | 1,500 | 1,355 |
| 43,100 43,150 | 43,150 43,200 | 1,300 1,302 | 1,184 1,185 | 46,100 46,150 | 46,150 46,200 | 1,401 1,402 | 1,270 1,272 | 49,100 49,150 | 49,150 49,200 | 1,502 1,503 | 1,357 1,358 |
| 43,200 | 43,250 | 1,302 | 1,185 | 46,200 | 46,250 | 1,402 | 1,272 | 49,150 | 49,200 | 1,505 | 1,358 |
| | | | | | | | | | | | |
| 43,250 43,300 | 43,300 43,350 | 1,305 1,307 | 1,188 1,190 | 46,250 46,300 | 46,300 46,350 | 1,406 1,408 | 1,275 1,276 | 49,250 49,300 | 49,300 49,350 | 1,507 1,508 | 1,361 1,363 |
| 43,350 | 43,400 | 1,307 | 1,190 | 46,350 | 46,400 | 1,408 | 1,270 | 49,350 | 49,400 | 1,510 | 1,364 |
| 43,400 | 43,450 | 1,310 | 1,193 | 46,400 | 46,450 | 1,411 | 1,279 | 49,400 | 49,450 | 1,512 | 1,365 |
| 43,450 | 43,500 | 1,312 | 1,194 | 46,450 | 46,500 | 1,413 | 1,280 | 49,450 | 49,500 | 1,513 | 1,367 |
| 43,500 | 43,550 | 1,313 | 1,196 | 46,500 | 46,550 | 1,414 | 1,282 | 49,500 | 49,550 | 1,515 | 1,368 |
| 43,550 | 43,600 | 1,315 | 1,197 | 46,550 | 46,600 | 1,416 | 1,283 | 49,550 | 49,600 | 1,517 | 1,370 |
| 43,600 | 43,650 | 1,317 | 1,198 | 46,600 | 46,650 | 1,418 | 1,285 | 49,600 | 49,650 | 1,518 | 1,371 |
| 43,650 | 43,700 | 1,318 | 1,200 | 46,650 | 46,700 | 1,419 | 1,286 | 49,650 | 49,700 | 1,520 | 1,373 |
| 43,700 | 43,750 | 1,320 | 1,201 | 46,700 | 46,750 | 1,421 | 1,288 | 49,700 | 49,750 | 1,522 | 1,374 |
| 43,750 | 43,800 | 1,322 | 1,203 | 46,750 | 46,800 | 1,423 | 1,289 | 49,750 | 49,800 | 1,523 | 1,376 |
| 43,800 43,850 | 43,850 43,900 | 1,324 1,325 | 1,204 | 46,800 46,850 | 46,850 46,900 | 1,424 1,426 | 1,291 | 49,800 49,850 | 49,850 49,900 | 1,525 1,527 | 1,377 |
| 43,850 | 43,900 43,950 | 1,325 | 1,206 1,207 | 46,850 | 46,900 46,950 | 1,428 | 1,292 1,293 | 49,850 | 49,900 49,950 | 1,527 | 1,378 1,380 |
| 43,950 | 44,000 | 1,329 | 1,208 | 46,950 | 47,000 | 1,429 | 1,295 | 49,950 | 50,000 | 1,520 | 1,381 |
| \$44,0 | 000 | Your Tax | | \$47, | 000 | Your Tax | | | | | |
| 44,000 | 44,050 | 1,330 | 1,210 | 47,000 | 47,050 | 1,431 | 1,296 | | | | |
| 44,050 | 44,100 | 1,332 | 1,211 | 47,050 | 47,100 | 1,433 | 1,298 | | | | |
| 44,100 | 44,150 | 1,334 | 1,213 | 47,100 | 47,150 | 1,434 | 1,299 | | | | |
| 44,150 44,200 | 44,200 44,250 | 1,335 1,337 | 1,214 1,216 | 47,150 47,200 | 47,200 47,250 | 1,436 1,438 | 1,301 1,302 | | | | |
| | | | | | | | | | 2 | | |
| 44,250 | 44,300 | 1,339 | 1,217 | 47,250 | 47,300 | 1,439 | 1,304 | | - > | | |
| 44,300 44,350 | 44,350 44,400 | 1,340 1,342 | 1,219 1,220 | 47,300 47,350 | 47,350 47,400 | 1,441 1,443 | 1,305 1,306 | | <u>\</u> | | |
| 44,330 | 44,400 | 1,342 | 1,220 | 47,330 | 47,400 | 1,445 | 1,308 | | S M | | |
| 44,450 | 44,500 | 1,345 | 1,223 | 47,450 | 47,500 | 1,446 | 1,309 | | 51 | | |
| 44,500 | 44,550 | 1,347 | 1,224 | 47,500 | 47,550 | 1,448 | 1,311 | | | 0 | |
| 44,550 | 44,600 | 1,349 | 1,224 | 47,550 | 47,600 | 1,440 | 1,311 | | | <u>v</u> | |
| 44,600 | 44,650 | 1,350 | 1,227 | 47,600 | 47,650 | 1,451 | 1,314 | | | | |
| 44,650 | 44,700 | 1,352 | 1,229 | 47,650 | 47,700 | 1,453 | 1,315 | | | | |
| 44,700 | 44,750 | 1,354 | 1,230 | 47,700 | 47,750 | 1,455 | 1,316 | Enc | d of Opt | ional Tal | oles |
| 44,750 | 44,800 | 1,355 | 1,232 | 47,750 | 47,800 | 1,456 | 1,318 | | | | |
| 44,800 | 44,850 | 1,357 | 1,233 | 47,800 | 47,850 | 1,458 | 1,319 | | | | |
| 44,850 | 44,900 | 1,359 | 1,234 | 47,850 | 47,900 | 1,460 | 1,321 | | | | |
| 44,900 44,950 | 44,950 | 1,360 | 1,236 | 47,900 | 47,950 | 1,461 | 1,322 | | | | |
| 44,930 | 45,000 | 1,362 | 1,237 | 47,950 | 48,000 | 1,463 | 1,324 | 1 | | | |

2012 Arizona Tax Tables X and Y For Form 140

If your taxable income is less than \$50,000, use the Optional Tax Tables. If your taxable income is \$50,000 or more, use Tax Table X or Y. Also, if your taxable income is \$50,000 or more, you cannot use Form 140EZ or Form 140A to file for 2012. In this case, you must file using Form 140.

| | (a) | (b) | | (c) | | (d) | | (e) | | (f) |
|------------------|---|---|---|---|---|------------------|---|----------------|---|---|
| from F page 1 | le income form 140, , line 18 is: But Not over | Enter the amount from Form 140, page 1, line 18 | | Multiply the amount entered in column (b) by | | Enter the result | | Subtract | | Your tax. Round the difference and enter this amount on Form 140, page 1, line 19 |
| \$0 | \$10,000 | | Х | .0259 | = | | _ | 0.00 | = | |
| \$10,000 | \$25,000 | | Х | .0288 | = | | - | \$ 29.00 | = | |
| \$25,000 | \$50,000 | | Х | .0336 | = | | _ | \$ 149.00 | = | |
| \$50,000 | \$150,000 | | Х | .0424 | = | | - | \$ 589.00 | = | |
| \$150,000 |) and over | | Х | .0454 | = | | - | \$ 1,039.00 | = | |

Table Y - Use Table Y if your filing status is Married Filing Joint or Head of Household

| | (a) | (b) | | (c) | | (d) | | (e) | | (f) |
|----------------|---|---|---|---|---|------------------|---|-------------|---|---|
| from F page | ble income Form 140, 1, line 18 is: But Not over | Enter the amount from Form 140, page 1, line 18 | | Multiply the amount entered in column (b) by | | Enter the result | | Subtract | | Your tax. Round the difference and enter this amount on Form 140, page 1, line 19 |
| \$0 | \$20,000 | | x | .0259 | = | | _ | 0.00 | = | page 1, line 19 |
| \$20,000 | \$50,000 | | x | .0288 | = | | _ | \$ 58.00 | = | |
| \$50,000 | \$100,000 | | X | .0336 | = | | _ | \$ 298.00 | = | |
| \$100,000 | 0 \$300,000 | | Х | .0424 | = | | _ | \$ 1,178.00 | = | |
| \$300,000 | 0 and over | | Х | .0454 | = | | - | \$ 2,078.00 | = | |

2012 Arizona Tax Tables X and Y For Form 140PY

| | (a) | (b) | | (c) | | (d) | | (e) | | (f) |
|----------|---|--|---|------------------|------------------|--------------|---|----------------|---|---|
| from Fo | ble income orm 140PY, 1, line 21 is: | Enter the amount from Form 140PY, page 1, line 21 | Multiply the amount entered in | | Enter the result | | | Subtract | | Your tax. Round the difference and enter this amount |
| Over | But Not over | | | column (b) by | | | | | | on Form 140PY, page 1, line 22 |
| \$0 | \$10,000 | | Х | .0259 | = | | _ | 0.00 | = | |
| \$10,000 | \$25,000 | | Х | .0288 | = | | - | \$ 29.00 | = | |
| \$25,000 | \$50,000 | | Х | .0336 | = | | - | \$ 149.00 | = | |
| \$50,000 | \$150,000 | | Х | .0424 | = | | - | \$ 589.00 | = | |
| \$150,00 | 0 and over | | Х | .0454 | = | | _ | \$ 1,039.00 | = | |

| Table Y - Use Table Y if your filing status is Married Filing Joint or Head of Household | | | | | | | | | | |
|--|-----------------|--|---|---|---|------------------|---|-------------|---|---|
| | (a) | (b) | | (c) | | (d) | | (e) | | (f) |
| If taxable income from Form 140PY, page 1, line 21 is: | | Enter the amount from Form 140PY, page 1, line 21 | | Multiply the amount entered in | | Enter the result | | Subtract | | Your tax. Round the difference and enter this amount |
| Over | But Not over | | | column (b) by | | | | | | on Form 140PY, page 1, line 22 |
| \$0 | \$20,000 | | Х | .0259 | = | | - | 0.00 | = | |
| \$20,000 | \$50,000 | | Х | .0288 | = | | - | \$ 58.00 | = | |
| \$50,000 | \$100,000 | | Х | .0336 | = | | - | \$ 298.00 | = | |
| \$100,000 | \$300,000 | | Х | .0424 | = | | - | \$ 1,178.00 | = | |
| \$300,000 |) and over | | Х | .0454 | = | | - | \$ 2,078.00 | = | |

2012 Arizona Tax Tables X and Y For Form 140NR

| Table X - Use Table X if your filing status is Single or Married Filing Separate | | | | | | | | | | | |
|--|-----------------|--|---|---|---|------------------|---|----|----------|---|---|
| | (a) | (b) | | (c) | | (d) | | | (e) | | (f) |
| If taxable income from Form 140NR, page 1, line 21 is: | | Enter the amount from Form 140NR, page 1, line 21 | | Multiply the amount entered in | | Enter the result | | | Subtract | | Your tax. Round the difference and enter this amount |
| Over | But Not over | | | column (b) by | | | | | | | on Form 140NR, page 1, line 22 |
| \$0 | \$10,000 | | Х | .0259 | = | | - | | 0.00 | = | |
| \$10,000 | \$25,000 | | Х | .0288 | = | | _ | \$ | 29.00 | = | |
| \$25,000 | \$50,000 | | Х | .0336 | = | | _ | \$ | 149.00 | = | |
| \$50,000 | \$150,000 | | Х | .0424 | = | | - | \$ | 589.00 | = | |
| \$150,00 | 0 and over | | Х | .0454 | = | | _ | \$ | 1,039.00 | = | |

| Table Y - Use Table Y if your filing status is Married Filing Joint or Head of Household | | | | | | | | | | |
|--|-----------------|--------------------------------------|---|---|------------------|--------------|----------|-------------|---|---|
| | (a) | (b) | | (c) | | (d) | | (e) | | (f) |
| If taxable income from Form 140NR, page 1, line 21 is: | | from Form the 140NR, page 1, amou | | Multiply the amount entered in | the result mount | | Subtract | | | Your tax. Round the difference and enter this amount |
| Over | But Not over | | | column (b) by | | | | | | on Form 140NR, page 1, line 22 |
| \$0 | \$20,000 | | Х | .0259 | = | | - | 0.00 | = | |
| \$20,000 | \$50,000 | | Х | .0288 | = | | - | \$ 58.00 | = | |
| \$50,000 | \$100,000 | | Х | .0336 | = | | - | \$ 298.00 | = | |
| \$100,000 | 0 \$300,000 | | Х | .0424 | = | | - | \$ 1,178.00 | = | |
| \$300,000 | 0 and over | | Х | .0454 | = | | - | \$ 2,078.00 | = | |

THIS PAGE INTENTIONALLY LEFT BLANK

ARIZONA FORM 285 Effective July 3, 2003

General Disclosure/Representation Authorization Form

ARIZONA DEPARTMENT OF REVENUE

| 1. TAXPAYER INFORMATION: Please | | Enter only those that apply: | | | | |
|---|----------|------------------------------|---------------------|---|------------------------------|--|
| Taxpayer Name | | | | | | Social Security No. |
| Spouse's Name (<i>if applicable</i>) | | | | | | Spouse's Social Security No. |
| Present Address - number and street, rura | 9 | | Apartment/Suite No. | | Employer Identification No. | |
| City, Town or Post Office | State | ZIP Code | | Daytime Phone (<i>with area code</i>) | | AZ Transaction Privilege Tax License No. |
| 2. APPOINTEE INFORMATION | | | | | Enter on | e of the following identification numbers: |
| Name | | | | | State an | d State Bar No. |
| Present Address - number and street, rura | al route | 9 | | Apartment/Suite No. | State an | d Certified Public Accountant No. |
| City, Town or Post Office State | | | | ZIP Code | Internal | Revenue Service Enrolled Agent No. |
| Daytime Phone (with area code) | | | | Social S | ecurity or Other ID No. Type | |

3. TAX MATTERS: The appointee is authorized to receive confidential information for the tax matters listed below. By signing this form, I authorize the Department to release confidential information of the taxpayer(s) named above to the appointee named above for the tax type and tax year(s)/ period(s) specified below. To grant additional powers, please see section 4. To grant a Power of Attorney, please skip section 4 and go to section 5.

| TAX TYPE | YEAR(S) OR PERIOD(S) | TYPE OF RETURN/OWNERSHIP | | | | |
|---------------------------|----------------------|-----------------------------------|-------------------------------|------------------|--|--|
| Income Tax | | Individual Joint Return | Individual Single Return | Corporation | | |
| | | Partnership | Fiduciary-Trust | Fiduciary-Estate | | |
| Transaction Privilege | | Individual/Sole Proprietorship | Partnership Corporation | Trust | | |
| and Use Tax | | Limited Liability Company | Limited Liability Partnership | Estate | | |
| Withholding Tax | | | | | | |
| | | | | | | |
| Other (specify tax type): | | Specify type of return(s)/ownersh | nip: | | | |
| | | | | | | |

4. ADDITIONAL AUTHORIZATION: Items 4a through 4h allow the taxpayer(s) to grant additional authorization to the appointee named above. *Please check the boxes accordingly.* An additional authorization must be in accordance with Arizona Supreme Court Rule 31. *See instructions.*

4a Appointee shall have the power to sign a statute of limitations waiver on Taxpayer's behalf.

4b Appointee shall have the power to execute a protest of a deficiency assessment or a denied refund claim or to execute an agreement on Taxpayer's behalf.

4c Appointee shall have the power to request a formal hearing on Taxpayer's behalf.

4d Appointee shall have the power to represent the taxpayer in any administrative tax proceeding.

4e Appointee shall have the power to execute a closing agreement on Taxpayer's behalf.

4f Appointee shall have the power to represent the taxpayer in any collection matter including an Offer-In-Compromise.

4g Appointee shall have the authority to delegate to others any or all authority granted to appointee by this document.

4h Other (*please specify*):

5. POWER OF ATTORNEY: By checking the box on line 5, the taxpayer grants the above-named appointee a Power of Attorney to perform any and all acts that the taxpayer can perform with regard to the above-mentioned tax matters and tax year(s) or period(s). This Power of Attorney includes, but is not limited to, the powers listed in items 4a through 4h. The use of a Power of Attorney must be in accordance with Arizona Supreme Court Rule 31. *Please specify any limitation to the Power of Attorney:*

6. REVOCATION OF EARLIER AUTHORIZATION(S): This authorization does not revoke any earlier authorizations or Powers of Attorney on file with the Arizona Department of Revenue unless the revocation box to the left is checked. The revocation will be effective as to all earlier authorizations and Powers of Attorney on file with the Arizona Department of Revenue except those specified (*please specify*):

7. CORPORATIONS HAVING CONTROLLED SUBSIDIARIES: A.R.S. §42-2003(A)(1) provides that confidential information relating to a corporate taxpayer may be disclosed to a designee of the taxpayer who is authorized in writing by the taxpayer. A principal corporate officer of a parent corporation may execute a written authorization for a controlled subsidiary. A principal corporate officer of a parent corporation that desires to designate a person to receive confidential information regarding the corporation's controlled subsidiaries must either attach a list containing the names of each controlled subsidiary that the parent company wants included in the disclosure authorization (a federal Form 851 may be used for this purpose) or taxpayer may complete the following to include all controlled subsidiaries in the disclosure authorization. In addition, there is space provided to exclude specific controlled subsidiaries from the disclosure authorization.

Please check one of the following:

Include all controlled subsidiaries. A controlled subsidiary, for purposes of A.R.S. §42-2003, is defined as more than 50% ownership or control.

Include all controlled subsidiaries except the subsidiaries named below. The following controlled subsidiaries are specifically excluded:

| _ | NAME | EMPLOYER I.D. NO. | TAX YEARS (if <u>not</u> all years) |
|------|------|-------------------|-------------------------------------|
| 7a _ | | | |
| | | | |
| 7c _ | | | |
| | | | |
| 7e _ | | | |
| 7f _ | | | |

8. SIGNATURE OF OR FOR TAXPAYER: I hereby certify that the Arizona Department of Revenue is authorized to release any and all confidential information concerning the above-mentioned taxpayer. By signing this form, I certify that I have the authority, within the meaning of A.R.S. §42-2003(A), to execute this authorization form on behalf of the above-mentioned corporation(s), limited liability company(ies), trust(s), estate(s), partnership(s), and/or individual(s). I understand that to knowingly prepare or present a document which is fraudulent or false is a Class 5 felony pursuant to A.R.S. §42-1127(B)(2).

| → | | → | |
|------------|------|------------|------|
| SIGNATURE | DATE | SIGNATURE | DATE |
| | | | |
| PRINT NAME | | PRINT NAME | |
| | | | |
| TITLE | | TITLE | |

9. DECLARATION OF APPOINTEE: Complete if Appointee has been given authority under any Section 4a through h or Section 5 or is otherwise authorized to practice law as defined in Rule 31(a) of the Arizona Rules of the Supreme Court.

Under penalties of perjury, I declare that I am one of the following:

- 9a A full-time officer, partner, member or manager of a limited liability company, or employee if the individual qualifies under Rule 31(d)13 of the Arizona Rules of the Supreme Court.
- 9b Attorney an active member of the State Bar of Arizona.

9c Certified Public Accountant - duly qualified to practice as a Certified Public Accountant in Arizona.

9d Federally Authorized Tax Practitioner within the meaning of A.R.S. § 42-2069(D)(1). If appointee is engaged in practice with a federally authorized tax practitioner, provide the practitioner's name and CAF number below:

CAF NUMBER

9e Other - This may be any individual, providing the total amount in dispute, including tax, penalties, and interest is less than \$5,000.00.

If this Declaration of Appointee is not signed and dated, the representation authorization will be returned.

| DESIGNATION | JURISDICTION | | |
|-----------------------------------|--------------|-----------|------|
| Check one box for each appointee: | (State) | SIGNATURE | DATE |
| | | | |
| 9a9b9c9d9e | | | |
| | | | |
| □9a □9b □9c □9d □9e | | | |
| | | | |
| □9a □9b □9c □9d □9e | | | |
| | | | |
| 9a9b9c9d9e | | | |

PRACTITIONER'S NAME

Phone Numbers

For more information or help, call one of the numbers listed below.

| Phoenix | (602) 255-3381 | | | | | | | |
|--|----------------|--|--|--|--|--|--|--|
| From area codes 520 and 928, toll-free | (800) 352-4090 | | | | | | | |
| Hearing impaired TDD user | | | | | | | | |
| Phoenix | (602) 542-4021 | | | | | | | |
| From area codes 520 and 928, toll-free (800) 397-0256 | | | | | | | | |
| For tax rulings, tax procedures, tax forms and instructions, | | | | | | | | |
| and other tax information, access our | home page at | | | | | | | |

Purpose of Form

www.azdor.gov.

A taxpayer may use Form 285 to authorize the department to release confidential information to the taxpayer's appointee. The department may have to disclose confidential information to fully discuss tax issues with, or respond to tax questions by, the appointee. A taxpayer may also use Form 285 to grant additional powers to the appointee, up to and including a power of attorney.

Who Can Use Form 285?

Any of the following may file Form 285.

- An individual
- Individuals that file joint returns
- A sole proprietorship
- A corporation
- A group of consolidated or combined corporations
- A partnership
- A limited liability company
- An estate
- A trust
- A governmental agency
- Any other organization, association, or group

NOTE: A fiduciary (trustee, executor, administrator, receiver, or guardian) stands in the position of a taxpayer and acts as the taxpayer. A fiduciary does not act as a representative and should not file Form 285. If a fiduciary wants to authorize an individual to represent or perform certain acts on behalf of the entity, the fiduciary must file a signed power of attorney naming that person to act in the position of the taxpayer.

Filing Instructions

If the taxpayer is working with a specific section or employee of the department, the taxpayer should mail Form 285 to that section or employee. Otherwise, the taxpayer should mail Form 285 to:

Arizona Department of Revenue Taxpayer Information and Assistance P.O. Box 29086 Phoenix, AZ 85038

The taxpayer may file an original, a photocopy, or a facsimile transmission (Fax) of Form 285. If the taxpayer is filing a facsimile, and is working with a specific person, the taxpayer

should Fax Form 285 to that person. Otherwise, the taxpayer should Fax Form 285 to (602) 542-2072.

Specific Instructions

Section 1 - Taxpayer Information

Enter the taxpayer's name, address, and daytime telephone number on the lines provided. If more space is needed, attach an additional page.

For income tax purposes, each individual signing this form must enter his or her social security number (SSN). A corporation, partnership, trust or estate must enter its Employer Identification number (EIN).

For withholding tax purposes, an individual, corporation, partnership, trust or estate must enter the EIN.

For transaction privilege tax (TPT) purposes, an individual must enter the TPT license number. A corporation, partnership, or trust must enter its EIN and its TPT license number. An estate must enter the decedent's SSN, the estate's EIN and the estate's TPT license number.

Section 2 - Appointee Information

Enter the name of the person the taxpayer is appointing to receive confidential information and/or to act on the taxpayer's behalf. The appointee must be an individual. Enter the appointee's ID number. This may be an SSN, CPA number, State Bar number, Alternative Preparer Tax ID number or other ID number. If the taxpayer wants to name more than one appointee, please attach an additional sheet that contains the required information for each appointee.

Section 3 - Tax Matters

You may use this form for more than one tax type. Please check the box or boxes to specify the tax type covered by this authorization. Also enter the tax year(s) or tax period(s). A general reference to "all years", "all periods", or periods or years "to present" will be accepted as applying only to tax years (periods) ending prior to the date the form is signed. A general reference to "all future" years or periods will be subject to a four year limitation. Also, check the box that properly describes the form of ownership of the taxpayer.

NOTE: When you sign this form, you are authorizing the department to release confidential information to the named appointee. If you would like to grant additional authority to the appointee, complete section 4 of this form. If you want to grant a power of attorney, skip section 4 and complete section 5.

Section 4 - Additional Authorization

Items 4a through 4h allow the taxpayer to grant additional authorization to the appointee. Please check all boxes that apply. The items specified in Items 4a through 4f are administrative matters with the department. Any other authorization that involves negotiating legal rights or responsibilities or filing documents on the taxpayer's behalf is also an administrative matter. In order to represent a taxpayer in an administrative matter, the appointee must be an Arizona attorney or must meet the requirements of Rule 31(d)(13) of the Arizona Rules of the Supreme Court. The following individuals are authorized pursuant to Rule 31(d)(13) to represent taxpayers in administrative matters, authorized by the taxpayer.

- 1. Any individual, IF the total amount in dispute, including tax, penalties, and interest, is less than \$5,000.00.
- 2. A full-time officer, partner, member or manager of a limited liability company, or employee, if all of the following apply:
 - The taxpayer is a legal entity, such as a corporation, a formal partnership, a limited liability company, or a trust.
 - Representation of the entity is not the appointee's primary duty to the legal entity, but secondary or incidental to other duties relating to the management or operation of the legal entity.
 - The person is not receiving separate or additional compensation (other than reimbursement for costs) for representation.

If either 1 or 2 above do not apply, then only the following individuals can represent a taxpayer when the taxpayer authorizes:

- 1. An active member of the State Bar of Arizona;
- 2. An Arizona Certified Public Accountant; or
- 3. A "Federally Authorized Tax Practitioner" within the meaning of Arizona Revised Statutes § 42-2069(D)(1). This includes:
 - An enrolled agent authorized to practice before the IRS.
 - An out-of-state attorney or out-of-state certified public accountant, if the person is not currently under suspension or disbarment from practice before the IRS and if the person has filed with the IRS a written declaration that he or she is currently qualified as an attorney or a CPA.
 - An individual practicing with a federally authorized tax practitioner and who is subject to the same standards of practice and ethics requirements of that person.

Section 5 - Power of Attorney

By checking the box on line 5, the taxpayer grants the appointee power of attorney. A power of attorney authorizes the appointee to perform any and all acts that the taxpayer can perform with regard to the tax matters and tax year(s) or period(s) specified. This includes, but is not limited to, the powers listed in items 4a through 4h. Any limitation to this power of attorney must be specified. The use of a power of attorney must be in accordance with Rule 31 of the Arizona Rules of the Supreme Court. (See Section 4.)

Section 6 - Revocation of Earlier Authorization(s)

This authorization **does not revoke** any earlier authorizations or powers of attorney on file with the Arizona Department of Revenue. If you want to revoke all prior authorizations and powers of attorney, please check the revocation box. If you wish to revoke only some prior authorizations and/or powers of attorney, please check the box and list those authorizations and powers of attorney that you wish to remain in effect.

Section 7 - Corporations Having Controlled Subsidiaries

The department may disclose confidential information relating to a corporate taxpayer to a designee of the taxpayer who is authorized in writing by the taxpayer. A principal corporate officer of a parent corporation may execute a written authorization for a controlled subsidiary. A principal corporate officer of a parent corporation that wants to designate a person to receive confidential information regarding the corporation's controlled subsidiaries must either: (1) Attach a list of each controlled subsidiary that the parent wants to include in the disclosure authorization (federal Form 851 may be used for this purpose) or (2) complete Section 7 of Form 285.

Section 8 - Signature

| Type of Entity | Who must sign |
|---|---|
| Individuals, Joint Filers and Sole Proprietorships | The individual/sole proprietor or a joint filer must sign. In the case of a joint return, if both husband and wife (or former husband and wife) want to authorize the same appointee, both spouses (or former spouses) must sign. |
| Corporations | A principal corporate officer within the meaning of A.R.S. § 42-2003(A)(2) or any person designated by a principal corporate officer or any person designated in a resolution by the corporate board of directors or other similar governing body, must sign. |
| Partnerships & Limited Partnerships | A partner having authority to act in the name of the partnership must sign. |
| Trusts | A trustee must sign. |
| Estates | An Executor/Executrix or the personal representative of the estate must sign. |
| Limited Liability Companies | A member having authority to act in the name of the company must sign. |
| Governmental Agencies | An officer having authority to act on behalf of the governmental agency must sign. |

Section 9 - Declaration of Appointee

If the appointee has been given authority under any of Section 4a through 4h or Section 5 or is otherwise authorized to practice law as defined in Rule 31(a) of the Arizona Rules of the Supreme Court, the appointee must sign and date this declaration and enter a designation from 9a through 9e. The persons who are authorized to practice law before the Department of Revenue include active Arizona attorneys and those authorized under Rule 31(d)(13) of the Arizona Rules of the Supreme Court. An appointee indicating authorization under 9d who is engaged in practice with a federally authorized tax practitioner, must provide the name of the practitioner with whom he or she works and that person's CAF number in the place provided. ARIZONA FORM
51

For the calendar year 2012 or fiscal year beginning MMDDVVVVV and ending MMDDVVVVV.

Attach Form(s) 51 immediately following Page 4 of Form 120. Be sure to check the "Yes" box on Form 120, information question C.

| Name | Employer identification number (EIN) |
|--|---|
| | |
| Number and street or PO Box | REVENUE USE ONLY. DO NOT MARK IN THIS AREA. |
| | |
| City or town, state, and ZIP code | _ |
| | |
| Section I Listing of Affiliated Corporations Combined or Consolidated in This Return or Filing Separate Returns | |

Complete Section I only if it was not completed for a previous taxable year.

If answer to Arizona filer is yes, place an "X" in the box. * F= Consolidated C= Combined S= Separate

| 00 | Arizona | Affiliated company name | F/C/S | Employer identification | Period | Business |
|----|---------|-------------------------|-------|-------------------------|-------------------|---------------|
| | filer? | | * | number | from / through | activity code |
| 1 | | | | | MM/YYYY - MM/YYYY | |
| 2 | | | | | MM/YYYY - MM/YYYY | |
| 3 | | | | | | |
| | | | | | MM/YYYY - MM/YYYY | |
| 4 | | | | | MM/YYYY - MM/YYYY | |
| 5 | | | | | MM/YYYY - MM/YYYY | |
| 6 | | | | | MM/YYYY - MM/YYYY | |
| 7 | | | | | | |
| 8 | | | | | | |
| 9 | | | | | MM/YYYY - MM/YYYY | |
| 10 | | | | | ММ/ҮҮҮҮ - ММ/ҮҮҮҮ | |
| 11 | | | | | ММ/ҮҮҮҮ - ММ/ҮҮҮҮ | |
| 12 | | | | | ММ/ҮҮҮҮ - ММ/ҮҮҮҮ | |
| 13 | | | | | | |
| 14 | | | | | | |
| 15 | | | | | MM/YYYY - MM/YYYY | |

Section II Corporations Added to the Affiliated Group During the Taxable Year Do not complete Sections II and III if Section I is completed.

| | lf a | answer to Arizona filer or name change is yes, place an "X" in a | the box. | * F= C | onsolidated C= Combir | ned S | S= Separate |
|----|---------|--|-----------------|--------|-------------------------|-------|---------------|
| | Arizona | Affiliated company name | Name change? | F/C/S | Employer identification | Month | Business |
| | filer? | | change? | ^ | number | added | activity code |
| 1 | | | | | | MM | |
| 2 | | | | | | мм | |
| 3 | | | | | | мм | |
| 4 | | | | | | мм | |
| 5 | | | | | | ММ | |
| 6 | | | | | | ММ | |
| 7 | | | | | | ММ | |
| 8 | | | | | | мм | |
| 9 | | | | | | мм | |
| 10 | | | | | | мм | |

Section III Corporations Deleted From the Affiliated Group During the Taxable Year

| | lf answer to | o Arizona filer or name change is yes, place a | n "X" in the box. | * F= C | onsolidated C= Combir | ned S | S= Separate |
|----|-------------------|--|-------------------|------------|--------------------------------|------------------|---------------------------|
| | Arizona filer? | Affiliated company name | Name change? | F/C/S * | Employer identification number | Month deleted | Business activity code |
| 1 | | | | | | ММ | |
| 2 | | | | | | ММ | |
| 3 | | | | | | мм | |
| 4 | | | | | | мм | |
| 5 | | | | | | мм | |
| 6 | | | | | | мм | |
| 7 | | | | | | мм | |
| 8 | | | | | | мм | |
| 9 | | | | | | мм | |
| 10 | | | | | | ММ | |

Reason for deletions:

Combined or Consolidated Return Affiliation Schedule

Obtain additional information or assistance by calling one of the numbers listed below:

| Phoenix | (602) 255-3381 |
|--|----------------|
| From area codes 520 and 928, toll-free | (800) 352-4090 |
| Hearing impaired TDD user | |
| Phoenix | (602) 542-4021 |
| From area codes 520 and 928, toll-free | (800) 397-0256 |

Obtain tax rulings, tax procedures, tax forms and instructions, and other tax information by accessing the department's Internet home page at www.azdor.gov.

General Instructions

Use of the Form

Form 51 is used by Form 120 filers to list members of combined or consolidated affiliated groups and affiliated corporations that file on a separate company basis or file a separate combined return to Arizona.

NOTE: If you are attaching Form 51 to your return, be sure to check the "Yes" box on Form 120, information question C.

Complete Section I of this form for the first taxable year that a unitary group files a combined return or an Arizona affiliated group files a consolidated return. Attach Form(s) 51 immediately following page 4 of Form 120.

- For a consolidated group, the affiliated group consists of all companies included in the federal consolidated return.
- For a combined group, the affiliated group consists of all members included in the combined filing and any related companies in which a member of the combined group owns more than a fifty percent interest ("related company").
- For a federal consolidated group and related companies consisting of more than one combined group, the combined group filing the form should list the other combined group as filing separate.

Form 51 also identifies corporations added to or deleted from the federal consolidated group and related companies (including name changes) during the taxable year. For affiliates filing on a separate company basis to Arizona, this form also identifies name changes, and members added to or deleted from the federal consolidated group and related companies during the taxable year.

Complete Section II and Section III of this form for succeeding taxable years if there were any additions to or deletions from the affiliated group and related companies (including name changes) or changes in affiliates filing on a separate company basis. Attach Form(s) 51 immediately following page 4 of Form 120.

Specific Instructions

Taxable Year

Indicate the taxable year of the combined or consolidated parent corporation at the top of Form 51.

Name, Address, and Employer Identification Number

If a *consolidated* return is being filed, list the parent corporation's name with the phrase "and subsidiaries," the parent's address, and the parent's employer identification number.

If a *combined* return is being filed, list the name, address, and employer identification number of the corporation under which the group is filing. The name for a combined return should include either the phrase "and unitary subsidiaries" or "and unitary affiliates," whichever is applicable.

The name, address, and employer identification number should be the same as that reported on page 1 of Form 120.

Section I: Listing of Affiliated Corporations Combined or Consolidated in This Return or Filing Separate Returns

Complete Section I only if it was not completed for a previous taxable year. For consolidated returns, list all members of the affiliated group except the parent. For combined returns, list all members of the combined group except for the company under which the combined return is being filed. Also, list any affiliates and related companies that file separate income tax returns to Arizona. If Section I is completed, do not complete Sections II and III.

In the "Arizona filer?" column, identify with an "X" those affiliated members that previously have filed a return to Arizona. For example, if a member filed a combined return, indicate only the company that was identified on the top of page 1 on the original return. In addition, indicate with an "X" those companies that previously filed separate company returns to Arizona.

In the "F/C/S" column, identify which type of return the affiliated group member is filing to Arizona. Use "F" for consolidated return, "C" for combined return, and "S" for separate company return. If the combined group filing this form has an affiliated combined group, mark the member that the affiliated combined group files under with an "S".

Do not complete the "Period from / through" column for corporations that were members of the consolidated or combined group for the entire taxable year. Use the column only for members that were added or deleted during the taxable year. For each member that was added or deleted, indicate the period of time (by month and year in an MM/YYYY format) the member was part of the group. For example, if a calendar year basis taxpayer acquired a member in June 2012, the period listed would be "06/2012 - 12/2012".

The business activity code is the business activity code number used for federal tax purposes [codes based on North American Industry Classification System (NAICS)].

If there are more than 15 affiliated corporations, attach additional Form(s) 51 immediately after the first Form 51.

Alternatively, if there are more than 15 affiliated corporations, Form 51 may be filed by optical media. Optical media filing can be used *only* for Section I information.

Section II: Corporations Added to the Affiliated Group During the Taxable Year

Do not complete Section II if Section I was completed for this taxable year. List those corporations that were added to the combined or consolidated group during the taxable year. In addition, list new affiliates and related companies that will file separate company returns to Arizona. If there were more than 10 corporations added during the taxable year, attach additional Form(s) 51 immediately after the first Form 51. Enter the name and employer identification number of the corporation filing Form 51 on the top of page 2 of Form 51.

In the "Arizona filer?" column, identify with an "X" those affiliated members or related companies that previously have filed a return to Arizona. For example, if a member filed a combined return, indicate only the company that was identified on the top of page 1 on the original return. In addition, indicate with an "X" those companies that previously filed separate company returns to Arizona.

In the "F/C/S" column, identify which type of return the affiliated group member or related company is filing to Arizona. Use "F" for consolidated return, "C" for combined return, and "S" for separate company return. If a combined group has an affiliated combined group, mark the member that the affiliated combined group files under with an "S".

Use the "Month added" column to indicate the number of the month during the taxable year the member was added to the affiliated group. For example, if the member was added in June, use the number "06".

The business activity code is the business activity code number used for federal tax purposes [codes based on North American Industry Classification System (NAICS)].

Section III: Corporations Deleted From the Affiliated Group During the Taxable Year

Do not complete Section III if Section I was completed for this taxable year. In Section III, list those corporations that were deleted from the combined or consolidated group during the taxable year. In addition, list any affiliates and related companies that were filing separate company returns to Arizona and which have been deleted from the affiliated group. If there are more than 10 corporations deleted during the year, attach additional Form(s) 51 immediately after the first Form 51. Enter the name and employer identification number of the corporation filing Form 51 on the top of page 2 of Form 51.

In the "Arizona filer?" column, identify with an "X" those affiliates or related companies that previously have filed returns to Arizona. For example, if a member filed a combined return, indicate only the company that was identified on the top of page 1 on the original return. In addition, indicate with an "X" those companies that previously filed separate company returns to Arizona.

In the "F/C/S" column, identify which type of return the affiliated group member or related company was filing to Arizona. Use "F" for consolidated return, "C" for combined return, and "S" for separate company return. If the combined group filing this form has an affiliated combined group, mark the member that the affiliated combined group files under with an "S".

Use the "Month deleted" column to indicate the number of the month during the taxable year the member was deleted from the affiliated group. For example, if the member was deleted in June, use the number "06".

The business activity code is the business activity code number used for federal tax purposes [codes based on North American Industry Classification System (NAICS)].

For each deleted corporation, state the reason for deletion. Reasons for deletion may include disposition, dissolution, or in the case of a combined return, the corporation is no longer unitary.

Name Changes

If any member of the consolidated or combined group, related company, or affiliate filing a separate company return to Arizona, has a name change during the taxable year, the following information should be provided by the taxpayer:

- All information (using the new name) as requested in Section II and, in addition, place an "X" in the "Name change?" column. Enter the month the company began operations under the new name in the "Month added" column. For example, if the member's name changed in June, use the number "06".
- All information (using the old name) as requested in Section III and place an "X" in the "Name change?" column. Use the "Month deleted" column to indicate the number of the month during the taxable year that the member ceased operating under the old name. For example, if the member's name changed in June, use the number "06".

2012 Exempt Organization Information Sheet

Which Organizations Are Exempt From Arizona Corporate Income Tax?

Arizona Revised Statutes (ARS) § 43-1201(A) states that organizations that are exempt from federal income tax under Internal Revenue Code (IRC) § 501 are exempt from the corporate income tax imposed under Title 43 of the Arizona Revised Statutes. ARS § 43-1201(A) also lists specific types of organizations that are exempt from the corporate income tax imposed by Title 43 of the Arizona Revised Statutes. A nonprofit medical marijuana dispensary (NMMD) under Arizona Revised Statutes Title 36, Chapter 28.1, is exempt from the corporate income tax imposed under Title 43 of the Arizona Revised Statutes in accordance with ARS § 43-1201(B).

NOTE: Homeowners associations described in IRC § 528 are not exempt from tax under ARS § 43-1201(A) [associations that file federal Form 1120-H or 1120]. These organizations must file an Arizona corporate income tax return on Form 120A or Form 120. However, certain homeowners associations are federally tax exempt under IRC § 501(c)(4), as social welfare organizations, or under IRC § 501(c)(7), as clubs organized for pleasure or recreation. These homeowners associations are similarly tax exempt for Arizona income tax purposes. These organizations may file Form 99.

Does the Exemption From Corporate Income Tax Apply to Other Taxes?

No, the tax exempt status provided by ARS § 43-1201 applies only to corporate income taxes.

The organization or dispensary may still be subject to other taxes, such as withholding, transaction privilege or use tax.

Does the Organization Have to Apply for Exempt Status Under ARS § 43-1201?

No, it is not necessary to apply to the Department of Revenue for tax exempt status for corporate income tax purposes. NMMDs must apply to the Department of Health Services and provide its registry identification number when filing its return(s) with the Department of Revenue.

Does the Exempt Organization Have to File an Annual Information Return?

Most organizations that have tax exempt status under ARS § 43-1201 must file Form 99 **or** a copy of the organization's federal return of organization exempt from income tax *only if their gross income exceeds \$25,000.*

NOTE: *HB* 2212 (2012) provides that returns are only required if the organization's gross receipts exceed \$50,000 for taxable years ending after August 2, 2012. "Gross receipts" means the total amount the organization received from all sources during its annual tax year without subtracting any costs or expenses.

However, the following exempt organizations do not have to file Form 99 or a copy of the organization's federal return of organization exempt from income tax *regardless of the amount of gross income (or gross receipts, for taxable years that end after August 2, 2012):*

- A religious organization exempt under ARS § 43-1201(A)(4). The organization must be organized exclusively for religious purposes. No part of the organization's net earnings may inure to the benefit of any private shareholder or individual. No substantial part of the organization's activities may be carrying on propaganda or otherwise attempting to influence legislation.
- An educational organization exempt under ARS § 43-1201(A)(4). The organization must normally maintain a regular faculty and students in attendance at the place where its educational activities are regularly conducted.
- A charitable organization or an organization for the prevention of cruelty to children or animals, exempt under ARS § 43-1201(A)(4). The organization must receive its support, in whole or in part, from funds contributed by the United States, or any state or political subdivision thereof, or receive its primary support from contributions of the general public.
- An organization exempt under ARS § 43-1201(A)(4) if the operation, supervision, or control of the organization is by, or in connection with, a religious organization exempt under ARS § 43-1201(A)(4).
- An organization exempt solely under ARS § 43-1201(A)(2). The fraternal beneficiary societies, orders or organizations must: (a) operate under the lodge system or for the exclusive benefit of the members of a fraternity itself operating under the lodge system; and (b) provide for the payment of life, sick, accident or other benefits to the members of the society, order or organization or their dependents.

DUE DATE: Form 99 or a copy of the organization's federal return of organization exempt from income tax is due by the 15th day of the fifth calendar month after the close of the taxable year.

How is Gross Receipts Determined?

"Gross receipts" means the total amount the organization received from all sources during its annual tax year without subtracting any costs or expenses in accordance with ARS § 43-1242(D). Total income, (Form 99, line 12) plus cost of goods sold (Form 99, line 2) plus any other expenses deducted to arrive at the income on lines 4 through 11, would equal the organization's gross receipts for the tax year.

Is There a Penalty for Failing to File, Filing Untimely, or Filing an Incomplete Form 99?

Form 99 is an information return. The penalty for failing to file, filing late (including extensions) or filing an incomplete information return is \$100 for each month, or fraction of a month, that the failure continues, up to a maximum penalty of \$500.

What Filing Extensions are Available to Organizations Exempt Under ARS § 43-1201(A) That File Form 99?

Organizations that file federal Form 990 or Arizona Form 99 with the department can request an automatic 6-month extension by filing Arizona Form 120EXT with the department by the original due date. Alternatively, the department will accept the federal extension for the same amount of time covered by the federal extension. Organizations can file federal Form 8868 with the IRS to request an automatic 3-month extension, and to apply for an additional (not automatic) 3-month extension, if the original 3 month extension was not enough time. To obtain this additional extension, the organization must show reasonable cause for the additional time requested. See the instructions for federal Form 8868. Check the appropriate extension box on Form 99. If the organization files federal Form 990 in place of Arizona Form 99, be sure to attach a copy of your federal extension(s) to the front of the return.

What Filing Extensions are Available to a Nonprofit Medical Marijuana Dispensary That Files Form 99?

NMMDs that file Arizona Form 99 with the department must request an automatic 6-month extension by filing Arizona Form 120EXT with the department by the original due date. Because NMMDs are not exempt organizations at the federal level, the NMMD *cannot* file Arizona Form 99 under a federal extension. Check box 82F on Form 99.

Is a Nonprofit Medical Marijuana Dispensary Required to File Forms Other Than Form 99?

NMMDs that are organized as a corporation or an LLC that is taxed as a corporation need only file Arizona Form 99 with the Department of Revenue. NMMDs that are organized as an S corporation or a partnership (or an LLC that is taxed as an S corporation or a partnership) must also file Arizona Form 120S or Arizona Form 165, respectively, with the Department of Revenue. See the instructions for each form for more information.

Is an Exempt Organization Subject to Arizona Corporate Income Tax on Its Unrelated Trade or Business Taxable Income?

Organizations that have tax exempt status under ARS § 43-1201(A) file Form 99T to report IRC § 512 unrelated trade or business income (UTBI). These organizations are subject to the corporate income tax on their UTBI.

Organizations exempt under ARS § 43-1201(A)(8) file Form 99T to report UTBI if their income is payable to a church or to a convention or association of churches. These organizations also file this return if their income is payable to another tax exempt organization required to file Form 99T.

DUE DATE: Form 99T is due by the 15th day of the fifth calendar month after the close of the taxable year.

What Penalties Apply to Form 99T?

Form 99T is subject to the same penalties as any other corporate tax form. See the instructions for Form 99T for details.

Arizona Exempt Organization Annual Information Return

ARIZONA FORM

99

For the
calendar year 2012 or
fiscal year beginning (M,M,D,D,Y,Y,Y,Y) and ending (M,M,D,D,Y,Y,Y,Y).

| | CHECK ONE: | | Name | | Employe | er identification nu | umber (EIN) |
|------|---|--------------|--|------------------|--------------|----------------------|-------------|
| | singl 🗖 Amondad 🗖 | Please | | | | | |
| | ginal 🗌 Amended 🗌 | Туре | Number and street or PO Box | | | | |
| | iness telephone number <i>h area code</i>) | or | | | AZ trans | action privilege t | ax number |
| | raiea couej | Print | City or town, state and ZIP code | | | | |
| | | | | | | | |
| 68 (| Check box if: 🔲 This is | a first ret | urn 🔲 Name change 🔲 Address change | CHECK BOX | (IF: Retur | n filed under e | extension. |
| | | | I.MID,DIY,Y,Y,Y | | -mos. Fed | 6-mos. AZ | - Fed |
| | Nature of Arizona activitie | | | 8 | 2 C 🗌 | 82 F 📃 | |
| CF | ederal form filed: 🔲 99 | 0 🔲 990 | D-EZ 🔲 Other (<i>specify</i>) | REVENUE US | E ONLY. DO | NOT MARK IN 1 | THIS AREA. |
| | Attach a copy of the org | anization | 's federal return. | | | | |
| | | | | | | | |
| - | profit Medical Marijuana | - | | | | | |
| | NMMD Registry Identi | | | | | | |
| | What type of entity is the | | | | | | |
| _ | | ed Liabilit | y Company (LLC) 🔲 Partnership 🔲 S corporation | | | | |
| | Sole Proprietorship | 0h.at ia | | 81 | | 66 | |
| | · · | | the federal tax classification? | | | | |
| | | - | ntity Partnership Scorporation | | | | TINI |
| | | | ership or an S corporation, attach a schedule that lists owne | rship informatio | on including | name, address | 5, I IN, |
| | and ownership percentage | | • | | | | |
| | | | 041 1065 1120 1120-S Other (<i>specify</i>) | | | | |
| | | | copy of the dispensary's federal return to its Arizona Form 12 | | 5 when it w | as filed; do not | t attach a |
| | | o this form | . Otherwise, attach a copy of the dispensary's federal re | turn. | | | |
| | irces of Income | | Г | | | | |
| 1 | | | es | 1 | 00 | | |
| 2 | - | | erations – attach itemized statement | 2 | 00 | | |
| 3 | • | | es – subtract line 2 from line 1 | 3 | 00 | | |
| 4 | Interest | | | 4 | 00 | | |
| 5 | | | | 5 | 00 | | |
| 6 | • | | | 6 | 00 | | |
| 7 | | | s, excluding inventory items | 7 | 00 | | |
| 8 | | | embers | 8 | 00 | | |
| 9 | Dues, assessments, etc | c., from aff | iliates | 9 | 00 | | |
| 10 | Contributions, gifts, grau | nts, etc., r | | 10 | 00 | | |
| 11 | Other income - attach i | temized s | tatement | 11 | 00 | | |
| 12 | | | h 11 | | | 12 | 00 |
| Adr | ninistrative Expens | ses | г | | | | |
| 13 | | | | 13 | 00 | | |
| 14 | Salaries and wages – o | ther than a | amounts included on line 2 | 14 | 00 | | |
| 15 | Interest | | | 15 | 00 | | |
| 16 | Taxes | | | 16 | 00 | | |
| 17 | Rent expense | | | 17 | 00 | | |
| 18 | Depreciation – attach so | chedule | | 18 | 00 | | |
| 19 | Miscellaneous expense | s – attach | itemized statement | 19 | 00 | i | |
| 20 | Total expenses - add lin | nes 13 thr | ough 19 | | | 20 | 00 |
| Dis | bursements | | | | | | |
| 21 | Disbursements from cu | rrent incor | ne for exempt purposes – from page 2, line A6 | | | 21 | 00 |
| 22 | Disbursements from print | ncipal for | exempt purposes – from page 2, line B6 | | | 22 | 00 |
| 23 | | | on Schedule A or Schedule B – attach schedule | | | 23 | 00 |
| Acc | umulation of Incor | ne | | | | | |
| 24 | Accumulation of income | e in curren | t year – line 12 less the sum of lines 20, 21, 22, and 23 | | | 24 | 00 |
| 25 | Accumulation of income | e at beginr | ing of year | | | 25 | 00 |
| 26 | Accumulation of income | at end of | year – add lines 24 and 25 | | | 26 | 00 |
| Pen | alty | | | | | | |
| 27 | | | e filing. See instructions | | | 27 | 00 |
| | | S IS SUB | JECT TO A PENALTY IF THIS RETURN IS FILED LATE OR I | S INCOMPLET | E. ARS § 4 | | |
| ADO | R 10418 (12) | | | | | Continued or | naga 2 À |

| Name (as shown on page 1) | EIN |
|---------------------------|-----|
| | |

.... . . _ . _ _ _

| SCI | HEDULE A – Disbursements From Current Income for Exempt Purpose | <u>s</u> | | | |
|------------|---|----------|----|----|------|
| A 1 | Dues, assessments, etc., to affiliates | A1 | 00 | | |
| A2 | Contributions, gifts, grants, etc., paid | A2 | 00 | | |
| A3 | Benefit payments to or for members or their dependents: | | | | |
| | A3a Death, sickness, hospitalization, disability, or pension benefits | A3a | 00 | | |
| | A3b Other benefits | A3b | 00 | | |
| A 4 | Dividends and other distributions to members, shareholders, or depositors | A4 | 00 | | |
| A5 | Other | A5 | 00 | | |
| A6 | Total - add lines A1 through A5. Enter total here and on page 1, line 21 | | | A6 | 00 |
| SCł | HEDULE B – Disbursements From Principal for Exempt Purposes | | | | |
| B1 | | B1 | 00 | | |
| B2 | | B2 | 00 | | |
| B 3 | Benefit payments to or for members or their dependents: | | | | |
| | B3a Death, sickness, hospitalization, disability, or pension benefits | B3a | 00 | | |
| | B3b Other benefits | B3b | 00 | | |
| B4 | Dividends and other distributions to members, shareholders, or depositors | B4 | 00 | | |
| B5 | Other | B5 | 00 | | |
| B6 | Total - add lines B1 through B5. Enter total here and on page 1, line 22 | | | B6 | 00 |

SCHEDULE C – Balance Sheet

| | NOTE: Amounts used in attached schedules and in this column should | d be end of year a | mounts. | (a) | | (b) | |
|-----|--|--------------------|-------------|-----|-----|-----|----|
| | Assets | Beginning of Year | End of Year | | | | |
| C1 | Cash | | | 00 | C1 | | 00 |
| C2a | Accounts receivable | C2a | 00 | | | | |
| | C2b Less: allowance for doubtful accounts | C2b | 00 | | | | |
| | C2c Line C2a less line C2b. Enter difference in column (b) | | | 00 | C2c | | 00 |
| C3a | Other notes and loans receivable - attach schedule | C3a | 00 | | | | |
| | C3b Less: allowance for doubtful accounts | C3b | 00 | 1 | | | |
| | C3c Line C3a less line C3b. Enter difference in column (b) | | | 00 | C3c | | 00 |
| C4 | Inventories | | | 00 | | | 00 |
| C5 | Investments (securities) – attach schedule | | | 00 | C5 | | 00 |
| C6 | Investments (other) - attach schedule | | | 00 | C6 | | 00 |
| C7a | Land, buildings, and equipment; basis | C7a | 00 | | | | |
| | C7b Less: accumulated depreciation – attach schedule | C7b | 00 | | | | |
| | C7c Line C7a less line C7b. Enter difference in column (b) | | | 00 | C7c | | 00 |
| C8 | Other assets – describe | | | 00 | C8 | | 00 |
| C9 | Total assets – add lines C1 through C8 | | | 00 | C9 | | 00 |
| | | | | | | | |
| | Liabilities | | | | | l | |
| C10 | Accounts payable and accrued expenses | | | | C10 | | 00 |
| C11 | Mortgages and other notes payable - attach schedule | | | | C11 | | 00 |
| | Other liabilities – describe | | | | C12 | | 00 |
| C13 | Total liabilities – add lines C10 through C12 | | | 00 | C13 | | 00 |
| | | | | | | | |
| | Net Assets | | | I | | | |
| C14 | Capital stock or trust principal | | | | C14 | | 00 |
| C15 | Paid-in or capital surplus | | | 00 | C15 | | 00 |
| C16 | Retained earnings or accumulated income | | | | C16 | | 00 |
| C17 | Total net assets - add lines C14 through C16 | | | 00 | C17 | | 00 |
| | | | | | | | |
| C18 | Total liabilities and net assets - add lines C13 and C17 | | | 00 | C18 | | 00 |

PLEASE BE SURE TO SIGN THE RETURN ON PAGE 3.

| Name (as shown on page 1) | EIN | |
|---------------------------|-----|--|
| | | |

| Certificatior | Under penalties of perjury, I declare that I have examined this return, including the accompanying schedules and statements, and to the best of my knowledge and belief, it is a true, correct and complete return, made in good faith, for the taxable year stated pursuant to the income tax laws of the State of Arizona. | | | | | | | |
|----------------|--|------|----------|---------------------------|--|--|--|--|
| Please Sign | | | | | | | | |
| Here | Officer's Signature | Date | Title | le | | | | |
| Paid | | | | | | | | |
| Preparer's | Preparer's Signature | | Date | Preparer's PTIN | | | | |
| Use Only | | | | | | | | |
| | Firm's Name (or Preparer's Name, if self-employed) | | | Firm's | | | | |
| | Firm's Address | | ZIP Code | e Firm's Telephone Number | | | | |

Mail to: Arizona Department of Revenue, PO Box 52153, Phoenix AZ 85072-2153

THIS PAGE INTENTIONALLY LEFT BLANK

Arizona Form 99

2012 Arizona Exempt Organization Annual Information Return

Obtain additional information or assistance by calling one of the numbers listed below:

| Phoenix From area codes 520 and 928, toll-free | (602) 255-3381 (800) 352-4090 |
|---|----------------------------------|
| Hearing impaired TDD user | |
| Phoenix | (602) 542-4021 |
| From area codes 520 and 928, toll-free | (800) 397-0256 |

Obtain tax rulings, tax procedures, tax forms and instructions, and other tax information by accessing the department's Internet home page at www.azdor.gov.

General Instructions

Organizations Which Must File Form 99 or a Copy of the Federal Return of Organization Exempt From Income Tax

Most organizations that have tax exempt status under Arizona Revised Statues (ARS) § 43-1201(A) must file Form 99 or a copy of the organization's federal return of organization exempt from income tax *only if their gross income exceeds \$25,000*.

NOTE: *HB* 2212 (2012) provides that returns are only required if the organization's gross receipts exceed \$50,000 for taxable years ending after August 2, 2012. "Gross receipts" means the total amount the organization received from all sources during its annual tax year without subtracting any costs or expenses.

However, the following exempt organizations do not have to file Form 99 or a copy of the organization's federal return of organization exempt from income tax *regardless of the amount of gross income (or gross receipts, for taxable years that end after August 2, 2012):*

- A religious organization exempt under ARS § 43-1201(A)(4). The organization must be organized exclusively for religious purposes. No part of the organization's net earnings may inure to the benefit of any private shareholder or individual. No substantial part of the organization's activities may be carrying on propaganda or otherwise attempting to influence legislation.
- An educational organization exempt under ARS § 43-1201(A)(4). The organization must normally maintain a regular faculty and students in attendance at the place where its educational activities are regularly conducted.
- A charitable organization or an organization for the prevention of cruelty to children or animals, exempt under ARS § 43-1201(A)(4). The organization must receive its support, in whole or in part, from funds contributed by the United States, or any state or political subdivision thereof, or receive its primary support from contributions of the general public.
- An organization exempt under ARS § 43-1201(A)(4), if the operation, supervision, or control of the organization is by, or in connection with, a religious organization exempt under ARS § 43-1201(A)(4).

• An organization exempt solely under ARS § 43-1201(A)(2). The fraternal beneficiary societies, orders or organizations must: (a) operate under the lodge system or for the exclusive benefit of the members of a fraternity itself operating under the lodge system; and (b) provide for the payment of life, sick, accident or other benefits to the members of the society, order or organization or their dependents.

NOTE: Homeowners associations described in IRC § 528 are not exempt from tax under ARS § 43-1201(A) [associations that file federal Form 1120-H or 1120]. These organizations must file an Arizona corporate income tax return on Form 120A or Form 120. However, certain homeowners associations are federally tax exempt under IRC § 501(c)(4), as social welfare organizations, or under IRC § 501(c)(7), as clubs organized for pleasure or recreation. These homeowners associations are similarly tax exempt for Arizona income tax purposes. These organizations may file Form 99.

Determination of Gross Receipts

"Gross receipts" means the total amount the organization received from all sources during its annual tax year without subtracting any costs or expenses in accordance with ARS § 43-1242(D). Total income, (Form 99, line 12) plus cost of goods sold (Form 99, line 2) plus any other expenses deducted to arrive at the income on lines 4 through 11, would equal the organization's gross receipts for the tax year.

Nonprofit Medical Marijuana Dispensary (NMMD)

A nonprofit medical marijuana dispensary (NMMD) under Arizona Revised Statutes Title 36, Chapter 28.1, is exempt from the corporate income tax in accordance with ARS § 43-1201(B). NMMDs must file Form 99 to meet the filing requirements of ARS § 43-1242. Because NMMDs are not exempt organizations at the federal level, they do not have the option to file the federal return in place of Arizona Form 99. Additionally, NMMDs that are taxed as an S corporation or a partnership are required to file Form 120S or Form 165, as applicable, by the due date of those returns, in addition to filing Form 99.

Filing Original Returns

The due date for Form 99 or the copy of the federal return of organization exempt from income tax is the 15th day of the fifth calendar month after the close of the taxable year. If the organization files under a valid federal three month extension, check box 82C on page one of Form 99. If the organization is filing under a second valid federal three month extension or an Arizona extension, check box 82F on page one of Form 99. File the return by the extended due date.

NOTE for NMMDs: A NMMD cannot use the federal extension for filing its Arizona Form 99. The NMMD must request an Arizona extension on Form 120EXT.

If the organization is filing its federal form in place of the Arizona Form 99, please attach a copy of the federal extension(s) to the front of the return.

Send the return to the Arizona Department of Revenue, PO Box 52153, Phoenix AZ 85072-2153. If the organization files Form 99, attach a copy of the appropriate federal return.

The department normally determines the timeliness of a return by the postmark or other official mark of the U.S. Postal Service stamped on the envelope in which the return is mailed. Refer to Arizona General Tax Ruling GTR 93-1 for further information. The department will also accept proof of mailing from a private delivery service included in the Internal Revenue Service list of designated private delivery services. Contact the private delivery service for information regarding how to obtain written proof of mailing.

Extension of Time to File a Return

The organization can apply for an Arizona extension by filing a completed Form 120EXT by the original due date of the return. The organization can also use a valid federal extension rather than applying for an Arizona extension.

NOTE for NMMDs: A NMMD cannot use the federal extension for filing its Arizona Form 99. The NMMD must request an Arizona extension on Form 120EXT.

The department grants an Arizona extension for filing Form 99 for a period of six months. Arizona will accept the federal extension for the same period of time as covered by the federal extension, except for NMMDs.

Because the first federal extension for organizations exempt under ARS § 43-1201(A) is an automatic three-month extension instead of the automatic six-month Arizona extension, those organizations requiring a six-month extension must be approved for a second three-month federal extension, which is not automatic, or file an Arizona Form 120EXT by the original due date.

Penalty

This form is an information return. The penalty for failing to file, filing late (including extensions) or filing an incomplete information return is \$100 for each month, or fraction of a month, that the failure continues, up to a maximum penalty of \$500.

Filing Amended Returns

File amended returns within four years of the filing of the original return. However, do not file an amended return until the original return has been processed.

- Organization that filed a copy of its federal return of organization exempt from income tax file a copy of the amended federal return of organization exempt from income tax.
- Organization that filed Form 99 attach a statement to the amended return that explains why the organization amended its Arizona return. If the organization amended its federal return, attach a copy of the amended federal return with all applicable schedules to the amended Arizona return.
- *NMMD that filed Form 99* attach a statement to the amended return that explains why the dispensary amended its Arizona return. If the dispensary amended its federal return, attach a copy of the amended federal return with all applicable schedules to the amended Arizona return, unless question H applies. If question H applies to the NMMD, then an amended Arizona Form 120S or Form 165 must be filed and the amended federal return should be attached to the Arizona amended Form 120S or Form 165.

Specific Instructions

Type or print the required information in the name, address, and information boxes at the top of page 1. Indicate the period covered by the taxable year and whether the taxable year is a calendar year or a fiscal year. Indicate whether this return is an original or an amended return.

Enter the employer identification number (EIN) of the organization, which is its taxpayer identification number (TIN). Enter the Arizona transaction privilege tax number for the organization.

All returns, statements, and other documents filed with the department require a TIN. Taxpayers that fail to include their TIN may be subject to a penalty. Paid tax return preparers must include their TIN where requested. The TIN for a paid tax return preparer is the individual's social security number or the employer identification number of the business. Paid tax return preparers that fail to include their TIN may be subject to a penalty.

Organization that is exempt under ARS \S 43-1201(A) - answer questions A, B and C. Skip questions D through H. Complete the rest of page 1 and pages 2 and 3.

NMMD that is exempt under ARS \S 43-1201(B) - answer questions A and B. Skip question C. Check the box for question D and enter the registry identification number of the dispensary. Check one box for question E. If the dispensary is an LLC, check one box for question F. If the dispensary is a flow through entity (LLC, S corporation or partnership) be sure to attach a schedule that lists ownership information including name, address, TIN and ownership percentage at the end of the tax year. Check a box for question G and attach a copy of the dispensary's federal return, unless question H applies to the dispensary. If the NMMD is organized or taxed as a partnership or an S corporation, and the federal return is attached to the Form 165 or Form 120S filed by the NMMD, check the box for question H and do not attach a copy of the federal return to this Form 99. Complete the rest of page 1, and pages 2 and 3, as instructed below.

Lines 1 through 12 -

Include in this section all sources of income received during the year.

Lines 13 through 20 -

Include in this section all administrative expenses.

Schedule A and Line 21 -

Include in Schedule A on page 2 all disbursements made from current income for exempt purposes. Enter the total of lines A1 through A5 on line A6 and on page 1, line 21.

Schedule B and Line 22 -

Include in Schedule B on page 2 all disbursements from principal for exempt purposes. Enter the total of lines B1 through B5 on line B6 and on page 1, line 22.

Line 23 -

Enter all other disbursements not itemized on Schedule A or Schedule B.

Lines 24 through 26 -

Enter the applicable amounts to report the accumulation of income.

Line 27 -

This form is an information return. An information return that is incomplete or filed after its due date (including extensions) is subject to a penalty of \$100 for each month, or fraction of a month, that the failure continues, up to a maximum penalty of \$500.

If the organization or dispensary files this return after its due date (including extensions), enter the penalty due on this line. Payments can be made via check or money order.

Make checks payable to Arizona Department of Revenue. Write the organization's EIN or the dispensary's TIN on the front of the check or money order. Include the check or money order with the return.

Schedule C - Balance Sheet

Complete column (a), for beginning of year amounts, and column (b), for end of year amounts.

NOTE: The amounts entered on any attached schedules and on lines C2a, C2b, C3a, C3b, C7a, and C7b should be end of year amounts.

Line C2 -

On line C2a, enter accounts receivable. Subtract the amount on line C2b from the amount on line C2a. Enter the difference on line C2c in column (b).

Line C3 -

On line C3a, enter other notes and loans receivable. Subtract the amount on line C3b from the amount on line C3a. Enter the difference on line C3c in column (b).

Line C7 -

On line C7a, enter land, buildings, and equipment; basis. Subtract the amount on line C7b from the amount on line C7a. Enter the difference on line C7c in column (b).

Certification

An officer of the organization or dispensary must sign the return on page 3.

Paid preparers: Sign and date the return on page 3. Complete the firm name and address lines (the preparer's name and address, if self-employed). Enter the preparer's TIN, which is the firm's EIN or the individual preparer's social security number.

THIS PAGE INTENTIONALLY LEFT BLANK

Arizona Exempt Organization Business Income Tax Return

For the □ calendar year 2012 or □ fiscal year beginning (M,M(D,D),Y,Y,Y,Y) and ending (M,M(D,D),Y,Y,Y,Y).

| CHECK ONE: | | Name | | | Employ | er identification number (E | EIN) |
|---|---|---|---|---------------------------|-------------------------------------|-----------------------------|----------------------|
| Original Amended | Please | | | | 4 | | |
| Business telephone number | Type or | Number and street or PO Box | | | AZ transaction privilege tax number | | |
| (with area code) Print City or town, state and ZIP code | | | | | | saction privilege tax numb | |
| | | | | CHECK B 82 Return file | | ovtension 82 F | |
| | | urn D Name change Address change | | | | NOT MARK IN THIS ARI | EA. |
| | - | ss activities: | | | | | |
| C Unrelated business activ | | I. I | | | | | |
| | 2 | y one) Multistate organizations only. | | | | | |
| | | ales Factor ENHANCED Sales Factor | | | | | |
| E Did you file an Arizona Fo | | | | | | | |
| F Check federal form filed: | 🔲 990-Т | Other (specify) | | | | | |
| Attach a copy of the or | ganization | 's federal return. | | 81 | | 66 | |
| Unrelated trade or busing Apportionment ratio. M Taxable income attribution Arizona Tax Liability (Enter tax. Tax is 6.968 Clean Elections Fund Tail Tax liability after Clean Tax Payments Extension payment mail Estimated tax payment Payment made with originate instructions | iness taxat ultistate or table to Ari Computa B percent of Fax Credit. Elections de with Ari is | usiness Taxable Income Computation ble income - from federal Form 990-T ganizations only - see instructions ation of line 3, or \$50, whichever is greater SEE INSTRUCTIONS BEFORE COMPLETING T Fund tax credit - subtract line 5 from line 4 zona Form 120EXT or online n plus all payments made after it was filed - hrough 9 l return or later adjustments - see instructions from line 10 | 2 • from line 1, 1 "HIS LINE 7 8 9 10 11 | | 00 00 00 00 00 00 | 3 | 00 00 00 00 00 00 00 |
| Computation of Total | Due or (| Overpayment | | | | | |
| 13 Balance of tax due - If | line 6 is laı | ger than line 12, enter balance of tax due. Skip lin | ne 14 | | | 13 | 00 |
| 14 Overpayment of tax - li | f line 12 is | larger than line 6, enter overpayment of tax | | | | 14 | 00 |
| • | | | | | | | 00 |
| - | | alty. If Form 220 is attached, check box | | | | | 00 |
| | | s 13, 15, and 16. If money is due, payment must a | | | | | 00 |
| | | ıs | | | | 18 | 00 |
| | | 2013 estimated tax | | | 00 | | 00 |
| 20 Amount to be refunded | - subtract | line 19 from line 18 | | | | 20 | 00 |
| | | | | | | | • |

Continued on page 2 ightarrow

ARIZONA FORM

99T

Schedule A - Apportionment Formula (Multistate Organizations Only)

| See instructions, pages 5 through 7. | Limited to | Unrelated Trade or Busin | ess Amounts |
|--|--|--|--|
| A1 Property Factor Value of real and tangible personal property (by averaging the value of owned property at the beginning and end of the tax period; rented property at capitalized value) Total owned and rented property | Column A Total Within Arizona Round to the Nearest Dollar | Column B Total Everywhere Round to the Nearest Dollar | Column C Ratio Within Arizona A ÷ B |
| Wages, salaries, commissions and other compensation paid to employees | | | |
| A3 Sales Factor a Total sales and other gross receipts | | | |

EIN

| Certification | Under penalties of perjury, I declare that I have examined the best of my knowledge and belief, it is a true, correct a to the income tax laws of the State of Arizona. | , | 0 | |
|------------------------|---|------|----------|-------------------------|
| Please Sign | | | | |
| Here | Officer's Signature | Date | Title | |
| Paid | | | | |
| Preparer's Use Only | Preparer's Signature | | Date | Preparer's PTIN |
| - | Firm's Name (or Preparer's Name, if self-employed) | | | Firm's EIN or SSN |
| | Firm's Address | | ZIP Code | Firm's Telephone Number |

Mail to: Arizona Department of Revenue, PO Box 52153, Phoenix AZ 85072-2153

2012 Arizona Exempt Organization Business Income Tax Return

Obtain additional information or assistance by calling one of the numbers listed below:

| Phoenix From area codes 520 and 928, toll-free Hearing impaired TDD user | (602) 255-3381 (800) 352-4090 |
|--|----------------------------------|
| Phoenix From area codes 520 and 928, toll-free | (602) 542-4021 (800) 397-0256 |
| | |

Obtain tax rulings, tax procedures, tax forms and instructions, and other tax information by accessing the department's Internet home page at www.azdor.gov.

General Instructions

Organizations Which Must File This Tax Return

Organizations that have tax exempt status under Arizona Revised Statutes (ARS) § 43-1201(A) file this return to report Internal Revenue Code (IRC) § 512 unrelated trade or business income (UTBI).

Organizations exempt under ARS § 43-1201(A)(8) file Form 99T to report UTBI if their income is payable to a church or to a convention or association of churches. These organizations also file this return if their income is payable to another tax exempt organization required to file Form 99T.

NOTE: Homeowners associations described in IRC § 528 are not exempt from tax under ARS § 43-1201(A) [associations that file federal Form 1120-H or 1120]. These organizations must file an Arizona corporate income tax return on Form 120A or Form 120. However, certain homeowners associations are federally tax exempt under IRC § 501(c)(4), as social welfare organizations, or under IRC § 501(c)(7), as clubs organized for pleasure or recreation. These homeowners associations are similarly tax exempt for Arizona income tax purposes. These organizations may file Form 99.

Taxable Year Covered by Return

File returns for the calendar year or fiscal year. Indicate the period covered by the taxable year and whether the taxable year is a calendar year or a fiscal year.

Filing Original Returns

Returns are due by the 15th day of the fifth month after the close of the taxable year. If the organization has a valid federal or Arizona extension, file the return by the extended due date. If the organization uses an extension, the organization must check the extension box (82F) on page 1 of the return. Send the return to the Arizona Department of Revenue, PO Box 52153, Phoenix AZ 85072-2153. Attach a copy of the appropriate federal return.

The department normally determines the timeliness of a return by the postmark or other official mark of the U.S. Postal Service stamped on the envelope in which the return is mailed. Refer to Arizona General Tax Ruling GTR 93-1 for further information. The department will also accept proof of mailing from a private delivery service included in the Internal Revenue Service (IRS) list of designated private delivery services. Contact the private delivery service for information regarding how to obtain written proof of mailing.

Filing Amended Returns

Any organization who files an amended return with the IRS must file an Arizona amended return on Form 99T within ninety days after the final determination by the IRS of the change or correction. The organization must report changes or corrections of the organization's taxable income by the IRS or as the result of renegotiation of a contract or subcontract with the United States to the department. The organization must either:

- File a copy of the final determination with the department, concede the accuracy of the determination or state any errors, and request the department to recompute the tax owed to Arizona; or
- File an amended return as required by the department.

The organization must include additional schedules that provide sufficient information for the department to recompute the organization's Arizona unrelated trade or business taxable income based on the Revenue Agent Report (RAR) changes. The department may require that the organization file an amended return if the department does not have the necessary information to recompute the tax owed to Arizona.

NOTE: File an amended return for a prior taxable year on the Form 99T for that taxable year. Use the 2012 Form 99T to amend only taxable year 2012.

Do not file an amended return until the original return has been processed. Be sure to check the box indicating that the organization is filing an amended return.

Payment of Tax

The entire amount of tax is due by the original due date of the return. Payments can be made via check, electronic check, money order, or credit card. Visit www.aztaxes.gov to register and make payments via the internet.

Estimated Tax Payments

Organizations that expect an Arizona income tax liability for the taxable year of \$1,000 or more must make Arizona estimated tax payments. Use Form 120ES, *Corporation Estimated Tax Payment*. For exceptions to the estimated tax requirements, see the instructions for Form 220, *Underpayment of Estimated Tax by Corporations*. An organization that fails to make the required estimated tax payments is subject to a penalty on any estimated tax payment of estimated tax payment of estimated tax payment of:

- Ninety percent of the organization's Arizona tax liability for the current taxable year; **or**
- One hundred percent of the organization's Arizona tax liability for the prior taxable year.

Organizations required to make Arizona corporate estimated tax payments should use the 2013 Form 120W, *Estimated Tax Worksheet for Corporations*, to compute the required installments. REFER TO THE 2013 FORM 120W AND ITS INSTRUCTIONS BEFORE COMPLETING THE 2013 FORM 120ES.

ESTIMATED TAX PAYMENTS BY ELECTRONIC FUNDS TRANSFER. Refer to ARS § 42-1129 and the related Arizona Administrative Code rules (AAC R15-10-301 through R15-10-307) for detailed information regarding electronic funds transfer.

NOTE: Organizations required to make estimated payments via *EFT that fail to do so will be subject to a penalty of 5% of the amount of the payment not made by EFT. See ARS § 42-1125(O).*

Organizations whose Arizona corporate income tax liability for the preceding taxable year was \$20,000 or more must make Arizona corporate estimated tax payments via electronic funds transfer. If the organization is making its estimated tax payments by electronic funds transfer (EFT), the organization should **not** submit Form 120ES to the department.

Organizations required to make estimated tax payments via electronic funds transfer must complete the department's electronic funds transfer authorization agreement at least 30 days prior to initiation of the first applicable transaction.

Organizations whose Arizona corporate income tax liability for the preceding taxable year was less than \$20,000 may elect voluntary participation in the electronic funds transfer program. Voluntary participants in the program must complete the department's electronic funds transfer authorization agreement at least 30 days prior to the first applicable transaction.

Extension of Time to File a Return

The organization can apply for an Arizona extension by filing a completed Form 120EXT by the original due date of the return. The organization can also use a valid federal extension, rather than applying for an Arizona extension. The organization must use Form 120EXT to transmit extension payments via check or money order, whether the organization uses a valid federal extension or requests an Arizona extension. If the organization uses an extension, the organization must check the extension box (82F) on page 1 of the return.

The department grants an Arizona extension for a period of six months. Arizona will accept the federal extension for the same period of time as covered by the federal extension.

Either the Arizona or federal extension provide an extension of time to file, but do not provide an extension of time to pay.

The organization must pay 90 percent of the tax liability (after the Clean Elections Fund tax credit) by the original due date of the return. The organization's tax liability may be the \$50 minimum tax. The department imposes the extension underpayment penalty on any late or underpaid extension payments.

Penalties and Interest

A. Late Filing Penalty. A return filed after the original due date is subject to the late filing penalty unless the organization has a valid federal or Arizona extension. A return filed after its extended due date is also subject to the late filing penalty. The late filing penalty is 4½ percent (.045) of the amount of tax required to be shown on the return. "Amount of tax required to be shown on the return" is the amount of tax imposed less the amount of any part of the tax paid on or before the beginning of the month and the amount

of any credit against the tax which may be claimed on the return. The penalty period is for each month or fraction of a month between the due date of the return and the date the organization filed the return. The maximum penalty is 25 percent of the tax found to be remaining due.

B. Extension Underpayment Penalty. The organization must pay 90 percent of the tax liability (after the Clean Elections Fund tax credit) disclosed by the organization's return on or before the original due date of the return. The department imposes the extension underpayment penalty on any late or underpaid extension payments. The extension underpayment penalty is one-half of one percent (.005) of the tax not paid. The penalty period is for each 30 day period or fraction thereof between the original due date of the return and the date the organization paid the tax. The maximum penalty is 25 percent of the unpaid tax. Organizations subject to the extension underpayment penalty are not subject to the late payment penalty prescribed under ARS § 42-1125(D).

C. Late Payment Penalty. The department imposes the late payment penalty on any amount shown as tax on a return that is not paid by the date prescribed for its payment. "Amount of tax shown on the return" is the amount of tax imposed shown on the return less the amount of any part of the tax paid on or before the beginning of the month and the amount of any credit against the tax that may be claimed on the return. The late payment penalty is one-half of one percent (.005) of the unpaid tax for each month or fraction of a month that the tax remains unpaid, not to exceed 10 percent of the unpaid tax.

NOTE: *If more than one of the penalties described in A, B, or C apply, the maximum combined penalty is 25 percent.*

Refer to Arizona Corporate Income Tax Ruling CTR 09-1 regarding the application of penalties to returns filed under extension.

D. Interest. The department assesses interest on any portion of the tax, whether determined by the department or the organization, not paid by the date prescribed for its payment. The department applies interest, compounded annually, in the same manner and at the same time as prescribed by IRC § 6621 with the following exception. **Exception:** The Arizona rate of interest for both underpayments and overpayments *for all taxpayers* is the federal underpayment rate under IRC § 6621(a)(2) [the federal short-term rate, determined pursuant to IRC § 6621(b), plus three percentage points].

On January 1 of each year, the department adds any interest outstanding as of that date to the principal amount of the tax. It is then a part of the principal amount of the tax and accrues interest until paid.

E. Estimated Tax Underpayment Penalty. The department imposes the estimated tax underpayment penalty on any late payment or underpayment of a required installment of estimated tax. Refer to Form 220 for further details. The penalty imposed is the penalty prescribed by ARS § 43-582 for the applicable period.

IRC § 7519 Required Payments

These payments cannot be deducted on the Arizona tax returns as an ordinary and necessary business expense or otherwise.

Rounding Dollar Amounts

Organizations must round amounts to the nearest whole dollar. If 50 cents or more, round up to the next dollar. If less than 50 cents, round down.

Records

Every organization should maintain books and records substantiating information reported on the return and keep these documents for inspection. Arizona General Tax Ruling GTR 96-1 discusses the general requirements for the maintenance and retention of books, records and other sources of information received, created, maintained or generated through various computer, electronic and imaging processes and systems. Refer to this tax ruling for further information.

Specific Instructions

Type or print the required information in the name, address, and information boxes on the top of page 1. Indicate the period covered by the taxable year and whether the taxable year is a calendar year or a fiscal year. Indicate whether this return is an original or an amended return.

Enter the employer identification number (EIN) of the organization, which is its taxpayer identification number (TIN). Enter the Arizona transaction privilege tax number for the organization. Enter the unrelated business activity code(s) from the federal Form 990-T.

All returns, statements, and other documents filed with the department require a TIN. Organizations that fail to include their TIN may be subject to a penalty. Paid tax return preparers must include their TIN where requested. The TIN for a paid tax return preparer is the individual's social security number or the EIN of the business. Paid tax return preparers that fail to include their TIN may be subject to a penalty.

Arizona Unrelated Trade or Business Taxable Income Computation

Line 1 - Unrelated Trade or Business Taxable Income

Enter the amount of unrelated trade or business taxable income from federal Form 990-T.

NOTE: ARS §§ 43-1231 and 43-1241 do not allow additions to or subtractions from federal unrelated trade or business taxable income similar to those allowed for corporations.

Line 2 - Apportionment Ratio

This line is provided for multistate organizations to enter an apportionment ratio. An apportionment ratio represents the percentage of the multistate organization's unrelated trade or business income that arises from Arizona. Schedule A on page 2 of Form 99T is used to compute the apportionment ratio for non-air carrier multistate organizations. Air carrier organizations must complete Schedule ACA. Arizona's apportionment ratio provisions are explained later in these instructions.

An exempt organization that has income from unrelated trade or business activities taxable in more than one state is a *multistate organization*. An exempt organization that has income from unrelated trade or business activities taxable entirely within Arizona is a *wholly Arizona organization*.

Non-air carrier multistate organizations - enter the average ratio from page 2, Schedule A, line A5. The organization must carry out the decimal on line 2 to six places.

Air carrier multistate organizations - enter the average ratio from Schedule ACA, line 3. The organization must carry out the decimal on line 2 to six places.

Line 3 - Taxable Income Attributable to Arizona

Multistate organizations: The organization must apportion its unrelated trade or business taxable income; multiply the amount on line 1 by the ratio on line 2. Enter the result.

Wholly Arizona organizations: If the organization has unrelated trade or business taxable income that is taxable entirely within Arizona, enter the amount from line 1.

Arizona Tax Liability Computation

Line 4 - Arizona Tax

Multiply the net unrelated trade or business taxable income that is subject to Arizona tax (page 1, line 3) by 6.968 percent. If the computed amount of tax is less than \$50, enter the minimum tax liability of \$50. Every organization required to file a return shall pay a \$50 minimum tax in accordance with ARS § 43-1111.

Line 5 - Clean Elections Fund Tax Credit

An organization may claim a tax credit on the 2012 tax return for:

- A donation made directly to the Clean Elections Fund during the taxable year 2012, but before August 2, 2012; and/or
- A donation made to the Clean Elections Fund on the organization's 2011 tax return that was filed before August 2, 2012.

The 2012 tax credit is equal to the amount of the donation(s) made before August 2, 2012, but cannot exceed twenty percent of the tax (line 4) or six hundred seventy dollars, whichever is higher. The tax credit is nonrefundable and the unused portion of the tax credit may not be carried forward.

| Calculation of 2012 Clean Elections Fund Tax Credit | | | | |
|---|---|-------|-----|----|
| 1. | Enter the amount donated directly to the fund during the taxable year 2012 but before August 2, 2012, PLUS the amount donated to the fund with the 2011 Form 99T filed before August 2, 2012. | \$\$ | | 00 |
| 2. | Enter tax from 2012 Form 99T, line 4. | \$ 00 | | 00 |
| 3. | Multiply amount on line 2 by 20 percent (.20). \$ 00 | | 00 | |
| 4. | | \$ | 670 | 00 |
| 5. | Enter the larger of line 3 or line 4. | \$ | | 00 |
| 6. | Enter the smaller of line 1, line 2, or line 5 here and on 2012 Form 99T, line 5. | \$ | | 00 |

Tax Payments

Line 7 - Extension Payment

Enter any payment made with the Arizona request for extension of time to file the income tax return or made online by the original due date. If the organization is filing under an extension, check the extension box (82F) on page 1 of the return.

Line 8 - Estimated Tax Payments

Enter the total amount paid by the organization for the taxable year. Use the following worksheet to figure the amount of these payments that should be entered on line 8.

| Estimated Tax Payment Worksheet | | | |
|---------------------------------|--|-----------------|--------|
| | Payments | Date of Payment | Amount |
| 1. | Estimated Payment 1 | | |
| 2. | Estimated Payment 2 | | |
| 3. | Estimated Payment 3 | | |
| | Estimated Payment 4 | | |
| 5. | Total. Add lines 1 through 4. Enter the total here and also on Form 99T, page 1, line 8. | | |

Line 9 - Payment Made With Original Return (Plus All Payments After It Was Filed) - Amended Returns Only

Use the following worksheet to figure the amount of the payments that should be entered on line 9.

NOTE: *Do not include payments reported on lines 7 or 8.*

| Payment Worksheet | | | |
|-------------------|--|-----------------|--------|
| | Payments (Other) | Date of Payment | Amount |
| 1. | Payment with original return | | |
| 2. | Payment | | |
| 3. | Payment | | |
| 4. | Payment | | |
| 5. | Total. Add lines 1 through 4. Enter the total here and also on Form 99T, page 1, line 9. | | |

Line 10 - Subtotal Payments

Add lines 7 through 9. Enter the subtotal.

Line 11 - Overpayments of Tax From Original Return or Later Adjustments

Enter the amount of the overpayment of tax, if any, from the original return, and the total amount of any overpayments from a Department of Revenue correction notice, an amended return, or an audit. Do not include or enter the amount of any penalties or interest paid.

Computation of Total Due or Overpayment

Line 13 - Balance of Tax Due

If the amount on line 6 is **larger** than the amount on line 12, there is a balance of tax due. Subtract line 12 from line 6 and enter the difference. Skip line 14.

Line 14 - Overpayment of Tax

If the amount on line 12 is **larger** than the amount on line 6, there is an overpayment of tax. Subtract line 6 from line 12 and enter the difference.

Line 15 - Penalty and Interest

Calculate any penalty or interest due as a result of late filing or late payment of tax. Calculate interest on the amount shown on line 13 at the prevailing rate. The interest period is from the original due date of the return to the payment date. See the "Penalties and Interest" section beginning on page 2 of these instructions.

Line 16 - Estimated Tax Underpayment Penalty

Original returns: The organization does not have to complete Form 220, *Underpayment of Estimated Tax by Corporations*, if the organization made its estimated tax payments based on either of the following methods:

- An amount equal to 90 percent of the current taxable year's tax liability after the Clean Elections Fund tax credit (line 6), paid in four equal installments; or
- An amount equal to 100 percent of the organization's tax liability (after the Clean Elections Fund tax credit) for the prior taxable year, paid in four equal installments.

The department will compute the estimated tax underpayment penalty based on either of these methods and notify the organization of any amount due. If the organization elects to have the department compute the penalty, do not check box **16A** or enter an amount on line 16.

The organization must complete Form 220, even though no penalty is due, if it made its estimated tax payments based on either of the following methods:

- The annualized income installment method; or
- The adjusted seasonal installment method.

Enter the total penalty from Form 220, Part C, line 37. Attach the completed Form 220 to the return **and** check box **16A**.

Amended returns: Do not recompute the estimated tax underpayment penalty. Enter the amount of estimated tax underpayment penalty from the original return or the amount from a department correction notice.

Line 17 - Total Amount Due

If the organization had a balance of tax due on line 13, add lines 13, 15 and 16. Enter the total on line 17. This is the total amount due. Pay this amount when the organization files the return. Payments can be made via check, electronic check, money order, or credit card.

Check or Money Order

Make checks payable to Arizona Department of Revenue. Write the organization's TIN on the front of the check or money order. Include the check or money order with the return.

Internet Payments

Organizations must be licensed by the Department of Revenue before they can register to pay taxes online. Go to www.aztaxes.gov to register and make payments over the internet.

Electronic payment from checking or savings account

Payments can be made electronically from a checking or savings account. Go to www.aztaxes.gov and choose the e-check option. There is no fee to use this method. This payment method will debit the amount from the specified checking or savings account on the date specified. If an electronic payment is made from a checking or savings account, a confirmation number will be generated. Please keep this confirmation number as proof of payment.

Credit card payment

Payments can be made via American Express, Discover, MasterCard or VISA credit cards. Go to www.aztaxes.gov and choose the credit card option. This will take you to the website of the credit card payment service provider. The service provider will charge a convenience fee based on the amount of the tax payment. The service provider will disclose the amount of the convenience fee during the transaction and the option to continue or cancel the transaction will be presented. If you accept the convenience fee and complete the credit card transaction, a confirmation number will be generated. Please keep this confirmation number as proof of payment.

Line 18 - Overpayment

If the organization had an overpayment of tax on line 14, subtract the total of lines 15 and 16 from line 14. Enter a positive difference on line 18. This is the total overpayment. If the difference is a negative, enter the difference as a positive number on line 17.

Line 19 - Overpayment Applied to Estimated Tax

Original Returns: The organization may apply part or all of an overpayment reported on line 18 as a 2013 estimated tax payment. Enter the applicable amount on line 19.

Amended Returns: The organization may apply part or all of an overpayment reported on line 18 as a 2013 estimated tax payment, if this amended return is filed during the organization's taxable year 2013. Enter the applicable amount on line 19.

Line 20 - Refund

Subtract line 19 from line 18. This is the refund amount.

Schedule ACA - Air Carrier Apportionment Formula (Multistate Air Carriers Only)

ARS § 43-1139 requires an organization that is a qualifying air carrier to use revenue miles to apportion its business income to Arizona. The organization must complete Schedule ACA. Schedule ACA is available on the department's website: http://www.azdor.gov/Forms/Corporate.aspx. Check the box for information question D on page 1 of the return. Do not complete Schedule A.

The organization must be engaged in air commerce. "Air commerce" means transporting persons or property for hire by aircraft in interstate, intrastate or international transportation.

Schedule A - Apportionment Formula (Non-Air Carrier Multistate Organizations Only)

If the organization engages in unrelated trade or business activities both within and without Arizona, the organization is a multistate organization and must apportion its income. An apportionment formula determines the unrelated trade or business taxable income based on property, payroll, and sales in Arizona compared with everywhere. Everywhere means the property, payroll, and sales factors related to the whole unrelated trade or business activity.

For tax years beginning from and after December 31, 2006, nonair carrier multistate organizations have the opportunity to choose one of two apportionment formulae for calculating the apportionment ratio. Non-air carrier multistate organizations may select the enhanced sales factor formula. The standard sales factor formula must be used by organizations not selecting to use the enhanced sales factor formula.

The numerator of the fraction of the standard sales factor formula is the property factor plus the payroll factor plus two times the sales factor. The denominator of the fraction is four. For tax years beginning from and after December 31, 2008, the numerator of the fraction of the enhanced sales factor formula is the property factor plus the payroll factor plus eight times the sales factor. The denominator of the fraction is ten.

NOTE: When computing the factors of the apportionment ratio, round amounts to the nearest whole dollar. If 50 cents or more, round up to the next dollar. If less than 50 cents, round down.

Line A1 - Property Factor

The value of tangible personal property and real property owned by the organization is its original cost. The organization normally determines the average value of its owned property by averaging the values at the beginning and ending of the tax period.

The value of tangible personal property and real property rented by the organization is eight times its net annual rental rate. The net annual rental rate is the annual rental rate paid by the organization for rented property less the aggregate annual subrental rates paid by subtenants of the organization. The organization automatically achieves averaging for rented property by the method of determining the net annual rental rate of such property. List real property situated in and tangible personal property permanently located in this state as within Arizona only if connected with the unrelated business activity. Allocate the value of mobile property to Arizona based on the total time the property was within Arizona.

Compute the property factor on line A1 by dividing column A by column B and entering the resulting ratio in column C. Express the ratio as a decimal carried out to six places. The property factor on line A1, column C, will never exceed 100 percent.

Line A2 - Payroll Factor

Enter salaries, wages, or other compensation of officers, employees, etc., as within the state if performance of the services occurs here. This rule applies regardless of where payment is made or control exercised. This rule also applies regardless of whether the performance of the services is partly or wholly in connection with the apportionable unrelated business carried on outside of Arizona.

Allocate the compensation of officers and employees who perform services partly within and partly without Arizona to this state when:

- The services performed outside of Arizona are incidental to the employee's service within Arizona; or
- The employee's base of operation is in Arizona; or
- The employee has no base of operation in any state, but the direction or control of the employee is from this state; or
- The employee has no base of operation in any state, and there is no direction or control from a state in which the employee performs some part of his services, but the employee's residence is in this state.

Compute the payroll factor on line A2 by dividing column A by column B and entering the resulting ratio in column C. Express the ratio as a decimal carried out to six places. The payroll factor on line A2, column C, will never exceed 100 percent.

Instructions for the standard sales factor formula begin below. If you have selected the enhanced sales factor formula, skip ahead to the section titled "Enhanced Sales Factor".

Standard Sales Factor

Check the box for information question D on page 1 of the return to indicate that the standard double weighting of the sales factor will be used to calculate the apportionment ratio on the organization's return. Use the number located on the left-hand side of Schedule A, line A3(b), column A, to double-weight the sales factor.

Line A3 - Standard Sales Factor

Gross receipts means gross sales less returns and allowances. Gross receipts includes interest income, service charges, carrying charges, and time price differential charges incidental to such sales.

Determine sales within this state on a destination sales basis.

Complete line A3 as follows:

- Multiply the amount entered on line A3(a), column A, the total Arizona sales, by two (double-weighted sales factor). Enter the result on line A3(c), column A.
- Do not double the amount entered on line A3(a), column B, the everywhere sales of the organization.

EXAMPLE: The organization has Arizona sales of \$100,000 and everywhere sales of \$1,000,000. On line A3(c), column A, enter \$200,000 of Arizona sales. On line A3(c), column B, enter \$1,000,000 of everywhere sales for the organization.

The sales factor on line A3(c), column C, may, in certain circumstances, exceed 100 percent. However, since the total ratio (line A4, column C) is divided by four, the average ratio (line A5, column C) will not exceed 100 percent.

Line A5 - Average Apportionment Ratio

Divide the total ratio, line A4, column C, by four. Enter the average ratio here and on page 1, line 2. Express the ratio as a decimal carried out to six places.

NOTE: The organization must exclude a factor if both the numerator and the denominator of a factor are zero. Do not exclude a factor if the numerator of the factor is zero and the denominator of a factor is greater than zero. If the property or payroll factor is excluded, determine the average ratio (line A5, column C) by dividing the total ratio by three. If the sales factor is excluded, determine the average ratio by dividing the total ratio by two. If two of the factors are excluded, the remaining factor, without respect to any weighting, is the apportionment ratio.

Enhanced Sales Factor

Check the box for information question D on page 1 of the return to indicate that the enhanced sales factor formula will be used to calculate the apportionment ratio on the organization's return. Use the number located on the right-hand side of line A3(b), column A, to weight the sales factors at eight times.

Line A3 - Enhanced Sales Factor

Gross receipts means gross sales less returns and allowances. Gross receipts includes interest income, service charges, carrying charges, and time price differential charges incidental to such sales.

Determine sales within this state on a destination sales basis.

Complete line A3 as follows:

- Multiply the amount entered on line A3(a), column A, the total Arizona sales, by eight on line A3(b), column A. Enter the result on line A3(c), column A.
- Do not multiply the amount entered on line A3(a), column B, the everywhere sales of the organization, by eight.

EXAMPLE: The organization has Arizona sales of \$100,000 and everywhere sales of \$1,000,000. On line A3(c), column A, enter \$800,000 of Arizona sales. On line A3(c), column B, enter \$1,000,000 of everywhere sales for the organization.

The sales factor on line A3(c), column C, may, in certain circumstances, exceed 100 percent. However, since the total ratio (line A4, column C) is divided by ten, the average ratio (line A5, column C) will not exceed 100 percent.

Line A5 - Average Apportionment Ratio

Divide the total ratio, line A4, column C, by ten. Enter the average ratio here and on page 1, line 2. Express the ratio as a decimal carried out to six places.

NOTE: The organization must exclude a factor if both the numerator and the denominator of a factor are zero. Do not exclude a factor if the numerator of the factor is zero and the denominator of a factor is greater than zero. If the property or payroll factor is excluded, determine the average ratio (line A5, column C) by dividing the total ratio by nine. If the sales factor is excluded, determine the average ratio by dividing the total ratio by two. If two of the factors are excluded, the remaining factor, without respect to any weighting, is the apportionment ratio.

Certification

An executive officer of the organization must sign the return.

Paid preparers: Sign and date the return. Complete the firm name and address lines (the preparer's name and address, if self-employed). Enter the preparer's TIN, which is the firm's EIN or the individual preparer's social security number.

7

THIS PAGE INTENTIONALLY LEFT BLANK

2012 CORPORATE INCOME TAX HIGHLIGHTS

ENTERPRISE ZONE CREDIT REPEALED - Former ARS §§ 43-1074 and 43-1161 were repealed effective June 30, 2011. Taxpayers located in a former enterprise zone that hired employees before July 1, 2011, may qualify to claim second or third year tax credits for tax year 2012. Previously established credits may be carried forward for up to five consecutive taxable years. Reporting to the Arizona Commerce Authority is required. See Form 304 for details.

NEW ADDITIONAL CREDIT FOR INCREASED RESEARCH ACTIVITIES - A taxpayer that makes basic research payments to a university under the jurisdiction of the Arizona Board of Regents may qualify for this tax credit. The credit is 10% of basic research payments that exceed a base period amount. A credit may be claimed on both Form 346 and Form 308 for corporations or Form 308-I for individuals for the same basic research payments. See Form 346 for details.

CREDIT FOR HEALTHY FOREST ENTERPRISES EXPANDED AND EXTENDED; NEW CREDIT FOR ECOLOGICAL RESTORATION WORKFORCE TRAINING - The credit for healthy forest enterprises has been extended through tax year 2024. The credit previously required a minimum of three new hires to claim the credit. That minimum has been eliminated for healthy forest enterprises that obtain a sixty-month certification through the Arizona Commerce Authority. A new credit for net training expenses is also available to healthy forest enterprises. See revised Form 332 for details.

NEW CREDIT FOR QUALIFIED HEALTH INSURANCE PLANS - This tax credit is for employers that provide qualified health insurance plans or contribute to health savings accounts for its employees who are Arizona residents. See Form 347 for details.

LONGER CARRYFORWARD PERIOD FOR NET OPERATING LOSSES ARISING IN TAX YEAR 2012 AND LATER - HB 2815 extended the carryforward period for an Arizona net operating loss (NOL) established in taxable years beginning from and after December 31, 2011. Arizona NOLs that are established in tax years 2012 and later can be carried forward for up to 20 consecutive taxable years. Arizona NOLs established in tax years 2011 and prior can be carried forward for up to 5 consecutive taxable years. Taxpayers must keep records long enough to substantiate the subtraction in a later tax year.

NONPROFIT MEDICAL MARIJUANA DISPENSARY - The Department of Health Services allocated 97 dispensary registration certificates in August 2012. Various tax forms have been revised to accommodate the filing of tax returns by a nonprofit medical marijuana dispensary (NMMD). Proposition 203 (2010) provided for an exemption from the Arizona corporate income tax for the NMMD entity itself, but not for any resulting flow through to a partner or S corporation shareholder. A NMMD must file revised Form 99, if it meets the filing requirements. NMMDs that are organized or taxed as either an S corporation or a partnership must also file Arizona Form 120S or Arizona Form 165, respectively, in addition to filing Arizona Form 99, to meet statutory requirements. See the respective forms and instructions for more details.

NEW FILING REQUIREMENT FOR EXEMPT ORGANIZATIONS - HB 2212 changed the filing requirement for exempt organizations. For taxable years ending before August 2, 2012, a nonprofit is required to file an Arizona return if its gross income exceeds \$25,000. For taxable years ending after August 2, 2012, a nonprofit is required to file an Arizona return only if its gross receipts exceed \$50,000. "Gross receipts" means the total amount the organization received from all sources during its annual tax year without subtracting any costs or expenses in accordance with ARS § 43-1242(D). See the Exempt Organization Information Sheet or Arizona Form 99, for more details.

THIS PAGE INTENTIONALLY LEFT BLANK

ARIZONA FORM 120

Arizona Corporation Income Tax Return

For the \Box calendar year 2012 or \Box fiscal year beginning [M,M]D,D]Y,Y,Y,Y] and ending [M,M]D,D]Y,Y,Y,Y].

| | ness telephone number area code) | Please | Name | | | | | Em | nploye | r identifica | ation number (E | EIN) |
|--------|-------------------------------------|--------------------|---|--------------------|----------|-----|--------|---------|--------|--------------|-----------------|------|
| Ì | , | Туре | Number and street or PO E | Box | | | | | | | | |
| | ess activity code number | or | | | | | | AZ | trans | action priv | vilege tax numb | ber |
| (from | federal Form 1120) | Print | City or town, state, and ZIF | code | | | | | | | | |
| | | | | | | СШ | | | Potur | n filod u | nder extens | ion |
| 68 C | heck box if: 🔲 This is | a first ret | urn 🔲 Name change 🔲 | Address change | | 82 | | | ketur | n mea u | 82 F | |
| A Is | FEDERAL return filed o | n a consc | olidated basis? 🗌 Yes 🔲 | No | | | | | (| NOTIO | | ᆜ |
| | | | om consolidated return: | | | REV | ENUE U | JSE ONL | Y. DO | NOT MA | RK IN THIS AF | REA. |
| | | | ructions, page 1 (<i>check only</i> | | | | | | | | | |
| | | | mbined (unitary group) 3 | | | | | | | | | |
| | - | | ed or consolidated, see Forr | n 51 instructions. | | | | | | | | |
| | Form 51 attached? | | No | | | | | | | | | |
| | ultistate corporations | - | | | | | | | | | | |
| | RIZONA apportionment | | | | | | | | | | | |
| | | | | | | 81 | | | | 66 | | |
| | • | | NA return? Yes No | | | | | | | | | |
| | - | | Withdrawn Merged/F | • | | | | | | | | |
| | | | on, if any: | | | | | | Г | | | |
| | | | ederal return | | | | | | | 1 | | 00 |
| - | | | m page 2, Schedule A, line A | | | | | | | 2 3 | | 00 |
| 3 | | | 1 and 2 | | | | | | | 4 | | 00 |
| 4 | | | e - from page 2, Schedule B f from line 3. WHOLLY ARIZ | | | | | | | 5 | | 00 |
| 5 | | | ine 5. MULTISTATE CORPO | | | | | | | 6 | | 00 |
| 6 7 | | | mounts - from page 3, Sched | | | | | | | 7 | | 00 |
| 8 | | | tract line 7 from line 6. Multis | | | | | | | 8 | | 00 |
| 9 | | | m Schedule C or Schedule A | | | | | | | 0 | | |
| 10 | | | tioned to Arizona - line 8 mu | | | | | | 1 | 0 | | 00 |
| 11 | | | a - from page 3, Schedule E | | | | | | | 1 | | 00 |
| | | | Arizona - add lines 10 and 11 | | | | | | | 2 | | 00 |
| | | | m line 5 or line 12 | | | | | | | 3 | | 00 |
| | | | carryover - attach computati | | | | | | | 4 | | 00 |
| | | | ct line 14 from line 13 | | | | | | | 5 | | 00 |
| | | | of line 15 or fifty dollars (\$ | | | | | | | 6 | | 00 |
| | | | - from Form 300, Part II, line | | | | | | | | | 00 |
| 18 | | | | | | | | | | 8 | | 00 |
| 19 | Nonrefundable tax cred | lits - <i>from</i> | Arizona Form 300, Part II, li | ne 52 | | | | | 1 | 9 | | 00 |
| 20 | Credit type - enter form | number fo | or each nonrefundable credit | claimed: | | | | | | | | |
| | 20 3 3. | | 3 | | | | | | _ | | | |
| 21 | Tax liability - subtract lin | ne 19 fron | n line 18 | | | | | | 2 | 1 | | 00 |
| 22 | Clean Elections Fund T | ax Credit | . SEE INSTRUCTIONS BEF | ORE COMPLETING | THIS LIN | E | | | 2 | 2 | | 00 |
| 23 | Tax liability after Clean | Elections | Fund tax credit - subtract lin | | | 1 1 | | | | 3 | | 00 |
| 24 | | | oox(es) and enter amount(s) | | | | | | 00 | | | |
| 25 | | | orm 120EXT or online - see | | | | | | 00 | | | |
| 26 | | | structions | | | | | | 00 | | | |
| 27 | | | § | | | | | | | 27 | | 00 |
| 28 | | | larger than line 27, enter bal | | | | | | | 8 | | 00 |
| 29 | | | larger than line 23, enter ov | | | | | | | <u>9</u> | | 00 |
| 30 | • | | | | | | | | | 0 | | 00 |
| 31 | | | nalty. If Form 220 is attached | | | | | | | 51 22 | | 00 |
| | | | ~~~ | | • | | | | | | | 00 |
| | | | <i>ns</i> o 2013 estimated tax | | | | | | 00 | 3 | | |
| | | | | | | | | | | 5 | | 00 |
| | | - suntiac | t line 34 from line 33 | | | | | | 🗳 | J | | 100 |

| Name (as shown on page 1) | ١ | |
|--|-------------|----|
| Schedule A - Additions to Taxable Income | | |
| A1Total federal depreciation | A1 | 00 |
| A2IRC § 179 expense in excess of allowable amount | A2 | 00 |
| A3Taxes based on income paid to any state (INCLUDING ARIZONA), local governments or foreign gov | ernments A3 | 00 |
| A4Interest on obligations of other states, foreign countries, or political subdivisions | A4 | 00 |
| A5Special deductions claimed on federal return | A5 | 00 |
| A6Federal net operating loss deduction claimed on federal return | A6 | 00 |
| A7Commissions and other expenses paid or accrued to a Domestic International Sales Corporation (DI | SC) A7 | 00 |
| A8Capital investment by certified defense contractor - attach schedule | A8 | 00 |
| A9Additions related to Arizona tax credits - attach schedule | A9 | 00 |
| A10 Other additions to federal taxable income - attach schedule | A10 | 00 |
| A11 Total - add lines A1 through A10. Enter total here and on page 1, line 2 | A11 | 00 |
| Schedule B - Subtractions From Taxable Income | | |
| B1Recalculated Arizona depreciation - see instructions | B1 | 00 |
| B2Basis adjustment for property sold or otherwise disposed of during the taxable year - see instructions | s B2 | 00 |
| B3Adjustment for IRC § 179 expense not allowed | В3 | 00 |
| B4Dividends received from 50% or more controlled domestic corporations | B4 | 00 |
| B5Foreign dividend gross-up | B5 | 00 |
| B6Dividends received from foreign corporations | B6 | 00 |
| B7Dividends received from a DISC | B7 | 00 |
| B8Interest on U.S. obligations | B8 | 00 |
| B9Agricultural crops charitable contribution | В9 | 00 |
| B10 Capital investment by certified defense contractor - attach schedule | B10 | 00 |
| B11 Other subtractions from federal taxable income - attach schedule | B11 | 00 |
| B12 Total - add lines B1 through B11. Enter total here and on page 1, line 4 | B12 | 00 |

Schedule C - Apportionment Formula (Multistate Corporations Only)

See instructions, pages 13 and 14.

| C1 | Property Factor | NOTE: Qualify | /ing air carriers must use S | chedule ACA |
|----|--|----------------------|------------------------------|--------------|
| | Value of real and tangible personal property (by averaging the | Column A | Column B | Column C |
| | value of owned property at the beginning and end of the tax | Total Within Arizona | Total Everywhere | Ratio Within |
| | period; rented property at capitalized value) | Round to the | Round to the | Arizona |
| | a Owned property (at original cost): | Nearest Dollar | Nearest Dollar | A ÷ B |
| | Inventories | | | |
| | Depreciable assets - (do not include Construction in Progress) | | | |
| | Land | | | |
| | Other assets - (describe) | | | |
| | Less: Nonbusiness property (if included in above totals) | () | () | |
| | Total of section a | | | |
| | b Rented property (capitalize at 8 times net rental paid) | | | |
| | c Total owned and rented property (section a total plus section b). | | | • |
| C2 | Payroll Factor | | | |
| | Total wages, salaries, commissions and other compensation | | | |
| | paid to employees (per federal Form 1120 or payroll reports) | | | |
| C3 | Sales Factor | | | |
| | a Sales delivered or shipped to Arizona purchasers | | | |
| | b Other gross receipts | | | |
| | c Total sales and other gross receipts | | | |
| | d Weight AZ sales - (STANDARD uses X 2; ENHANCED uses X 8) | X 2 OR X 8 | | |
| | e Sales factor (for column A - multiply item c by item d; | | | |
| | for column B - enter the amount from item c) | | | • |
| C4 | Total ratio - add C1(c), C2, and C3(e), in column C | | | • • |
| C5 | Average apportionment ratio - divide line C4, column C, by the de | (| • • • • • | |
| | ENHANCED divides by ten (10)). Enter the result in column C, and | on page 1, line 9 | | |

| Ν | ame | (as | shown | on | page | 1 |) |
|---|-----|-----|-------|----|------|---|---|
|---|-----|-----|-------|----|------|---|---|

Schedule D - Nonapportionable Income and Expenses (Multistate Corporations Only)

| D1 | Nonbusiness dividends and interest income: | _ | | |
|----|---|----|---|----|
| | a Total nonbusiness dividends not deducted on page 2, Schedule B D1a 0 | 0 | | |
| | b Interest from nonbusiness sources | 0 | | |
| | c Total nonbusiness dividends and interest - add lines D1a and D1b | D1 | c | 00 |
| D2 | Net royalties from nonbusiness patents and copyrights - attach schedule | D2 | | 00 |
| D3 | Net income from rental of nonbusiness assets - attach schedule | D3 | | 00 |
| D4 | Net gain or (loss) from sale or exchange of nonbusiness assets utilized for production of nonbusiness | | | |
| | income - attach schedule | D4 | | 00 |
| D5 | Other income or (loss) - attach schedule | D5 | | 00 |
| D6 | Subtotal - add lines D1c through D5 | D6 | | 00 |
| D7 | Expenses attributable to income derived from a foreign corporation which is not itself subject to Arizona | | | |
| | income tax - attach schedule | D7 | 1 | 00 |
| D8 | Total - subtract line D7 from line D6. Enter total here and on page 1, line 7 | D8 | | 00 |

EIN

Schedule E - Other Income Allocated to Arizona (Multistate Corporations Only)

| | nonbusiness income - attach schedule | E1 | 00 | 2 |
|----|---|----|----|---|
| E2 | Net income or (loss) from rental of nonbusiness assets - attach schedule | E2 | 00 | C |
| E3 | Net royalties from nonbusiness assets - attach schedule | E3 | 00 | C |
| E4 | Net income or (loss) from intangible property specifically allocable to Arizona - attach schedule | E4 | 00 | C |
| E5 | Federal income tax refunds received in the taxable year - see instructions | E5 | 00 | C |
| E6 | Other income or (loss) directly allocable to Arizona - attach schedule | E6 | 00 | C |
| E7 | Total - add lines E1 through E6. Enter total here and on page 1, line 11 | E7 | 00 | C |

Schedule F - Schedule of Tax Payments

| Name of corporation | EIN | Date of payment | Type of payment (Estimated or Extension) | Amount of payment |
|---------------------|-----|-----------------|--|-------------------|
| | | | | |
| | | | | |
| | | | | |
| | | | | |
| | | | | |
| | | | | |
| | | | | |
| | | | | |

| Name | (as shown | on page 1) | | EIN | |
|------|--------------------------------|---|---------------------------------------|---------------------------------------|---|
| | | | | | |
| | | - Other Information ness began in Arizona or date income was first derived from A | rizona sources: | M,MID,DIY | , Y , Y , Y , |
| | | | | | |
| G2 | Address | at which tax records are located for audit purposes: | | | |
| G3 | confiden | ayer designates the individual listed below as the person to cor ial information to this individual. (See instructions, page 16.) | | | |
| G4 | | taxable years for which a federal examination has been finalize | ed: | | |
| | | RS § 43-327 requires the taxpayer, within ninety days after finate of Revenue or to file amended returns reporting the | | | - |
| G5 | List the t | exable years for which federal examinations are now in progres | ss, or final deterr | nination of past e | xaminations is still pending: |
| G6 | List the t | exable years for which federal waivers of the statute of limitatio | ns are in effect a | and dates on whic | h waivers expire: |
| G7 | Amount | of Arizona taxable income for prior taxable year (2011 Form 120 | 0, line 15) | | \$00 |
| G8 | Indicate | ax accounting method: 🗌 Cash 🔲 Accrual 🔲 Other (Spe | ecify method.) _ | | |
| | treated c | onbusiness items reported on Schedule D, lines D1 through D onsistently on all state tax returns filed under the Uniform Divis No | ion of Income fo | r Tax Purposes A | |
| | Has the t Yes If yes, at | taxpayer must disclose the nature and extent of the variance u axpayer changed the way income is apportioned or allocated to No ach explanation. | | | returns? |
| G11 | Enter the | year Form(s) 122 were filed to make the Arizona consolidated | election: | | |
| Cei | rtification | The following certification must be signed by one or more of Under penalties of perjury, I(we), the undersigned officer(s) a including the accompanying schedules and statements, and complete return, made in good faith, for the taxable year stat | uthorized to sign d to the best of | this return, decla my(our) knowled | re that I(we) have examined this return, Ige and belief, it is a true, correct and |
| Sig | | Officer's Signature | Date | Title | |
| He | e | Officer's Signature | Date | Title | |
| | d parer's e Only | Preparer's Signature | | Date | Preparer's PTIN |
| 036 | , only | Firm's Name (or Preparer's Name, if self-employed) | | | Firm's EIN or SSN |
| | | Firm's Address | | ZIP Code | () Firm's Telephone Number |

Mail to: Arizona Department of Revenue, PO Box 29079, Phoenix AZ 85038-9079 AZ Form 120 (2012)

2012 Arizona Corporation Income Tax Return

Obtain additional information or assistance by calling one of the numbers listed below:

| Phoenix From area codes 520 and 928, toll-free | (602) 255-3381 (800) 352-4090 |
|---|----------------------------------|
| Hearing impaired TDD user | |
| Phoenix | (602) 542-4021 |
| From area codes 520 and 928, toll-free | (800) 397-0256 |
| | |

Obtain tax rulings, tax procedures, tax forms and instructions, and other tax information by accessing the department's Internet home page at www.azdor.gov.

General Instructions

Which Corporations Must File a Return?

Every corporation subject to the Arizona Income Tax Act of 1978 must file an Arizona corporate income tax return. This includes an Internal Revenue Code (IRC) § 528 homeowners' association that files either federal Form 1120-H or Form 1120. However, certain homeowners' associations that are federally exempt are also exempt for Arizona income tax purposes, and may file Arizona Form 99. Examples are social welfare organizations exempt under IRC § 501(c)(4) and clubs organized for pleasure or recreation exempt under IRC § 501(c)(7).

Which Form To Use

Use Form 120 if the corporation: (1) has income from business activity that is taxable in more than one state (a "multistate corporation"); (2) is a partner in a multistate partnership and/or a partnership that conducts no business in Arizona; (3) is a member of a unitary group of corporations that files an Arizona return on a combined basis; or (4) is a member of an affiliated group of corporations that elects to file an Arizona consolidated return.

The only type of corporation that may use Form 120A is one that files its return on a separate company (separate entity) basis and has income from business activity that is taxable entirely within Arizona (a "wholly Arizona corporation").

Entity Classification Under the Federal "Check-the-Box Rules"

The federal tax classification of an entity under the federal "check-the-box rules" determines the entity's classification for Arizona tax purposes.

Limited Liability Companies

Only a limited liability company that makes a valid federal election to be taxed as a corporation must file Form 120. A single member limited liability company that is disregarded as an entity is treated as a branch or division of the owner, and is included in the tax return of its owner. Refer to Arizona Corporate Tax Ruling CTR 97-2 for further information.

Electing Small Business Corporations

Corporations taxed as S corporations under Subchapter S of the Internal Revenue Code must file Form 120S.

Taxable Year Covered by Return

Indicate the period covered by the taxable year on page 1 of the return, and whether the taxable year is a calendar year or a fiscal year.

COMBINED RETURNS: A unitary group of corporations filing a combined return must determine income using the same accounting period.

Filing Original Returns

Returns are due by the 15th day of the fourth month following the close of the taxable year. If the taxpayer has a valid federal or Arizona extension, file the return by the extended due date. If the taxpayer files under extension, the taxpayer must check the extension box (82F) on page 1 of the return. Send the return to the Arizona Department of Revenue, PO Box 29079, Phoenix AZ 85038-9079. One or more officers (president, treasurer, or any other principal officer) must sign the return. The department requests that taxpayers attach a copy of the completed federal corporate income tax return to the Arizona return. To save paper, the detail of Schedule M-3 can be omitted. Instead, substitute a statement that the schedules are available upon request. Please include the consolidated Schedule M-3. A similar statement may be substituted for Form 5471. ARS § 42-1112 prescribes the schedules required to be included.

The department normally determines the timeliness of a return by the postmark or other official mark of the U.S. Postal Service stamped on the envelope in which the return is mailed. Refer to Arizona General Tax Ruling GTR 93-1 for further information. The department will also accept proof of mailing from a private delivery service included in the Internal Revenue Service list of designated private delivery services. Contact the private delivery service for information regarding how to obtain written proof of mailing.

Rounding Dollar Amounts

Taxpayers must round amounts to the nearest whole dollar. If 50 cents or more, round up to the next dollar. If less than 50 cents, round down.

Arizona Filing Methods

There are three filing methods for corporate income tax returns filed to Arizona: (1) separate company (separate entity); (2) combined; and (3) consolidated.

1. Separate Company

A corporation files on a separate company basis if: (1) it is not part of a group of corporations comprising a unitary business; or (2) it is not a member of an affiliated group that elected to file a consolidated return.

2. Combined Return

A corporation files on a combined basis when it is part of a unitary group of corporations, unless the affiliated group elects to file a consolidated return pursuant to ARS § 43-947.

A unitary business comprises those parts and components whose functions are integrated and interdependent at the basic

operational level. The entities comprising the unitary business must be owned or controlled directly or indirectly by the same interests that collectively own more than 50 percent of the voting stock. Refer to Arizona Administrative Code rule AAC R15-2D-401 for additional requirements. Refer to Arizona Corporate Tax Ruling CTR 00-2 for additional information regarding whether a bond of direct or indirect ownership or control exists.

IRC § 351 reorganizations Activities conducted as part of a unitary business do not become a separate and unrelated business simply because those activities are subsequently conducted by a different affiliated corporate entity. An affiliated corporation resulting from an IRC § 351 reorganization is required to file a combined return as part of the unitary group if its activities are conducted as a part of the unitary business. See Arizona Corporate Tax Ruling CTR 01-1.

A unitary group of corporations required to file a combined return must complete Section I of Form 51 for the first taxable year the group files a combined return. Form 51 is the *Combined or Consolidated Return Affiliation Schedule*. In succeeding taxable years, complete Sections II (Additions) and III (Deletions) of Form 51 to report changes in the unitary group. Attach the completed Form(s) 51 immediately following page 4 of Form 120. Indicate that Form 51 is attached by checking the appropriate box for information question C on page 1 of Form 120.

Foreign corporation; water's edge limitation Do not allocate or apportion the income and expenses of a foreign corporation to Arizona if the foreign corporation is not itself subject to the Arizona corporate income tax. This provision does not apply if a foreign corporation is a member of an affiliated group that elects to file an Arizona consolidated tax return.

"Domestic corporation" means a corporation created or organized in the United States or under the laws of the United States, any of its states, or the District of Columbia.

"Foreign corporation" means:

- A corporation which is not a domestic corporation.
- A domestic corporation with less than 20 percent of its property, payroll, and sales in the United States. The percentage applies for the three year period immediately preceding the close of the taxable year, or for such part of that period as the corporation has been in existence. The sales factor is not double-weighted when making this determination.
- A domestic corporation that derived 80 percent or more of its federal gross income from sources in Puerto Rico or any other possession of the United States except the Virgin Islands. The corporation must also have derived 65 percent or more of its federal gross income from the active conduct of a trade or business in Puerto Rico or any other U.S. possession except the Virgin Islands. This determination is made for the three year period immediately preceding the close of the taxable year, or for such part of that period as the corporation has been in existence.

Arizona Corporate Tax Procedure CTP 02-1 illustrates sample calculations to determine whether a domestic corporation is considered a foreign (80/20) corporation for Arizona tax purposes.

3. Consolidated Returns

The common parent of an affiliated group of corporations that files a federal consolidated return may elect to file an Arizona consolidated return. The consolidated return includes all members of the affiliated group filing a federal consolidated return, regardless of whether each member is subject to Arizona income tax. The election made by the common parent is effective only if accompanied by written consents to the election signed by each of the members of the affiliated group. Form 122 is the written consent form. A current officer of each subsidiary in the affiliated group must sign the consent form. Attach the completed Form(s) 122 to the tax return for the first taxable year the affiliated group files a consolidated return. The common parent must make the election on or before the due date, including extensions, for filing the original return. The election is binding on the group for succeeding taxable years unless the department consents to a change of filing method. The election made by the Arizona affiliated group to file an Arizona consolidated return is binding on new members that become part of the federal affiliated group in subsequent tax periods. All members of an Arizona affiliated group are jointly and severally liable for the taxes, interest, and penalties of the Arizona affiliated group under Title 42 and Title 43 of the Arizona Revised Statutes. Arizona Corporate Tax Rulings CTR 94-10 through CTR 94-13 address consolidated tax returns.

An affiliated group that elects to file a consolidated return must complete Section I of Form 51 for the first taxable year the Arizona affiliated group files a consolidated return. Form 51 is the *Combined or Consolidated Return Affiliation Schedule*. In succeeding taxable years, complete Sections II (Additions) and III (Deletions) of Form 51 to report changes in the Arizona affiliated group. Attach the completed Form(s) 51 immediately following page 4 of Form 120. Indicate that Form 51 is attached by checking the appropriate box for information question C on page 1 of Form 120.

The Arizona gross income of an Arizona affiliated group is the consolidated federal taxable income of the affiliated group. A multistate Arizona affiliated group is a single taxpayer, and must allocate and apportion its income to Arizona using a single apportionment formula. A multistate Arizona affiliated group apportions its income by means of a single apportionment formula.

Arizona Apportionment Methods

There are three apportionment methods for multistate corporate income tax returns filed to Arizona: (1) air carrier apportionment; (2) standard sales factor; and (3) enhanced sales factor.

Air carriers are required to use revenue miles. All other taxpayers may select between the standard or the enhanced sales factor.

1. Air Carrier Apportionment

An air carrier is required to use revenue miles to calculate its apportionment ratio. Check the box for information question D on page 1, fill out Schedule ACA, and attach it to your return. Do not complete Schedule C.

2. Standard Sales Factor

All non-air carrier taxpayers are allowed to continue to use Arizona's standard apportionment formula, which doubleweights the sales factor. Check the box for information question D on page 1 and complete Schedule C using the number on the left-hand side of line C3(d), column A, to double-weight the sales factor. Divide the total ratio by four.

3. Enhanced Sales Factor

All non-air carrier taxpayers may use Arizona's enhanced sales factor formula, which weights the sales factor at eighty percent. Check the box for information question D on page 1 and complete Schedule C using the number on the right-hand side of line C3(d), column A, to weight the sales factor at eight. Divide the total ratio by ten.

Detailed instructions for the sales factor begin on page 13 of these instructions.

Treatment of Installment Obligations When Corporation Activities Cease

If a corporation elects to report income from the sale or other disposition of property on the installment method and some of that income remains unreported on the year the corporation ceases to be subject to Arizona corporation income tax, the corporation must report the unreported income in the last year in which the corporation is subject to the tax. This provision does not apply if a reorganization transfers the installment obligation to another taxpayer subject to Arizona tax as the transferee. The transferee may not use its capital losses to offset income from the installment obligation transferred from a corporation no longer subject to the tax.

Payment of Tax

The entire amount of tax is due by the original due date of the return. Payments can be made via check, electronic check, money order, or credit card. Visit www.aztaxes.gov to register and make payments via the internet.

Estimated Tax Payments

Corporations that expect an Arizona income tax liability for the taxable year of \$1,000 or more must make Arizona estimated tax payments. Use Form 120ES, *Corporation Estimated Tax Payment*, when making a payment by check or money order. A corporation that fails to make the required estimated tax payments is subject to a penalty on any estimated tax payment which is late or underpaid. For exceptions, see the instructions for Form 220, *Underpayment* of Estimated Tax by Corporations.

The Arizona required annual payment of corporate estimated tax is the smaller of:

- Ninety percent of the taxpayer's Arizona tax liability (reduced by refundable tax credits and the claim of right adjustment, if applicable) for the current taxable year; or
- One hundred percent of the taxpayer's Arizona tax liability (reduced by refundable tax credits and claim of

right adjustment, if applicable) for the prior taxable year, if the taxpayer's prior year return was for a period of twelve months, and showed at least some amount of tax liability.

Use 2013 Form 120W, *Estimated Tax Worksheet for Corporations*, to compute the required installments.

ESTIMATED TAX PAYMENTS BY ELECTRONIC FUNDS TRANSFER

Taxpayers whose Arizona corporate income tax liability for the preceding taxable year was \$20,000 or more must make Arizona corporate estimated tax payments via electronic funds transfer ("EFT"). Taxpayers whose preceding taxable year's Arizona corporate income tax liability was less than \$20,000 may elect voluntary participation in the EFT program. If the taxpayer makes its estimated tax payments by EFT, the taxpayer should not submit Form 120ES to the department. Taxpayers required to make estimated tax payments via EFT must complete the department's electronic funds transfer authorization agreement at least 30 days prior to initiation of the first applicable transaction.

Refer to ARS § 42-1129 and the related Arizona Administrative Code rules (AAC R15-10-301 through R15-10-307) for detailed information.

NOTE: Taxpayers required to make corporate estimated payments via EFT that fail to do so are subject to a penalty of 5% of the amount of the payment not made by EFT. See ARS § 42-1125(O).

ESTIMATED TAX PAYMENTS VIA THE INTERNET

Taxpayers must be licensed by the Department of Revenue before they can register to pay taxes online. Go to www.aztaxes.gov to register and make estimated tax payments over the internet. If a taxpayer makes its estimated tax payments via the internet, the taxpayer should not submit Form 120ES to the department.

Electronic payment from checking or savings account

Estimated tax payments can be made electronically from a checking or savings account. Go to www.aztaxes.gov and choose the e-check option. There is no fee to use this method. This payment method will debit the amount from the specified checking or savings account on the date specified. If an electronic payment is made from a checking or savings account, a confirmation number will be generated. Please keep this confirmation number as proof of payment.

Credit card payment

Estimated tax payments can be made via American Express, Discover, MasterCard or VISA credit cards. Go to www.aztaxes.gov and choose the credit card option. This will take you to the website of the credit card payment service provider. The service provider will charge a convenience fee based on the amount of the tax payment. The service provider will disclose the amount of the convenience fee during the transaction and the option to continue or cancel the transaction will be presented. If you accept the convenience fee and complete the credit card transaction, a confirmation number will be generated. Please keep this confirmation number as proof of payment.

Extension of Time to File a Return

File a completed Form 120EXT by the original due date of the return in order to make a request for an extension of time to file an Arizona corporate income tax return, or use a valid federal extension. If the taxpayer files under extension, do not attach a copy of the extension to the return, but be sure to check the extension box (82F) on page 1 of the return. Form 120EXT must be used to transmit extension payments via check or money order, whether the taxpayer uses a valid federal extension or requests an Arizona extension. Taxpayers that make extension payments over the internet need not file Form 120EXT, unless an Arizona extension is being requested. Although six months is the maximum extension of time to file that the department itself may grant, the department accepts a valid federal extension for the same period of time covered by the federal extension.

The taxpayer must pay 90 percent of the tax liability (including the \$50 minimum tax) by the original due date of the return. The department imposes the extension underpayment penalty on any late or underpaid extension payments.

Either the Arizona or federal extension provide an extension of time to file, but do not provide an extension of time to pay.

Penalties and Interest

A. Late Filing Penalty. A return filed after the original due date is subject to the late filing penalty unless the taxpayer has a valid federal or Arizona extension. A return filed after its extended due date is also subject to the late filing penalty. The late filing penalty is $4\frac{1}{2}$ percent (.045) of the amount of tax required to be shown on the return. "Amount of tax imposed less the amount of any part of the tax paid on or before the beginning of the month and the amount of any credit against the tax which may be claimed on the return. The penalty period is each month or fraction of a month between the due date of the return and the date the taxpayer filed the return. The maximum penalty is 25 percent of the tax found to be remaining due.

B. Extension Underpayment Penalty. The taxpayer must pay 90 percent of the tax liability disclosed by the taxpayer's return on or before the original due date of the return. The department imposes the extension underpayment penalty on any late or underpaid extension payments. The extension underpayment penalty is one-half of one percent (.005) of the tax not paid. The penalty period is each 30 day period or fraction thereof between the original due date of the return and the date the taxpayer paid the tax. The maximum penalty is 25 percent of the unpaid tax. Taxpayers subject to the extension underpayment penalty are not subject to the late payment penalty prescribed under ARS § 42-1125(D).

C. Late Payment Penalty. The department imposes the late payment penalty on any amount shown as tax on a return that is not paid by the date prescribed for its payment. "Amount of tax shown on the return" is the amount of tax imposed shown on the return less the amount of any part of the tax paid on or before the beginning of the month and the amount of any credit against the tax which may be claimed on the return. The late payment penalty is one-half of one percent (.005) of the unpaid tax for each month or fraction of a month that the tax remains unpaid, not to exceed 10 percent of the unpaid tax.

NOTE: *If more than one of the penalties described in A, B, or C apply, the maximum combined penalty is 25 percent.*

Refer to Arizona Corporate Income Tax Ruling CTR 09-1 regarding the application of penalties to returns filed under extension.

D. Interest. The department assesses interest on any portion of the tax, whether determined by the department or the taxpayer, not paid by the date prescribed for its payment. The department compounds interest annually and applies it in the same manner and at the same time as prescribed by IRC § 6621, except that the Arizona rate of interest for both underpayments and overpayments *for all taxpayers* is the federal underpayment rate under IRC § 6621(a)(2). On January 1 of each year, any interest outstanding as of that date is added to the principal amount of the tax. It is then a part of the principal amount of the tax and accrues interest until paid.

E. Underpayment of Estimated Tax Penalty. The department imposes the ARS § 43-582 underpayment of estimated tax penalty on any late payment or underpayment of a required installment of estimated tax. Refer to Form 220 for further details.

Furnishing Data

The department requests that taxpayers attach a copy of the completed federal return and all its schedules and attachments to the Arizona return. To save paper, the detail of Schedule M-3 can be omitted. Instead, substitute a statement that the schedules are available upon request. Please include the consolidated Schedule M-3. A similar statement may be substituted for Form 5471. ARS § 42-1112 prescribes the schedules required to be included.

Do not send in a blank Arizona return with a copy of the federal return. Taxpayers must furnish complete data. Answer all questions on the return. Complete all applicable schedules and attach all appropriate supplementary schedules.

Filing Amended Returns

Any taxpayer who files an amended return with the Internal Revenue Service must file an Arizona amended return on Form 120X within 90 days of final determination of the federal amended return by the IRS.

The taxpayer must report changes or corrections of the taxpayer's taxable income by the Internal Revenue Service or as the result of renegotiation of a contract or subcontract with the United States to the department. The taxpayer must, within 90 days after the final determination of the change or correction, either:

- File a copy of the final determination with the department, concede the accuracy of the determination or state any errors, and request the department to recompute the tax owed to Arizona; or
- File an amended return as required by the department.

The taxpayer must provide sufficient information for the department to recompute the taxpayer's Arizona taxable income based on the Revenue Agent Report changes. The department may require the taxpayer to file an amended return if the department does not have this information.

Do not file an amended return until the original return has been processed.

Records

Every corporation should maintain books and records substantiating information reported on the return and keep these

documents for inspection. See Arizona General Tax Ruling GTR 96-1 for more information about record retention requirements.

Use of Federal Figures

CALCULATION OF ARIZONA TAXABLE INCOME: each corporation must compute its federal taxable income and make the adjustments required by Arizona law. (Refer to Article 3, Chapter 11, Title 43, of the Arizona Revised Statutes.)

IRC § 7519 Required Payments

Taxpayers cannot deduct the federal required payments on their Arizona tax returns as an ordinary and necessary business expense or otherwise.

Specific Instructions

Type or print the required information in the name, address, and information boxes on the top of page 1. Consolidated return filers, enter the common parent corporation's name, address, and employer identification number. The name for a consolidated return should include the phrase "and affiliates." If this is a combined return, enter the name, address, and employer identification number of the corporation under which the group is filing. The name for a combined return should include the phrase "and unitary affiliates."

Indicate the period covered by the taxable year on page 1 of the return and whether the taxable year is a calendar year or a fiscal year. Enter the Arizona transaction privilege tax number for the corporation listed on the top of page 1. If the corporation does not have an Arizona transaction privilege tax number, leave the box blank.

All returns, statements, and other documents filed with the department require the corporation's employer identification number (taxpayer identification number or TIN). Taxpayers and their paid preparers that fail to include their TIN may be subject to a penalty. Paid tax return preparers must include their TIN where requested. The TIN for a paid tax return preparer is the individual's social security number or the employer identification number of their business.

Arizona Taxable Income Computation

Line 1 - Taxable Income per Federal Return

Enter taxable income as reported on the federal income tax return filed with the Internal Revenue Service.

Line 2 - Additions to Taxable Income

Enter total adjustments from page 2, Schedule A, line A11. See instructions for Schedule A.

Line 4 - Subtractions From Taxable Income

Enter total adjustments from page 2, Schedule B, line B12. See instructions for Schedule B.

Line 5 - Adjusted Income

Subtract line 4 from line 3 and enter the difference. Wholly Arizona corporations, skip lines 6 through 12.

Lines 6 through 12 - Apportionment Computation

These lines apply to multistate corporations only. Complete lines 6 through 12 as instructed on the form. Wholly Arizona corporations should skip these lines and go directly to line 13.

A multistate taxpayer must allocate and apportion its net income according to the Uniform Division of Income for Tax Purposes Act (UDITPA), ARS §§ 43-1131 through 43-1150. Refer to the instructions for Schedules ACA, C, D, and E for more detailed information. Compute the apportionment ratio itself on Schedule C or ACA, and enter the average apportionment ratio on line 9. Carry out the decimal on line 9 to six places.

Line 14 - Arizona Basis Net Operating Loss Carryover

If the corporation incurred losses in prior taxable years, the corporation can apply these losses against current Arizona income. A net operating loss carryforward applies to the next five succeeding taxable years for net operating losses arising in taxable periods through December 31, 2011, subject to certain adjustments and rules. The amount entered on line 14 cannot exceed the amount on line 13. Attach a separate computation schedule.

NOTE: For net operating losses that arise in taxable years beginning from and after December 31, 2011, the carryforward period is twenty succeeding taxable years. Be sure to maintain records long enough to substantiate the subtraction in the tax year taken.

Information about the Arizona net operating loss carryforward calculation can be found in ARS § 43-1123, Arizona Administrative Code rule AAC R15-2D-302, and Arizona Corporate Tax Rulings CTR 91-2, CTR 94-11 and CTR 99-3.

Arizona Tax Liability Computation

Line 16 - Arizona Tax

Multiply the Arizona taxable income (page 1, line 15) by 6.968 percent. If the result is less than \$50, enter the minimum tax of \$50. Every corporation required to file a return shall pay a \$50 minimum tax in accordance with A.R.S. § 43-1111.

A taxpayer filing a combined or consolidated return is considered a single taxpayer, subject to one minimum tax.

Line 17 - Tax From Recapture of Tax Credits

Enter the amount of tax due from recapture of the environmental technology facility, healthy forest enterprises and renewable energy industry tax credits from Form 300, Part II, line 28.

Line 18 - Subtotal

Add lines 16 and 17. This is the amount of tax to which the total amount of tax credits claimed by the taxpayer may be applied.

Line 19 - Nonrefundable Tax Credits

Enter the allowable nonrefundable tax credit amount from Form 300, Part II, line 52. This amount cannot be larger than the amount on Form 120, line 18.

- Enterprise Zone Credit. Taxpayers located in a former enterprise zone prior to June 30, 2011, may qualify to claim a second or third year credit for qualified employment positions. Complete Form 304 to claim this tax credit.
- Environmental Technology Facility Credit. This tax credit is for costs incurred in constructing a qualified environmental technology manufacturing, producing, or processing facility as described in ARS § 41-1514.02. Complete Form 305 to claim this tax credit.

- Military Reuse Zone Credit. This tax credit is for net increases in employment of full-time employees working in a military reuse zone established under Arizona law. Complete Form 306 to claim this tax credit.
- **Credit for Increased Research Activities.** This tax credit is for taxpayers who incur qualified research expenses for research conducted in Arizona. The credit applies to taxable years beginning from and after December 31, 2000. A portion of the excess credit claimed for taxable years beginning from and after December 31, 2009, may be refundable with approval from the Arizona Commerce Authority. Be sure to include only the nonrefundable portion on line 19. Complete Form 308 to claim this tax credit.
- **Pollution Control Credit.** This tax credit is for expenses incurred during the taxable year to purchase real or personal property used in the taxpayer's trade or business in Arizona to control or prevent pollution. Complete Form 315 to claim this tax credit.
- Credit for Taxes Paid for Coal Consumed in Generating Electrical Power. This tax credit is for a percentage of the amount paid by the seller or purchaser as transaction privilege tax or use tax for coal sold to the taxpayer that is consumed in the generation of electrical power in Arizona. "Amount paid by the seller or purchaser as transaction privilege tax or use tax" means that the taxpayer paid the Arizona use tax to the department, the seller passed the Arizona transaction privilege tax through to the taxpayer as an added charge, or the seller collected the Arizona use tax from the taxpayer. Complete Form 318 to claim this tax credit.
- Credit for Solar Hot Water Heater Plumbing Stub Outs and Electric Vehicle Recharge Outlets. This tax credit is for the installation of solar hot water heater plumbing stub outs and electric vehicle recharge outlets in houses or dwelling units constructed by the taxpayer. The houses or dwelling units must be located in Arizona. Complete Form 319 to claim this tax credit.
- **Credit for Employment of TANF Recipients.** This tax credit is for net increases in qualified employment for recipients of temporary assistance for needy families (TANF) who are residents of Arizona. Complete Form 320 to claim this tax credit.
- Agricultural Pollution Control Equipment Credit. This tax credit is for expenses incurred during the taxable year to purchase tangible personal property that is primarily used in the taxpayer's business in Arizona to control or prevent agricultural pollution. Complete Form 325 to claim this tax credit.
- **Credit for Donation of School Site.** This tax credit is for the donation of real property and improvements to an Arizona school district or Arizona charter school for use as a school or as a site for the construction of a school. Complete Form 331 to claim this tax credit.
- **Credits for Healthy Forest Enterprises.** These tax credits are for net increases in qualified employment positions in a healthy forest enterprise and net training and certifying costs. Use Form 332 to claim these tax credits.

- Credit for Employing National Guard Members. This tax credit is for an employer who has an employee that is a member of the Arizona National Guard and the employee was placed on active duty. Use Form 333 to claim this tax credit.
- Motion Picture Credits. Motion picture production companies that produce motion pictures, commercials, music videos, or television series completely or partially in Arizona may claim a transferable income tax credit for production costs. To qualify, productions must have been preapproved by the Arizona Commerce Authority by December 31, 2010. Use Form 334 to claim this tax credit.
- Credit for Corporate Contributions to School Tuition Organizations. This tax credit is for corporations who make contributions to school tuition organizations that provide scholarships and tuition grants to children attending qualified nongovernmental schools. Use Form 335 to claim this tax credit.
- Credit for Solar Energy Devices Commercial and Industrial Applications. This tax credit is available to taxpayers that install solar energy devices for commercial, industrial, or any other nonresidential purpose in the taxpayer's trade or business located in Arizona. The taxpayer or an exempt organization may transfer the credit to a third party that either financed, installed, or manufactured the qualifying solar energy device. Use Form 336 to figure this tax credit.
- Credit for Water Conservation System Plumbing Stub Outs. The credit for water conservation system plumbing stub outs has expired. This credit may not be claimed for taxable years ending after December 31, 2011. However, any credit carryover established in calendar year 2011 and prior will be allowed for not more than five consecutive taxable years. Use Form 337 to figure any allowable credit carryover.
- Credit for Corporate Contributions to School Tuition Organizations for Displaced Students or Students With Disabilities. This tax credit is for corporations who make contributions to school tuition organizations that provide scholarships and tuition grants to qualifying children attending qualified nongovernmental schools. Use Form 341 to claim this tax credit.
- **Renewable Energy Production Tax Credit.** This tax credit is for taxpayers that produce electricity using qualified energy resources. Approval by the Department of Revenue is required prior to claiming this tax credit. Use Form 343 to claim this tax credit.
- Solar Liquid Fuel Credit. This tax credit is for taxpayers that increase research activities related to solar liquid fuel. Additional credits will become available in 2016 for production and delivery system costs. Use Form 344 to claim this tax credit.
- **Credit for New Employment.** This tax credit is for taxpayers that have net increases in employment. The credit limit is administered by the Arizona Commerce Authority. Use Form 345 to claim this tax credit.

- Additional Credit for Increased Research Activities for Basic Research Payments. This tax credit is for taxpayers that make qualified basic research payments for research conducted in Arizona. Approval by the Department of Revenue is required prior to claiming this tax credit. Use Form 346 to claim this tax credit.
- Credit for Qualified Health Insurance Plans. This tax credit is for employers that provide qualified health insurance plans or contribute to health savings accounts for its employees who are Arizona residents. Use Form 347 to claim this tax credit.

Complete the appropriate credit form for each tax credit. Attach the completed credit form to the tax return with Form 300.

Line 20 - Credit Type

Indicate which nonrefundable tax credits were claimed on line 19 by writing the applicable form number(s) in the space provided.

| Nonrefundable Income Tax Credit | Form |
|---|------|
| Enterprise Zone Credit | 304 |
| Environmental Technology Facility Credit | 305 |
| Military Reuse Zone Credit | 306 |
| Credit for Increased Research Activities | 308 |
| Pollution Control Credit | 315 |
| Credit for Taxes Paid for Coal Consumed in Generating Electrical Power | 318 |
| Credit for Solar Hot Water Heater Plumbing Stub Outs and Electric Vehicle Recharge Outlets | 319 |
| Credit for Employment of TANF Recipients | 320 |
| Agricultural Pollution Control Equipment Credit | 325 |
| Credit for Donation of School Site | 331 |
| Credits for Healthy Forest Enterprises | 332 |
| Credit for Employing National Guard Members | 333 |
| Motion Picture Credits | 334 |
| Credit for Corporate Contributions to School Tuition Organizations | 335 |
| Credit for Solar Energy Devices - Commercial and Industrial Applications | 336 |
| Credit for Water Conservation System Plumbing Stub Outs | 337 |
| Credit for Corporate Contributions to School Tuition Organizations for Displaced Students or Students With Disabilities | 341 |
| Renewable Energy Production Tax Credit | 343 |
| Solar Liquid Fuel Credit | 344 |
| Credit for New Employment | 345 |
| Additional Credit for Increased Research Activities for Basic Research Payments | 346 |
| Credit for Qualified Health Insurance Plans | 347 |

Line 21 - Tax Liability

Subtract line 19 from line 18. Line 21 cannot be a negative amount.

Line 22 - Clean Elections Fund Tax Credit

A taxpayer may claim a tax credit on the 2012 tax return for:

- A donation made directly to the Clean Elections Fund during the taxable year 2012, but before August 2, 2012; and/or
- A donation made to the Clean Elections Fund on the taxpayer's 2011 tax return that was filed before August 2, 2012.

The 2012 tax credit is equal to the amount of the donation(s) made before August 2, 2012, but cannot exceed twenty percent of the tax liability on line 21 or six hundred seventy

dollars, whichever is higher. The unused portion of the tax credit may not be carried forward.

| | Coloulation of 2042 Clean Elections Fund Tax Credit | | | | | | |
|----|--|------|---------|----|--|--|--|
| | Calculation of 2012 Clean Elections Fu | ind | ax Cred | It | | | |
| 1. | Enter the amount donated directly to the fund during the taxable year 2012, but before August 2, 2012, PLUS the amount donated to the fund with the 2011 Form 120 filed before August 2, 2012. | \$\$ | | 00 | | | |
| 2. | Enter tax from 2012 Form 120, line 21. | \$ | | 00 | | | |
| 3. | Multiply amount on line 2 by 20 percent (.20). | \$ | | 00 | | | |
| 4. | | \$ | 670 | 00 | | | |
| 5. | Enter the larger of line 3 or line 4. | \$ | | 00 | | | |
| 6. | Enter the smaller of line 1, line 2, or line 5 here and on 2012 Form 120, line 22. | \$ | | 00 | | | |

Tax Payments

Line 24 - Refundable Tax Credits

Check the box(es) marked 308 and/or 342 to indicate which of these tax credits the taxpayer is claiming. Enter the amount of the credit claimed on line 24.

Credit for Increased Research Activities. A portion of this tax credit is refundable for qualified taxpayers. The refund is limited to 75% of the excess credit, which is the current year's credit less the current year's tax liability, not to exceed the amount approved by the Arizona Commerce Authority. Attach your "Certificate of Qualification" from the Arizona Commerce Authority, Form 300 and Form 308 to your return. Enter the amount from Form 308, Part VI, line 46.

Credit for Renewable Energy Industry. This tax credit is for expanding or locating qualified renewable energy operations in Arizona and is refundable in five equal installments. Preapproval and postapproval are required through the Arizona Commerce Authority. Attach your "Certificate of Qualification" from the Arizona Commerce Authority and Form 342 to your tax return to claim this credit. Enter the amount from Form 342, Part VI, line 18.

If you are claiming both tax credits, check both boxes and add the amounts from the credit forms together and enter the total on line 24.

Lines 25 and 26 - Extension and Estimated Payments

Complete Schedule F, Schedule of Tax Payments. Enter totals on page 1, lines 25 and 26. See instructions for Schedule F.

Line 27 - Total Payments

Add lines 24, 25 and 26. Enter the total.

NOTE FOR CLAIM OF RIGHT RESTORATION: *If the tax for the taxable year 2012 was computed under the provisions for a claim of right restoration, line 27 also includes the credit for the tax reduction for prior taxable year(s). Refer to Arizona Corporate Tax Procedure CTP 95-3 for further information. Write "ARS § 43-1130.01" and the total amount of the tax reduction for prior taxable year(s) in the space to the left of the total payment amount entered on line 27. The amount entered on line 27 is the total of lines 24, 25 and 26 and the tax reduction for prior taxable year(s). Attach a schedule computing the tax reduction for the prior taxable year(s).*

Computation of Total Due or Overpayment

Line 28 - Balance of Tax Due

If the amount on line 23 is **larger** than the amount on line 27, there is a balance of tax due. Subtract line 27 from line 23 and enter the difference.

Line 29 - Overpayment of Tax

If the amount on line 27 is **larger** than the amount on line 23, there is an overpayment of tax. Subtract line 23 from line 27 and enter the difference.

Line 30 - Penalty and Interest

Calculate any penalty and interest due as a result of late filing, late payment of tax, or extension underpayment of tax. Calculate interest on the amount shown on line 28 at the prevailing rate. The interest period is from the original due date of the return to the payment date. See the "Penalties and Interest" section on page 4 of these instructions. Do not include or enter the amount from Form 220.

Line 31 - Estimated Tax Underpayment Penalty

The taxpayer must complete Form 220, Underpayment of Estimated Tax by Corporations, if it made its estimated tax payments based on either the annualized income installment or adjusted seasonal installment methods, or if it is a large corporation that computed its first required installment based on the taxpayer's tax liability for the prior taxable year. This is required even if no penalty is due.

Enter the total penalty from Form 220, Part C, line 37. Attach the completed Form 220 to the return **and** check box 31**A**.

The taxpayer does not have to complete Form 220 if the taxpayer made its estimated tax payments in four equal installments based on an amount equal to either 90 percent of the current taxable year's tax liability or 100 percent of the prior year's tax liability. "Tax liability" here means the liability reduced by any refundable tax credits and the claim of right adjustment, if applicable.

The department will compute the estimated tax underpayment penalty based on either of these methods and notify the taxpayer of any amount due. If the taxpayer elects to have the department compute the penalty, do not check box 31**A** or enter an amount on line 31.

Line 32 - Total Due

If the taxpayer had a balance of tax due on line 28, add lines 28, 30, and 31, and enter the total on line 32. This is the total amount due. Payments can be made via check, electronic check, money order, or credit card.

Check or Money Order

Make checks payable to Arizona Department of Revenue. Write the taxpayer's EIN on the front of the check or money order. Include the check or money order with the return.

Internet Payments

Corporate taxpayers must be licensed by the Department of Revenue before they can register to pay taxes online. Go to www.aztaxes.gov to register and make payments over the internet.

Electronic payment from checking or savings account

Payments can be made electronically from a checking or savings account. Go to www.aztaxes.gov and choose the e-check option. There is no fee to use this method. This payment method will debit the amount from the specified checking or savings account on the date specified. If an electronic payment is made from a checking or savings account, a confirmation number will be generated. Please keep this confirmation number as proof of payment.

Credit card payment

Payments can be made via American Express, Discover, MasterCard or VISA credit cards. Go to www.aztaxes.gov and choose the credit card option. This will take you to the website of the credit card payment service provider. The service provider will charge a convenience fee based on the amount of the tax payment. The service provider will disclose the amount of the convenience fee during the transaction and the option to continue or cancel the transaction will be presented. If you accept the convenience fee and complete the credit card transaction, a confirmation number will be generated. Please keep this confirmation number as proof of payment.

Line 33 - Overpayment

If the taxpayer had an overpayment of tax on line 29, subtract the total of lines 30 and 31 from line 29. Enter a positive difference on line 33. This is the total overpayment. If the difference is negative, enter the difference as a positive number on line 32.

Line 34 - Overpayment Applied to Estimated Tax

The taxpayer may apply part or all of an overpayment reported on line 33 as a 2013 estimated tax payment. Enter the applicable amount on line 34.

Line 35 - Refund

Subtract line 34 from line 33 and enter the result. This is the net refund amount.

Schedule A - Additions to Taxable Income

On lines A1 through A10 of Schedule A, enter all income taxable under Arizona law that is exempt for federal tax purposes. Also, enter all deductions allowed under federal law that are not allowed under Arizona law.

Line A1 - Total Federal Depreciation

Enter the total amount of depreciation deducted on the federal return. Do not include depreciation included on line A8.

Line A2 - IRC § 179 Expense in Excess of Allowable Amount

Enter the amount of IRC § 179 expense deducted on the federal return that exceeds \$25,000.

Line A3 - Taxes Based on Income

Enter the amount of taxes based on income paid to states (including Arizona), to foreign governments, or to their political subdivisions included in federal taxable income.

Line A4 - Interest on Obligations

Enter the amount of federally tax exempt interest income on obligations of any state or foreign government, or their political subdivisions (except Arizona). All taxpayers except ARS § 6-101 financial institutions must reduce the amount of interest income by certain expenses. Reduce the amount of interest income by the amount of any interest on indebtedness and other related expenses incurred or continued to purchase or carry those obligations that was not otherwise deducted or subtracted in the computation of Arizona gross income.

Line A5 - Federal Special Deductions

Enter the special deductions claimed on the federal tax return for dividends received pursuant to IRC §§ 243, 244, and 245.

Line A6 - Federal Net Operating Loss

Enter the federal net operating loss deduction claimed on the federal tax return.

Line A7 - Domestic International Sales Corporations

Enter the total amount of commissions, rentals, and other amounts paid or accrued to a Domestic International Sales Corporation (DISC) controlled by the payor corporation. Make this adjustment if the DISC does not have to report its taxable income to Arizona because its income is not derived from or attributable to sources within Arizona. "Control" means direct or indirect ownership or control of 50 percent or more of the voting stock of the DISC by the payor corporation.

No addition is required if:

- The payor corporation files an Arizona combined return with the DISC; or
- The DISC transactions comply with the IRC § 994 intercompany pricing provisions.

Line A8 - Capital Investment by Certified Defense Contractor

• Federal Depreciation or Deduction for Cost of Capital Investment

If the taxpayer was a certified defense contractor that previously elected to amortize capital investments in accordance with ARS § 43-1024, enter the amount of IRC § 167 depreciation or IRC § 179 expense deducted in calculating federal taxable income that was not already included on line A1. This adjustment must continue until the property is completely depreciated, otherwise disposed of, or the taxpayer opts out of the election. This adjustment should not be made for property placed in service after the certification expired.

• Gain on Sale of Capital Investment

Enter the amount of gain from the sale or other disposition of a capital investment which a certified defense contractor elected to amortize pursuant to ARS § 43-1024.

Line A9 - Additions Related to Arizona Tax Credits

Enter the following additions to federal taxable income that are related to Arizona tax credits. Attach a schedule detailing these additions.

A. Environmental Technology Facility Credit

• Excess Federal Depreciation or Amortization

Enter the excess of depreciation or amortization computed on the federal basis of the facility over depreciation or amortization computed on the Arizona adjusted basis of the facility. Make this adjustment for the facility for which the taxpayer claimed a tax credit under ARS \S 43-1169.

• Excess in Federal Adjusted Basis

Enter the amount by which the federal adjusted basis of the facility exceeds the Arizona adjusted basis of the facility. Make this adjustment if the facility or any component of the facility for which the taxpayer claimed a tax credit under ARS § 43-1169 was sold or otherwise disposed of during the taxable year.

B. Pollution Control Credit

• Excess Federal Depreciation or Amortization

Enter the excess of depreciation or amortization computed on the federal basis of the property over depreciation or amortization computed on the Arizona adjusted basis of the property. Make this adjustment for the property for which the taxpayer claimed a tax credit under ARS § 43-1170.

• Excess in Federal Adjusted Basis

Enter the amount by which the federal adjusted basis of the property exceeds the Arizona adjusted basis of the property. Make this adjustment if the property for which the taxpayer claimed a tax credit under ARS § 43-1170 was sold or otherwise disposed of during the taxable year.

C. Credit for Taxes Paid for Coal Consumed in Generating Electrical Power

Enter the amount of expenses deducted pursuant to the Internal Revenue Code for which the taxpayer claimed the credit for taxes paid for coal consumed in generating electrical power, in Arizona, under ARS § 43-1178. The addition is required for the amount of Arizona transaction privilege taxes and Arizona use taxes included in the computation of federal taxable income for which the Arizona credit is claimed.

D. Credit for Solar Hot Water Heater Plumbing Stub Outs and Electric Vehicle Recharge Outlets

Enter the amount of expenses deducted in computing federal taxable income for the installation of solar hot water heater plumbing stub outs and electric vehicle recharge outlets for which the taxpayer claimed a tax credit under ARS § 43-1176.

E. Credit for Employment of TANF Recipients

Enter the amount of wage expenses deducted pursuant to the Internal Revenue Code for which the taxpayer claimed a tax credit for employment of TANF recipients under ARS § 43-1175.

F. Agricultural Pollution Control Equipment Credit

• Excess Federal Depreciation or Amortization

Enter the excess of depreciation or amortization computed on the federal basis of the property over depreciation or amortization computed on the Arizona adjusted basis of the property. Make this adjustment for the property for which the taxpayer claimed a tax credit under ARS § 43-1170.01.

• Excess in Federal Adjusted Basis

Enter the amount by which the federal adjusted basis of the property exceeds the Arizona adjusted basis of the property. Make this adjustment if the property for which the taxpayer claimed a tax credit under ARS § 43-1170.01 was sold or otherwise disposed of during the taxable year.

G. Credit for Donation of School Site

Enter the amount deducted pursuant to the Internal Revenue Code representing a donation of a school site for which the taxpayer claimed a tax credit under ARS § 43-1181.

H. Motion Picture Credits

This credit is in lieu of any allowance for deduction of expenses related to the production or related to a transferred credit. Enter the amount of any such expenses that were deducted in computing federal taxable income for which a tax credit was claimed or transferred under ARS § 43-1163.

I. Credit for Corporate Contributions to School Tuition Organizations

Enter the amount deducted in computing federal taxable income as contributions for which a tax credit is claimed under ARS \S 43-1183.

J. Credit for Corporate Contributions to School Tuition Organizations for Displaced Students or Students With Disabilities

Enter the amount deducted in computing federal taxable income as contributions for which a tax credit is claimed under ARS § 43-1184.

K. Credit for Qualified Health Insurance Plans

Enter the amount deducted in computing federal taxable income for health insurance premiums or contributions to a health savings account for which a tax credit is claimed under ARS § 43-1185.

Line A10 - Other Additions to Federal Taxable Income

Enter on line A10 the following "other additions" to federal taxable income. Attach a schedule detailing these additions.

A. Excess of Partner's Share of Partnership Taxable Income or Loss

Enter the excess of a partner's share of partnership taxable income included under ARS §§ 43-1401 through 43-1413 over the partner's share of income reported under IRC § 702(a)(8). Enter the excess of a partner's share of partnership losses determined according to IRC § 702(a)(8) over the losses allowable under ARS §§ 43-1401 through 43-1413.

Wholly Arizona corporation - If the amount on Form 165, Schedule K-1(NR), Part II, line 17, column (c), is positive, enter that amount here.

Multistate corporation - If the amount on Form 165, Schedule K-1(NR), Part II, line 17, column (c), from a *wholly Arizona partnership* is positive, enter that amount here. For a *multistate partnership*, add the amount on Form 165, Schedule K-1(NR), Part II, line 17, column (a), to the amount of any nonapportionable income or (loss) included in the schedule [for Part II, line 17, column (a)]. If the total is positive, enter that amount here.

B. Federal Exploration Expenses

Enter the amount of IRC § 617 exploration expenses in excess of \$75,000 and the amount of such expenses deferred not in excess of \$75,000.

C. Contributions

Enter the amount of IRC § 170 contributions to an educational institution which denies admission, enrollment, or board and room accommodations on the basis of race, color, or ethnic background. Do not include contributions to institutions primarily established for the education of American Indians.

D. Federal Amortization or Depreciation for Facilities and Equipment Amortized Under Arizona Law

Enter the amount of amortization or depreciation deducted pursuant to the Internal Revenue Code for the following:

- **Pollution Control Devices** If the taxpayer made an election to amortize pursuant to ARS § 43-1129.
- **Child Care Facilities** If the taxpayer made an election to amortize pursuant to ARS § 43-1130.
- E. Expenses and Interest Relating to Income Not Taxed by Arizona

Enter expenses and interest relating to income not taxed by Arizona. Refer to ARS § 43-961(5) or ARS § 43-1121(4).

F. Arizona Income Tax Refunds

If Arizona income tax refunds are not included in Arizona gross income and a tax benefit was derived by the deduction of the taxes in a prior taxable year, enter the amount of refunds received.

G. Tax Exempt Insurance Company Loss

Enter the loss of an insurance company exempt under ARS § 43-1201 to the extent included in computing Arizona gross income on a consolidated return pursuant to ARS § 43-947.

H. Amounts Repaid in Current Taxable Year

Enter the amount of the deduction claimed under IRC 1341(a)(4), for restoration of a substantial amount held under a claim of right, which was included in the computation of Arizona gross income.

I. Excess Federal Capital Loss Carryover Under a Claim of Right Restoration

Enter the amount by which a capital loss carryover allowable pursuant to IRC \S 1341(b)(5) exceeds the capital loss carryover allowable pursuant to ARS \S 43-1130.01(F).

J. Federal Income Tax Refunds

Enter the amount of any federal income tax refund for a prior taxable year that resulted in an Arizona income tax benefit. This item is applicable to wholly Arizona corporations who received federal income tax refunds for taxable years beginning before January 1, 1990.

Multistate corporations see Schedule E, line E5.

K. Exclusion of Deduction for Original Issue Discount

Enter the amount of the federally deferred original issue discount previously taken as a deduction for Arizona as a result of Arizona not adopting the provisions of the federal American Recovery and Reinvestment Act of 2009. The taxpayer is required to add back this amount to prevent taking the deduction twice.

Schedule B - Subtractions From Taxable Income

On lines B1 through B11 of Schedule B, enter all income that is exempt from Arizona tax that is taxable under federal law. Also, enter any deduction allowed under Arizona law that is not deductible for federal tax purposes.

Line B1 - Recalculated Arizona Depreciation

Enter the total amount of depreciation allowable pursuant to IRC § 167(a) for the taxable year calculated as if the taxpayer had elected not to claim bonus depreciation for eligible properties for federal purposes. Do not include amortization included on Line B10.

Line B2 - Basis Adjustment for Property Sold or Otherwise Disposed of During the Taxable Year

For taxable years beginning from and after December 31, 1999, taxpayers were required to add back all federal depreciation. Taxpayers who sold or otherwise disposed of property during this year may subtract any resulting difference between federal and Arizona basis. Enter the amount of depreciation that has been allowed pursuant to IRC § 167(a) to the extent that the amount has not already reduced Arizona taxable income in the current or prior years.

Line B3 - Adjustment for IRC § 179 Expense Not Allowed

Enter the total of 20% of the amount entered on line A2 and 20% of each addition made for IRC § 179 expense in 2008, 2009, 2010 and 2011.

Line B4 - Dividends From Controlled Domestic Corporations

Enter dividend income received from a domestic corporation owned or controlled, directly or indirectly, by the recipient corporation. "Control" means direct or indirect ownership or control of 50 percent or more of the voting stock of the payor corporation by the recipient corporation. Dividends shall have the meaning provided in IRC § 316. Do not include IRC § 78 dividends.

Line B5 - Foreign Dividend Gross-up

Enter IRC § 78 ("Gross-up") dividends.

Line B6 - Dividends From Foreign Corporations

Enter the dividend income received from foreign corporations as defined in ARS § 43-1101. Refer to Arizona Corporate Tax Ruling CTR 02-3 for information regarding the treatment of income from a qualified electing fund.

Line B7 - DISC Dividends

Enter any income from a Domestic International Sales Corporation (DISC) which federal law requires its shareholders to include in income. Refer to IRC § 995.

Line B8 - Interest on U.S. Obligations

Enter the interest on U.S. obligations not taxed by Arizona, but subject to federal tax.

Line B9 - Agricultural Crops Contributed to Charitable Organizations

Enter the amount of the allowable subtraction for qualified crop contributions made during the taxable year to one or more Arizona tax exempt charitable organizations for use in Arizona. Refer to Arizona Individual Income Tax Procedure ITP 12-1 for information on how to determine if the contribution qualifies for the subtraction.

Line B10 - Capital Investment by Certified Defense Contractor

• Arizona Amortization of Cost of Capital Investment

If the taxpayer was a certified defense contractor that previously elected to amortize capital investments in accordance with ARS § 43-1024, enter the amount allowed by ARS § 43-1024 that was not already included on line B1, for assets placed in service while certified. This adjustment must continue until the property is completely depreciated, otherwise disposed of, or the taxpayer opts out of the election. This adjustment should not be made for property placed in service after the certification expired.

• Gain on Sale of Capital Investment

Enter the amount of gain included in federal taxable income on the sale or other disposition of a capital investment. Make this adjustment if a certified defense contractor elected to amortize the capital investment pursuant to ARS § 43-1024.

Line B11 - Other Subtractions From Federal Taxable Income

Enter on line B11 the following "other subtractions" from federal taxable income. Attach a schedule detailing these subtractions.

A. Arizona Capital Losses

Enter net capital losses up to \$1,000 which are deductible for Arizona tax purposes but are not deductible for federal tax purposes.

B. Refunds of Taxes Based on Income

Enter any refunds from states (including Arizona) and from foreign governments or their political subdivisions included in federal taxable income.

C. Excess of Partner's Share of Partnership Income or Loss

Enter the excess of a partner's share of income included under IRC § 702(a)(8) over the income included under ARS §§ 43-1401 through 43-1413. Enter the excess of a partner's share of partnership losses determined according to ARS §§ 43-1401 through 43-1413, over the losses allowable under IRC § 702(a)(8).

Wholly Arizona corporation - If the amount on Form 165, Schedule K-1(NR), Part II, line 17, column (c), is negative, enter that amount here.

Multistate corporation - If the amount on Form 165, Schedule K-1(NR), Part II, line 17, column (c), from a *wholly Arizona partnership* is negative, enter that amount here. For a *multistate partnership*, add the amount on Form 165, Schedule K-1(NR), Part II, line 17, column (a), to the amount of any nonapportionable income or (loss) included in the schedule [for Part II, line 17, column (a)] attached to the Schedule K-1(NR). If the total is negative, enter that amount here.

D. Expense Recapture, Mine Explorations

Enter any expense recapture for mine exploration expenses included in income under federal law. Refer to IRC § 617.

E. Deferred Exploration Expenses

Arizona law allows a subtraction for exploration expenses added to Arizona gross income on line A10, item B (refer to ARS § 43-1121(8)). The taxpayer claims the subtraction on a ratable basis as the units of produced ores or the minerals discovered or explored by reason of such expenditures are sold. Refer to Arizona Administrative Code rule AAC R15-2D-305 for detailed information regarding additional requirements.

Treat property sold in the same manner and on the same basis as other property held for the production of income. Refer to ARS § 43-1021(7) or to ARS § 43-1022(11).

F. Exploration Expenses; Oil, Gas or Geothermal Resources

Enter exploration expenses related to exploration of oil, gas, or geothermal resources. Compute the expenses in the same manner and on the same basis as a deduction for mine exploration under IRC § 617. The computation is subject to certain adjustments shown above for line A10, item B, and line B11, items D and E. Refer to Arizona Administrative Code rule AAC R15-2D-305 for detailed information regarding additional requirements.

G. Arizona Amortization of Facilities and Equipment

• Pollution Control Devices

Any taxpayer may choose to amortize the adjusted basis of any device, machinery, or equipment used for collection and control of the source of atmospheric and water pollutants and contaminants. The taxpayer may take the subtraction over a period of 60 months. If a taxpayer chooses not to amortize pollution control devices over a period of 60 months, the taxpayer may take a deduction for depreciation computed under IRC § 167.

Refer to Arizona Administrative Code rule AAC R15-2D-306 for detailed information regarding additional requirements.

• Cost of Child Care Facilities

Any taxpayer operating a childcare facility for profit may elect to subtract any expenditure made to purchase, construct, renovate, or remodel the facilities or equipment. The taxpayer may take the subtraction ratably over 60 months beginning with the month in which the taxpayer places the property in service.

Any taxpayer operating a childcare facility within Arizona, primarily for its employees' children, may elect to subtract expenditures made to acquire, construct, renovate, or remodel the facilities or equipment. The taxpayer may take the subtraction over a period of 24 months, beginning with the month in which the taxpayer places the property in service.

The amortization is in lieu of federal depreciation or amortization on the facilities.

Refer to Arizona Administrative Code rule AAC R15-2D-307 for detailed information regarding additional requirements.

H. Interest on Federally Taxable Arizona Obligations

Enter the amount of interest income received on obligations of the State of Arizona, or any of its political subdivisions, included in federal taxable income. Corporations should not make this adjustment on the corporation's Arizona tax return for such income included in the corporate partner's share of partnership income or (loss). The partnership makes this adjustment on Form 165. The adjustment to Arizona basis from Form 165, Schedule K-1(NR), Part II, line 17, already includes this adjustment.

I. Expenses and Interest Relating to Tax Exempt Income

Effective for taxable years beginning from and after December 31, 1996, this subtraction applies only to financial institutions as defined in ARS § 6-101. Enter expenses and interest relating to tax exempt income disallowed pursuant to IRC § 265 in the computation of Arizona gross income.

J. Tax Exempt Insurance Company Income

Enter the income of an insurance company exempt under ARS § 43-1201 to the extent included in computing Arizona gross income on a consolidated return pursuant to ARS § 43-947.

K. Employer Contributions to Medical Savings Accounts

Enter the amount of contributions made by the taxpayer during the taxable year to medical savings accounts established on behalf of the taxpayer's employees as provided by ARS § 43-1028. The subtraction is allowed for such contributions to the extent that the contributions are not deductible by the taxpayer under the Internal Revenue Code.

L. Expenses Related to Certain Federal Tax Credits

Enter the amount of wages or salaries paid or incurred by the taxpayer for the taxable year not deducted in the computation of Arizona gross income if the taxpayer received the federal work opportunity credit, the empowerment zone employment credit, the credit for employer-paid social security taxes on employee cash tips, and/or the Indian employment credit.

M. Claim of Right Adjustment

Enter the amount by which an Arizona capital loss carryover allowable pursuant to ARS § 43-1130.01(F), exceeds the federal capital loss carryover allowable pursuant to IRC § 1341(b)(5).

N. Deferred Deduction for Original Issue Discount

Enter the subtraction to income resulting from Arizona not adopting the federal deferral of deduction for original issue discount issued in debt-for-debt exchanges elected by the taxpayer under IRC § 108(i). In those years when the Internal Revenue Code permits this deduction, "other additions" will include an addition to income to prevent the taxpayer from taking the deduction twice.

O. Inclusion of Discharge of Indebtedness Income

If the taxpayer included the discharge of indebtedness income in Arizona income in the year deferred federally (2009 or 2010), then when the income is included federally, the taxpayer is allowed a subtraction to avoid the income being taxed twice. Enter the amount of the federal inclusion.

Schedule ACA - Air Carrier Apportionment Formula (Multistate Air Carriers Only)

ARS § 43-1139 requires a taxpayer that is a qualifying air carrier to use revenue miles to apportion its business income to Arizona. The taxpayer must complete Schedule ACA.

Schedule ACA is available on the department's website at: http://www.azdor.gov/Forms/Corporate.aspx. Check the box for information question D on page 1 of the return. Do not complete Schedule C.

The taxpayer must be engaged in air commerce. "Air commerce" means transporting persons or property for hire by aircraft in interstate, intrastate or international transportation. If the taxpayer files a combined or consolidated return, the combined group or the Arizona affiliated group must use this method of apportionment if 50 percent or more of the taxpayer's gross income is derived from air commerce. The taxpayer will apportion its business income by means of a single apportionment ratio computed under this method for all group members.

Schedule C - Apportionment Formula (Non-Air Carrier Multistate Corporations Only)

ARS §§ 43-1131 through 43-1150 govern the apportionment of income. A corporation that engages in activities both within and without Arizona must apportion its business income based on property, payroll, and sales in Arizona as compared with everywhere. "Everywhere" means the property, payroll, and sales factors related to the whole combined or consolidated business.

For tax years beginning from and after December 31, 2006, non-air carrier multistate corporations have the opportunity to choose one of two apportionment formulae for calculating the apportionment ratio. Non-air carrier multistate corporations may select the enhanced sales factor formula. The standard sales factor formula must be used by non-air carrier multistate corporations not selecting to use the enhanced sales factor formula.

The numerator of the fraction of the standard sales factor formula is the property factor plus the payroll factor plus two times the sales factor. The denominator of the fraction is four. For tax years beginning from and after December 31, 2008, the numerator of the fraction of the enhanced sales factor formula is the property factor plus the payroll factor plus eight times the sales factor. The denominator of the fraction is ten.

A combined return excludes the factors of a unitary foreign corporation unless the foreign corporation is itself subject to the Arizona corporate income tax. A consolidated return includes the factors of a foreign corporation that is a member of the affiliated group. Both combined and consolidated returns exclude the factors of an insurance company exempt under ARS § 43-1201.

Taxpayers apportioning income shall complete lines 6 through 12 on page 1 of Arizona Form 120.

NOTE: When computing the factors of the apportionment ratio, round amounts to the nearest whole dollar. If 50 cents or more, round up to the next dollar. If less than 50 cents, round down.

Line C1 - Property Factor

Refer to AAC R15-2D-601 through R15-2D-607 and R15-2D-902. The value of tangible personal property and real property owned by the taxpayer is its original cost. The taxpayer normally determines the average value of its owned

property by averaging the values at the beginning and ending of the tax period. Refer to Arizona Corporate Tax Ruling CTR 01-2 regarding the treatment of computer software in the property factor (whether to include it and attribution to particular state(s) in the numerator).

The value of tangible personal property and real property rented by the taxpayer is eight times its net annual rental rate. The net annual rental rate is the annual rental rate paid by the taxpayer for rented property, less the aggregate annual subrental rates paid by subtenants of the taxpayer. The taxpayer automatically achieves averaging for rented property by the method of determining the net annual rental rate of such property.

Report real property situated and tangible personal property permanently located in Arizona as property within Arizona. Attribute the value of mobile property to Arizona based on the total time that the property was within Arizona.

Compute the property factor on line C1(c) by dividing column A by column B and entering the resulting ratio in column C. Express the ratio as a decimal carried out to six places. The property factor on line C1(c), column C, will never exceed 100 percent.

Line C2 - Payroll Factor

Refer to AAC R15-2D-701 through R15-2D-705. Report salaries, wages, or other compensation of officers, employees, etc., as within Arizona if performance of the services occurs here. This rule applies regardless of where payment is made or control exercised. This rule also applies regardless of whether the performance of the services is partly or wholly in connection with the apportionable business carried on outside the state or in interstate or foreign commerce.

Allocate the compensation of officers and employees who perform services partly within and partly without Arizona to this state when:

- The services performed outside of Arizona are incidental to the employee's service within Arizona; or
- The employee's base of operation is in Arizona; or
- The employee has no base of operation in any state but the direction or control of the employee is from Arizona; or
- The employee has no base of operation in any state, and there is no direction or control from a state in which the employee performs some part of his services, but the employee's residence is in Arizona.

Compute the payroll factor on line C2 by dividing column A by column B and entering the resulting ratio in column C. Express the ratio as a decimal carried out to six places. The payroll factor on line C2, column C, will never exceed 100 percent.

Instructions for the standard sales factor formula begin below. The instructions related to the enhanced sales factor formula are on page 14.

Standard Sales Factor

Check the box for information question D on page 1 of the return to indicate that the standard double-weighting of the sales factor will be used to calculate the apportionment ratio on the corporation's return. Use the number located on the left-hand side of Schedule C, line C3(d), column A, to double-weight the sales factor.

Line C3 - Standard Sales Factor

Refer to AAC R15-2D-801 through R15-2D-807 and R15-2D-903. "Sales" includes all gross receipts from transactions and activities in the course of the regular trade or business that produce income. Determine sales within Arizona on a destination sales basis.

Refer to Arizona Corporate Tax Ruling CTR 07-1 regarding the treatment of income from the investment and reinvestment of short-term securities in the sales factor. Refer to Arizona Corporate Tax Ruling CTR 02-2 regarding the apportionment ratio treatment of a gain on an installment sale apportioned to Arizona.

Compute the sales factor numerator by multiplying the total amount of Arizona sales (line C3(c), column A) by two. Do not multiply the sales factor denominator by two. Next, on line C3(e), divide column A by column B and enter the resulting ratio in column C. Express the ratio as a decimal carried out to six places. The sales factor on line C3(e), column C, may exceed 100 percent. However, the average apportionment ratio (line C5, column C) will never exceed 100 percent.

Line C5 - Average Apportionment Ratio

Divide the total ratio, line C4, column C, by four. Express the ratio as a decimal carried out to six places. Enter the average ratio here and on page 1, line 9.

NOTE: The taxpayer must exclude a factor if both the numerator and the denominator of a factor are zero. Do not exclude a factor if the numerator of the factor is zero and the denominator of a factor is greater than zero. If the property or payroll factor is excluded, determine the average ratio (line C5, column C) by dividing the total ratio by three. If the sales factor is excluded, determine the average ratio by dividing the total ratio by two. If two of the factors are excluded, the remaining factor, without respect to any weighting, is the apportionment ratio.

Enhanced Sales Factor

Check the box for information question D on page 1 of the return to indicate that the enhanced sales factor formula will be used to calculate the apportionment ratio on the corporation's return. Use the number located on the right-hand side of Schedule C, line C3(d), column A, to weight the sales factor at eight times.

Line C3 - Enhanced Sales Factor

Refer to AAC R15-2D-801 through R15-2D-807 and R15-2D-903. "Sales" includes all gross receipts from transactions and activities in the course of the regular trade or business that produce income. Determine sales within Arizona on a destination sales basis.

Refer to Arizona Corporate Tax Ruling CTR 07-1 regarding the treatment of income from the investment and reinvestment of short-term securities in the sales factor. Refer to Arizona Corporate Tax Ruling CTR 02-2 regarding the apportionment ratio treatment of a gain on an installment sale apportioned to Arizona.

Compute the sales factor numerator by multiplying the total amount of Arizona sales (line C3(c), column A) by eight. Do not multiply the sales factor denominator by eight. Next, for line C3(e), divide column A by column B and enter the resulting ratio in column C. Express the ratio as a decimal carried out to six places. The sales factor on line C3(e), column C, may exceed

100 percent. However, the average apportionment ratio (line C5, column C) will never exceed 100 percent.

Line C5 - Average Apportionment Ratio

Divide the total ratio, line C4, column C by ten. Express the ratio as a decimal carried out to six places. Enter the average ratio here and on page 1, line 9.

NOTE: The taxpayer must exclude a factor if both the numerator and the denominator of a factor are zero. Do not exclude a factor if the numerator of the factor is zero and the denominator of a factor is greater than zero. If the property or payroll factor is excluded, determine the average ratio (line C5, column C) by dividing the total ratio by nine. If the sales factor is excluded, determine the average ratio by dividing the total ratio by two. If two of the factors are excluded, the remaining factor, without respect to any weighting, is the apportionment ratio.

Schedule D - Nonapportionable Income and Expenses (Multistate Corporations Only)

Nonbusiness income is nonapportionable and specifically allocable to a particular state. Use Schedule D to compute the amount of nonapportionable income (and expenses) to subtract on page 1, line 7.

"Business income" under the transactional and functional tests means income arising from transactions and activity in the regular course of the taxpayer's trade or business, and includes income from tangible and intangible property if the acquisition, management, and disposition of the property constitute integral parts of the taxpayer's regular trade or business operations. Refer to ARS § 43-1131(1). "Nonbusiness income" means all income other than business income. Refer to ARS § 43-1131(4).

On lines D1 through D5, enter all income or (loss) which is nonapportionable or specifically allocable to Arizona. Refer to ARS §§ 43-1134 through 43-1138 and AAC R15-2D-501 through R15-2D-508 for the methods of allocating certain types of nonbusiness income. Refer to the specific line instructions listed below.

Line D1 - Nonbusiness Dividends and Interest Income

- Enter all nonbusiness dividend income not deducted in Schedule B.
- Enter nonbusiness interest income.

Line D2 - Nonbusiness Net Royalties

Enter any net royalties from nonbusiness properties. Attach a separate schedule to the return showing each royalty.

Line D3 - Nonbusiness Net Rental Income

Enter any net rental income from nonbusiness properties. Attach a separate schedule to the return showing each rental property.

Line D4 - Gain or (Loss) From Sale(s) of Nonbusiness Assets

Enter any gain or (loss) recognized on the disposal of nonbusiness property. Identify each item of nonbusiness property and the gain or (loss) recognized on such property on a separate schedule. Do not include any gain or (loss) recognized on the disposal of property used in connection with the unitary business or the business activities of the Arizona affiliated group. Such income is business income and is subject to apportionment.

Line D5 - Other Income or (Loss)

Enter any other nonapportionable or wholly allocable items.

Attach a schedule detailing the items. Enter the amount of any nonapportionable income or (loss) from the schedule attached to the Form 165, Schedule K-1(NR) for Part II, line 17, column (a), from a multistate partnership.

Treatment of a nonbusiness partnership on line D5

Wholly Arizona nonbusiness partnership - Enter the total amount of income or (loss) from the partnership. This is the amount included in the corporation's Arizona gross income plus the amount included in Schedule A or B. This amount is nonapportionable income and it is specifically allocable to Arizona.

Multistate nonbusiness partnership - Enter only the amount of income or (loss) from the partnership included in the corporation's Arizona gross income as nonapportionable income. Line D5 of Schedule D already includes the nonapportionable income or (loss) from the partnership on the Form 165, Schedule K-1(NR).

Line D7 - Foreign Income Expenses

Enter any expenses attributable to foreign income producing activities. Refer to ARS § 43-1132. Attach a schedule showing the expenses included on this line.

Line D8 - Total Nonapportionable Income and Expense

This is the total amount of nonapportionable income (loss) on lines D1 through D5 net of expenses on line D7. Enter this amount here and on page 1, line 7.

NOTE: If this amount is negative, enter the amount here and on page 1, line 7. To calculate the amount for page 1, line 8, remember to add line 6 to line 7 instead of subtracting, as the instructions indicate.

Schedule E - Other Income Allocated to Arizona (Multistate Corporations Only)

On lines E1 through E6, enter all income or (loss) which is allocable to Arizona. ARS §§ 43-1134 through 43-1138 specify the methods for allocating certain types of income to Arizona. The specific line instructions below summarize the provisions of these statutes.

Line E1 - Gain or (Loss) From Sale(s) of Arizona Nonbusiness Assets

Capital gains and losses from sales of nonbusiness real property located in Arizona are allocable to Arizona. Gains or losses from sales of nonbusiness tangible personal property are allocable to Arizona if the property had a situs in Arizona at the time of sale. Such nonbusiness gains or losses are also allocable to Arizona if the taxpayer's commercial domicile is in Arizona and the taxpayer is not taxable in the state in which the property had a situs.

Line E2 - Net Rental Income of Arizona Nonbusiness Assets

Net rents from nonbusiness real property located in Arizona are allocable to Arizona. Net rents from nonbusiness tangible personal property are allocable to Arizona to the extent that the taxpayer uses the property in Arizona. Such nonbusiness net rents are entirely allocable to Arizona if the taxpayer's commercial domicile is in Arizona and the taxpayer is not organized under the laws of or taxable in the state in which the taxpayer uses the property. The extent of use for net rents is determined by Arizona law. Refer to ARS § 43-1135(C).

Line E3 - Net Royalties From Arizona Nonbusiness Assets

Net royalties from nonbusiness real property located in Arizona are allocable to Arizona.

Net royalties from nonbusiness tangible personal property are allocable to Arizona to the extent that the taxpayer uses the property in Arizona. Such nonbusiness net royalties are entirely allocable to Arizona if the taxpayer's commercial domicile is in Arizona and the taxpayer is not organized under the laws of or taxable in the state in which the taxpayer uses the property. The extent of use for net royalties is determined by Arizona law. Refer to ARS § 43-1135(C).

Nonbusiness patent and copyright royalties are allocable to Arizona to the extent that:

- The payor uses the patent or copyright in Arizona.
- The payor uses the patent or copyright in a state in which the taxpayer is not taxable and the taxpayer's commercial domicile is in Arizona. The extent of use for patents and copyrights is determined by Arizona law. Refer to ARS § 43-1138(B) and ARS § 43-1138(C).

Line E4 - Net Income From Arizona Nonbusiness Intangibles

Capital gains and losses from sales of nonbusiness intangible personal property are allocable to Arizona if the taxpayer's commercial domicile is in Arizona, unless the gains (losses) constitute business income.

Line E5 - Federal Income Tax Refund

This applies to refunds of federal income tax from taxable years beginning before January 1, 1990, in which the federal income tax subtraction was claimed in the computation of Arizona taxable income. Enter any prior taxable year federal income tax refund that resulted in a tax benefit for Arizona income tax purposes.

Line E6 - Other Income or (Loss)

Enter any other income or (loss) directly allocable to Arizona. Attach a schedule detailing the items. Enter any income or (loss) which is specifically allocable to Arizona from the schedule (for Part II, line 17, column (c)) attached to Form 165, Schedule K-1(NR), from a multistate partnership.

Treatment of a nonbusiness partnership on line E6

Wholly Arizona nonbusiness partnership - Enter the total amount of income or (loss) from the partnership (the amount from Schedule D, line D5) as income specifically allocable to Arizona.

Multistate nonbusiness partnership - Enter only the amount of income or (loss) from the partnership included in the corporation's Arizona gross income as income specifically allocable to Arizona. Schedule E, line E6, already includes the income or (loss) from the partnership on Form 165, Schedule K-1(NR), which is specifically allocable to Arizona.

ADMINISTRATIVE RELIEF REQUESTS

ARS § 43-1148 provides administrative relief if the allocation and apportionment provisions of UDITPA do not fairly represent the extent of the taxpayer's business activity in this state. **The taxpayer may petition for or the department may require,** in respect to all or any part of the taxpayer's business activity, if reasonable:

- Separate accounting, except with respect to an Arizona affiliated group, as defined in ARS § 43-947.
- The exclusion of any one or more of the factors.
- The inclusion of one or more additional factors which will fairly represent the taxpayer's business activity in this state.
- The employment of any other method to effectuate an equitable allocation and apportionment of the taxpayer's income, other than disallowance of a properly elected consolidated return.

This section permits a departure from the allocation and apportionment provisions only in limited cases. ARS § 43-1148 may be invoked only if unusual fact situations produce incongruous results under the apportionment and allocation provisions. Taxpayers seeking such relief should submit a letter to the Corporate Income Tax Audit Section 60 days prior to the filing of the return setting forth the relief that is requested and the justification for the relief.

The department normally makes such determinations only upon audit of the taxpayer. Such a detailed examination of the specific facts and circumstances reveals whether such unusual fact situations and incongruous results exist.

Schedule F - Schedule of Tax Payments

Use this schedule to list any corporate estimated tax payments or extension payments made which the taxpayer is applying to this return. Attach additional sheets if necessary.

DO NOT include the claim of right credit computed under ARS § 43-1130.01 on this schedule.

NOTE: The total estimated payments and extension payments reported on this schedule must equal the amounts reported on page 1, lines 25 and 26.

Schedule G - Other Information

All taxpayers must complete lines G1 through G8. Multistate taxpayers must also complete lines G9 and G10. Consolidated return filers must also complete line G11. If the answers are lengthy, continue the answers on a separate sheet of paper.

Question G3: List the name, title and telephone number of the individual who Department of Revenue employees may contact to schedule an audit of this return. Confidential information may be disclosed to a principal officer, any person designated by a principal officer, any person designated in a resolution by the corporate board of directors or other similar governing body, or to an individual designated as an authorized representative in a valid power of attorney. A principal corporate officer of a parent corporation may execute a written authorization for a controlled subsidiary. Refer to Arizona General Tax Ruling GTR 02-1 for additional information on the definition of a controlled subsidiary. IF THIS INDIVIDUAL IS NOT A PRINCIPAL OFFICER, OR IS NOT DESIGNATED AS AN AUTHORIZED REPRESENTATIVE IN A VALID POWER OF ATTORNEY, THE TAXPAYER UNDERSTANDS AND AGREES THAT CONFIDENTIAL INFORMATION MAY BE DISCLOSED TO THIS INDIVIDUAL.

Certification

One or more of the following officers (president, treasurer, or any other principal officer) must sign the return.

Paid preparers: Sign and date the return. Complete the firm name and address lines (the preparer's name and address, if self-employed). Enter the preparer's TIN, which is the firm's EIN or the individual preparer's social security number.

ARIZONA FORM

120A Arizona Corporation Income Tax Return (Short Form)

For the \Box calendar year 2012 or \Box fiscal year beginning (M,M,D,D,Y,Y,Y,Y) and ending (M,M,D,D,Y,Y,Y,Y).

| | | ir year z | | | | |
|-------------|-------------------------------------|-------------|---|---------------------------------------|--------------|-------------------------------|
| | ness telephone number area code) | Please | Name | | Employe | r identification number (EIN) |
| | | Туре | Number and street or PO Box | | - | |
| Rusir | less activity code number | | | | AZ trans | action privilege tax number |
| | federal Form 1120) | Print | City or town, state, and ZIP code | | | |
| | | | | CHECK BOX IF | F: Retur | n filed under extension. |
| 68 C | heck box if: 🔲 This is | a first ret | urn 🔲 Name change 🔲 Address change | 82 | | 82 F |
| A Is | FEDERAL return filed o | n a conso | olidated basis? 🔲 Yes 🔲 No | REVENUE USE C | ONLY. DO | NOT MARK IN THIS AREA. |
| | | | om consolidated return: | | | |
| | | | IZONA consolidated return. | - | | |
| | Taxpayers canno | t use For | n 120A to file an Arizona consolidated return. | | | |
| B Is | this the corporation's fin | al ARIZO | NA return? 🔲 Yes 🔲 No | | | |
| | • | | ₩ ithdrawn M erged/Reorganized | | | |
| | | | | | | |
| | | | , · · , | 81 | | 66 |
| Arizo | ona Taxable Income | Comput | ation | | | |
| | | - | deral return | | Г | 1 00 |
| | 1 | | m page 2, Schedule A, line A11 | | | 2 00 |
| | | | 1 and 2 | | | 3 00 |
| | | | e - from page 2, Schedule B, line B12 | | | 4 00 |
| | | | from line 3 | | | 5 00 |
| | | | carryforward - attach computation schedule | | | 6 00 |
| | | - | t line 6 from line 5 | | | 7 00 |
| | | | | | | |
| Arizo | ona Tax Liability Con | nputatio | n | | _ | |
| 8 | Enter tax. Tax is 6.968 | percent | of line 7 or fifty dollars (\$50), whichever is great | er | L | 8 00 |
| 9 | Tax from recapture of ta | ax credits | - from Form 300, Part II, line 28 | | L | 9 00 |
| 10 | Subtotal - add lines 8 a | nd 9 | | | 1 | |
| | | | Form 300, Part II, line 52 | | 1 | 00 |
| 12 | | | for each nonrefundable credit claimed: | | | |
| 13 | Tax liability - subtract lin | ne 11 from | n line 10 | | 1 | 3 00 |
| 14 | Clean Elections Fund T | ax Credit | SEE INSTRUCTIONS BEFORE COMPLETING TH | HIS LINE | 1 | 4 00 |
| 15 | Tax liability after Clean | Elections | Fund tax credit - subtract line 14 from line 13 | | 1 | 5 00 |
| Tax | Payments | | | | | |
| | | Check | ox(es) and enter amount(s) 16 308 |] 342 16 | 00 | |
| 17 | | | orm 120EXT or online - see instructions | | 00 | |
| 18 | | | structions | | 00 | |
| | | | \$ | <u></u> | | 9 00 |
| 15 | | 50 00000 | , | | | |
| Com | putation of Total Due | e or Ove | erpayment | | | |
| 20 | - | | larger than line 19, enter balance of tax due. Skip lin | ne 21 | | 20 00 |
| 21 | | | larger than line 15, enter overpayment of tax | | | 21 00 |
| 22 | | | | | | 2 00 |
| 23 | • | | nalty - If Form 220 is attached, check box | | | 23 00 |
| 24 | | | , | | | 24 00 |
| 25 | | | ns | , , , , , , , , , , , , , , , , , , , | | 25 00 |
| 26 | | | o 2013 estimated tax | | 00 | |
| 27 | Amount to be refunded | - subtrac | t line 26 from line 25 | | 2 | .7 00 |

| Name | (as shown | on page 1) | | EIN | | |
|--------------------|---------------------------------|---|--|----------------------|-----------------------|---------------|
| | -ll- A | Additions to Translate to some | | | | |
| | | Additions to Taxable Income | | | | 00 |
| | | eral depreciation | | | | 00 |
| | • | 9 expense in excess of allowable amount | | | | 00 |
| | | sed on income paid to any state (INCLUDING ARIZONA), local | - | - | | 00 |
| | | n obligations of other states, foreign countries, or political subd | | | | 00 |
| | • | eductions claimed on federal return | | | | 00 |
| | | et operating loss deduction claimed on federal return | | | | 00 |
| | | ions and other expenses paid or accrued to a Domestic Interna | | , , | | 00 |
| | • | vestment by certified defense contractor - attach schedule | | | | 00 |
| | | related to Arizona tax credits - attach schedule | | | | 00 |
| | | ditions to federal taxable income - attach schedule | | | | 00 |
| - | | Id lines A1 through A10. Enter total here and on page 1, line 2 | | | A11 | 00 |
| | | Subtractions From Taxable Income | | | | 00 |
| | | ated Arizona depreciation - see instructions | | | | |
| | | ustment for property sold or otherwise disposed of during the ta | | | | 00 |
| | | ent for IRC § 179 expense not allowed | | | | 00 |
| | | s received from 50% or more controlled domestic corporations. | | | | 00 |
| | - | lividend gross-up | | | | 00 |
| | | s received from foreign corporations | | | | 00 |
| | | s received from a DISC | | | | 00 |
| | | n U.S. obligations | | | | 00 |
| | - | ral crops charitable contribution | | | | 00 |
| | • | vestment by certified defense contractor - attach schedule | | | | 00 |
| | | ptractions from federal taxable income - attach schedule | | | | 00 |
| - | | ld lines B1 through B11. Enter total here and on page 1, line 4 Additional Information | | | B12 | 00 |
| | | iness began in Arizona: [M,M]D,D]Y,Y,Y,Y] | | | | |
| | | at which tax records are located for audit purposes: | | | | |
| 62 | Audress | | | | | |
| | the discle Name: _ Title: | ayer designates the individual listed below as the person to con osure of confidential information to this individual. (See instruction taxable years for which a federal examination has been finalized | ons, page 11.) | Phone number: (_ | | |
| | Arizona I Amount | RS § 43-327 requires the taxpayer, within ninety days after fina Department of Revenue or to file amended returns reporting the of Arizona taxable income for prior taxable year (2011 Form 120 ax accounting method: Cash Accrual Other (Spec | se changes. <i>(See instru</i> A, line 7) | uctions, page 3.) | • | er to the |
| Cer | tification | The following certification must be signed by one or more of t | he following officers (pr | resident, treasurer, | or any other princip | oal officer). |
| Die | | Under penalties of perjury, I(we), the undersigned officer(s) at including the accompanying schedules and statements, and complete return, made in good faith, for the taxable year state | d to the best of my(our | r) knowledge and t | pelief, it is a true, | |
| Plea Sig Her | n | Officer's Signature | Date | Title | | |
| | | Officer's Signature | Date | Title | | |
| Paie | d | | | | | |
| | u parer's | Preparer's Signature | Date | Pr | eparer's PTIN | |
| | Only | | | | | |
| | , | Firm's Name (or Preparer's Name, if self-employed) | | Fi | rm's 🔲 EIN or 🔲 | SSN |
| | | | | (| | |
| | | Firm's Address | ZIP C | Code Fi | rm's Telephone Nu | mber |
| | | Mail to: Arizona Department of Revenue, PO Box 2 | 29079, Phoenix AZ 8 | 5038-9079 | | |
| ADOR | 10949 (12) | AZ Form 120 | | | | Page 2 of 2 |

2012 Arizona Corporation Income Tax Return (Short Form)

Obtain additional information or assistance by calling one of the numbers listed below: Phoenix (602) 255-3381

| Thoema | (002) 233-3301 |
|--|-----------------------------|
| From area codes 520 and 928, toll-free | (800) 352-4090 |
| Hearing impaired TDD user | |
| Phoenix | (602) 542-4021 |
| From area codes 520 and 928, toll-free | (800) 397-0256 |
| Objection of the second second second second | and the state of the second |

Obtain tax rulings, tax procedures, tax forms and instructions, and other tax information by accessing the department's Internet home page at www.azdor.gov.

General Instructions

Which Corporations Must File a Return

Every corporation subject to the Arizona Income Tax Act of 1978 must file an Arizona corporate income tax return.

NOTE: Homeowners associations described in IRC § 528 are not exempt from tax under ARS § 43-1201(A) [associations that file federal Form 1120-H or 1120]. These associations must file an Arizona corporate income tax return on Form 120A or Form 120. However, certain homeowners associations are federally tax exempt under IRC § 501(c)(4), as social welfare organizations or under IRC § 501(c)(7), as clubs organized for pleasure or recreation. These homeowners associations are similarly tax exempt for Arizona income tax purposes. These organizations may file Form 99.

Which Corporations May Use Form 120A

The short form, Form 120A, is designed for corporate taxpayers with less complex filing requirements.

A corporation may use Form 120A if it files its return on a separate company (separate entity) basis and it is a "wholly Arizona corporation". A corporation that has income from business activity that is taxable entirely within Arizona is a "wholly Arizona corporation". A corporation files on a separate company (separate entity) basis if: (1) it is not part of a group of corporations comprising a unitary business; or (2) it is not a member of an affiliated group that elected to file an Arizona consolidated return.

A corporation MUST USE Form 120 if: (1) it is a multistate corporation; or (2) it is a member of a unitary group of corporations that files an Arizona return on a combined basis; or (3) it is a member of an affiliated group of corporations that elected to file an Arizona consolidated return. A "multistate corporation" is a corporation that has income from business activity that is taxable in more than one state.

NOTE: The corporation must file Form 120 if the corporation is: (1) a partner in a multistate partnership; or (2) a partner in a partnership with business activity conducted entirely outside Arizona.

Entity Classification Under the Federal "Check-the-Box Rules"

The federal tax classification of an entity under the federal "check-the-box rules" determines the entity's classification for Arizona tax purposes. Refer to Arizona Corporate Tax Ruling CTR 97-1 for further information. An entity that is disregarded as an entity separate from its owner is included in the tax return of its owner.

Limited Liability Companies

Under the provisions of the Arizona Limited Liability Company Act, a limited liability company (LLC) is classified as a partnership, or as a corporation, or is disregarded as an entity as determined under the Internal Revenue Code (IRC) as defined in Arizona Revised Statutes (ARS) § 43-105. An LLC would file a return appropriate to its classification as a partnership, corporation, or a branch or division of its owner. Refer to Arizona Corporate Tax Ruling CTR 97-2 for further information.

Electing Small Business Corporations

Corporations taxed as S corporations under Subchapter S of the Internal Revenue Code must file Form 120S.

Taxable Year Covered by Return

File returns for the calendar year or fiscal year. Indicate the period covered by the taxable year on page 1 of the return and whether the taxable year is a calendar year or a fiscal year.

Filing Original Returns

Returns are due by the 15th day of the fourth month following the close of the taxable year. If the taxpayer has a valid federal or Arizona extension, file the return by the extended due date. If the taxpayer uses an extension, the taxpayer must check the extension box (82F) on page 1 of the return. Send the return to the Arizona Department of Revenue, PO Box 29079, Phoenix AZ 85038-9079. One or more of the following officers (president, treasurer, or any other principal officer) must sign the return. The department requests that taxpayers attach a copy of the completed federal return to the Arizona return. To save paper, the detail of Schedule M-3 can be omitted. Instead, substitute a statement that the schedules are available upon request. Please include the consolidated Schedule M-3. A similar statement may be substituted for Form 5471. ARS § 42-1112 prescribes the schedules required to be included.

The department normally determines the timeliness of a return by the postmark or other official mark of the U.S. Postal Service stamped on the envelope in which the return is mailed. Refer to Arizona General Tax Ruling GTR 93-1 for further information. The department will also accept proof of mailing from a private delivery service included in the Internal Revenue Service (IRS) list of designated private delivery services. Contact the private delivery service for information regarding how to obtain written proof of mailing.

Rounding Dollar Amounts

Taxpayers must round amounts to the nearest whole dollar. If 50 cents or more, round up to the next dollar. If less than 50 cents, round down.

Treatment of Installment Obligations When Corporation Activities Cease

If a corporation elects to report income from the sale or other disposition of property on the installment method, and does not report the entire amount of income from the sale before the year the corporation ceases to be subject to Arizona corporation income tax, the corporation must report the unreported income in the last year in which the corporation is subject to the tax. This provision does not apply if a reorganization transfers the installment obligation to another taxpayer subject to Arizona tax as the transferee. The transferee may not use its capital losses to offset income from the installment obligation transferred from a corporation no longer subject to the tax.

Estimated Tax Payments

Corporations that expect an Arizona income tax liability for the taxable year of \$1,000 or more must make Arizona estimated tax payments. Use Form 120ES, *Corporation Estimated Tax Payment*. The required installments may be computed on Form 120W, *Estimated Tax Worksheet for Corporations*.

For exceptions to the estimated tax requirements, see the instructions for Form 220, *Underpayment of Estimated Tax by Corporations*.

A corporation that fails to make the required estimated tax payments is subject to a penalty on any estimated tax payment which is late or underpaid.

The Arizona required annual payment of corporate estimated tax is the smaller of:

- Ninety percent of the taxpayer's Arizona tax liability (reduced by refundable tax credits and claim of right adjustments, if applicable) for the current taxable year; or
- One hundred percent of the taxpayer's Arizona tax liability (reduced by refundable tax credits and claim of right adjustments, if applicable) for the prior taxable year.

NOTE: In order for the taxpayer to base its Arizona corporate estimated tax payments on the prior taxable year's tax liability:

- The taxpayer's return filed for the prior taxable year must have shown at least some amount of tax liability (an amount greater than zero); and
- *The taxpayer's return filed for the prior taxable year must have been for a period of twelve months.*

ESTIMATED TAX PAYMENTS BY ELECTRONIC FUNDS TRANSFER

Refer to ARS § 42-1129 and the related Arizona Administrative Code rules (AAC R15-10-301 through R15-10-307) for detailed information regarding electronic funds transfer.

Taxpayers whose Arizona corporate income tax liability for the preceding taxable year was \$20,000 or more must make Arizona corporate estimated tax payments via the electronic funds transfer program. If the taxpayer makes its estimated tax payments by electronic funds transfer (EFT), the taxpayer should not submit Form 120ES to the department.

Taxpayers required to make estimated tax payments via electronic funds transfer must complete the department's electronic funds transfer authorization agreement at least 30 days prior to initiation of the first applicable transaction.

Taxpayers whose Arizona corporate income tax liability for the preceding taxable year was less than \$20,000 may elect voluntary participation in the electronic funds transfer program. Voluntary participants in the program must complete the department's electronic funds transfer authorization agreement at least 30 days prior to the first applicable transaction.

NOTE: Taxpayers required to make corporate estimated payments via EFT that fail to do so are subject to a penalty of 5% of the amount of the payment not made by EFT. See ARS § 42-1125(O).

ESTIMATED TAX PAYMENTS VIA THE INTERNET

234

Taxpayers must be licensed by the Department of Revenue before they can register to pay taxes online. Visit www.aztaxes.gov to register and make estimated tax payments over the internet. If a taxpayer makes its estimated tax payments via the internet, the taxpayer should not submit Form 120ES to the department.

Electronic payment from checking or savings account

Estimated tax payments can be made electronically from a checking or savings account. Visit www.aztaxes.gov and choose the e-check option. There is no fee to use this method. This payment method will debit the amount from the specified checking or savings account on the date specified. If an electronic payment is made from a checking or savings account, a confirmation number will be generated. Please keep this confirmation number as proof of payment.

Credit card payment

Estimated tax payments can be made via American Express, Discover, MasterCard or VISA credit cards. Visit www.aztaxes.gov and choose the credit card option. This will take you to the website of the credit card payment service provider. The service provider will charge a convenience fee based on the amount of the tax payment. The service provider will disclose the amount of the convenience fee during the transaction and the option to continue or cancel the transaction will be presented. If you accept the convenience fee and complete the credit card transaction, a confirmation number will be generated. Please keep this confirmation number as proof of payment.

Extension of Time to File a Return

A request for an Arizona extension of time to file a corporate income tax return is made by filing a completed Form 120EXT by the original due date of the return. The taxpayer can use a valid federal extension rather than applying for an Arizona extension. Form 120EXT must be used to transmit extension payments via check or money order, whether the taxpayer uses a valid federal extension or requests an Arizona extension. Taxpayers that make extension payments over the internet need not file Form 120EXT unless an Arizona extension is being requested. If the taxpayer files under extension, the taxpayer must check the extension box (82F) on page 1 of the return.

The taxpayer must pay 90 percent of the tax liability (including the \$50 minimum tax) by the original due date of the return. The department imposes the extension underpayment penalty on any late or underpaid extension payments.

The department grants an Arizona extension for a period of six months. Arizona law provides that six months is the maximum extension of time to file that the department may grant. However, Arizona law provides that the department may accept the federal extension for the same period of time as covered by the federal extension.

Either the Arizona or federal extension provide an extension of time to file, but do not provide an extension of time to pay.

Penalties and Interest

A. Late Filing Penalty. A return filed after the original due date is subject to the late filing penalty unless the taxpayer has a valid federal or Arizona extension. A return filed after its extended due date is also subject to the late filing penalty. The late filing penalty is $4\frac{1}{2}$ percent (.045) of the amount of tax required to be shown on the return. "Amount of tax required to be shown on the return." is the amount of tax imposed less the amount of any part of the tax paid on or before the beginning of the month and the amount of any credit against the tax which may be claimed on the return. The penalty period is each month or fraction of a month between the due date of the return

and the date the taxpayer filed the return. The maximum penalty is 25 percent of the tax found to be remaining due.

B. Extension Underpayment Penalty. The taxpayer must pay 90 percent of the tax liability disclosed by the taxpayer's return on or before the original due date of the return. The department imposes the extension underpayment penalty on any late or underpaid extension payments. The extension underpayment penalty is one-half of one percent (.005) of the tax not paid. The penalty period is each 30 day period or fraction thereof between the original due date of the return and the date the taxpayer paid the tax. The maximum penalty is 25 percent of the unpaid tax. Taxpayers subject to the extension underpayment penalty are not subject to the late payment penalty prescribed under ARS § 42-1125(D).

C. Late Payment Penalty. The department imposes the late payment penalty on any amount shown as tax on a return that is not paid by the date prescribed for its payment. "Amount of tax shown on the return" is the amount of tax imposed shown on the return less the amount of any part of the tax paid on or before the beginning of the month and the amount of any credit against the tax which may be claimed on the return. The late payment penalty is one-half of one percent (.005) of the unpaid tax for each month or fraction of a month that the tax remains unpaid, not to exceed 10 percent of the unpaid tax.

NOTE: *If more than one of the penalties described in A, B, or C apply, the maximum combined penalty is 25 percent.*

Refer to Arizona Corporate Income Tax Ruling CTR 09-1 regarding the application of penalties to returns filed under extension.

D. Interest. The department assesses interest on any portion of the tax, whether determined by the department or the taxpayer, not paid by the date prescribed for its payment. The department applies interest, compounded annually, in the same manner and at the same times as prescribed by IRC § 6621 with the following exception. **Exception:** The Arizona rate of interest for both underpayments and overpayments *for all taxpayers* is the federal underpayment rate under IRC § 6621(a)(2) [the federal short-term rate, determined pursuant to IRC § 6621(b), plus three percentage points]. On January 1 of each year, the department adds any interest outstanding as of that date to the principal amount of the tax. It is then a part of the principal amount of the tax and accrues interest until paid.

E. Underpayment of Estimated Tax Penalty. The department imposes the underpayment of estimated tax penalty on any late payment or underpayment of a required installment of estimated tax. Refer to Form 220 for further details. The penalty imposed is the penalty prescribed by ARS § 43-582 for the applicable period.

Furnishing Data

The department requests that taxpayers attach a copy of the completed federal return (along with all schedules and attachments) to the Arizona return. To save paper, the detail of Schedule M-3 can be omitted. Instead, substitute a statement that the schedules are available upon request. Please include the consolidated Schedule M-3. A similar statement may be substituted for Form 5471. ARS § 42-1112 prescribes the schedules required to be included. Do not send in a blank Arizona return with a copy of the federal return; the return will not process accurately. Taxpayers must furnish complete data. Answer all questions on the return. Complete all applicable schedules. Also, attach all appropriate supplementary schedules.

Filing Amended Returns

Any taxpayer who files an amended return with the IRS must file an Arizona amended return on Form 120X within 90 days of its final determination by the IRS.

The taxpayer must report changes or corrections of the taxpayer's taxable income by the IRS or as the result of renegotiation of a contract or subcontract with the United States to the department. The taxpayer must, within 90 days after the final determination of the change or correction, either:

- File a copy of the final determination with the department, concede the accuracy of the determination or state any errors, and request the department to recompute the tax owed to Arizona; or
- File an amended return as required by the department.

The taxpayer must include additional schedules that provide sufficient information for the department to recompute the taxpayer's Arizona taxable income based on the Revenue Agent Report changes. The department may require the taxpayer to file an amended return if the department does not have the necessary information to recompute the tax owed to Arizona.

Do not file an amended return until the original return has been processed.

Records

Every corporation should maintain books and records substantiating information reported on the return and keep these documents for inspection. Arizona General Tax Ruling GTR 96-1 discusses the general requirements for the maintenance and retention of books, records, and other sources of information received, created, maintained, or generated through various computer, electronic, and imaging processes and systems. Refer to this tax ruling for further information.

Use of Federal Figures

CALCULATION OF ARIZONA TAXABLE INCOME: a corporation must compute its federal taxable income and make the adjustments required by Arizona law. (Refer to Article 3, Chapter 11, Title 43, of the Arizona Revised Statutes.)

IRC § 7519 Required Payments

Taxpayers cannot deduct the federal required payments on their Arizona tax returns as an ordinary and necessary business expense or otherwise.

Specific Instructions

Type or print the required information in the name, address, and information boxes on the top of page 1. Indicate the period covered by the taxable year on page 1 of the return and whether the taxable year is a calendar year or a fiscal year.

Enter the corporation's employer identification number (EIN), which is the taxpayer identification number (TIN). Enter the corporation's Arizona transaction privilege tax number. If the corporation does not have an Arizona transaction privilege tax number, leave the box blank.

All returns, statements, and other documents filed with the department require a taxpayer identification number (TIN). Taxpayers that fail to include their TIN may be subject to a penalty. Paid tax return preparers must include their TIN where requested. The TIN for a paid tax return preparer is the individual's social security number or the EIN of the business. Paid tax return preparers that fail to include their TIN may be subject to a penalty.

Arizona Taxable Income Computation

Line 1 - Taxable Income per Federal Return

Enter taxable income as reported on the federal income tax return filed with the IRS.

Line 2 - Additions to Taxable Income

Enter total adjustments from page 2, Schedule A, line A11. See instructions for Schedule A.

Line 4 - Subtractions From Taxable Income

Enter total adjustments from page 2, Schedule B, line B12. See instructions for Schedule B.

Line 5 - Adjusted Income

Subtract line 4 from line 3 and enter the difference.

Line 6 - Arizona Basis Net Operating Loss Carryforward

If the corporation incurred net operating losses in prior taxable years, the corporation can apply these losses against current Arizona income. A net operating loss carryforward applies to the next five succeeding taxable years for net operating losses established in taxable periods through December 31, 2011, subject to certain adjustments and rules. This amount should not exceed the amount on line 5. Attach a separate schedule showing the computation of the net operating loss carried forward.

NOTE: For net operating losses established in taxable years beginning from and after December 31, 2011, the carryforward period is twenty succeeding taxable years. Be sure to maintain records long enough to substantiate the subtraction in the tax year taken.

Arizona Tax Liability Computation

Line 8 - Arizona Tax

Multiply the Arizona taxable income (page 1, line 7) by 6.968 percent. If the computed amount of tax is less than \$50, enter the minimum tax of \$50. Every corporation required to file a return shall pay a \$50 minimum tax in accordance with ARS § 43-1111.

Line 9 - Tax From Recapture of Tax Credits

Enter the amount of tax due from recapture of the environmental technology facility, healthy forest enterprises and renewable energy industry tax credits from Form 300, Part II, line 28.

Line 10 - Subtotal

Add lines 8 and 9. This is the amount of tax to which the total amount of tax credits claimed by the taxpayer may be applied.

Line 11 - Nonrefundable Tax Credits

Enter the allowable nonrefundable tax credit amount from Form 300, Part II, line 52. This amount cannot be larger than the amount on line 10.

• Enterprise Zone Credit. Taxpayers located in a former enterprise zone prior to June 30, 2011, may qualify to claim a second or third year credit for qualified employment positions. Complete Form 304 to claim this tax credit.

- Environmental Technology Facility Credit. This tax credit is for costs incurred in constructing a qualified environmental technology manufacturing, producing, or processing facility as described in ARS § 41-1514.02. Complete Form 305 to claim this tax credit.
- Military Reuse Zone Credit. This tax credit is for net increases in employment of full-time employees working in a military reuse zone established under Arizona law. Complete Form 306 to claim this tax credit.
- Credit for Increased Research Activities. This tax credit is for taxpayers who incur qualified research expenses for research conducted in Arizona. The credit applies to taxable years beginning from and after December 31, 2000. A portion of the excess credit claimed for taxable years beginning from and after December 31, 2009, may be refundable with approval from the Arizona Commerce Authority. Be sure to include only the nonrefundable portion on line 11. Complete Form 308 to claim this tax credit.
- **Pollution Control Credit.** This tax credit is for expenses incurred during the taxable year to purchase real or personal property used in the taxpayer's trade or business in Arizona to control or prevent pollution. Complete Form 315 to claim this tax credit.
- Credit for Taxes Paid for Coal Consumed in Generating Electrical Power. This tax credit is for a percentage of the amount paid by the seller or purchaser as transaction privilege tax or use tax for coal sold to the taxpayer that is consumed in the generation of electrical power in Arizona. "Amount paid by the seller or purchaser as transaction privilege tax or use tax" means that the Arizona transaction privilege tax was passed through to the taxpayer by the seller as an added charge or that the seller collected the Arizona use tax from the taxpayer or that the taxpayer paid the Arizona use tax to the department. Complete Form 318 to claim this tax credit.
- Credit for Solar Hot Water Heater Plumbing Stub Outs and Electric Vehicle Recharge Outlets. This tax credit is for the installation of solar hot water heater plumbing stub outs and electric vehicle recharge outlets in houses or dwelling units constructed by the taxpayer. The houses or dwelling units must be located in Arizona. Complete Form 319 to claim this tax credit.
- **Credit for Employment of TANF Recipients.** This tax credit is for net increases in qualified employment of Arizona resident recipients of the federal Temporary Assistance for Needy Families. Complete Form 320 to claim this tax credit.
- Agricultural Pollution Control Equipment Credit. This tax credit is for expenses incurred during the taxable year to purchase tangible personal property that is primarily used in the taxpayer's business in Arizona to control or prevent agricultural pollution. Complete Form 325 to claim this tax credit.
- **Credit for Donation of School Site.** This tax credit is for the donation of real property and improvements to an Arizona school district or Arizona charter school for use as a school or as a site for the construction of a school. Complete Form 331 to claim this tax credit.

- **Credits for Healthy Forest Enterprises.** These tax credits are for net increases in qualified employment positions in a healthy forest enterprise and net training and certifying costs. Use Form 332 to claim these tax credits.
- **Credit for Employing National Guard Members.** This credit is for employers who have an employee that is a member of the Arizona National Guard if the employee is placed on active duty. Use Form 333 to claim this tax credit.
- Motion Picture Credits. Motion picture production companies that produce motion pictures, commercials, music videos, or television series completely or partially in Arizona may claim a transferable income tax credit for production costs. To qualify, productions must have been preapproved by the Arizona Commerce Authority by December 31, 2010. Use Form 334 to claim this tax credit.
- Credit for Corporate Contributions to School Tuition Organizations. This credit is for corporations who make contributions to school tuition organizations which provide scholarships and tuition grants to children attending qualified nongovernmental schools. Use Form 335 to claim this tax credit.
- Credit for Solar Energy Devices Commercial and Industrial Applications. This credit is available to taxpayers that install solar energy devices for commercial, industrial, or any other nonresidential purpose in the taxpayer's trade or business located in Arizona. The taxpayer or an exempt organization may transfer the credit to a third party that either financed, installed, or manufactured the qualifying solar energy device. Use Form 336 to claim this tax credit.
- Credit for Water Conservation System Plumbing Stub Outs. The credit for water conservation system plumbing stub outs has expired. This credit may not be claimed for taxable years ending after December 31, 2011. However, any credit carryover established in calendar year 2011 and prior will be allowed for not more than five consecutive taxable years. Use Form 337 to figure any allowable credit carryover.
- Credit for Corporate Contributions to School Tuition Organizations for Displaced Students or Students With Disabilities. This tax credit is for corporations who make contributions to school tuition organizations that provide scholarships and tuition grants to qualifying children attending qualified nongovernmental schools. Use Form 341 to claim this tax credit.
- **Renewable Energy Production Tax Credit.** This tax credit is for taxpayers that produce electricity using qualified energy resources. Approval by the Department of Revenue is required prior to claiming this tax credit. Use Form 343 to claim this tax credit.
- Solar Liquid Fuel Credit. This tax credit is for taxpayers that increase research activities related to solar liquid fuel. Additional credits will become available in 2016 for production and delivery system costs. Use Form 344 to claim this tax credit.
- **Credit for New Employment.** This tax credit is for taxpayers that have net increases in employment. The credit limit is administered by the Arizona Commerce Authority. Use Form 345 to claim this tax credit.

- Additional Credit for Increased Research Activities for Basic Research Payments. This tax credit is for taxpayers that make qualified basic research payments for research conducted in Arizona. Approval by the Department of Revenue is required prior to claiming this tax credit. Use Form 346 to claim this tax credit.
- Credit for Qualified Health Insurance Plans. This tax credit is for employers that provide qualified health insurance plans or contribute to health savings accounts for its employees who are Arizona residents. Use Form 347 to claim this tax credit.

Complete the appropriate credit forms for each credit. Attach the completed credit forms to the tax return with Form 300.

Line 12 - Credit Type

Indicate which nonrefundable tax credits were claimed on line 11 by writing the applicable form number(s) in the space provided.

| Nonrefundable Income Tax Credit | | |
|---|-----|--|
| Enterprise Zone Credit | 304 | |
| Environmental Technology Facility Credit | 305 | |
| Military Reuse Zone Credit | 306 | |
| Credit for Increased Research Activities | 308 | |
| Pollution Control Credit | 315 | |
| Credit for Taxes Paid for Coal Consumed in Generating Electrical Power | 318 | |
| Credit for Solar Hot Water Heater Plumbing Stub Outs and Electric Vehicle Recharge Outlets | 319 | |
| Credit for Employment of TANF Recipients | 320 | |
| Agricultural Pollution Control Equipment Credit | 325 | |
| Credit for Donation of School Site | 331 | |
| Credits for Healthy Forest Enterprises | 332 | |
| Credit for Employing National Guard Members | 333 | |
| Motion Picture Credits | 334 | |
| Credit for Corporate Contributions to School Tuition Organizations | 335 | |
| Credit for Solar Energy Devices - Commercial and Industrial Applications | 336 | |
| Credit for Water Conservation System Plumbing Stub Outs | 337 | |
| Credit for Corporate Contributions to School Tuition Organizations for Displaced Students or Students With Disabilities | 341 | |
| Renewable Energy Production Tax Credit | 343 | |
| Solar Liquid Fuel Credit | 344 | |
| Credit for New Employment | 345 | |
| Additional Credit for Increased Research Activities for Basic Research Payments | 346 | |
| Credit for Qualified Health Insurance Plans | 347 | |

Line 13 - Arizona Tax Liability

Subtract line 11 from line 10. Line 13 cannot be a negative amount.

Line 14 - Clean Elections Fund Tax Credit

A taxpayer may claim a tax credit on the 2012 tax return for:

- A donation made directly to the Clean Elections Fund during the taxable year 2012, but before August 2, 2012; and/or
- A donation made to the Clean Elections Fund on the taxpayer's 2011 tax return that was filed before August 2, 2012.

The 2012 tax credit is equal to the amount of the donation(s) made before August 2, 2012, but cannot exceed twenty percent of the tax on line 13 or six hundred seventy dollars, whichever is higher. The tax credit is nonrefundable and cannot be carried forward.

| Calculation of 2012 Clean Elections Fund Tax Credit | | | | | |
|---|--|----|-----|----|--|
| 1. | Enter the amount donated directly to the fund during the taxable year 2012 but before August 2, 2012, PLUS the amount donated to the fund with the 2011 Form 120A filed before August 2, 2012. | \$ | | 00 | |
| 2. | Enter tax from 2012 Form 120A, line 13. | \$ | | 00 | |
| 3. | Multiply amount on line 2 by 20 percent (.20). | \$ | | 00 | |
| 4. | | \$ | 670 | 00 | |
| 5. | Enter the larger of line 3 or line 4. | \$ | | 00 | |
| 6. | Enter the smaller of line 1, line 2, or line 5 here and on 2012 Form 120A, line 14. | \$ | | 00 | |

Tax Payments

Line 16 - Refundable Tax Credits

Check the box(es) marked 308 and/or 342 to indicate which of these tax credits the taxpayer is claiming. Enter the amount of the credit claimed on line 16.

Credit for Increased Research Activities. A portion of this tax credit is refundable for qualified taxpayers. The refund is limited to 75% of the excess credit, which is the current year's credit less the current year's tax liability, not to exceed the amount approved by the Arizona Commerce Authority. Attach your "Certificate of Qualification" from the Arizona Commerce Authority and Form 308 to your return. Enter the amount from Form 308, Part VI, line 46.

Credit for Renewable Energy Industry. This tax credit is for expanding or locating qualified renewable energy operations in Arizona and is refundable in five equal annual installments. Preapproval and postapproval are required through the Arizona Commerce Authority. Attach your "Certificate of Qualification" from the Arizona Commerce Authority and Form 342 to your tax return to claim this credit. Enter the amount from Form 342, Part VI, line 18.

If you are claiming both tax credits, check both boxes and add the amounts from the credit forms together and enter the total on line 16.

Line 17 - Extension Payment

Enter the amount of the extension payment made by check or money order with Form 120EXT or made over the internet at www.aztaxes.gov.

Line 18 - Estimated Tax Payments

Enter the total amount of estimated tax payments made during the taxable year (including the application of overpayment from 2011).

Line 19 - Total Payments

Add lines 16, 17 and 18. Enter the total.

NOTE FOR CLAIM OF RIGHT RESTORATION: If the tax for the taxable year 2012 was computed under the provisions for a claim of right restoration, line 19 also includes the credit for the tax reduction for prior taxable year(s). See Arizona Corporate Tax Procedure CTP 95-3 for further information. Write "ARS § 43-1130.01" and the total amount of the tax reduction for prior taxable year(s) in the space to the left of the total payment amount entered on line 19. The amount entered on line 19 is the total of lines 16, 17 and 18 and the tax reduction for prior taxable year(s). Attach a schedule computing the tax reduction for the prior taxable year(s).

Computation of Total Due or Overpayment

Line 20 - Balance of Tax Due

If the amount on line 15 is **larger** than the amount on line 19, there is a balance of tax due. Subtract line 19 from line 15 and enter the difference.

Line 21 - Overpayment of Tax

If the amount on line 19 is **larger** than the amount on line 15, there is an overpayment of tax. Subtract line 15 from line 19 and enter the difference.

Line 22 - Penalty and Interest

Calculate any penalty and interest due as a result of late filing, late payment of tax or extension underpayment of tax. Calculate interest on the amount shown on line 20 at the prevailing rate. The interest period is from the original due date of the return to the payment date. See the "Penalties and Interest" section beginning on page 2 of these instructions.

Do not include or enter the amount from Form 220.

Line 23 - Estimated Tax Underpayment Penalty

The taxpayer does not have to complete Form 220, *Underpayment* of *Estimated Tax by Corporations*, if the taxpayer made its estimated tax payments based on either of the following methods:

- An amount equal to 90 percent of the current taxable year's tax liability (reduced by refundable tax credits and claim of right adjustments, if applicable), paid in four equal installments; or
- An amount equal to 100 percent of the taxpayer's tax liability (reduced by refundable tax credits and claim of right adjustments, if applicable) for the prior taxable year, paid in four equal installments.

The department will compute the estimated tax underpayment penalty based on either of these methods and notify the taxpayer of any amount due. If the taxpayer elects to have the department compute the penalty, do not check box 23**A** or enter an amount on line 23.

The taxpayer must complete Form 220, even though no penalty is due, if it made its estimated tax payments based on any of the following methods:

- The annualized income installment method; or
- The adjusted seasonal installment method; or
- The taxpayer is a large corporation that computed its first required installment based on the taxpayer's tax liability for the prior taxable year.

Enter the total penalty from Form 220, Part C, line 37. Attach the completed Form 220 to the return **and** check box 23**A**.

Line 24 - Total Due

If the taxpayer had a balance of tax due on line 20, add lines 20, 22, and 23, and enter the total on line 24. This is the total amount due. Payments can be made via check, electronic check, money order, or credit card.

Check or Money Order

Make checks payable to Arizona Department of Revenue. Write the taxpayer's EIN on the front of the check or money order. Include the check or money order with the return.

238

Internet Payments

Corporate taxpayers must be licensed by the Department of Revenue before they can register to pay taxes online. Visit www.aztaxes.gov to register and make payments over the internet.

Electronic payment from checking or savings account

Payments can be made electronically from a checking or savings account. Visit www.aztaxes.gov and choose the e-check option. There is no fee to use this method. This payment method will debit the amount from the specified checking or savings account on the date specified. If an electronic payment is made from a checking or savings account, a confirmation number will be generated. Please keep this confirmation number as proof of payment.

Credit card payment

Payments can be made via American Express, Discover, MasterCard or VISA credit cards. Visit www.aztaxes.gov and choose the credit card option. This will take you to the website of the credit card payment service provider. The service provider will charge a convenience fee based on the amount of the tax payment. The service provider will disclose the amount of the convenience fee during the transaction and the option to continue or cancel the transaction will be presented. If you accept the convenience fee and complete the credit card transaction, a confirmation number will be generated. Please keep this confirmation number as proof of payment.

Line 25 - Overpayment

If the taxpayer had an overpayment of tax on line 21, subtract the total of lines 22 and 23 from line 21. Enter a positive difference on line 25. This is the total overpayment. If the difference is negative, enter the difference as a positive number on line 24.

Line 26 - Overpayment Applied to Estimated Tax

The taxpayer may apply part or all of an overpayment reported on line 25 as a 2013 estimated tax payment. Enter the applicable amount on line 26.

Line 27 - Refund

Subtract line 26 from line 25 and enter the difference. This is the net refund amount.

Schedule A - Additions to Taxable Income

On lines A1 through A10 of Schedule A, enter all income taxable under Arizona law that is exempt for federal tax purposes. Also, enter all deductions allowed under federal law that are not allowed under Arizona law.

Line A1 - Total Federal Depreciation

Enter total amount of depreciation deducted on the federal return. Do not include depreciation included on line A8.

Line A2 - IRC § 179 Expense in Excess of Allowable Amount

Enter the amount of IRC § 179 expense deducted on the federal return that exceeds \$25,000.

Line A3 - Taxes Based on Income

Enter the amount of taxes based on income paid to states (including Arizona), to foreign governments, or to their political subdivisions included in federal taxable income.

Line A4 - Interest on Obligations

Enter the amount of federally tax exempt interest income on obligations of any state or foreign government, or their political subdivisions (except Arizona).

All taxpayers, except financial institutions as defined in ARS § 6-101, must reduce the amount of interest income by certain expenses. Reduce the amount of interest income by the amount of any interest on indebtedness and other related expenses incurred or continued to purchase or carry those obligations that were not otherwise deducted or subtracted in the computation of Arizona gross income.

Line A5 - Federal Special Deductions

Enter the special deductions claimed on the federal tax return for dividends received pursuant to IRC §§ 243, 244, and 245.

Line A6 - Federal Net Operating Loss

Enter the federal net operating loss deduction claimed on the federal tax return.

Line A7 - Domestic International Sales Corporations

Enter commissions, rentals, and other amounts paid or accrued to a Domestic International Sales Corporation (DISC) controlled by the payor corporation. Make this adjustment if the DISC does not have to report its taxable income to Arizona because its income is not derived from or attributable to sources within Arizona. "Control" means direct or indirect ownership or control of 50 percent or more of the voting stock of the DISC by the payor corporation.

No addition is required if the DISC transactions comply with the IRC § 994 inter-company pricing provisions.

Line A8 - Capital Investment by Certified Defense Contractor

• Federal Depreciation or Deduction for Cost of Capital Investment

If the taxpayer was a certified defense contractor that previously elected to amortize capital investments in accordance with ARS § 43-1024, enter the amount of IRC § 167 depreciation or IRC § 179 expense deducted in calculating federal taxable income that was not already included on line A1. This adjustment must continue until the property is completely depreciated, otherwise disposed of, or the taxpayer opts out of the election. This adjustment should not be made for property placed in service after the certification expired.

• Gain on Sale of Capital Investment

Enter the amount of gain from the sale or other disposition of a capital investment which a certified defense contractor elected to amortize pursuant to ARS § 43-1024.

Line A9 - Additions Related to Arizona Tax Credits

Enter on line A9 the following additions to federal taxable income that are related to Arizona tax credits. Attach a schedule detailing these additions.

A. Environmental Technology Facility Credit

• Excess Federal Depreciation or Amortization

Enter the excess of depreciation or amortization computed on the federal basis of the facility over depreciation or amortization computed on the Arizona adjusted basis of the facility. Make this adjustment for the facility for which the taxpayer claimed a tax credit under ARS § 43-1169.

• Excess in Federal Adjusted Basis

Enter the amount by which the federal adjusted basis of the facility exceeds the Arizona adjusted basis of the facility. Make this adjustment if the facility or any component of the facility for which the taxpayer claimed a tax credit under ARS § 43-1169 was sold or otherwise disposed of during the taxable year.

B. Pollution Control Credit

• Excess Federal Depreciation or Amortization

Enter the excess of depreciation or amortization computed on the federal basis of the property over depreciation or amortization computed on the Arizona adjusted basis of the property. Make this adjustment for the property for which the taxpayer claimed a tax credit under ARS § 43-1170.

• Excess in Federal Adjusted Basis

Enter the amount by which the federal adjusted basis of the property exceeds the Arizona adjusted basis of the property. Make this adjustment if the property for which the taxpayer claimed a tax credit under ARS § 43-1170 was sold or otherwise disposed of during the taxable year.

C. Credit for Taxes Paid for Coal Consumed in Generating Electrical Power

Enter the amount of expenses deducted pursuant to the Internal Revenue Code for which the taxpayer claimed the credit for taxes paid for coal consumed in generating electrical power, in Arizona, under ARS § 43-1178. The addition is required for the amount of Arizona transaction privilege taxes and Arizona use taxes included in the computation of federal taxable income for which a tax credit is claimed.

D. Credit for Solar Hot Water Heater Plumbing Stub Outs and Electric Vehicle Recharge Outlets

Enter the amount of expenses deducted in computing federal taxable income for the installation of solar hot water heater plumbing stub outs and electric vehicle recharge outlets for which the taxpayer claimed a tax credit under ARS § 43-1176.

E. Credit for Employment of TANF Recipients

Enter the amount of wage expenses deducted pursuant to the Internal Revenue Code for which the taxpayer claimed a tax credit under ARS § 43-1175.

F. Agricultural Pollution Control Equipment Credit

• Excess Federal Depreciation or Amortization

Enter the excess of depreciation or amortization computed on the federal basis of the property over depreciation or amortization computed on the Arizona adjusted basis of the property. Make this adjustment for the property for which the taxpayer claimed a tax credit under ARS § 43-1170.01.

• Excess in Federal Adjusted Basis

Enter the amount by which the federal adjusted basis of the property exceeds the Arizona adjusted basis of the property.

Make this adjustment if the property for which the taxpayer claimed a tax credit under ARS § 43-1170.01 was sold or otherwise disposed of during the taxable year.

G. Credit for Donation of School Site

Enter the amount deducted pursuant to the Internal Revenue Code representing a donation of a school site for which the taxpayer claimed a tax credit for donation of school site under ARS § 43-1181.

H. Motion Picture Credits

This credit is in lieu of any allowance for deduction of expenses related to the production or related to a transferred credit. Enter the amount of any such expenses that were deducted in computing federal taxable income for which a tax credit was claimed or transferred under ARS § 43-1163.

I. Credit for Corporate Contributions to School Tuition Organizations

Enter the amount deducted in computing federal taxable income as contributions for which a tax credit is claimed under ARS § 43-1183.

J. Credit for Corporate Contributions to School Tuition Organizations for Displaced Students or Students With Disabilities

Enter the amount deducted in computing federal taxable income as contributions for which a tax credit is claimed under ARS § 43-1184.

K. Credit for Qualified Health Insurance Plans

Enter the amount deducted in computing federal taxable income for health insurance premiums or contributions to a health savings account for which a tax credit is claimed under ARS § 43-1185.

Line A10 - Other Additions to Federal Taxable Income

Enter on line A10 the following "other additions" to federal taxable income. Attach a schedule detailing these additions.

A. Excess of Partner's Share of Partnership Taxable Income or Loss

Enter the excess of a partner's share of partnership taxable income included under ARS §§ 43-1401 through 43-1413 over the partner's share of income reported under IRC § 702(a)(8). Enter the excess of a partner's share of partnership losses determined according to IRC § 702(a)(8) over the losses allowable under ARS §§ 43-1401 through 43-1413.

Wholly Arizona partnership - If the amount on Form 165, Schedule K-1(NR), Part II, line 17, column (c), is positive, enter that amount here.

Multistate partnership or partnership with business activity conducted entirely outside Arizona - THE CORPORATION MUST FILE FORM 120.

B. Federal Exploration Expenses

Enter the amount of IRC § 617 exploration expenses in excess of \$75,000 and the amount of such expenses deferred not in excess of \$75,000.

C. Contributions

Enter the amount of IRC § 170 contributions to an educational institution which denies admission, enrollment, or board and room accommodations on the basis of race, color, or ethnic

background. Do not include contributions to institutions primarily established for the education of American Indians.

D. Federal Amortization or Depreciation for Facilities and Equipment Amortized Under Arizona Law

Enter the amount of amortization or depreciation deducted pursuant to the Internal Revenue Code for the following:

- **Pollution Control Devices** if the taxpayer made an election to amortize pursuant to ARS § 43-1129.
- Child Care Facilities if the taxpayer made an election to amortize pursuant to ARS § 43-1130.

E. Expenses and Interest Relating to Income Not Taxed by Arizona

Enter expenses and interest relating to income not taxed by Arizona. Refer to ARS § 43-961(5) or ARS § 43-1121(4).

F. Arizona Income Tax Refunds

Enter the amount of any Arizona income tax refunds received, to the extent that the refunds are not included in Arizona gross income, if a tax benefit was derived by the deduction of the taxes in a prior taxable year.

G. Federal Income Tax Refund

Enter the amount of any federal income tax refund for a prior taxable year that resulted in a tax benefit for Arizona income tax purposes. Include any federal Form 1139 refunds received that resulted in a tax benefit for Arizona tax purposes. This applies to refunds of federal income tax from taxable years beginning before January 1, 1990, in which the federal income tax subtraction was claimed in the computation of Arizona taxable income.

H. Claim of Right Adjustments

• Amounts Repaid in Current Taxable Year

Enter the amount of the deduction claimed under IRC 1341(a)(4), for restoration of a substantial amount held under a claim of right, which was included in the computation of Arizona gross income.

• Excess Federal Capital Loss Carryover Under a Claim of Right Restoration

Enter the amount by which a capital loss carryover allowable pursuant to IRC § 1341(b)(5) exceeds the capital loss carryover allowable pursuant to ARS § 43-1130.01(F).

I. Exclusion of Deduction for Original Issue Discount

Enter the amount of the federally deferred original issue discount previously taken as a deduction for Arizona as a result of Arizona not adopting the provisions of the federal American Recovery and Reinvestment Act of 2009. The taxpayer is required to add back this amount to prevent taking the deduction twice.

Schedule B - Subtractions From Taxable Income

On lines B1 through B11 of Schedule B, enter all income which is exempt from Arizona tax which is taxable under federal law. Also, enter any deduction allowed under Arizona law which is not deductible for federal tax purposes.

Line B1 - Recalculated Arizona Depreciation

Enter the total amount of depreciation allowable pursuant to IRC § 167(a) for the taxable year calculated as if the taxpayer had elected not to claim bonus depreciation for eligible properties for federal purposes. Do not include amortization included on Line B10.

Line B2 - Basis Adjustment for Property Sold or Otherwise Disposed of During the Taxable Year

When property is sold or otherwise disposed of during the taxable year and the taxpayer who has complied with the requirement to add back all depreciation with respect to that property on tax returns for all taxable years beginning from and after December 31, 1999, enter the amount of depreciation that has been allowed pursuant to IRC § 167(a) to the extent that the amount has not already reduced Arizona taxable income in the current or prior years. (Note: The practical effect of this is to allow a subtraction for the difference in basis for any asset for which bonus depreciation has been claimed on the federal return.)

Line B3 - Adjustment for IRC § 179 Expense Not Allowed

Enter the total of 20% of the amount entered on line A2 and 20% of each addition made for IRC \S 179 expense in 2008, 2009, 2010 and 2011.

Line B4 - Dividends From Controlled Domestic Corporations

Enter dividend income received from a domestic corporation owned or controlled, directly or indirectly, by the recipient corporation.

"Control" means direct or indirect ownership or control of 50 percent or more of the voting stock of the payor corporation by the recipient corporation. Dividends shall have the meaning provided in IRC § 316.

NOTE: Do not include IRC § 78 dividend income on line B4.

Line B5 - Foreign Dividend Gross-up

Enter IRC § 78 ("gross-up") dividends.

Line B6 - Dividends From Foreign Corporations

Enter the dividend income received from foreign corporations as defined in ARS § 43-1101(5).

Line B7 - Dividends From DISC

Enter any income from a Domestic International Sales Corporation (DISC) which federal law requires its shareholders to include in income. Refer to IRC § 995.

Line B8 - Interest on U.S. Obligations

Enter the interest on U.S. obligations not taxed by Arizona, but subject to federal tax.

Line B9 - Agricultural Crops Contributed to Charitable Organizations

Enter the amount of the allowable subtraction for qualified crop contributions made during the taxable year to one or more Arizona tax exempt charitable organizations for use in Arizona. Refer to Arizona Individual Income Tax Procedure ITP 12-1 for information on how to determine if the contribution qualifies for the subtraction.

Line B10 - Capital Investment by Certified Defense Contractor

Arizona Amortization of Cost of Capital Investment

If the taxpayer was a certified defense contractor that previously elected to amortize capital investments in accordance with ARS § 43-1024, enter the amount allowed by ARS § 43-1024 that was not already included on line B1, for assets placed in service while certified. This adjustment must continue until the property is completely depreciated, otherwise disposed of, or the taxpayer opts out of the election. This adjustment should not be made for property placed in service after the certification expired.

• Gain on Sale of Capital Investment

Enter the amount of gain included in federal taxable income on the sale or other disposition of a capital investment. Make this adjustment if a certified defense contractor elected to amortize the capital investment pursuant to ARS § 43-1024.

Line B11 - Other Subtractions From Federal Taxable Income

Enter on line B11 the following "other subtractions" from federal taxable income. Attach a schedule detailing these subtractions.

A. Arizona Capital Losses

Enter net capital losses up to \$1,000 which are deductible for Arizona tax purposes but are not deductible for federal tax purposes. Arizona law allows this subtraction for an Arizona capital loss carryover only from taxable years beginning before January 1, 1988.

B. Refunds of Taxes Based on Income

Enter any refunds from states (including Arizona) and from foreign governments or their political subdivisions included in federal taxable income.

C. Excess of Partner's Share of Partnership Income or Loss

Enter the excess of a partner's share of income included under IRC § 702(a)(8) over the income included under ARS §§ 43-1401 through 43-1413. Enter the excess of a partner's share of partnership losses determined according to ARS §§ 43-1401 through 43-1413, over the losses allowable under IRC § 702(a)(8).

Wholly Arizona partnership - If the amount on Form 165, Schedule K-1(NR), Part II, line 17, column (c), is negative, enter that amount here.

Multistate partnership or partnership with business activity conducted entirely outside Arizona - THE CORPORATION MUST FILE FORM 120.

D. Expense Recapture, Mine Explorations

Enter any expense recapture for mine exploration expenses included in income under federal law (see IRC § 617).

E. Deferred Exploration Expenses

Arizona law allows a subtraction for exploration expenses added to Arizona gross income on line A10, item B (refer to ARS § 43-1121(8)). The taxpayer claims the subtraction on a ratable basis as the units of produced ores or the minerals discovered or explored by reason of such expenditures are sold. Refer to Arizona Administrative Code rule AAC R15-2D-305 for detailed information regarding additional requirements.

Treat property sold in the same manner and on the same basis as other property held for the production of income. Refer to ARS § 43-1021(7) or to ARS § 43-1022(11).

F. Exploration Expenses; Oil, Gas or Geothermal Resources

Enter exploration expenses related to exploration of oil, gas, or geothermal resources. Compute the expenses in the same manner and on the same basis as a deduction for mine exploration under IRC § 617. The computation is subject to certain adjustments shown above for line A10, item B, and line B11, items D and E. Refer to Arizona Administrative Code rule AAC R15-2D-305 for detailed information regarding additional requirements.

G. Arizona Amortization of Facilities and Equipment

• Pollution Control Devices

Any taxpayer may choose to amortize the adjusted basis of any device, machinery, or equipment used for collection and control of the source of atmospheric and water pollutants and contaminants. The taxpayer may take the subtraction over a period of 60 months.

If a taxpayer chooses not to amortize pollution control devices over a period of 60 months, the taxpayer may take a deduction for depreciation computed under IRC § 167.

Refer to Arizona Administrative Code rule AAC R15-2D-306 for detailed information regarding additional requirements.

• Cost of Child Care Facilities

Any taxpayer operating a childcare facility for profit may elect to subtract any expenditure made to purchase, construct, renovate, or remodel the facilities or equipment. The taxpayer may take the subtraction ratably over 60 months beginning with the month in which the taxpayer places the property in service.

Any taxpayer operating a childcare facility within Arizona, primarily for its employees' children, may elect to subtract expenditures made to acquire, construct, renovate, or remodel the facilities or equipment. The taxpayer may take the subtraction over a period of 24 months, beginning with the month in which the taxpayer places the property in service.

The amortization is in lieu of federal depreciation or amortization on the facilities.

Refer to Arizona Administrative Code rule AAC R15-2D-307 for detailed information regarding additional requirements.

H. Interest on Federally Taxable Arizona Obligations

Enter the amount of interest income received on obligations of the State of Arizona, or any of its political subdivisions, included in federal taxable income. Omit interest income received on obligations of the State of Arizona, or any of its political subdivisions, exempt from federal taxation and not included in Arizona gross income. Corporations should not make this adjustment on the corporation's Arizona tax return for such income included in the corporate partner's share of partnership income (loss). The partnership makes this adjustment on Form 165. The adjustment to Arizona basis from Form 165, Schedule K-1(NR), Part II, line 17, already includes this adjustment.

I. Expenses and Interest Relating to Tax Exempt Income

Enter expenses and interest relating to tax exempt income disallowed pursuant to IRC § 265 in the computation of Arizona gross income. Effective for taxable years beginning from and after December 31, 1996, this subtraction applies only to financial institutions as defined in ARS § 6-101.

J. Employer Contributions to Medical Savings Accounts

Enter the amount of contributions made by the taxpayer during the taxable year to medical savings accounts established on behalf of the taxpayer's employees as provided by ARS § 43-1028. The subtraction is allowed for such contributions to the extent that the contributions are not deductible by the taxpayer under the Internal Revenue Code.

K. Expenses Related to Certain Federal Tax Credits

Enter the amount of wages or salaries paid or incurred by the taxpayer for the taxable year not deducted in the computation of Arizona gross income if the taxpayer received certain federal tax credits. The specific federal tax credits are the work opportunity credit, the empowerment zone employment credit, the credit for employer-paid social security taxes on employee cash tips, and the Indian employment credit.

L. Claim of Right Adjustment

Enter the amount by which an Arizona capital loss carryover allowable pursuant to ARS § 43-1130.01(F), exceeds the federal capital loss carryover allowable pursuant to IRC § 1341(b)(5).

M. Deferred Deduction for Original Issue Discount

Enter the subtraction to income resulting from Arizona not adopting the federal deferral of deduction for original issue discount issued in debt-for-debt exchanges elected by the taxpayer under IRC § 108(i). In those years when the Internal Revenue Code permits this deduction, "other additions" will include an addition to income to prevent the taxpayer from taking the deduction twice.

N. Inclusion of Discharge of Indebtedness Income

If the taxpayer included the discharge of indebtedness income in Arizona income in the year deferred federally (2009 or 2010), then when the income is included federally, the taxpayer is allowed a subtraction to avoid the income being taxed twice. Enter the amount of the federal inclusion.

Schedule C - Additional Information

Complete lines C1 through C6. Continue the answers on a separate sheet of paper if the answers are lengthy.

Question C3: List the name, title and telephone number of the individual who Department of Revenue employees may contact to schedule an audit of this return. Confidential information may be disclosed to a principal officer, any person designated by a principal officer, any person designated in a resolution by the corporate board of directors or other similar governing body, or to an individual designated as an authorized representative in a valid power of attorney. IF THIS INDIVIDUAL IS NOT A PRINCIPAL OFFICER, OR IS NOT DESIGNATED AS AN AUTHORIZED REPRESENTATIVE IN A VALID POWER OF ATTORNEY, THE TAXPAYER UNDERSTANDS AND AGREES THAT CONFIDENTIAL INFORMATION MAY BE DISCLOSED TO THIS INDIVIDUAL.

Certification

One or more of the following officers (president, treasurer, or any other principal officer) must sign the return.

Paid preparers: Sign and date the return. Complete the firm name and address lines (the preparer's name and address, if self-employed). Enter the preparer's TIN, which is the firm's EIN or the individual preparer's social security number.

THIS PAGE INTENTIONALLY LEFT BLANK

Corporation Estimated Tax Payment

This estimated payment is for taxable year ending <u>MM_DD_YYYY</u>.

| Check box if: This is the first year you a | re filing a tax return under this name and EIN $$ [| | | |
|---|--|-------|--------------|-----------------------------|
| Name, address, or EIN has changed \square | | | | |
| If EIN has changed, list prior number | | | | closed amount |
| | | | is payn | nent number |
| Name of firm - exactly as it will appear on the | return | | Employer ide | entification number (EIN) |
| 1 | | | | |
| Address - number and street or PO Box | | | Business tel | ephone number |
| 2 | | | () | |
| Address continued | | REVEN | NUE USE ONLY | . DO NOT MARK IN THIS AREA. |
| 2 | | | | |
| City | State ZIP code | 1 | | |
| 3 | | | | |
| You must round your estimated payment to | a whole dollar (no cents). | | | |
| PAYMENT | | | | |
| ENCLOSED \$ | .00 | | | |
| | Make check payable to: Arizona Department of Revenue Include EIN on Payment. | L | | |
| Mail to: | Arizona Department of Revenue PO Box 29085 Phoenix, AZ 85038-9085 | | | |

NOTE: To ensure proper application of this payment, this form must be completed in its entirety.

General Instructions

| Obtain additional information or assistant the numbers listed below: | ce by calling one of |
|--|----------------------|
| Phoenix | (602) 255-3381 |
| From area codes 520 and 928, toll-free | (800) 352-4090 |

| Hearing impaired TDD user | |
|--|----------------|
| Phoenix | (602) 542-4021 |
| From area codes 520 and 928, toll-free | (800) 397-0256 |
| | |

Obtain tax rulings, tax procedures, tax forms and instructions, and other tax information by accessing the department's Internet home page at www.azdor.gov.

Who Should Use Form 120ES

ARIZONA FORM 120FS

This form should be used by entities filing Forms 99T, 120, 120A, and 120S that are required to make Arizona estimated tax payments. Payments can be made via check, electronic check, money order, or credit card. The taxpayer should not use Form 120ES if the taxpayer makes its required installments of estimated tax by electronic funds transfer (EFT) or over the internet. Visit www.aztaxes.gov to register and make payments via the internet.

S corporations and partnerships must use Form 140ES to make voluntary estimated tax payments on a composite basis on behalf of nonresident individual shareholders or nonresident individual partners participating in the filing of a composite return on Form 140NR.

Refer to Arizona Individual Income Tax Ruling ITR 97-1 for additional information regarding composite returns.

Estimated Tax Payments by Electronic Funds Transfer

Refer to ARS § 42-1129 and the related Arizona Administrative Code rules (AAC R15-10-301 through R15-10-307) for detailed information regarding electronic funds transfer.

Taxpayers whose Arizona corporate income tax liability for the preceding taxable year was \$20,000 or more must make Arizona corporate estimated tax payments via the electronic funds transfer program. If the taxpayer makes its estimated tax payments by electronic funds transfer (EFT), the taxpayer should not submit Form 120ES to the department.

NOTE: Taxpayers required to make corporate estimated payments via EFT that fail to do so will be subject to a penalty of 5% of the amount of the payment not made by EFT. See ARS § 42-1125(O).

Taxpayers required to make estimated tax payments via electronic funds transfer must complete the department's electronic funds transfer authorization agreement at least 30 days prior to initiation of the first applicable transaction. Taxpayers whose Arizona corporate income tax liability for the preceding taxable year was less than \$20,000 may elect voluntary participation in the electronic funds transfer program. Voluntary participants in the program must complete the department's electronic funds transfer authorization agreement at least 30 days prior to the first applicable transaction.

Estimated Tax Payments via the Internet

Taxpayers must be licensed by the Department of Revenue before they can register to pay taxes online. Visit www.aztaxes.gov to register and make estimated tax payments over the internet. If the taxpayer makes its estimated tax payments via the internet, the taxpayer should not submit Form 120ES to the department.

Electronic payment from checking or savings account

Estimated tax payments can be made electronically from a checking or savings account. Visit www.aztaxes.gov and choose the e-check option. There is no fee to use this method. This payment method will debit the amount from the specified checking or savings account on the date specified. If an electronic payment is made from a checking or savings account, a confirmation number will be generated. Please keep this confirmation number as proof of payment.

Credit card payment

Estimated tax payments can be made via American Express, Discover, MasterCard or VISA credit cards. Visit www.aztaxes.gov and choose the credit card option. This will take you to the website of the credit card payment service provider. The service provider will charge a convenience fee based on the amount of the tax payment. The service provider will disclose the amount of the convenience fee during the transaction and the option to continue or cancel the transaction will be presented. If you accept the convenience fee and complete the credit card transaction, a confirmation number will be generated. Please keep this confirmation number as proof of payment.

Who is Required to Make Estimated Tax Payments

Entities filing Forms 99T, 120, 120A, and 120S that expect an Arizona tax liability for the taxable year of at least \$1,000 are required to make Arizona estimated tax payments.

A unitary group of corporations filing a combined return on Form 120 must make estimated tax payments on a combined basis. Therefore, a unitary group, as a single taxpayer, must make estimated tax payments if its Arizona tax liability for the taxable year is at least \$1,000.

An Arizona affiliated group filing a consolidated return pursuant to ARS § 43-947 on Form 120 must make estimated tax payments on a consolidated basis. Therefore, an Arizona affiliated group, as a single taxpayer, must make estimated tax payments if its Arizona tax liability for the taxable year is at least \$1,000.

When to Make Estimated Tax Payments

Calendar year and fiscal year basis taxpayers are required to make their Arizona corporate estimated tax payments by the 15th day of the 4th, 6th, 9th, and 12th months of the taxable year. If the installment due date falls on a weekend or legal holiday, the payment is considered timely if made on the next business day.

Computation of Required Installments of Estimated Tax on Form 120W

Taxpayers should use Form 120W, *Estimated Tax Worksheet for Corporations*, to compute the amount of the required installments of estimated tax.

Underpayment of Required Installments of Estimated Tax

If the taxpayer is required to make Arizona corporate estimated tax payments, a penalty will be imposed on any required installment that is late or underpaid.

Recomputing Required Installments of Estimated Tax

If the taxpayer, after paying one or more required installments of estimated tax, finds that its tax liability for the taxable year will be more or less than originally estimated, the taxpayer should recompute its required installments. If earlier installments were underpaid, the taxpayer may be subject to a penalty for underpayment of estimated tax.

If a new estimate is made, the required installments payable on or after the date of the new estimate should be adjusted. An immediate "catch-up" payment should be made to reduce the amount of any penalty resulting from the underpayment of any earlier installments, whether caused by a change in estimate, failure to make a payment, or a mistake.

Completing Form 120ES

Complete the form in its entirety to ensure the proper application of the estimated tax payment.

Enter the following information on Form 120ES:

- ending date of the taxable year for which the payment is made;
- sequence number of the estimated tax payment;
- taxpayer name, address and employer identification number (EIN) as it will appear on the tax return;
- amount of the estimated tax payment (in whole dollars).

Check the applicable box on the form if the estimated tax payment applies to a taxable year for which:

- the taxpayer will file an initial return under the name and EIN listed; or
- the name, address or EIN listed is different from the name, address or EIN under which the preceding taxable year's return was filed. If the EIN has changed, list the prior EIN.

Rounding Dollar Amounts

Taxpayers must round amounts to the nearest whole dollar. If 50 cents or more, round up to the next dollar. If less than 50 cents, round down.

Application for Automatic Extension of Time to File Corporation, Partnership, and Exempt Organization Returns

For the
calendar year 2012 or
fiscal year beginning MMD,DIY,Y,Y,Y and ending MMD,DIY,Y,Y,Y)

Check box if: This is the first tax return filed under this name and EIN Name, address, or EIN has changed I If EIN has changed, list prior number _

| | · · · · | | Employer i | dentification number (EIN) |
|-----------------|--|------------|------------|----------------------------|
| Please | Name | | | |
| Туре | Number and street or PO Box | | Business t | elephone number |
| or | | | () | |
| Print | City or town, state, and ZIP code | REVENUE US | E ONLY. DO | NOT MARK IN THIS AREA. |
| | | | | |
| Check t | ype of return to be filed: | | | |
| Form 120 | Form 120A Form 120S Form 99T Form 99 Form 165 | | | |
| All applic | cations for an extension of time to file must be postmarked on or before the | | | |
| original d | ue date of the return unless the original due date falls on Saturday. Sunday, or a | | | |
| legal holi | iday. In that case, the application must be postmarked on or before the business | Q1 | | 66 |
| day follow | wing such Saturday, Sunday, or legal holiday. | | | 66 |

S corporations and partnerships: Use Form 204 to request an extension of time to file a composite return for nonresident individual shareholders or nonresident individual partners on Form 140NR.

AN ARIZONA EXTENSION CANNOT BE GRANTED FOR MORE THAN SIX MONTHS BEYOND THE ORIGINAL DUE DATE OF THE RETURN. ARIZONA WILL ACCEPT A VALID FEDERAL EXTENSION FOR THE SAME PERIOD OF TIME COVERED BY THE FEDERAL EXTENSION. THE FEDERAL EXTENSION FOR PARTNERSHIPS IS <u>FIVE</u> MONTHS.

Check one:

ARIZONA FORM

120EXT

Form 120, Form 120A, Form 120S, Form 99T, Form 99: This is a request for an automatic six-month extension of time until <u>MM_DD_YYYY</u>, to file the tax return for the taxable year ending <u>MM_DD_YYYY</u>.

Form 165 only: This is a request for an automatic five-month extension of time until <u>MM_DD_YYYY</u>, to file the tax return for the taxable year ending <u>MM_DD_YYYY</u>.

A federal extension will be used to file this tax return. This form is being used to transmit the Arizona extension payment.

Extension Payment Computation (For Forms 120, 120A, 120S, and 99T only)

| 1 | Amount of tax for the taxable year. See instructions | 1 | 00 |
|---|--|---|----|
| 2 | Less estimated tax payments | 2 | 00 |
| | Balance of tax - line 1 less line 2 | 3 | 00 |
| 4 | Enter amount of payment enclosed. See instructions | 4 | 00 |
| | | | |

| Make check payable to: | ARIZONA DEPARTMENT OF REVENUE. Include EIN on Payment. |
|--------------------------------------|--|
| Send application and payment to: | Arizona Department of Revenue, PO Box 29085, Phoenix AZ 85038-9085 |
| Send application without payment to: | Arizona Department of Revenue, PO Box 29079, Phoenix AZ 85038-9079 |

THE TAXPAYER WILL BE LIABLE FOR THE EXTENSION UNDERPAYMENT PENALTY IF AT LEAST 90 PERCENT OF THE TAX LIABILITY DISCLOSED BY THE RETURN HAS NOT BEEN PAID BY THE ORIGINAL DUE DATE OF THE RETURN. TAXPAYERS SUBJECT TO THE EXTENSION UNDERPAYMENT PENALTY ARE NOT SUBJECT TO THE LATE PAYMENT PENALTY PRESCRIBED BY A.R.S. § 42-1125(D). INTEREST ACCRUES ON ANY ADDITIONAL TAX DUE FROM THE ORIGINAL DUE DATE OF THE RETURN UNTIL PAID.

SIGNATURE AND VERIFICATION

Under penalties of perjury, I declare that I have examined this form, including accompanying schedules and statements, and to the best of my knowledge and belief, it is true, correct, and complete; and that I am authorized to prepare this form.

| Signature of officer or agent | Title | Date |
|-------------------------------|-----------------------|-------------|
| | () | |
| Printed Name | Business Phone Number | Agent's TIN |

THIS PAGE INTENTIONALLY LEFT BLANK

2012 Application for Automatic Extension of Time to File Corporation, Partnership, and Exempt Organization Returns

| ce by calling one of |
|----------------------|
| (602) 255-3381 |
| (800) 352-4090 |
| |
| (602) 542-4021 |
| |

From area codes 520 and 928, toll-free (800) 397-0256 Obtain tax rulings, tax procedures, tax forms and instructions, and other tax information by accessing the department's Internet home page at www.azdor.gov.

General Instructions

Use of Form

- Use Form 120EXT only to apply for an extension of time to file Forms 99, 99T, 120, 120A, 120S, and 165.
- Nonprofit medical marijuana dispensary organized or taxed as an S corporation: File one Form 120EXT to apply for an Arizona extension to file Form 99. File a second Form 120EXT to apply for an Arizona extension of time to file Form 120S. A valid federal extension may be used to file Form 120S, but cannot be used to file Form 99. No extension payment is due.
- Nonprofit medical marijuana dispensary organized or taxed as a partnership: File one Form 120EXT to apply for an Arizona extension to file Form 99. File a second Form 120EXT to apply for an Arizona extension of time to file Form 165. A valid federal extension may be used to file Form 165, but cannot be used to file Form 99.
- *Form 120S and Form 165 filers:* Use Form 204 to apply for an extension of time to file a composite return for nonresident individual shareholders or nonresident individual partners on Form 140NR.
- The department may grant an automatic Arizona extension if: (a) the taxpayer pays at least 90 percent of the tax liability by the original due date of the return, and (b) Form 120EXT is postmarked or received by the original due date of the return. The extension application will be denied if the extension application is postmarked after the original due date of the return. A copy of Form 120EXT will be returned to the taxpayer only if the extension application is denied.

NOTE: The automatic extension for partnerships filing Form 165 is five months. Refer to Arizona Partnership Tax Ruling PTR 09-1.

- The taxpayer must use Form 120EXT to remit an extension payment via check or money order, whether the taxpayer uses a valid federal extension or requests an Arizona extension. Internet payments can be made by electronic check or credit card at www.aztaxes.gov and do not require the filing of this form, unless the taxpayer is requesting an Arizona extension.
- Form 120EXT or a valid federal extension provides an extension of time to file, but does not provide an extension of time to pay.

Acceptance of Federal Extension

Generally, the taxpayer can use a valid federal extension rather than applying for an Arizona extension. The taxpayer must pay at least 90 percent of the tax liability by the original due date of the return. Refer to the instructions for line 1 (extension payment computation) for further information on the payment amount. A taxpayer that uses a federal extension of time to file must use Form 120EXT to remit an extension payment via check or money order. Mail Form 120EXT and the extension payment to the payment address shown on the form.

- **NOTE:** Federal extensions are valid for a period of time (i.e.
- three, five or six months) and extend an original Arizona due date
- by the same period of time. In some cases, the Arizona extended
- due date will take place after the federal extended due date.

Tax Return Original Due Dates

Form 99:

15th day of **fifth** month following close of taxable year. **Form 99T:**

15th day of **fifth** month following close of taxable year. **Form 120:**

15th day of **fourth** month following close of taxable year. **Form 120A:**

15th day of **fourth** month following close of taxable year. **Form 120S:**

15th day of **third** month following close of taxable year. **Form 165:**

15th day of **fourth** month following close of taxable year.

Penalties and Interest

A. Late Filing Penalty. A return filed after the original due date is subject to the late filing penalty unless the taxpayer has a valid federal or Arizona extension. A return filed after its extended due date is also subject to the late filing penalty. The late filing penalty is $4\frac{1}{2}$ percent (.045) of the amount of tax required to be shown on the return. "Amount of tax required to be shown on the return." is the amount of tax imposed less the amount of any part of the tax paid on or before the beginning of the month and the amount of any credit against the tax which may be claimed on the return. The penalty period is each month or fraction of a month between the due date of the return and the date the taxpayer filed the return. The maximum penalty is 25 percent of the tax found to be remaining due.

B. Extension Underpayment Penalty. The taxpayer must pay at least 90 percent of the tax liability disclosed by its return on or before the original due date of the return. The department imposes the extension underpayment penalty on any late or underpaid extension payments. The extension underpayment penalty is one-half of one percent (.005) of the tax not paid. The penalty period is each 30 day period or fraction thereof between the original due date of the return and the date the taxpayer paid the tax. The maximum penalty is 25 percent of the unpaid tax. Taxpayers subject to the extension underpayment penalty are not subject to the late payment penalty prescribed under ARS § 42-1125(D).

C. Late Payment Penalty. The department imposes the late payment penalty on any amount shown as tax on a return that is not paid by the date prescribed for its payment. "Amount of tax shown on the return" is the amount of tax imposed shown on the return less the amount of any part of the tax paid on or before the beginning of the month and the amount of any credit against the tax which may be claimed on the return. The late payment penalty is one-half of one percent (.005) of the unpaid tax for each month or fraction of a month that the tax remains unpaid, not to exceed 10 percent of the unpaid tax.

NOTE: *If more than one of the penalties described in A, B, or C apply, the maximum combined penalty is 25 percent.*

Refer to Arizona Corporate Income Tax Ruling CTR 09-1 regarding the application of penalties to returns filed under extension.

D. Information Return Penalty. An information return that is incomplete or filed after its due date (including extensions) is subject to a \$100 penalty for each month, or fraction of a month, that the failure continues, up to a maximum penalty of \$500. This applies to Form 99 and Form 165. It also applies to Form 120S when no tax liability is due.

E. Interest. The department assesses interest on any portion of the tax, whether determined by the department or the taxpayer, not paid by the date prescribed for its payment. The department applies interest, compounded annually, in the same manner and at the same times as prescribed by Internal Revenue Code § 6621 with the following exception. **Exception:** The Arizona rate of interest for both underpayments and overpayments *for all taxpayers* is the federal underpayment rate under IRC § 6621(a)(2) [the federal short-term rate, determined pursuant to IRC § 6621(b), plus three percentage points]. On January 1 of each year, the department adds any interest outstanding as of that date to the principal amount of the tax. It is then a part of the principal amount of the tax and accrues interest until paid.

Rounding Dollar Amounts

Taxpayers must round amounts to the nearest whole dollar. If 50 cents or more, round up to the next dollar. If less than 50 cents, round down.

Extension Payment Computation

(Form 99T, 120, 120A, and 120S filers only)

NOTE: Refer to the tax form and its instructions for information regarding the computation of the tax liability (including the \$50 minimum tax).

Line 1 -

Form 120 filers: Begin the tax liability computation on page 1, line 16 of the 2012 Form 120. The amount entered on Form 120EXT, line 1, should equal the amount computed for the 2012 Form 120, page 1, line 23, less the amount computed for line 24. Reduce this amount by the claim of right adjustments, if applicable. If the amount is less than zero, enter zero.

Form 120A filers: Begin the tax liability computation on page 1, line 8 of the 2012 Form 120A. The amount entered on Form 120EXT, line 1, should equal the amount computed for the 2012 Form 120A, page 1, line 15, less the amount computed for line 16. Reduce this amount by the claim of right adjustments, if applicable. If the amount is less than zero, enter zero.

Form 120S filers: The S corporation itself is subject to tax (including the \$50 minimum tax) *only* if it has income or (loss) subject to tax at the corporate level on the federal Form 1120-S. Income subject to tax is excess net passive income, capital gains, or certain built-in gains, reported on Form 120S, page 1, lines 2 and 3. Begin the tax liability computation on page 1, line 12 of the 2012 Form 120S. The amount entered on Form 120EXT, line 1, should equal the amount computed for the 2012 Form 120S, page 1, line 19, less the amount computed for line 20.

Form 99T filers: The amount entered on Form 120EXT, line 1, should equal the amount computed for the 2012 Form 99T, page 1, line 6.

Line 4 -

Form 120, 120A, 120S and 99T filers: The taxpayer must pay at least 90 percent of its tax liability by the original due date of the return. If the estimated tax payments reported on line 2 are less than 90 percent of the amount on line 1, the taxpayer must make an extension payment. Payments can be made via check, electronic check, money order, or credit card.

Check or Money Order

Make checks payable to Arizona Department of Revenue. Write the taxpayer's EIN on the front of the check or money order. Include the check or money order with the extension request.

Internet Payments

Corporate taxpayers must be licensed by the Department of Revenue before they can register to pay taxes online. Visit www.aztaxes.gov to register and make payments over the internet. Electronic payment from checking or savings account

Payments can be made electronically from a checking or savings account. Visit www.aztaxes.gov and choose the e-check option. There is no fee to use this method. This payment method will debit the amount from the specified checking or savings account on the date specified. If an electronic payment is made from a checking or savings account, a confirmation number will be generated. Please keep this confirmation number as proof of payment.

Credit card payment

Payments can be made via American Express, Discover, MasterCard or VISA credit cards. Visit www.aztaxes.gov and choose the credit card option. This will take you to the website of the credit card payment service provider. The service provider will charge a convenience fee based on the amount of the tax payment. The service provider will disclose the amount of the convenience fee during the transaction and the option to continue or cancel the transaction will be presented. If you accept the convenience fee and complete the credit card transaction, a confirmation number will be generated. Please keep this confirmation number as proof of payment.

Who May Sign Form 120EXT

The person authorized to sign Form 120EXT may be:

- a duly authorized agent holding a power of attorney;
- a principal officer of the organization for Form 99 and Form 99T filers;
- a principal officer of the corporation for Form 120, 120A, and 120S filers; and
- a general partner authorized to file the partnership return for Form 165 filers.

Mailing Arizona Extension Requests

If you are including a payment with the Arizona extension request, mail the request and payment to: Arizona Department of Revenue, PO Box 29085, Phoenix, AZ 85038-9085. If you are mailing the request without a payment, mail the request to: Arizona Department of Revenue, PO Box 29079, Phoenix, AZ 85038-9079.

The extension request must be postmarked by the original due date of the return. Mark "Extension Request" on the envelope. No copy will be returned to the taxpayer unless the request is denied. Keep a copy of Form 120EXT for the taxpayer's records.

Arizona S Corporation Income Tax Return

For the \Box calendar year 2012 or \Box fiscal year beginning [M,M]D,D]Y,Y,Y,Y] and ending [M,M]D,D]Y,Y,Y,Y].

| | | | | · · · | | _ |
|----------|---|--------------|--|--------------------|---------------------------------|----------|
| | iness telephone number h area code) | Please | Name | | CHECK ONE: | |
| | | | | | Original Amended | |
| D | | Туре | Number and street or PO Box | Emple | oyer identification number (EIN |) |
| | ness activity code number <i>n federal Form 1120-S</i>) | or | City or town, state, and ZID code | ۸7 tm | ansaction privilege tax number | \neg |
|) | | Print | City or town, state, and ZIP code | | ansaotion privilege (ax number | |
| 68 c | | a first retu | Irn 🔲 Name change 🔲 Address change | CK BOX IF: Ret | turn filed under extensior | ۱. |
| | Aultistate S corporations | | Image Address change 82 | | 82 F | |
| | Arizona apportionment (ch | - | one): | ENUE USE ONLY. | DO NOT MARK IN THIS AREA | ς.] |
| | | | les Factor ENHANCED Sales Factor | | | |
| | | | na return? Yes No | | | |
| | | | Withdrawn Merged/Reorganized | | | |
| | | | n, if any: | | | |
| | | | iness within and without Arizona? | | | |
| | | | orm 140NR? | | | |
| ΕI | otal number of nonresider | nt individu | al shareholders: | | | |
| F 1 | otal number of resident in | dividual s | hareholders: | | 66 | |
| | | | (See instructions, page 3): | | | |
| Non | profit Medical Marijuana | Dispens | ary (NMMD) only: | | | |
| н [| NMMD Registry Identif | ication N | umber: | | | |
| | Attach a copy of the disp | ensary's | federal return. | | <u> </u> | , |
| | | | - from federal Form 1120-S, Schedule K | | | |
| | | | oration has excess net passive income or capital gains/built-in g | | | d |
| - | - | | lines 13-27 if the S corporation has a tax liability from the reca | pture of tax cre | dits. | |
| 2 | Excess net passive inco | me | | 00 | <u>0</u> | |
| 3 | Capital gains/built-in gai | ns | | 00 | - | _ |
| 4 | Total federal income sub | pject to co | prporate income tax – add lines 2 and 3. WHOLLY ARIZONA'S CORPORATI | IONS GO TO LINE 11 | | |
| 5 | Nonapportionable or allo | ocable in | come – attach schedule. MULTISTATE S CORPORATIONS ONLY | | | |
| | | | line 5 from line 4. MULTISTATE S CORPORATIONS ONLY | ····· | 6 0 | 0 |
| 7 | Arizona apportionment r | ratio – fro | m Schedule A or Schedule ACA 7 • | | | _ |
| 8 | Income apportioned to A | Arizona – | line 6 multiplied by line 7. MULTISTATE S CORPORATIONS ONLY | | | |
| 9 | | | a – attach schedule. MULTISTATE S CORPORATIONS ONLY | | | |
| | | | na – add lines 8 and 9 | | 10 0 | 0 |
| 11 | • | | rporate income tax. Wholly Arizona S corporations – enter the amount | | | _ |
| | | | the amount from line 10 | | | |
| | | | e completing this line | | | |
| | | | – from Form 300, Part II, line 28 | | 13 00 | |
| | | | | | 14 00 | |
| 15 | | | Arizona Form 300, Part II, line 52 | | | <u>J</u> |
| 16 | | | for each nonrefundable credit claimed: 16 3 1 3 | | | 2 |
| 17 | | | n line 14 | | 17 00 18 00 | |
| 18 | | | SEE INSTRUCTIONS BEFORE COMPLETING THIS LINE | | | |
| 19 20 | - | | Fund tax credit – subtract line 18 from line 17 | 00 | | <u> </u> |
| 20 | | | | 00 | - | |
| 21 | | | orm 120EXT or online – see instructions | 00 | | |
| 22 | | | ough 22. Amended returns – see instructions | 1.4 | - | Л |
| 23 24 | | | arger than line 23, enter balance of tax due. Skip line 25 | | | |
| 24 | | | larger than line 29, enter balance of tax due. Skip line 29 | | | |
| 20 | | | | | | |
| 20 | • | | alty. If Form 220 is attached, check box | | | |
| 28 | | • | nstructions | | 28 00 | |
| 29 | | | | | | |
| 30 | | | ns | | 30 0 | |
| | | | 2013 estimated tax | 00 | | <u> </u> |
| | | | t line 31 from line 30 | | 32 0 | 0 |

ARIZONA FORM

120S

| Name | e (as shown | on page 1) | | EIN | | |
|-------|---------------|--|---------------------------|-------------------------|---------------|---------------------------|
| | | | | | | |
| | | Apportionment Formula (Multistate S Corporation | | | | Sehedule ACA |
| | roperty Fa | | | alifying air carriers | | |
| | | I and tangible personal property (by averaging the | Column A | Colum | | Column C |
| | | ned property at the beginning and end of the tax | Total Within Arizona | | - | Ratio Within Arizona |
| | | ed property at capitalized value) | Round to the | Round t | | Anzona A ÷ B |
| а | Owned pr | operty (at original cost): | Nearest Dollar | Nearest | Dollar | |
| | Inventorie | S | | | | |
| | Depreciat | ble assets – (do not include Construction in Progress) | | | | |
| | Land | | | | | |
| | Other ass | ets – (describe) | | | | |
| | Less: No | nbusiness property (if included in above totals) | (|) (|) | |
| | Total of se | ection a | | | | |
| b | Rented pr | operty (capitalize at 8 times net rental paid) | | | | |
| с | Total own | ed and rented property (section a total plus section b) | | | | |
| A2 Pa | ayroll Fac | tor | | | | |
| | Total wag | es, salaries, commissions and other compensation | | | | |
| | paid to en | ployees (per federal Form 1120-S or payroll reports) | | | | • |
| | ales Facto | | | | | |
| | | vered or shipped to Arizona purchasers | | | | |
| | | ss receipts | | | | |
| | - | s and other gross receipts | | | | |
| | | Sales – (STANDARD uses X 2; ENHANCED uses X 8) | X 2 OR X 8 | | | |
| | - | or (for column A – multiply item c by item d; | | | | |
| | | n B - enter the amount from item c) | | | | |
| | | - add A1(c), A2, and A3(e), in column C | L | | | |
| | | portionment ratio – divide line A4, column C, by the deno | | | | |
| | | <i>D divides by ten (10)</i> . Enter the result in column C, and on | | | | |
| | | Other Information | | | | |
| | | ss began in Arizona or date income was first derived from | Arizona couroco: IM | | V | |
| | | which tax records are located for audit purposes: | | | | |
| DZ A | uuless al | | | | | |
| | ho toxnow | or designates the individual listed below as the person to a | antaat ta aabadula an | audit of this roturn of | nd outboriz | 20 |
| | | er designates the individual listed below as the person to c | | audit of this return a | | 55 |
| | | re of confidential information to this individual. (See instruct | | Dhana mucha | |) |
| | | | | Phone numbe | n. (| _) |
| | itle: | | | | | |
| B4 LI | ist prior tax | able years for which a federal examination has been finali | zed: | | | |
| | | C 40 007 | | | | |
| | | § 43-327 requires the taxpayer, within ninety days after fin | | | • | |
| | | Arizona Department of Revenue or to file amended return | | • | , | |
| | | et income subject to Arizona corporate income tax for prio | • • | orm 120S, line 11.) | | \$00 |
| | | accounting method: Cash Accrual Other (Sp | ecity method.) | | | |
| | | Shareholder Information | | | | |
| | | Jule that lists each shareholder's name, address, taxpayer as "Schedule C – Shareholder Information" and attach the | | | | nt shown on line 1. |
| | | | • | | | |
| Cer | rtification | The following certification must be signed by one or more | e of the following office | ers (president, treas | urer, or any | other principal officer). |
| | | Under penalties of perjury, I(we), the undersigned officer | (s) authorized to sign t | his return, declare th | hat I(we) hav | e examined this return. |
| | | including the accompanying schedules and statements | , and to the best of n | ny(our) knowledge | and belief, i | t is a true, correct and |
| | | complete return, made in good faith, for the taxable year | stated pursuant to the | e income tax laws of | the State of | f Arizona. |
| | | | | | | |
| | ase | Officer's Signature | Date | Title | | |
| Sig | | | 2 410 | | | |
| Her | re | | | | | |
| 1 | | Officer's Signature | Date | Title | | |
| 1 | | | | | | |
| Pai | d | | | | | |
| | parer's | Preparer's Signature | | Date | Preparer | 's PTIN |
| | e Only | | | | | |
| | Only | Firm's Name (or Preparer's Name, if self-employed) | | | Firm's | EIN or SSN |
| | | · · · · · · · · · · · · · · · · · · · | | | (| |
| 1 | | Firm's Address | | ZIP Code | Firm's Te | lephone Number |
| | | | | | | |

Mail to: Arizona Department of Revenue, PO Box 29079, Phoenix AZ 85038-9079 AZ Form 120S (2012)

2012 Arizona S Corporation Income Tax Return

Obtain additional information or assistance by calling one of the numbers listed below:

| Phoenix From area codes 520 and 928, toll-free | (602) 255-3381 (800) 352-4090 |
|---|----------------------------------|
| Hearing impaired TDD user | . , |
| Phoenix | (602) 542-4021 |
| From area codes 520 and 928, toll-free | (800) 397-0256 |
| Obtain tax milings tax propaduras tax form | and instructions |

Obtain tax rulings, tax procedures, tax forms and instructions, and other tax information by accessing the department's Internet home page at www.azdor.gov.

General Instructions

Who Must Use Form 120S

Corporations taxed as S corporations under Subchapter S of the Internal Revenue Code (IRC) must file Form 120S. Qualified subchapter S subsidiaries are not treated as entities separate from the parent corporation, and would be included on a single Form 120S filed by the parent S corporation.

Entity Classification Under the Federal "Check-the-Box Rules"

The federal tax classification of an entity under the federal "check-the-box rules" determines the entity's classification for Arizona tax purposes.

Limited Liability Companies

Only a limited liability company that makes a valid federal election to be taxed as an S corporation must file Form 120S. A single member limited liability company that is disregarded as an entity is treated as a branch or division of the owner, and is included in the tax return of its owner. Refer to Arizona Corporate Tax Ruling CTR 97-2 for further information.

Taxable Year Covered by Return

The S corporation must have the same taxable year for Arizona purposes as it has for federal purposes. Indicate the period covered by the taxable year on page 1 of the return and whether the taxable year is a calendar year or a fiscal year.

Filing Original Returns

Returns are due by the 15th day of the third month following the close of the taxable year. If the taxpayer has a valid federal or Arizona extension, file the return by the extended due date. If the taxpayer files under extension, the taxpayer must check the extension box (82F) on page 1 of the return. Send the return to the Arizona Department of Revenue, PO Box 29079, Phoenix AZ 85038-9079. One or more of the S corporation's officers (president, treasurer, or any other principal officer) must sign the return. **The department requests that taxpayers attach a copy of the completed federal Form 1120-S to the Arizona return.** ARS § 42-1112 prescribes the schedules required to be included.

The department normally determines the timeliness of a return by the postmark or other official mark of the U.S. Postal Service stamped on the envelope in which the return is mailed. Refer to Arizona General Tax Ruling GTR 93-1 for further information. The department will also accept proof of mailing from a private delivery service included in the Internal Revenue Service (IRS) list of designated private delivery services. Contact the private delivery service for information regarding how to obtain written proof of mailing.

Filing Amended Returns

Any taxpayer who files an amended return with the IRS must file an Arizona amended return within 90 days of its final determination by the IRS.

The taxpayer must report changes or corrections of the taxpayer's income by the IRS or as the result of renegotiation of a contract or subcontract with the United States to the department. The taxpayer must, within 90 days after the final determination of the change or correction, either:

- File a copy of the final determination with the department, concede the accuracy of the determination or state any errors, and request the department to recompute the tax owed to Arizona; or
- File an amended return as required by the department.

The taxpayer must include additional schedules that provide sufficient information for the department to recompute the taxpayer's net income subject to Arizona corporate income tax based on the Revenue Agent Report changes. The department may require the taxpayer to file an amended return if the department does not have the necessary information to recompute the tax owed to Arizona.

NOTE: File amended returns for prior taxable years on the respective Form 120S for those taxable years. Use the 2012 Form 120S to amend only the taxable year 2012.

Do not file an amended return until the original return has been processed.

Payment of Tax

The entire amount of any tax for which the S corporation itself is liable is due by the original due date of the return. Payments can be made via check, electronic check, money order, or credit card. Visit www.aztaxes.gov to register and make payments via the internet.

NOTE: A nonprofit medical marijuana dispensary (NMMD) under Arizona Revised Statutes Title 36, Chapter 28.1, is exempt from Arizona income tax in accordance with ARS § 43-1201(B). If the NMMD makes an election pursuant to subtitle A, chapter 1, subchapter S of the Internal Revenue Code it must file Arizona Form 120S to meet the filing requirements of ARS § 43-1126. However, no Arizona income tax is due to from the S corporation, even if the S corporation is subject to tax at the federal level. Shareholders are subject to Arizona income tax on the flow though from the S corporation.

the flow though from the 5 corporation.

Estimated Tax Payments

S corporations that expect an Arizona corporate income tax liability for the taxable year of \$1,000 or more must make Arizona estimated tax payments. Use Form 120ES, *Corporation Estimated Tax Payment*.

The Arizona estimated tax payment calculation should include any tax from the recapture of tax credits. This requirement applies whether or not the S corporation itself is subject to tax at the corporate level.

An S corporation that fails to make the required estimated tax payments is subject to a penalty on any estimated tax payment which is late or underpaid. For exceptions to the estimated tax requirements, see the instructions for Form 220, Underpayment of Estimated Tax by Corporations.

The Arizona required annual payment of corporate estimated tax for an S corporation is the **smaller** of:

- (a) Ninety percent of the taxpayer's Arizona tax liability for the current taxable year; OR
- (b) An amount equal to the sum of:
 - (i) Ninety percent of the portion of the current taxable year's Arizona tax liability that is attributable to built-in gains income or certain capital gains income; **plus**
 - (ii) One hundred percent of the portion of the prior taxable year's Arizona tax liability that is attributable to excess net passive income.

NOTE: In order for the taxpayer to base its estimated tax payments on the tax liability described in (b) above, the taxpayer's return filed for the prior taxable year must have been for a period of twelve months.

Taxpayers required to make Arizona corporate estimated tax payments should use the 2013 Form 120W, *Estimated Tax Worksheet for Corporations*, to compute the required installments.

ESTIMATED TAX PAYMENTS BY ELECTRONIC FUNDS TRANSFER

Taxpayers whose Arizona corporate income tax liability for the preceding taxable year was \$20,000 or more must make Arizona corporate estimated tax payments via electronic funds transfer. Taxpayers whose Arizona corporate income tax liability for the preceding taxable year was less than \$20,000 may elect voluntary participation in the electronic funds transfer program. If a taxpayer makes its estimated tax payments by electronic funds transfer (EFT), the taxpayer should not submit Form 120ES to the department. Taxpayers who make estimated tax payments via electronic funds transfer must complete the department's electronic funds transfer authorization agreement at least 30 days prior to initiation of the first applicable transaction.

Refer to ARS § 42-1129 and the related Arizona Administrative Code rules (AAC R15-10-301 through R15-10-307) for detailed information.

NOTE: Taxpayers required to make corporate estimated payments via EFT that fail to do so are subject to a penalty of 5% of the amount of the payment not made by EFT. See ARS § 42-1125(O).

ESTIMATED TAX PAYMENTS VIA THE INTERNET

Taxpayers must be licensed by the Department of Revenue before they can register to pay taxes online. Visit www.aztaxes.gov to register and make estimated tax payments over the internet. If a taxpayer makes its estimated tax payments via the internet, the taxpayer should not submit Form 120ES to the department.

Electronic payment from checking or savings account

Estimated tax payments can be made electronically from a checking or savings account. Visit www.aztaxes.gov and choose the e-check option. There is no fee to use this method. This payment method will debit the amount from the specified checking or savings account on the date specified. If

an electronic payment is made from a checking or savings account, a confirmation number will be generated. Please keep this confirmation number as proof of payment.

Credit card payment

Estimated tax payments can be made via American Express, Discover, MasterCard or VISA credit cards. Visit www.aztaxes.gov and choose the credit card option. This will take you to the website of the credit card payment service provider. The service provider will charge a convenience fee based on the amount of the tax payment. The service provider will disclose the amount of the convenience fee during the transaction and the option to continue or cancel the transaction will be presented. If you accept the convenience fee and complete the credit card transaction, a confirmation number will be generated. Please keep this confirmation number as proof of payment.

Extension of Time to File a Return

The S corporation can apply for an Arizona extension by filing a completed Form 120EXT by the original due date of the return. The S corporation can use a valid federal extension rather than applying for an Arizona extension. Form 120EXT must be used to transmit extension payments via check or money order, whether the S corporation uses a valid federal extension or requests an Arizona extension. Taxpayers that make extension payments over the internet need not file Form 120EXT, unless an Arizona extension is being requested. The S corporation must pay at least 90 percent of the tax liability (including the \$50 minimum tax) by the original due date of the return.

The department grants an Arizona extension for a period of six months. Arizona law provides that six months is the maximum extension of time to file that the department may grant. However, Arizona law provides that the department may accept the federal extension for the same period of time as covered by the federal extension.

Either the Arizona or federal extension provide an extension of time to file, but do not provide an extension of time to pay.

Penalties and Interest

A. Late Filing Penalty. A return filed after the original due date is subject to the late filing penalty unless the S corporation has a valid federal or Arizona extension. A return filed after its extended due date is also subject to the late filing penalty. The late filing penalty is 4½ percent (.045) of the amount of tax required to be shown on the return. "Amount of tax required to be shown on the return." Amount of tax imposed less the amount of any part of the tax paid on or before the beginning of the month and the amount of any credit against the tax which may be claimed on the return. The penalty period is each month or fraction of a month between the due date of the return and the date the S corporation filed the return. The maximum penalty is 25 percent of the tax found to be remaining due.

B. Extension Underpayment Penalty. The department imposes the extension underpayment penalty on any late or underpaid extension payments. The extension underpayment penalty is onehalf of one percent (.005) of the tax not paid. The penalty period is each 30 day period or fraction thereof between the original due date of the return and the date the S corporation paid the tax. The maximum penalty is 25 percent of the unpaid tax. Taxpayers subject to the extension underpayment penalty are not subject to the late payment penalty prescribed under ARS § 42-1125(D). **C. Late Payment Penalty.** The department imposes the late payment penalty on any amount shown as tax on a return that is not paid by the date prescribed for its payment. "Amount of tax shown on the return" is the amount of tax imposed shown on the return less the amount of any part of the tax paid on or before the beginning of the month and the amount of any credit against the tax which may be claimed on the return. The late payment penalty is one-half of one percent (.005) of the unpaid tax for each month or fraction of a month that the tax remains unpaid, not to exceed 10 percent of the unpaid tax.

NOTE: *If more than one of the penalties described in A, B, or C apply, the maximum combined penalty is 25 percent.*

Refer to Arizona Corporate Income Tax Ruling CTR 09-1 regarding the application of penalties to returns filed under extension.

D. Information Return Penalty. This form is an information return when no tax liability is due. The penalty for failing to file, filing late (including extensions) or filing an incomplete information return is \$100 for each month, or fraction of a month, that the failure continues, up to a maximum penalty of \$500.

E. Interest. The department assesses interest on any portion of the tax, whether determined by the department or the taxpayer, not paid by the date prescribed for its payment. The department applies interest, compounded annually, in the same manner and at the same time as prescribed by IRC § 6621, except that the Arizona rate of interest for both underpayments and overpayments *for all taxpayers* is the federal underpayment rate under IRC § 6621(a)(2). On January 1 of each year, the department adds any interest outstanding as of that date to the principal amount of the tax. It is then a part of the principal amount of the tax and accrues interest until paid.

F. Underpayment of Estimated Tax Penalty. The department imposes the underpayment of estimated tax penalty on any late payment or underpayment of a required installment of estimated tax. Refer to Form 220 for further details. The penalty imposed is the penalty prescribed by ARS § 43-582, for the applicable period.

Furnishing Data

The department requests that S corporations attach a copy of the federal return (along with all schedules and attachments) to the Arizona return. ARS § 42-1112 prescribes the schedules required to be included.

Do not send in a blank Arizona return with a copy of the federal return; the return will not process accurately. The taxpayer must furnish complete data. Answer all questions on the return. Complete all applicable schedules and attach all appropriate supplementary schedules.

Records

Every S corporation should maintain books and records substantiating information reported on the return and keep these documents for inspection. Refer to Arizona General Tax Ruling GTR 96-1 for more information about record retention requirements.

IRC § 7519 Required Payments

Taxpayers cannot deduct the federal required payments on their Arizona tax returns as an ordinary and necessary business expense or otherwise.

Rounding Dollar Amounts

Taxpayers must round amounts to the nearest whole dollar. If 50 cents or more, round up to the next dollar. If less than 50 cents, round down.

Specific Instructions

Type or print the required information in the name, address, and information boxes on the top of page 1.

Indicate the period covered by the taxable year on page 1 of the return and whether the taxable year is a calendar year or a fiscal year. Indicate whether this return is an original or an amended return.

Enter the S corporation's employer identification number (EIN), and Arizona transaction privilege tax number. Subsidiaries would enter the parent S corporation's TIN.

All returns, statements, and other documents filed with the department require a taxpayer identification number (TIN). Taxpayers and paid preparers that fail to include their TIN may be subject to a penalty. Paid tax return preparers must include their TIN where requested. The TIN for a paid tax return preparer is the individual's social security number or the employer identification number of their business.

Information question A: (Multistate S corporations only) check one box to indicate the apportionment formula used by the taxpayer. Air carriers must check the air carrier box and complete Schedule ACA. All non-air carrier taxpayers may choose between the standard sales factor formula or the enhanced sales factor formula, and complete Schedule A. See pages 8 and 9 of these instructions for more information.

Information question G: Enter the total number of entity shareholders (exempt organizations, trusts, estates).

NOTE: The total of the amounts entered for information questions E, F, and G should equal the total number of shareholders.

Nonprofit Medical Marijuana Dispensary

Only a nonprofit medical marijuana dispensary (NMMD) under Arizona Revised Statutes Title 36, Chapter 28.1, should fill out information question H. All other taxpayers should go to line 1.

Information question H: Check the box to indicate that the S corporation is a nonprofit medical marijuana dispensary and enter the registry identification number issued by the Department of Health Services. **Be sure to attach a copy of the dispensary's federal return.**

Line 1 - Total Distributive Income (Loss)

Enter the net total of the pro rata share items of nonseparately computed income (loss) and separately stated income (loss) and deductions (from federal Form 1120-S, Schedule K).

NOTE for NMMDs: A nonprofit medical marijuana dispensary should skip lines 2 through 27. Only fill out line 28 (Information Return Penalty), if applicable. Complete Schedule A (if a multistate NMMD) and Schedule B. Also attach Schedule C, as directed on page 2 of Form 120S.

Income Subject to Federal and Arizona Corporate Income Taxes

Lines 2 through 4 - Excess Net Passive Income and Capital Gains/Built-in Gains

Was the S corporation subject to the FEDERAL excess net passive income tax, capital gains tax, or built-in gains tax on its federal Form 1120-S? If so, the S corporation is subject to Arizona corporate income tax on this income.

Enter the amount of income which was subject to the federal excess net passive or capital/built-in gains income tax from the federal worksheet included in the instructions for Form 1120-S. (Refer to the instructions for the computation of these taxes in the federal Form 1120-S.)

Lines 5 through 10 - Apportionment Computation (Multistate S Corporations Only)

An S corporation that has income from business activity taxable in more than one state is a multistate S corporation. An S corporation that has income from business activity that is taxable entirely within Arizona is a wholly Arizona S corporation. Wholly Arizona S corporations should skip lines 5 through 10 and go directly to line 11.

Any S corporation that has income from business activity that is taxable both within and without Arizona must allocate and apportion its net income according to the Uniform Division of Income for Tax Purposes Act (UDITPA), ARS §§ 43-1131 through 43-1150. The instructions for Schedules ACA and A have more detailed information regarding apportionment of income. Carry out the decimal on line 7 to six places.

Line 5 - Nonapportionable or Allocable Income (Multistate S Corporations Only)

Nonbusiness income is nonapportionable and specifically allocable to a particular state. "Business income" means income arising from transactions and activity in the regular course of the taxpayer's trade or business, and includes income from tangible and intangible property if the acquisition, management, and disposition of the property constitute integral parts of the taxpayer's regular trade or business operations. (ARS § 43-1131(1)).

"Nonbusiness income" means all income other than business income. (ARS § 43-1131(4)). Refer to ARS §§ 43-1134 through 43-1138 for the methods of allocating certain types of nonbusiness income.

Enter the total amount of all income (loss) which is nonapportionable or specifically allocable to Arizona. Attach a schedule that details the amount of nonapportionable income subtracted on page 1, line 5.

Line 7 - Arizona Apportionment Ratio (Multistate S Corporations Only)

Compute the apportionment factors according to the instructions for Schedule ACA or A. Enter the average apportionment ratio from Schedule ACA, line 3, or from Schedule A, line A5, column C, on page 1, line 7.

Line 9 - Other Income Allocated to Arizona (Multistate S Corporations Only)

Enter the total amount of all income (loss) that is specifically allocable to Arizona. DO NOT include the amount of any nonbusiness income which is allocable to another state on this line. Attach a schedule that details the amount of income that is allocable to Arizona.

Arizona Tax Liability Computation

Is the S corporation subject to federal and Arizona corporate income tax? If so, the S corporation must complete lines 12 through 27. Is the S corporation subject to Arizona corporate income tax from the recapture of the Arizona credits for environmental technology facilities, healthy forest enterprises or renewable energy industry? If so, the S corporation must complete lines 13 through 27, even if not required to complete lines 2 through 12.

Line 12 - Arizona Tax

The S corporation is subject to the tax computed on line 12 only if it has income subject to tax at the corporate level on the federal Form 1120-S, even if line 11 is zero or a negative amount. Pursuant to ARS § 43-1111, the amount of the tax is the greater of \$50 or 6.968 percent of the net income subject to Arizona corporate income tax (line 11).

Line 13 - Tax From Recapture of Tax Credits

Enter the amount of tax due from the recapture of tax credits from Form 300, Part II, line 28.

Line 14 - Subtotal

Add lines 12 and 13. This is the amount of tax to which the total amount of tax credits claimed by the taxpayer may be applied.

Line 15 - Nonrefundable Tax Credits

Enter the allowable nonrefundable tax credit amount from Form 300, Part II, line 52. This amount cannot be larger than the amount on line 14. Attach the completed credit forms to the tax return with Form 300.

- Enterprise Zone Credit. Taxpayers located in a former enterprise zone prior to June 30, 2011, may qualify to claim a second or third year credit for qualified employment positions. Complete Form 304 to claim this tax credit.
- Environmental Technology Facility Credit. This tax credit is for costs incurred in constructing a qualified environmental technology manufacturing, producing, or processing facility as described in ARS § 41-1514.02. Complete Form 305 to claim this tax credit.
- Military Reuse Zone Credit. This tax credit is for net increases in employment of full-time employees working in a military reuse zone established under Arizona law. Complete Form 306 to claim this tax credit.
- **Credit for Increased Research Activities.** This tax credit is for taxpayers who incur qualified research expenses for research conducted in Arizona. A portion of the excess credit claimed for taxable years beginning from and after December 31, 2009, may be refundable with approval from the Arizona Commerce Authority. Be sure to include only the nonrefundable portion on line 15. Complete Form 308 to claim this tax credit.
- **Pollution Control Credit.** This tax credit is for expenses incurred during the taxable year to purchase real or personal property used in the taxpayer's trade or business in Arizona to control or prevent pollution. Complete Form 315 to claim this tax credit.

- Credit for Taxes Paid for Coal Consumed in Generating Electrical Power. This tax credit is for a percentage of the amount paid by the seller or purchaser as transaction privilege tax or use tax for coal sold to the taxpayer that is consumed in the generation of electrical power in Arizona. Complete Form 318 to claim this tax credit.
- Credit for Solar Hot Water Heater Plumbing Stub Outs and Electric Vehicle Recharge Outlets. This tax credit is for the installation of solar hot water heater plumbing stub outs and electric vehicle recharge outlets in houses or dwelling units constructed by the taxpayer. The houses or dwelling units must be located in Arizona. Complete Form 319 to claim this tax credit.
- **Credit for Employment of TANF Recipients.** This tax credit is for net increases in qualified employment for recipients of temporary assistance for needy families (TANF) who are residents of Arizona. Complete Form 320 to claim this tax credit.
- Agricultural Pollution Control Equipment Credit. This tax credit is for expenses incurred during the taxable year to purchase tangible personal property that is primarily used in the taxpayer's business in Arizona to control or prevent agricultural pollution. Complete Form 325 to claim this tax credit.
- **Credit for Donation of School Site.** This tax credit is for the donation of real property and improvements to an Arizona school district or Arizona charter school for use as a school or as a site for the construction of a school. Complete Form 331 to claim this tax credit.
- **Credits for Healthy Forest Enterprises.** These tax credits are for net increases in qualified employment positions in a healthy forest enterprise and net training and certifying costs. Use Form 332 to claim these tax credits.
- **Credit for Employing National Guard Members.** This tax credit is for an employer who has an employee that is a member of the Arizona National Guard and the employee was placed on active duty. Use Form 333 to claim this tax credit.
- Motion Picture Credits. Motion picture production companies that produce motion pictures, commercials, music videos, or television series completely or partially in Arizona may claim a transferable income tax credit for production costs. To qualify, productions must have been preapproved by the Arizona Commerce Authority by December 31, 2010. Use Form 334 to claim this tax credit.
- Credit for Corporate Contributions to School Tuition Organizations. This credit is for corporations who make contributions to school tuition organizations which provide scholarships and tuition grants to children attending qualified nongovernmental schools. Use Form 335 to claim this tax credit.
- Credit for Solar Energy Devices Commercial and Industrial Applications. This credit is available to

taxpayers that install solar energy devices for commercial, industrial, or any other nonresidential purpose in the taxpayer's trade or business located in Arizona. The taxpayer or an exempt organization may transfer the credit to a third party that either financed, installed, or manufactured the qualifying solar energy device. Use Form 336 to figure this tax credit.

- Credit for Water Conservation System Stub Outs. The credit for water conservation system plumbing stub outs has expired. This credit may not be claimed for taxable years ending after December 31, 2011. However, any credit carryover established in calendar year 2011 and prior will be allowed for not more than five consecutive taxable years. Use Form 337 to figure any allowable credit carryover.
- Credit for Corporate Contributions to School Tuition Organizations for Displaced Students or Students With Disabilities. This tax credit is for corporations who make contributions to school tuition organizations that provide scholarships and tuition grants to qualifying children attending qualified nongovernmental schools. Use Form 341 to claim this tax credit.
- **Renewable Energy Production Tax Credit.** This tax credit is for taxpayers that produce electricity using qualified energy resources. Approval by the Department of Revenue is required prior to claiming this tax credit. Use Form 343 to claim this tax credit.
- Solar Liquid Fuel Credit. This tax credit is for taxpayers that increase research activities related to solar liquid fuel. Additional credits will become available in 2016 for production and delivery system costs. Use Form 344 to claim this tax credit.
- **Credit for New Employment.** This tax credit is for taxpayers that have net increases in employment. The credit limit is administered by the Arizona Commerce Authority. Use Form 345 to claim this tax credit.
- Additional Credit for Increased Research Activities for Basic Research Payments. This tax credit is for taxpayers that make qualified basic research payments for research conducted in Arizona. Approval by the Department of Revenue is required prior to claiming this tax credit. Use Form 346 to claim this tax credit.
- **Credit for Qualified Health Insurance Plans.** This tax credit is for employers that provide qualified health insurance plans or contribute to health savings accounts for its employees who are Arizona residents. Use Form 347 to claim this tax credit.

Complete the appropriate credit form for each tax credit. Attach the completed credit form to the tax return with Form 300.

Line 16 - Credit Type

Indicate which nonrefundable tax credits were claimed on line 15 by writing the applicable form number(s) in the space provided.

| Nonrefundable Income Tax Credit | Form |
|---|------|
| Enterprise Zone Credit | 304 |
| Environmental Technology Facility Credit | 305 |
| Military Reuse Zone Credit | 306 |
| Credit for Increased Research Activities | 308 |
| Pollution Control Credit | 315 |
| Credit for Taxes Paid for Coal Consumed in Generating Electrical Power | 318 |
| Credit for Solar Hot Water Heater Plumbing Stub Outs and Electric Vehicle Recharge Outlets | 319 |
| Credit for Employment of TANF Recipients | 320 |
| Agricultural Pollution Control Equipment Credit | 325 |
| Credit for Donation of School Site | 331 |
| Credits for Healthy Forest Enterprises | 332 |
| Credit for Employing National Guard Members | 333 |
| Motion Picture Credits | 334 |
| Credit for Corporate Contributions to School Tuition Organizations | 335 |
| Credit for Solar Energy Devices - Commercial and Industrial Applications | 336 |
| Credit for Water Conservation System Plumbing Stub Outs | 337 |
| Credit for Corporate Contributions to School Tuition Organizations for Displaced Students or Students With Disabilities | 341 |
| Renewable Energy Production Tax Credit | 343 |
| Solar Liquid Fuel Credit | 344 |
| Credit for New Employment | 345 |
| Additional Credit for Increased Research Activities for Basic Research Payments | 346 |
| Credit for Qualified Health Insurance Plans | 347 |

Line 17 - Arizona Tax Liability

Subtract line 15 from line 14. Line 17 cannot be a negative amount.

Line 18 - Clean Elections Fund Tax Credit

A taxpayer may claim a tax credit on the 2012 tax return for:

- A donation made directly to the Clean Elections Fund during the taxable year 2012, but before August 2, 2012; and/or
- A donation made to the Clean Elections Fund on the taxpayer's 2011 tax return that was filed before August 2, 2012.

The 2012 tax credit is equal to the amount of the donation(s), but cannot exceed twenty percent of the tax on line 17 or six hundred seventy dollars, whichever is higher. The unused portion of the tax credit may not be carried forward.

| | Calculation of 2012 Clean Elections Fund Tax Credit | | | | | | | |
|----|---|----|-----|----|--|--|--|--|
| 1. | Enter the amount donated directly to the fund during the taxable year 2012, but before August 2, 2012, PLUS the amount donated to the fund with the 2011 Form 120S filed before August 2, 2012. | \$ | | 00 | | | | |
| 2. | Enter tax from 2012 Form 120S, line 17. | \$ | | 00 | | | | |
| 3. | Multiply amount on line 2 by 20 percent (.20). | \$ | | 00 | | | | |
| 4. | | \$ | 670 | 00 | | | | |
| 5. | Enter the larger of line 3 or line 4. | \$ | | 00 | | | | |
| 6. | Enter the smaller of line 1, line 2, or line 5 here and on 2012 Form 120S, line 18. | \$ | | 00 | | | | |

Tax Payments

Line 20 - Refundable Tax Credits

Check the box(es) marked 308 and/or 342 to indicate which of these tax credits the taxpayer is claiming. Enter the amount of the credit claimed on line 20.

Credit for Increased Research Activities. A portion of this tax credit is refundable for qualified taxpayers. The refund is limited to 75% of the excess credit, which is the current year's credit less the current year's tax liability, not to exceed the amount approved by the Arizona Commerce Authority. Attach your "Certificate of Qualification" from the Arizona Commerce Authority, Form 300 and Form 308 to your return. Enter the amount from Form 308, Part VI, line 46.

Credit for Renewable Energy Industry. This tax credit is for expanding or locating qualified renewable energy operations in Arizona and is refundable in five equal installments. Preapproval and postapproval are required through the Arizona Commerce Authority. Attach your "Certificate of Qualification" from the Arizona Commerce Authority and Form 342 to your tax return to claim this credit. Enter the amount from Form 342, Part VI, line 18.

If you are claiming both tax credits, check both boxes and add the amounts from the credit forms together and enter the total on line 20.

Amended Returns: Attach the completed credit form(s) to the amended Form 120S, with Form 300, if applicable, whether or not the amount claimed on line 20 has changed.

Line 21 - Extension Payments

Original Returns: Enter any payment made with the request for extension of time to file the income tax return or made online by the original due date.

Amended Returns: Enter any payment made with the request for an extension of time to file the original return or made online by the original due date. DO NOT include or enter the amount of any penalties or interest paid.

Line 22 - Estimated Payments

Original Returns: Enter the total amount paid by the S corporation for the taxable year. Attach a schedule listing dates and payments made.

Amended Returns: Enter the total amount of estimated tax payments made by the S corporation for the taxable year. Do not include the amount of any penalties paid, or any reduction for the amount of an overpayment that was designated as an estimated tax payment for 2012 on a prior return.

Line 23 - Total Payments

Original Returns: Add lines 20, 21 and 22. Enter the total.

Amended Returns: Enter the total amount of tax payments made for the taxable year. Compute the total as follows:

- Add the amounts entered on lines 20, 21 and 22.
- Add the amount of a payment sent with the original return (if any);

- Add the amount of any payments made after the original return was filed; and
- Subtract the amount of any overpayment of tax (from the original return, line 25) and the total amount of any overpayments from a Department of Revenue correction notice, a prior amended return, or an audit.
- Do not include or enter the amount of any penalties or interest paid.

Computation of Total Due or Overpayment

Line 24 - Balance of Tax Due

If the amount on line 19 is **larger** than the amount on line 23, there is a balance of tax due. Subtract line 23 from line 19, and enter the difference. Skip line 25.

Line 25 - Overpayment of Tax

If the amount on line 23 is **larger** than the amount on line 19, there is an overpayment of tax. Subtract line 19 from line 23, and enter the difference.

Line 26 - Penalty and Interest

Calculate any penalty and interest due as a result of late filing or late payment of tax. Calculate interest on the amount shown on line 24 at the prevailing rate. The interest period is from the original due date of the return to the payment date. See the "Penalties and Interest" section beginning on page 2 of these instructions. Do not include or enter the amount from Form 220. Do not include or enter the amount of the information return penalty for late or incomplete filing on this line.

Line 27 - Estimated Tax Underpayment Penalty

Original returns: The S corporation DOES NOT HAVE TO COMPLETE Form 220, *Underpayment of Estimated Tax by Corporations*, if the S corporation made estimated tax payments equal to 90 percent of the current taxable year's tax liability, and paid in four equal installments. The department will compute the underpayment of estimated tax penalty based on this method and notify the S corporation of any amount due. If the S corporation elects to have the department compute the penalty, do not check box **27A** or enter an amount on line 27.

The S corporation MUST COMPLETE Form 220, even though no penalty is due, if it made its estimated tax payments based on any of the following methods:

- The annualized income installment method;
- The adjusted seasonal installment method; or
- An amount, paid in four equal installments, that is equal to the sum of:

Ninety percent of the portion of the current taxable year's Arizona tax liability that is attributable to built-in gains income or certain capital gains income; **plus**

One hundred percent of the portion of the prior taxable year's Arizona tax liability that is attributable to excess net passive income. Enter the total penalty from Form 220, Part C, line 37. Attach the completed Form 220 to the return **and** check box **27A**.

Amended returns: Do not recompute the estimated tax underpayment penalty. Enter the amount from line 27 of the original return or the amount from a Department of Revenue correction notice.

Line 28 - Information Return Penalty

Original Returns: If no tax liability is due, and this return is filed late (including extension) or incomplete, enter the amount of the information return penalty on this line. The information return penalty is \$100 for each month, or fraction of a month, that the failure continues, up to a maximum penalty of \$500.

Amended Returns: Do not recompute the information return penalty. Enter the amount from line 28 of the original return or the amount from a Department of Revenue correction notice.

Line 29 - Total Due

If the taxpayer had a balance of tax due on line 24, add line 24, line 26 and line 27. Enter the total on line 29. S corporations that do not have a tax liability, enter the amount from line 28. This is the total amount due. Payments can be made via check, electronic check, money order, or credit card.

Check or Money Order

Make checks payable to Arizona Department of Revenue. Write the taxpayer's EIN on the front of the check or money order. Include the check or money order with the return.

Internet Payments

Corporate taxpayers must be licensed by the Department of Revenue before they can register to pay taxes online. Visit www.aztaxes.gov to register and make payments over the internet.

Electronic payment from checking or savings account

Payments can be made electronically from a checking or savings account. Visit www.aztaxes.gov and choose the e-check option. There is no fee to use this method. This payment method will debit the amount from the specified checking or savings account on the date specified. If an electronic payment is made from a checking or savings account, a confirmation number will be generated. Please keep this confirmation number as proof of payment.

Credit card payment

Payments can be made via American Express, Discover, MasterCard or VISA credit cards. Visit www.aztaxes.gov and choose the credit card option. This will take you to the website of the credit card payment service provider. The service provider will charge a convenience fee based on the amount of the tax payment. The service provider will disclose the amount of the convenience fee during the transaction and the option to continue or cancel the transaction will be presented. If you accept the convenience fee and complete the credit card transaction, a confirmation number will be generated. Please keep this confirmation number as proof of payment.

Line 30 - Overpayment

If the taxpayer had an overpayment of tax on line 25, subtract the total of line 26 and line 27 from line 25. Enter a positive difference on line 30. This is the total overpayment. If the difference is negative, enter the difference as a positive number on line 29.

Line 31 - Overpayment Applied to Estimated Tax

Original Returns: The taxpayer may apply part or all of an overpayment reported on line 30 as a 2013 estimated tax payment. Enter the applicable amount on line 31.

Amended Returns: The taxpayer may apply part or all of an overpayment reported on line 30 as a 2013 estimated tax payment, if this amended return is filed during the taxpayer's taxable year 2013. Enter the applicable amount on line 31.

Line 32 - Refund

Subtract line 31 from line 30. Enter the difference. This is the net refund amount.

Schedule ACA - Air Carrier Apportionment Formula (Multistate S Corporation Air Carriers Only)

ARS §§ 43-1131 through 43-1150 govern the apportionment of income. An S corporation that engages in activities both within and without Arizona must apportion its business income.

ARS § 43-1139(B) requires a taxpayer that is a qualifying air carrier to use revenue miles to apportion its business income to Arizona. The taxpayer must be engaged in air commerce. "Air commerce" means transporting persons or property for hire by aircraft in interstate, intrastate or international transportation. The taxpayer must complete Schedule ACA. Schedule ACA is available on the internet at: http://www.azdor.gov/Forms/Corporate.aspx. Check the box for information question A on page 1. Do not complete Schedule A.

Schedule A - Apportionment Formula (Non-Air Carrier Multistate S Corporations Only)

ARS §§ 43-1131 through 43-1150 govern the apportionment of income. An S corporation that engages in activities both within and without Arizona must apportion its business income. The S corporation (other than a multistate air carrier) must base the apportionment on property, payroll, and sales in Arizona as compared with everywhere. "Everywhere" means the property, payroll, and sales factors related to the whole unitary business.

Non-air carrier multistate S corporations must choose one of two apportionment formulae for calculating the apportionment ratio. Non-air carrier multistate S corporations may select the enhanced sales factor formula. The standard sales factor formula must be used by non-air carrier multistate S corporations not selecting to use the enhanced sales factor formula.

The numerator of the fraction of the standard sales factor formula is the property factor plus the payroll factor plus two times the sales factor. The denominator of the fraction is four. For tax years beginning from and after December 31, 2008, the numerator of the fraction of the enhanced sales factor formula is the property factor plus the payroll factor plus eight times the sales factor. The denominator of the fraction is ten.

Taxpayers using any of the aforementioned apportionment methods shall complete lines 5 through 10 on page 1.

NOTE: When computing the factors of the apportionment ratio, round amounts to the nearest whole dollar. If 50 cents or more, round up to the next dollar. If less than 50 cents, round down.

Line A1 - Property Factor

The value of tangible personal property and real property owned by the taxpayer is its original cost. The taxpayer normally determines the average value of its owned property by averaging the values at the beginning and ending of the tax period.

The value of tangible personal property and real property rented by the taxpayer is eight times its net annual rental rate, less the aggregate annual subrental rates paid by subtenants of the taxpayer.

Report real property situated and tangible personal property permanently located in Arizona, if connected with the business, as property within Arizona. Allocate the value of mobile property to Arizona based on the total time that the property was within Arizona.

Compute the property factor on line A1(c) by dividing column A by column B, and entering the resulting ratio in column C. Express the ratio as a decimal carried out to six places. The property factor on line A1(c), column C, will never exceed 100 percent.

Line A2 - Payroll Factor

Report salaries, wages, or other compensation of officers, employees, etc. as within Arizona, if performance of the services occurs here. This rule applies regardless of where payment is made or control exercised. This rule also applies regardless of whether the performance of the services is partly or wholly in connection with the apportionable business carried on outside the state or in interstate or foreign commerce.

Allocate the compensation of officers and employees who perform services partly within and partly without Arizona to this state when:

- The services performed outside of Arizona are incidental to the employee's service within Arizona; or
- The employee's base of operation is in Arizona; or
- The employee has no base of operation in any state, but the direction or control of the employee is from Arizona; or
- The employee has no base of operation in any state and there is no direction or control from a state in which the employee performs some part of his services, but the employee's residence is in Arizona.

Compute the payroll factor on line A2 by dividing column A by column B and entering the resulting ratio in column C. Express the ratio as a decimal carried out to six places. The payroll factor on line A2, column C, will never exceed 100 percent.

Detailed instructions for the standard sales factor begin below. If you have selected the enhanced sales factor formula, skip to the section titled "Enhanced Sales Factor".

Standard Sales Factor

Check the box for information question A on page 1 of the return to indicate that the standard double weighting of the sales factor will be used to calculate the apportionment ratio on the S corporation's return. Use the number located on the left-hand side of Schedule A, line A3(d), column A, to double weight the sales factor.

Line A3 - Standard Sales Factor

The term "sales" includes all gross receipts from transactions and activities in the course of the regular trade or business that produce income.

Determine sales within Arizona on a destination sales basis.

NOTE: Multiply the amount entered on line A3(c), column A, of Schedule A (total Arizona sales) by two (double weighted sales factor) on line A3(d), column A. Enter the result on line A3(e), column A. Do not double the amount on line A3(c), column B, when carrying it down to line A3(e), column B, of Schedule A (everywhere sales of the S corporation).

The sales factor on line A3(e), column C, may, in certain circumstances, exceed 100 percent. However, since the total ratio (line A4, column C) is divided by four, the average ratio (line A5, column C) will not exceed 100 percent.

Line A5 - Average Apportionment Ratio

Divide the total ratio, line A4, column C, by four. Enter the average ratio here and on page 1, line 7. Express the ratio as a decimal carried out to six places.

NOTE: If both the numerator and denominator of a factor are zero, the taxpayer must exclude the factor from the apportionment ratio. Do not exclude a factor if the numerator is zero and the denominator is greater than zero. If the property or payroll factor is excluded, determine the average ratio (line A5, column C) by dividing the total ratio by three. If the sales factor is excluded, determine the average ratio by dividing the total ratio by two. If two of the factors are excluded, the remaining factor, without respect to any weighting, is the apportionment ratio.

Enhanced Sales Factor

Check the box for information question A on page 1 to indicate that the enhanced sales factor formula will be used to calculate the apportionment ratio on the S corporation's return. Use the number located on the right-hand side of line A3(d), column A, to weight the sales factor at eight times.

Line A3 - Enhanced Sales Factor

The term "sales" includes all gross receipts from transactions and activities in the course of the regular trade or business that produce income.

Determine sales within Arizona on a destination sales basis.

NOTE: Multiply the amount entered on line A3(c), column A, of Schedule A (the total Arizona sales) by eight (enhanced sales factor) on line A3(d), column A. Enter the result on line A3(e), column A. Do not multiply the amount on line A3(c), column B, by eight when carrying the number down to line A3(e), column B, of Schedule A (the everywhere sales of the S corporation).

The sales factor on line A3(e), column C, may, in certain circumstances, exceed 100 percent. However, since the total ratio (line A4, column C) is divided by ten, the average ratio (line A5, column C) will not exceed 100 percent.

Line A5 - Average Apportionment Ratio

Divide the total ratio, line A4, column C, by ten. Enter the average ratio here and on page 1, line 7. Express the ratio as a decimal carried out to six places.

NOTE: If both the numerator and denominator of a factor are zero, the taxpayer must exclude the factor from the apportionment ratio. Do not exclude a factor if the numerator is zero and the denominator is greater than zero. If the property or payroll factor is excluded, determine the average ratio (line A5, column C) by dividing the total ratio by nine. If the sales factor is excluded, determine the average ratio by dividing the total ratio by two. If two of the factors are excluded, the remaining factor, without respect to any weighting, is the apportionment ratio.

Schedule B - Other Information

Answer all questions (B1 through B6) as accurately and completely as possible.

Question B3: List the name, title and telephone number of the individual who Department of Revenue employees may contact to schedule an audit of this return. Confidential information may be disclosed to a principal officer, any person designated by a principal officer, any person designated in a resolution by the corporate board of directors or other similar governing body, or to an individual designated as an authorized representative in a valid power of attorney. A principal corporate officer of a parent corporation may execute a written authorization for a controlled subsidiary. If this individual is not a principal officer, or is not designated as an authorized representative in a valid power of attorney, the taxpayer understands and agrees that confidential information may be disclosed to this individual.

ADMINISTRATIVE RELIEF REQUESTS

ARS § 43-1148 provides administrative relief if the allocation and apportionment provisions of UDITPA do not fairly represent the extent of the taxpayer's business activity in Arizona. The taxpayer may petition for an alternative method of computing its income attributable to Arizona, or the department may require an alternative method.

A departure from the allocation and apportionment provisions is allowed only in limited cases. Taxpayers seeking such relief should submit a letter to the Corporate Income Tax Audit Section 60 days prior to the filing of the return setting forth the relief that is requested and the justification for the relief.

Certification

One or more of the following officers (president, treasurer, or any other principal officer) must sign the return.

Paid preparers: Sign and date the return. Complete the firm name and address lines (the preparer's name and address, if self-employed). Enter the preparer's TIN, which is the firm's EIN or the individual preparer's social security number.

Schedule K-1(NR) - S Corporation Instructions

Use this schedule for nonresident individual shareholders, nonresident estate shareholders, and nonresident trust shareholders.

Type or print the required information in the name, address, and information boxes on the top of the Arizona Form 120S, Schedule K-1(NR). Indicate the period covered by the taxable year on the schedule and whether the S corporation's taxable year is a calendar year or a fiscal year. Indicate whether this is an original or an amended schedule.

Column (a) - Distributive Share Amount

Wholly Arizona S corporations - in column (a), enter the distributive share amount for each line item from the federal Form 1120-S, Schedule K-1.

Multistate S corporations - in column (a), enter the nonresident shareholder's distributive share of the multistate S corporation's income (loss) that is subject to apportionment from the federal Form 1120-S, Schedule K-1.

Column (b) - Arizona Apportionment Ratio

Wholly Arizona S corporations - enter 100 percent.

Multistate S corporations - enter the average ratio amount from Form 120S, Schedule A, line A5, column C, or Schedule ACA, line 3. (Refer to Schedule A or Schedule ACA instructions.)

Column (c) - Arizona Source Income

Wholly Arizona S corporations - multiply column (a) by column (b). Enter the result in column (c).

Multistate S corporations - attach a schedule that details (for each line item) the following computation:

- Step 1 The shareholder's distributive share of the S corporation's income subject to apportionment multiplied by the average ratio in column (b).
- Step 2 The shareholder's distributive share of the S corporation's income (loss) which is specifically allocable to Arizona.
- Step 3 The total of the amounts computed in steps 1 and 2 that is to be entered in column (c).

NOTE: *Do not include the amount of any nonbusiness income*

allocable to another state in the total entered in column (c).

All S corporations - Column (c) is the shareholder's Arizona source income from the S corporation. Shareholders should refer to the instructions for Form 120S, Schedule K-1(NR), for information on completing their Arizona tax returns.

Shareholder Reporting Requirements for 2012

Exempt Organization Shareholders

Exempt organization shareholders must file Form 99T, *Arizona Exempt Organization Business Income Tax Return*, to report the income (loss) from the S corporation. This income (loss) is included in the organization's unrelated business taxable income from the federal Form 990-T.

Resident Individual Shareholders

Resident shareholders are taxable on their entire distributive share of income from the S corporation. The distributive share of income reported on the federal return will flow through to Form 140, *Resident Personal Income Tax Return*.

Nonresident Individual Shareholders

Nonresident shareholders of S corporations operating in Arizona are subject to Arizona income tax on their distributive share of the income (loss) earned by the S corporation in Arizona. Refer to the Form 120S, Schedule K-1(NR). Nonresident shareholders must file Form 140NR, *Nonresident Personal Income Tax Return*, to report this income (loss).

Composite return: The Arizona Department of Revenue will accept a composite return on Form 140NR for nonresident individual shareholders so long as the return includes ten or more participating members.

Estate and Trust Shareholders

Shareholders that are trusts or estates are taxable on their entire distributive share of income from the S corporation. Resident trust or estate distributive share income will flow through to Form 141AZ, *Arizona Fiduciary Income Tax Return*. Nonresident trust or estate distributive share income should be reported on Schedule A of Form 141AZ, *Arizona Fiduciary Income Tax Return*. *Income Tax Return*.

ARIZONA FORM 120S Schedule K-1(NR)

Nonresident Shareholder's Share of Income and Deductions

| CHECK ONE: | | | | | | | |
|---|-------------------|--|--|--|--|--|--|
| Original 🗋 Amended 🔲 For the 🗆 calendar year 2012 or 🗆 fiscal year beginning M.M.D.D.Y.Y.Y.Y. and ending M.M.D.D.Y.Y. | | | | | | | |
| Shareholder's identifying nu | umber | S corporation's employer identification number | | | | | |
| | | | | | | | |
| | | | | | | | |
| Shareholder's name, addre | ess, and ZIP code | S corporation's name, address, and ZIP code | | | | | |
| | | | | | | | |
| | | | | | | | |
| | | | | | | | |
| | | | | | | | |
| | | | | | | | |
| | | | | | | | |
| | | | | | | | |

Shareholder's percentage of stock ownership for the taxable year _____%

| 1 | ro Rata Share Items From ederal Form 1120-S, Schedule K-1 | (a) Distributive Share Amount | (b) Arizona Apportionment Ratio | (c) Arizona Source Income | Form 140NR Filers Enter the Amount in Column (c) on: |
|----|--|--|--|------------------------------------|--|
| 1 | Ordinary income (loss) from trade or business activities | | | | |
| 2 | Net income (loss) from rental real estate activities | | | | |
| 3 | Net income (loss) from other rental activities | | | | |
| 4 | Total - Add lines 1, 2 and 3 | | | | Line B11 |
| 5 | Interest | | | | Line B6 |
| 6 | Dividends | | | | Line B7 |
| 7 | Royalties | | | | Line B11 |
| 8 | Net short-term capital gain (loss) | | | | Line B10 |
| 9 | Net long-term capital gain (loss) | | | | Line B10 |
| 10 | Net IRC Section 1231 gain (loss) | | | | Line B10 |
| 11 | Deferred amount of discharge of indebtedness income included | | | | |
| | in federal income in the current year under IRC Section 108(i) | | | | Line B12 |
| 12 | Other income (loss) | | | | Line B11 |
| 13 | IRC Section 179 expense | | | | Line B11 |
| 14 | Deferred amount of original issue discount deduction included | | | | |
| | in federal income in the current year under IRC Section 108(i) | | | | Line B11 |
| 15 | Other deductions - attach schedule | | | | |

Instructions for Individuals and Fiduciaries

Column (c) is your Arizona source income. Nonresident individuals should report the amounts in column (c) on Form 140NR line numbers indicated on Form 120S, Schedule K-1(NR). Nonresident trusts or nonresident estates should add lines 4 through 12, column (c), and enter the total on Form 141AZ, page 2, Schedule A.

However, if Form 120S, Schedule K-1(NR), shows a loss, you may only claim such losses on your Arizona nonresident return to the extent that such losses are included in your federal adjusted gross income (individuals) or federal taxable income (trusts and estates). Therefore, if the loss is considered to be a passive activity loss for federal purposes, the loss will likewise be considered to be a passive activity loss for Arizona purposes.

If you have a passive activity loss from an S corporation that was derived from Arizona sources, you would not necessarily begin the Arizona return with the amounts shown in column (c) of your Form 120S, Schedule K-1(NR). For Arizona purposes, you must first determine if any portion of the loss shown on Form 120S, Schedule K-1(NR), has been limited on your federal return because of the federal passive activity loss rules.

The amount of passive activity loss which is derived from Arizona sources is the amount of the passive activity loss which will be allowed on the Arizona return. Therefore, any portion of the passive activity loss which is not allowed on the federal return due to the passive activity loss limitations will likewise be limited on the Arizona return. That portion of the passive activity loss derived from Arizona sources which is required to be carried forward for federal purposes will similarly be carried forward for Arizona purposes.

Note: The amount of Internal Revenue Code § 179 expense deductible is limited to the Arizona portion of the amount deducted on federal Form 1040, Schedule E.



(Taxpayers Filing Forms 99T, 120, 120A, and 120S)

| 1 | Arizona tax liability - see instructions before completing this | lin | ə | | | | | 1 | | 00 |
|---|---|------|----------------------------|--------|---------------|-----------|------|-------|--------|----|
| 2 | Required annual payment. | | | | | | | _ | | |
| | a Enter 90 percent of line 1 | | | 2a | | | 00 | | | |
| | b Forms 99T, 120, and 120A - enter the tax as shown on the | 20 | 12 return. See instr | 2b | | | 00 | | | |
| | c Form 120S. See instructions | | | 2c | | | 00 | | | |
| | d Forms 99T, 120, and 120A - enter the smaller of line 2a or line | ə 2k | . Form 120S - enter the sr | naller | of line 2a or | r line 2c | | 2d | | 00 |
| | | | | | | | | | | |
| | | | Required Ir | stal | ments - D | ue Date | es a | and A | mounts | |
| | | | (a) | (| b) | (0 | :) | | (d) | |
| 3 | Installment due dates. See instructions | 3 | | | | | | | | |
| 4 | Required installments. Enter 25 percent of line 2d in | | | | | | | | | |
| | columns (a) through (d) unless the taxpayer uses the | | | | | | | | | |
| | annualized income installment method, the adjusted | | | | | | | | | |
| | seasonal installment method or is a "large corporation". See instr. | 4 | | | | | | | | |

Schedule A - Required Installments Using the Annualized Income or Adjusted Seasonal Installment Methods Under IRC § 6655(e)

Part I - Annualized Income Installment Method

ARIZONA FORM

120W

| | | | (a) | (b) | (c) | (d) |
|----|---|----|--------|--------|--------|--------|
| | | | First | First | First | First |
| 1 | Annualization periods. See instructions | 1 | Months | Months | Months | Months |
| 2 | Enter taxable income for each annualization period | 2 | | | | |
| 3 | Annualization amounts. See instructions | 3 | | | | |
| 4 | Annualized taxable income. Multiply line 2 by line 3 | 4 | | | | |
| 5 | Calculate the tax on the amount in each column on line 4. See instructions | 5 | | | | |
| 6 | Enter tax from recapture of tax credits for each payment period - see instr | 6 | | | | |
| 7 | Subtotal tax. Add lines 5 and 6 | 7 | | | | |
| 8 | For each period, enter the amount of nonrefundable tax credits. See instr | 8 | | | | |
| 9 | Arizona tax liability - subtract line 8 from line 7. If zero or less, enter zero | 9 | | | | |
| 10 | Refundable tax credits - see instructions | 10 | | | | |
| 11 | Claim of right adjustment - see instructions | 11 | | | | |
| 12 | Net liability - subtract the sum of line 10 and line 11 from line 9. | | | | | |
| | If zero or less, enter zero | 12 | | | | |
| 13 | Applicable percentage | 13 | 22.5% | 45% | 67.5% | 90% |
| 14 | Multiply line 12 by line 13 | 14 | | | | |
| 15 | Add the amounts in all preceding columns from page 2, Part III, line 48 - see instr | 15 | | | | |
| 16 | Annualized income installments. Subtract line 15 from line 14. | | | | | |
| | If zero or less, enter zero | 16 | | | | |

Part II - Adjusted Seasonal Installment Method

| (Caution: Use this method only if the base period percentage of any 6 consecutive | | | (b) | (c) | (d) |
|---|-----|---------|---------|---------|----------|
| months is at least 70%. See the instructions for more information.) | | First 3 | First 5 | First 8 | First 11 |
| 17 Enter taxable income for the following periods: | | Months | Months | Months | Months |
| a Taxable year beginning in 2010 | 17a | | | | |
| b Taxable year beginning in 2011 | 17b | | | | |
| c Taxable year beginning in 2012 | 17c | | | | |
| 18 Enter taxable income for each period for taxable year beginning in 2013 | 18 | | | | |

| | | | (a) | (b) | (c) | (d) |
|----|--|----------|---------|---------|---------|--------|
| | | | First 4 | First 6 | First 9 | Entire |
| 19 | Enter taxable income for the following periods: | | Months | Months | Months | Year |
| | a Taxable year beginning in 2010 | 19a | | | | |
| | b Taxable year beginning in 2011 | 19b | | | | |
| | c Taxable year beginning in 2012 | 19c | | | | |
| 20 | Divide the amount in each column on line 17a by the amount in column (d) on line 19a | 20 | | | | |
| 21 | Divide the amount in each column on line 17b by the amount in column (d) on line 19b | 21 | | | | |
| 22 | Divide the amount in each column on line 17c by the amount in column (d) | | | | | |
| | on line 19c | 22 | | | | |
| | Add lines 20 through 22 | 23 | | | | |
| 24 | Divide line 23 by three (3). | 24 | | | | |
| 25 | Divide line 18 by line 24 | 25 26 | | | | |
| 26 | Calculate the tax on the amount in each column on line 25 - see instructions | 20 | | | | |
| 27 | Divide the amount in columns (a) through (c) on line 19a by the amount in column (d) on line 19a | 27 | | | | |
| 28 | Divide the amount in columns (a) through (c) on line 19b by the amount in column (d) on line 19b | 28 | | | | |
| 29 | Divide the amount in columns (a) through (c) on line 19c by the amount in | | | | | |
| | column (d) on line 19c | 29 | | | | |
| 30 | Add lines 27 through 29 | 30 | | | | |
| 31 | Divide line 30 by three (3) | 31 | | | | |
| 32 | Multiply the amount in columns (a) through (c) of line 26 by the amount in the | | | | | |
| | corresponding column of line 31. In column (d), enter the amount from line 26, column (d) | 32 | | | | |
| 33 | Enter tax from recapture of tax credits for each payment period - see instr | 33 | | | | |
| 34 | Subtotal tax - add lines 32 and 33 | 34 | | | | |
| 35 | For each period, enter the amount of nonrefundable tax credits. See instr | 35 | | | | |
| 36 | Arizona tax liability - subtract line 35 from line 34. If zero or less, enter zero | 36 | | | | |
| 37 | Refundable tax credits - see instructions | 37 | | | | |
| 38 | Claim of right adjustment - see instructions | 38 | | | | |
| 39 | Net liability - subtract the sum of line 37 and line 38 from line 36. | | | | | |
| | If zero or less, enter zero | 39 | | | | |
| 40 | Multiply line 39 by 90% | 40 | | | | |
| 41 | Add the amounts in all preceding columns from Part III, line 48 - see instr | 41 | | | | |
| 42 | Adjusted seasonal installments. Subtract line 41 from line 40. | | | | | |
| | If zero or less, enter zero | 42 | | | | |

Part III - Required Installments

| | | | (a) | (b) | (c) | (d) |
|----|---|----|-------------|-------------|-------------|-------------|
| | | | 1st | 2nd | 3rd | 4th |
| | | | Installment | Installment | Installment | Installment |
| 43 | If only one of the above parts is completed, enter the amount in each column | | | | | |
| | from line 16 or line 42. (If both parts are completed, enter the smaller of the | | | | | |
| | amounts in each column from line 16 or line 42.) | 43 | | | | |
| 44 | Enter 25% of line 2d on Form 120W in each column. NOTE: "Large corporations" | | | | | |
| | see instr. for line 4, found on page 2 of the instructions, for the amount to enter | 44 | | | | |
| 45 | Enter the amount from line 47 of this schedule for the preceding column | 45 | | | | |
| 46 | Add lines 44 and 45. Enter the total | 46 | | | | |
| 47 | If line 46 is more than line 43, subtract line 43 from line 46. Otherwise, enter zero | 47 | | | | |
| 48 | Required Installments. Enter the smaller of line 43 or line 46 here and on | | | | | |
| | Form 120W, page 1, line 4 | 48 | | | | |

2013 Estimated Tax Worksheet for Corporations

Obtain additional information or assistance by calling one of the numbers listed below:

| Phoenix | (602) 255-3381 |
|--|----------------|
| From area codes 520 and 928, toll-free | (800) 352-4090 |
| Hearing impaired TDD user | |
| Phoenix | (602) 542-4021 |
| From area codes 520 and 928, toll-free | (800) 397-0256 |

Obtain tax rulings, tax procedures, tax forms and instructions, and other tax information by accessing the department's Internet home page at www.azdor.gov.

General Instructions

Who Is Required To Make Arizona Estimated Tax Payments

Entities filing Forms 99T, 120, 120A, or 120S that expect an Arizona tax liability for the taxable year of at least \$1,000 are required to make Arizona estimated tax payments.

A unitary group of corporations filing a combined return on Form 120 must make estimated tax payments on a combined basis. Therefore, a unitary group, as a single taxpayer, must make estimated tax payments if its Arizona tax liability for the taxable year is at least \$1,000.

An Arizona affiliated group filing a consolidated return pursuant to ARS § 43-947 on Form 120 must make estimated tax payments on a consolidated basis. Therefore, an Arizona affiliated group, as a single taxpayer, must make estimated tax payments if its Arizona tax liability for the taxable year is at least \$1,000.

Rounding Dollar Amounts

Taxpayers must round amounts to the nearest whole dollar. If 50 cents or more, round up to the next dollar. If less than 50 cents, round down.

Specific Instructions

All taxpayers who are required to make estimated tax payments should use Form 120W to compute the required annual payment of estimated tax and the required installments.

Line 1 - Arizona Tax Liability

This amount is the taxpayer's estimated tax liability for the current taxable year. The Arizona tax liability is determined as follows:

- (a) Form 120, 120A, and 120S filers [income tax plus tax from recapture of tax credits] less [nonrefundable tax credits and refundable tax credits]; or
- (b) Form 99T filers income tax.

Claim of right adjustments (Forms 120 and 120A): A taxpayer that computes its tax liability under the claim of right provisions should base its estimated tax liability on the net tax liability computed under the claim of right provisions.

Line 2 - Required Annual Payment

The Arizona required annual payment of estimated tax is the smaller of:

- (a) *All taxpayers* ninety percent of the taxpayer's Arizona tax liability (reduced by any refundable tax credits and the claim of right adjustment, if applicable) for the current taxable year; **or**
- (b) *Forms 99T, 120, and 120A* one hundred percent of the taxpayer's Arizona tax liability (reduced by any refundable tax credits and the claim of right adjustment, if applicable) for the prior taxable year.

Form 120S - an amount equal to the sum of: (a) ninety percent of the portion of the current taxable year's Arizona tax liability that is attributable to built-in gains income or certain capital gains income and (b) one hundred percent of the portion of the prior taxable year's Arizona tax liability that is attributable to excess net passive income.

NOTE: Forms 99T, 120, and 120A filers must meet certain conditions in order to make estimated tax payments equal to one hundred percent of the prior taxable year's tax liability. (See instructions for line 2b.)

Form 120S filers may not use one hundred percent of the prior taxable year's tax liability. In addition, Form 120S filers must meet certain conditions in order to make estimated tax payments equal to the amount calculated in (b) above. (See instructions for line 2c.)

Line 2a - (All Taxpayers)

Multiply line 1 by 90 percent. Enter the result on line 2a.

Line 2b - (Forms 99T, 120 and 120A)

Determine the amount of the taxpayer's Arizona tax liability from the prior taxable year (reduced by any refundable tax credits and the claim of right adjustment, if applicable). Enter this amount on line 2b.

DO NOT COMPLETE THIS LINE IF: (1) a return was not filed for the 2012 taxable year showing at least some amount of tax liability (an amount greater than zero); OR (2) the 2012 taxable year was a period of less than twelve months. Skip line 2b and enter the amount from line 2a on line 2d.

Line 2c - (Form 120S)

Enter an amount on line 2c that is the sum of:

- Ninety percent of the portion of the 2013 Arizona tax liability that is attributable to built-in gains income or certain capital gains income; plus
- One hundred percent of the portion of the 2012 Arizona tax liability that is attributable to excess net passive income.

DO NOT COMPLETE THIS LINE IF the 2012 taxable year was a period of less than twelve months. Skip line 2c and enter the amount from line 2a on line 2d.

Line 2d - (All Taxpayers)

Forms 99T, 120, and 120A: Enter the smaller of line 2a or line 2b (if an amount was entered on line 2b).

Form 120S: Enter the smaller of line 2a or line 2c (if an amount was entered on line 2c).

Line 3 - Installment Due Dates

Calendar year and fiscal year basis taxpayers are required to make their Arizona corporate estimated tax payments by the 15th day of the 4th, 6th, 9th, and 12th months of the taxable year. If the installment due date falls on a weekend or legal holiday, the payment is considered timely if made on the next business day.

Note for short period returns: *Enter the installment due dates and number of installments required by the Internal Revenue Service.*

Line 4 - Required Installments

When making estimated tax payments, be sure to take into account any 2012 overpayment that the taxpayer chose to credit against its 2013 Arizona tax liability.

Annualized Income Installment Method and/or Adjusted Seasonal Installment Method

If the taxpayer's income is expected to vary during the taxable year because, for example, it operates its business on a seasonal basis, it may be able to lower the amount of one or more required installments by using the annualized income installment method or the adjusted seasonal installment method.

Use Schedule A to calculate the amount of one or more required installments using one or both of these methods. If Schedule A is used for any payment due date, it must be used for all payment due dates.

Use Schedule A to arrive at the amount of each required installment and to select the lesser of:

- the annualized income installment;
- the adjusted seasonal installment (if applicable); or
- the regular installment (25% of the required annual payment) increased by any reduction recapture under IRC § 6655(e)(1)(B).

Instructions for "Large Corporations" (Forms 120 and 120A)

"Large corporation" means a corporation or unitary group of corporations if the corporation, or a predecessor corporation, had federal taxable income of one million dollars or more for any of the immediately preceding three taxable years, excluding any federal net operating loss or capital loss carrybacks or carryovers. An Arizona affiliated group filing a consolidated return pursuant to ARS § 43-947 is treated as a single corporation for purposes of applying the large corporation definition.

A. If the taxpayer DOES NOT USE the annualized income installment method or the adjusted seasonal installment method, follow the instructions below to compute the amounts to enter on Form 120W, line 4.

If line **2a** is **less than** line **2b**:

• Enter 25 percent of line 2a in columns (a) through (d) of line 4.

If line **2b** is **less than** line **2a**:

- Enter 25 percent of line 2b in column (a) of line 4.
- Determine the amount to enter in column (b) as follows:
 - (i) Subtract line 2b from line 2a,
 - (ii) Add the result to the amount on line 2a, and
 - (iii) Multiply the total in (ii) above by 25 percent.
- Enter 25 percent of line 2a in columns (c) and (d).

B. If the taxpayer DOES USE the annualized income installment method and/or the adjusted seasonal installment method, use the following instructions to determine the amounts to enter on the Form 120W, Schedule A, Part III, line 44, columns (a) through (d). Then complete the remainder of the lines in Part III of Schedule A. Enter the amounts from Schedule A, Part III, line 48, columns (a) through (d) on Form 120W, line 4, columns (a) through (d).

If Form 120W, line **2a** is **less than** line **2b**:

• Enter 25 percent of line 2a in columns (a) through (d) of Schedule A, Part III, line 44.

If Form 120W, line 2b is less than line 2a:

- Enter 25 percent of line 2b in column (a) of Schedule A, Part III, line 44.
- Determine the amount to enter in column (b) of Schedule A, Part III, line 44 as follows:
 - (i) Subtract line 2b from line 2a,
 - (ii) Add the result to the amount on line 2a, and (iii) Multiply the total in (ii) above by 25 percent.
- Enter 25 percent of line 2a in columns (c) and (d) of Schedule A, Part III, line 44.

Form 120W, Schedule A

Follow the steps below to determine which parts of the Form 120W, Schedule A, to complete.

- If only the annualized income installment method is used, complete Parts I and III of Schedule A.
- If only the adjusted seasonal installment method is used, complete Parts II and III of Schedule A.
- If both methods are used, complete all three parts of Schedule A.
- All taxpayers: In each column on Form 120W, line 4, enter the amounts from the corresponding column of line 48 of Schedule A.

CAUTION: Do not compute any required installment until after the end of the month preceding the due date for that installment.

Part I - Annualized Income Installment Method

Line 1 - Annualization Periods

Enter the annualization period that the taxpayer is using in the space on line 1, columns (a) through (d), respectively.

| Forms 120, 120A, and 120S | | | | | | | | |
|---------------------------|--------------------|--------------------|--------------------|--------------------|--|--|--|--|
| Option | 1st Installment | 2nd Installment | 3rd Installment | 4th Installment | | | | |
| Standard option | 3 | 3 | 6 | 9 | | | | |
| Option 1 | 2 | 4 | 7 | 10 | | | | |
| Option 2 | 3 | 5 | 8 | 11 | | | | |

| Form 99T | | | | | | | | | |
|-----------------|--------------------|--------------------|--------------------|--------------------|--|--|--|--|--|
| Option | 1st Installment | 2nd Installment | 3rd Installment | 4th Installment | | | | | |
| Standard option | 2 | 3 | 6 | 9 | | | | | |
| Option 1 | 2 | 4 | 7 | 10 | | | | | |

Line 3 - Annualization Amounts

Enter the annualization amounts for the option used on line 1.

| Forms 120, 120A, and 120S | | | | | | | | | |
|---------------------------|--------------------|--------------------|--------------------|--------------------|--|--|--|--|--|
| Option | 1st Installment | 2nd Installment | 3rd Installment | 4th Installment | | | | | |
| Standard option | 4 | 4 | 2 | 1.33333 | | | | | |
| Option 1 | 6 | 3 | 1.71429 | 1.2 | | | | | |
| Option 2 | 4 | 2.4 | 1.5 | 1.09091 | | | | | |

| Form 99T | | | | | | |
|-----------------|--------------------|--------------------|--------------------|--------------------|--|--|
| Option | 1st Installment | 2nd Installment | 3rd Installment | 4th Installment | | |
| Standard option | 6 | 4 | 2 | 1.33333 | | |
| Option 1 | 6 | 3 | 1.71429 | 1.2 | | |

Line 5 - Calculate the Tax

Calculate the tax on the amount in each column using the instructions for 2012 Form 99T, line 4; or 2012 Form 120, line 16; or 2012 Form 120A, line 8; or 2012 Form 120S, line 12.

Line 6 - Tax From Recapture of Tax Credits

Enter the amount of tax due from recapture of the environmental technology facility, healthy forest enterprises and renewable energy industry tax credits.

Line 8 - Nonrefundable Tax Credits

Enter the total amount of nonrefundable tax credits to which the taxpayer is entitled because of events that occurred during the months shown in the column headings used to calculate annualized taxable income. Calculate this amount using the instructions for 2012 Form 120, line 19; or 2012 Form 120A, line 11; or 2012 Form 120S, line 15. Form 99T filers, enter zero.

Line 10 - Refundable Tax Credits

Enter the total amount of refundable tax credits to which the taxpayer is entitled because of events that occurred during the months shown in the column headings used to calculate annualized taxable income. Calculate this amount using the instructions for 2012 Form 120, line 24; or 2012 Form 120A, line 16; or 2012 Form 120S, line 20. Form 99T filers, enter zero.

Line 11 - Claim of Right Adjustment (Forms 120 and 120A)

A taxpayer that computes its tax liability under the claim of right provisions should base its estimated tax liability on the net tax liability computed under the claim of right provisions.

Line 15 - Cumulative Installments

Complete column (a) before completing columns (b) through (d). Before completing line 15 *in columns (b) through (d)*, complete the following items in each of the preceding columns: line 16; Part II (if applicable); and Part III.

EXAMPLE: Complete line 16, Part II (if using the adjusted seasonal installment method), and Part III, *in column (a)* before completing line 15 *in column (b)*.

Part II - Adjusted Seasonal Installment Method

Do not complete this part unless the taxpayer's base period percentage for any six consecutive months of the taxable year equals or exceeds 70 percent. The term "base period percentage" for any period of six consecutive months is the average of the three percentages calculated by dividing the taxable income for the corresponding six consecutive month period in each of the three preceding taxable years by the taxable income for each of their respective taxable years.

Line 26 - Calculate the Tax

Calculate the tax on the amount in each column using the instructions for 2012 Form 99T, line 4; or 2012 Form 120, line 16; or 2012 Form 120A, line 8; or 2012 Form 120S, line 12.

Line 33 - Tax From Recapture of Tax Credits

Calculate the tax from the recapture of the environmental technology facility credit, the credits for healthy forest enterprises, and the credit for renewable energy industry.

Line 35 - Nonrefundable Tax Credits

Enter the total amount of nonrefundable tax credits to which the taxpayer is entitled because of events that occurred during the months shown in the column headings above line 17. Calculate this amount using the instructions for 2012 Form 120, line 19; or 2012 Form 120A, line 11; or 2012 Form 120S, line 15. Form 99T filers, enter zero.

Line 37 - Refundable Tax Credits

Enter the total amount of refundable tax credits to which the taxpayer is entitled because of events that occurred during the months shown in the column headings used to calculate taxable income for the period. Calculate this amount using the instructions for 2012 Form 120, line 24; or 2012 Form 120A, line 16; or 2012 Form 120S, line 20. Form 99T filers, enter zero.

Line 38 - Claim of Right Adjustment (Forms 120 and 120A)

A taxpayer that computes its tax liability under the claim of right provisions should base its estimated tax liability on the net tax liability computed under the claim of right provisions.

Line 41 - Cumulative Installments

Complete column (a) before completing columns (b) through (d). Before completing line 41 in columns (b) through (d), complete lines 42 through 48 in each of the preceding columns.

EXAMPLE: Complete lines 42 through 48 in column (a) before completing line 41 in column (b).

Arizona Amended Corporation Income Tax Return

ARIZONA FORM

120X For the \Box calendar year 2012 or \Box fiscal year beginning $[M,M_1D,D_1Y,Y,Y,Y]$ and ending $[M,M_1D,D_1Y,Y,Y,Y]$.

| | isiness telephone number | | Name | | | Employe | r identif | ication number | (EIN) |
|-----------|-----------------------------------|---------------------|---|-------------------------------------|------------------|----------|-----------|---------------------|-------|
| (W | ith area code) | Please | | | | | | | |
| | | Туре | Number and street or PO Box | | | | | | |
| | siness activity code number | or | | | | AZ trans | action p | rivilege tax num | nber |
| (" | om federal Form 1120) | Print | City or town, state, and ZIP code | | | | | | |
| | 1 | | | | DO NOT USE | THE | 2012 F | ORM 120X | то |
| 65 | Check box if: 🔲 Name | change | Address change | | AMEND A PF | RIOR TA | XABL | E YEAR. L | USE |
| Α | | | t box on Form 120, question B to (<i>see instr</i> | · · | THE FORM 12 | | THE 1 | FAXABLE YE | EAR |
| | | | combined (unitary group) A3 Consolidat | ied | BEING AMENI | | NOTM | | DEA |
| В | Reason for filing Form 120 | | | | REVENUE USE C | JNLY. DO | NOTIM | ARK IN THIS A | REA. |
| | B1 Finalized federal au | | | | | | | | |
| | B2 Amended federal re | • | | | | | | | |
| _ | B3 Arizona adjustment | | | | | | | | |
| С | | | return includes a capital loss carryback, and | | | | | | |
| _ | | | e capital loss originated: [M,M]D,D]Y, | Υ,Υ,Υ | | | | | |
| D | | | ona filing method to (see instructions): | | | | | | |
| _ | Separate company | | ned (unitary group) | | 81 | | 66 | | |
| Е | Multistate corporations | - | | I | | | | | |
| | Arizona apportionment (<i>cl</i> | - | | (a) | (b) | - | | (C) Corrected | |
| | | IDARD 58 | ales Factor DENHANCED Sales Factor | As Originally Reported or Adjust | ed To Add or S | - | | Corrected Amount | |
| 4 | Taxabla incomo | | | | 00 | 00 | 1 | | 00 |
| | | | | | 00 | 00 | 2 | | 00 |
| | | | nd 2 | | 00 | 00 | 3 | | 00 |
| | | | | | 00 | 00 | 4 | | 00 |
| | | | line 4 from line 3. WHOLLY ARIZONA | | | 00 | | | |
| 5 | | | | (| 00 | 00 | 5 | | 00 |
| 6 | | | 5. MULTISTATE CORPORATIONS ONLY | | 00 | 00 | 6 | | 00 |
| | | | Ints. Multistate corporations only | | 00 | 00 | 7 | | 00 |
| | | | ne 7 from line 6. Multistate corporations only. | | 00 | 00 | 8 | | 00 |
| | | | Schedule C or Schedule ACA | • | | | 9 | | |
| | | | y line 8 by line 9. Multistate corporations only. | (| 00 | 00 | 10 | | 00 |
| | | | Multistate corporations only | | 00 | 00 | 11 | | 00 |
| 12 | Income attributable to Arizo | na - <i>add lii</i> | nes 10 and 11. Multistate corporations only. | | 00 | 00 | 12 | | 00 |
| 13 | Arizona income before NO | L - from li | ine 5 or line 12 | | 00 | 00 | 13 | | 00 |
| 14 | Arizona basis net operating | g loss carr | yforward - attach computation schedule. | | 00 | 00 | | | 00 |
| 15 | Arizona taxable income - s | subtract lir | ne 14 from line 13 | (| 00 | 00 | | | 00 |
| 16 | Enter tax. Tax is 6.968 per | rcent of lin | ne 15 or \$50, whichever is greater | | 00 | 00 | | | 00 |
| | • | | om Form 300, Part II, line 28 | | 00 | 00 | | | 00 |
| | | | | | 00 | 00 | | | 00 |
| | | | rm 300, Part II, line 52 | | 00 | 00 | | | 00 |
| | | | ch nonrefundable credit claimed | | <u> </u> | | | <u> </u> | |
| | | | ne 18 | | 00 | 00 | | | 00 |
| | | | ee instructions before completing this line. | | 00 | 00 | | | 00 |
| | | | d tax credit - <i>subtract line 22 from line 21</i> | | 00 | 00 | 23 | | 00 |
| | | | es) and enter amount(s) 24 | | 24 | 00 | | | |
| | • • | | novmente offer it was filed from page 2.5 | | 2 <u>5</u> 26 | 00 | | | |
| | - | | payments after it was filed - from page 2, S | | | | 27 | | 00 |
| | | | riginal return or as later adjusted - see instr | | | | | | 00 |
| | | | tax liability - subtract line 28 from line 27 | | | | 20 29 | | 00 |
| | | | han line 29, enter the total due | | | | 30 | | 00 |
| | | - | | | | | 31 | | 00 |
| | | | | | | | 32 | | 00 |
| | • | | r than line 23(c), enter the overpayment | | | | 33 | | 00 |
| | | - | 013 estimated tax | | 34 | 00 | | | |
| <u>35</u> | Amount to be refunded - s | | e 34 from line 33 | | | | 35 | | 00 |
| AD | OR 10341 (12) | | | | | | | | |

| Schedule C - Apportionment Formula | (Multistate Cor | porations Only) | See instructions, pages 5 and 6. |
|------------------------------------|-----------------|-----------------|----------------------------------|

| C1 | Property Factor | NOTE: Qualify | ving air carriers must use | Schedule ACA |
|----|--|------------------------|----------------------------|------------------|
| | Value of real and tangible personal property (by averaging the | Column A | Column B | Column C |
| | value of owned property at the beginning and end of the tax | Total Within Arizona | Total Everywhere | Ratio Within |
| | period; rented property at capitalized value) | Round to the | Round to the | Arizona A ÷ B |
| | a Owned property (at original cost): | Nearest Dollar | Nearest Dollar | A÷D |
| | Inventories | | | |
| | Depreciable assets - (do not include Construction in Progress) Land | | | |
| | Other assets - (describe) | | | |
| | Less: Nonbusiness property (if included in above totals) | () | () | |
| | Total of section a | | | |
| | b Rented property (capitalize at 8 times net rental paid) | | | |
| | ${\bf c}$ Total owned and rented property (section a total plus section b) | | | • |
| C2 | Payroll Factor | | | |
| | Total wages, salaries, commissions and other compensation | | | |
| | paid to employees (per federal Form 1120 or payroll reports) | | | • |
| C3 | Sales Factor | | | |
| | a Sales delivered or shipped to Arizona purchasers | | | |
| | b Other gross receipts | | | |
| | c Total sales and other gross receipts | | | |
| | d Weight AZ sales - (STANDARD uses X 2; ENHANCED uses X 8). | X 2 OR X 8 | | |
| | e Sales factor (for column A - multiply item c by item d; | | | |
| | for column B - enter the amount from item c) | | | • |
| C4 | Total ratio - add C1(c), C2, and C3(e), in column C | | | • |
| C5 | Average apportionment ratio - divide line C4, column C, by the der | nominator (STANDARD di | ivides by four (4); | |
| | ENHANCED divides by ten (10)). Enter the result in column C, and | on page 1, line 9(c) | | • |

EIN

Schedule D - Schedule of Payments (List payment date and amount).

| D1 | Payment with original return | D1 | 00 |
|----|-------------------------------------|----|----|
| D2 | Payment after original return filed | D2 | 00 |
| D3 | Payment after original return filed | D3 | 00 |
| D4 | Total - add lines D1, D2 and D3 | D4 | 00 |

Schedule E - Explanation of Changes (See instructions, page 6).

| Certification | The following certification must be signed by | one or more of the following | officers (president, tre | easurer, or any other principal officer). |
|------------------------|--|------------------------------|--------------------------|---|
| | Under penalties of perjury, I(we), the undersi including the accompanying schedules and complete return, made in good faith, for the | statements, and to the best | of my(our) knowled | ge and belief, it is a true, correct and |
| Please Sign Here | Officer's Signature | Date | Title | |
| | Officer's Signature | Date | Title | |
| Paid Preparer's | Preparer's Signature | | Date | Preparer's PTIN |
| Use Only | Firm's Name (or Preparer's Name, if self-emp | bloyed) | | Firm's I EIN or SSN |
| | Firm's Address | | ZIP Code | Firm's Telephone Number |

2012 Arizona Amended Corporation Income Tax Return

Obtain additional information or assistance by calling one of the numbers listed below:

| Phoenix | (602) 255-3381 |
|--|----------------|
| From area codes 520 and 928, toll-free | (800) 352-4090 |
| Hearing impaired TDD user | |
| Phoenix | (602) 542-4021 |
| From area codes 520 and 928, toll-free | (800) 397-0256 |

Obtain tax rulings, tax procedures, tax forms and instructions, and other tax information by accessing the department's Internet home page at www.azdor.gov.

General Instructions

Use of 2012 Form 120X

Use the 2012 form to amend only the 2012 Form 120 or Form 120A, as originally filed, or as it was later adjusted by an amended return, Department of Revenue correction notice, or an audit, whichever is latest.

File an amended return for a prior taxable year on the Form 120X for that taxable year. Do not use the 2012 Form 120X to file an amended return for a prior taxable year.

NOTE: If you need to amend a year prior to 2012, Form 120X for prior years are available on the department's website at www.azdor.gov/Forms/Corporate.aspx.

If an amended return is filed for a taxable year prior to 2005, attach a copy of the original Arizona return.

When to File Form 120X

Form 120X may be filed only after the taxpayer has filed its original tax return (Form 120 or Form 120A) for the taxable year 2012. Generally, Form 120X must be filed within four years after the date the original return was due or after the date that the taxpayer filed it, whichever was later.

Do not file an amended return until the original return has been processed.

Reporting of Federal Amended Return Changes or Finalized Revenue Agent Report (RAR)

A taxpayer who files an amended return with the Internal Revenue Service (IRS) must file an Arizona amended return within 90 days of its final determination by the IRS.

The taxpayer must report changes or corrections of the taxpayer's taxable income by the IRS or as the result of renegotiation of a contract or subcontract with the United States to the department. The taxpayer must, within 90 days after the final determination of the change or correction, either:

- File a copy of the final determination with the department, concede the accuracy of the determination or state any errors, and request the department to recompute the tax owed to Arizona; or
- File an amended return as required by the department.

The department may require the taxpayer to file an amended return if the department does not have the necessary information to recompute the tax owed to Arizona.

Consolidated Return Election

The common parent of an affiliated group of corporations that files a federal consolidated return may elect to file an Arizona consolidated return. The common parent must make the election by the due date, including extensions, for filing the original return. A taxpayer may file the 2012 Form 120X to change its method of filing to consolidated for the taxable year 2012 only if the 2012 Form 120X is filed by the due date, including extensions, of the taxpayer's 2012 Form 120.

Refer to the 2012 Form 120 instructions for more information about the requirements for the election to file on a consolidated basis.

Required Attachments to Form 120X

Attach any schedules, forms, and/or statements which are necessary to fully explain and substantiate the change(s).

CHANGING THE ARIZONA APPORTIONMENT RATIO (FOR AIR CARRIERS)? Attach Schedule ACA.

REPORTING FEDERAL AMENDED RETURN CHANGES? Attach a copy of the amended return with all applicable schedules.

REPORTING FINALIZED RAR CHANGES? Attach a copy of the RAR with all applicable schedules.

CHANGING THE ARIZONA METHOD OF FILING (INFORMATION QUESTION D)? Complete Form 51, *Combined or Consolidated Return Affiliation Schedule*, according to the Form 51 instructions and attach it to Form 120X.

Rounding Dollar Amounts

Taxpayers must round amounts to the nearest whole dollar. If 50 cents or more, round up to the next dollar. If less than 50 cents, round down.

Specific Instructions

Type or print the required information in the name, address, and information boxes on the top of page 1. If this is a consolidated return, enter the common parent corporation's name and address. The name for a consolidated return should include the phrase "and affiliates." If this is a combined return, enter the name and address of the corporation under which the group is filing. The name for the combined return should include either the phrase "and unitary affiliates" or "and unitary subsidiaries," whichever is applicable.

Indicate the period covered by the taxable year, and whether the taxable year is a calendar year or a fiscal year.

Enter the corporation's employer identification number (EIN), which is the taxpayer identification number (TIN). If this is a consolidated return, enter the TIN of the common parent corporation. If this is a combined return, enter the TIN of the corporation under which the group is filing.

Enter the corporation's Arizona transaction privilege tax number.

• If this is a consolidated return, enter the common parent corporation's Arizona transaction privilege tax number. If the common parent does not have an Arizona transaction privilege tax number, leave the box blank.

• If this is a combined return, enter the Arizona transaction privilege tax number of the corporation under which the group is filing. If this corporation does not have an Arizona transaction privilege tax number, leave the box blank.

All returns, statements, and other documents filed with the department require a TIN. Taxpayers that fail to include their TIN may be subject to a penalty. Paid tax return preparers must include their TIN where requested. The TIN for a paid tax return preparer is the individual's social security number or the EIN of the business. Paid tax return preparers that fail to include their TIN may be subject to a penalty.

Information question A: If the correct box WAS NOT CHECKED on the 2012 Form 120, information question B, indicate the correct method of filing by checking the appropriate box. Explain the correction on the 2012 Form 120X, Schedule E.

If the correct box WAS CHECKED on the 2012 Form 120, information question B: (i) do not check any boxes for information question A and (ii) answer information question D, if Form 120X is being filed to change the Arizona method of filing.

Information question B: Check the Arizona adjustments only box if the amended return is being filed to report only state changes. State change examples include adjustments to the apportionment ratio and adjustments to either additions to or subtractions from federal taxable income.

Information question C: If this amended return is filed to incorporate a capital loss carryback, check the box and enter the last day (month, day and year) of the tax year the capital loss originated.

Information question D: If this amended return is filed to change the Arizona method of filing, check the appropriate box. Complete the Form 120X, Schedule E, to explain the changes. Attach a completed Form 51 to Form 120X.

Information question E: If this amended return includes changes to the Arizona apportionment ratio, check the appropriate box. Complete Form 120X, Schedule C, (or attach a revised Schedule ACA, if applicable) and explain the changes on Schedule E.

Lines 1 through 8, lines 10 through 19, and lines 21 through 23 -

NOTE: Columns (a) and (c) must be completed for each line whether or not a change has been made to a particular line. Enter an amount in column (b) only if a change has been made for a particular line.

- **Column (a)**: Enter the amounts as shown on the original return or as adjusted by any prior audit, amended return, or Department of Revenue correction notice, whichever is latest.
- **Column (b)**: Enter the amount(s) of any change(s). Attach any schedules, forms, and/or statements which are necessary to fully explain and substantiate the change(s). The amounts entered in column (b) should be the net increase or net decrease for each line that has been changed. Use a minus sign to indicate decreases entered in column (b).

• **Column (c)**: Add the increase in column (b) to the amount in column (a) or subtract the decrease in column (b) from column (a). Enter the result here. If the line has not been changed, enter the amount from column (a) in column (c).

Line 9 - Apportionment Ratio (Multistate Taxpayers Only)

If the apportionment ratio is being amended, enter the amended apportionment ratio in column (c) from page 2, Schedule C, line C5, column C, or from Schedule ACA, line 3. If the apportionment ratio is not being amended, enter the apportionment ratio from the 2012 Form 120, page 1, line 9, or as adjusted by any prior audit or amended return, whichever is latest. The taxpayer must carry out the ratio on line 9 to six places.

Refer to the Schedule ACA or Schedule C instructions for more information. Do not enter an amount on page 1, line 9, before reading the Schedule ACA or Schedule C instructions.

Line 16 - Arizona Tax

Multiply Arizona taxable income [line 15(c)] by 6.968 percent. If the computed amount of tax is less than \$50, enter the minimum tax of \$50. Every corporation required to file a return shall pay a \$50 minimum tax in accordance with Arizona Revised Statutes (ARS) § 43-1111.

Combined or consolidated returns - a unitary group or an Arizona affiliated group is considered a single taxpayer. The minimum tax is imposed on the single taxpayer rather than on each corporation within the group.

Line 17 - Tax From Recapture of Tax Credits

Enter the amount of tax due from recapture tax credits from Form 300, Part II, line 28.

Line 18 - Subtotal

Add lines 16 and 17. This is the amount of tax to which the total amount of tax credits claimed by the taxpayer may be applied.

Line 19 - Nonrefundable Tax Credits

Enter the allowable nonrefundable tax credit amount from Form 300, Part II, line 52. This amount cannot be larger than the amount on Form 120X, line 18.

- Enterprise Zone Credit. Taxpayers located in a former enterprise zone before June 30, 2011, may qualify to claim a second or third year tax credit for qualified employment positions. Complete Form 304 to claim this tax credit.
- Environmental Technology Facility Credit. This tax credit is for costs incurred in constructing a qualified environmental technology manufacturing, producing, or processing facility as described in ARS § 41-1514.02. Complete Form 305 to claim this tax credit.
- Military Reuse Zone Credit. This tax credit is for net increases in employment of full-time employees working in a military reuse zone established under Arizona law. Complete Form 306 to claim this tax credit.
- **Credit for Increased Research Activities.** This tax credit is for taxpayers who incur qualified research expenses for research conducted in Arizona. The credit

applies to taxable years beginning from and after December 31, 2000. A portion of the excess credit claimed for taxable years beginning from and after December 31, 2009 may be refundable with approval from the Arizona Commerce Authority. Be sure to include only the nonrefundable portion on line 19. Complete Form 308 to claim this tax credit.

- **Pollution Control Credit.** This tax credit is for expenses incurred during the taxable year to purchase real or personal property used in the taxpayer's trade or business in Arizona to control or prevent pollution. Complete Form 315 to claim this tax credit.
- Credit for Taxes Paid for Coal Consumed in Generating Electrical Power. This tax credit is for a percentage of the amount paid by the seller or purchaser as transaction privilege tax or use tax for coal sold to the taxpayer that is consumed in the generation of electrical power in Arizona. "Amount paid by the seller or purchaser as transaction privilege tax or use tax" means that the Arizona transaction privilege tax was passed through to the taxpayer by the seller as an added charge or that the seller collected the Arizona use tax from the taxpayer or that the taxpayer paid the Arizona use tax to the department. Complete Form 318 to claim this tax credit.
- Credit for Solar Hot Water Heater Plumbing Stub Outs and Electric Vehicle Recharge Outlets. This tax credit is for the installation of solar hot water heater plumbing stub outs and electric vehicle recharge outlets in houses or dwelling units constructed by the taxpayer. The houses or dwelling units must be located in Arizona. Complete Form 319 to claim this tax credit.
- **Credit for Employment of TANF Recipients.** This tax credit is for net increases in qualified employment for recipients of temporary assistance for needy families (TANF) who are residents of Arizona. Complete Form 320 to claim this tax credit.
- Agricultural Pollution Control Equipment Credit. This tax credit is for expenses incurred during the taxable year to purchase tangible personal property that is primarily used in the taxpayer's business in Arizona to control or prevent agricultural pollution. Complete Form 325 to claim this tax credit.
- **Credit for Donation of School Site.** This tax credit is for the donation of real property and improvements to an Arizona school district or Arizona charter school for use as a school or as a site for the construction of a school. Complete Form 331 to claim this tax credit.
- **Credits for Healthy Forest Enterprises.** These tax credits are for net increases in qualified employment positions in a healthy forest enterprise and net training and certifying costs. Use Form 332 to claim this tax credit.
- **Credit for Employing National Guard Members.** This credit is for an employer who has an employee that is a member of the Arizona National Guard and the employee

was placed on active duty. Use Form 333 to claim this tax credit.

- Motion Picture Credits. Motion picture production companies that produce motion pictures, commercials, music videos, or television series completely or partially in Arizona may claim a transferable income tax credit for production costs. To qualify, productions must have been preapproved by the Arizona Commerce Authority by December 31, 2010. Use Form 334 to claim this tax credit.
- Credit for Corporate Contributions to School Tuition Organizations. This credit is for corporations who make contributions to school tuition organizations which provide scholarships and tuition grants to children attending qualified nongovernmental schools. Use Form 335 to claim this tax credit.
- Credit for Solar Energy Devices Commercial and Industrial Applications. This credit is available to taxpayers that install solar energy devices for commercial, industrial, or any other nonresidential purpose in the taxpayer's trade or business located in Arizona. The taxpayer or an exempt organization may transfer the credit to a third party that either financed, installed, or manufactured the qualifying solar energy device. Use Form 336 to figure this tax credit.
- Credit for Water Conservation System Plumbing Stub Outs. The credit for water conservation system plumbing stub outs has expired. This credit may not be claimed for taxable years ending after December 31, 2011. However, any credit carryover established in calendar year 2011 and prior will be allowed for not more than five consecutive taxable years. Use Form 337 to figure any allowable credit carryover.
- Credit for Corporate Contributions to School Tuition Organizations for Displaced Students or Students With Disabilities. This tax credit is for corporations who make contributions to school tuition organizations that provide scholarships and tuition grants to qualifying children attending qualified nongovernmental schools. Use Form 341 to claim this tax credit.
- **Renewable Energy Production Tax Credit.** This tax credit is for taxpayers that produce electricity using qualified energy resources. Approval by the Department of Revenue is required prior to claiming this tax credit. Use Form 343 to claim this tax credit.
- Solar Liquid Fuel Credit. This tax credit is for taxpayers that increase research activities related to solar liquid fuel. Additional credits will become available in 2016 for production and delivery system costs. Use Form 344 to claim this tax credit.
- **Credit for New Employment.** This tax credit is for taxpayers that have net increases in employment. The credit limit is administered by the Arizona Commerce Authority. Use Form 345 to claim this tax credit.

- Additional Credit for Increased Research Activities for Basic Research Payments. This tax credit is for taxpayers that make qualified basic research payments for research conducted in Arizona. Approval by the Department of Revenue is required prior to claiming this tax credit. Use Form 346 to claim this tax credit.
- **Credit for Qualified Health Insurance Plans.** This tax credit is for employers that provide qualified health insurance plans or contribute to health savings accounts for its employees who are Arizona residents. Use Form 347 to claim this tax credit.

Complete the appropriate credit form for each credit. Attach the completed credit form(s) to Form 120X with Form 300, whether or not the amount claimed on line 19 has changed.

Line 20 - Credit Type

Indicate which tax credits were claimed on line 19 by writing the applicable form number(s) in the space provided. Complete this line whether or not the amount of tax credits claimed on line 19 has changed.

| Nonrefundable Income Tax Credit | Form |
|---|------|
| Enterprise Zone Credit | 304 |
| Environmental Technology Facility Credit | 305 |
| Military Reuse Zone Credit | 306 |
| Credit for Increased Research Activities | 308 |
| Pollution Control Credit | 315 |
| Credit for Taxes Paid for Coal Consumed in Generating Electrical Power | 318 |
| Credit for Solar Hot Water Heater Plumbing Stub Outs and Electric Vehicle Recharge Outlets | 319 |
| Credit for Employment of TANF Recipients | 320 |
| Agricultural Pollution Control Equipment Credit | 325 |
| Credit for Donation of School Site | 331 |
| Credits for Healthy Forest Enterprises | 332 |
| Credit for Employing National Guard Members | 333 |
| Motion Picture Credits | 334 |
| Credit for Corporate Contributions to School Tuition Organizations | 335 |
| Credit for Solar Energy Devices - Commercial and Industrial Applications | 336 |
| Credit for Water Conservation System Plumbing Stub Outs | 337 |
| Credit for Corporate Contributions to School Tuition Organizations for Displaced Students or Students With Disabilities | 341 |
| Renewable Energy Production Tax Credit | 343 |
| Solar Liquid Fuel Credit | 344 |
| Credit for New Employment | 345 |
| Additional Credit for Increased Research Activities for Basic Research Payments | 346 |
| Credit for Qualified Health Insurance Plans | 347 |

Line 22 - Clean Elections Fund Tax Credit

A taxpayer may claim a tax credit on the 2012 tax return for:

- A donation made directly to the Clean Elections Fund during the taxable year 2012, but before August 2, 2012; and/or
- A donation made to the Clean Elections Fund on the taxpayer's 2011 tax return that was filed before August 2, 2012.

The 2012 tax credit is equal to the amount of the donation(s) made before August 2, 2012, but cannot exceed twenty percent of the tax liability on line 21(c) or six hundred seventy dollars, whichever is higher. The tax credit is nonrefundable and the unused portion of the tax credit may not be carried forward.

| C | Calculation of 2012 Clean Elections Fund Tax Credit | | | | | |
|----|---|----|-----|----|--|--|
| 1. | Enter the amount donated directly to the fund during the taxable year 2012, but before August 2, 2012, PLUS the amount donated to the fund with the 2011 Form 120 filed before August 2, 2012, or 2011 Form 120A filed before August 2, 2012. | \$ | | 00 | | |
| 2. | Enter tax from 2012 Form 120X, line 21(c). | \$ | | 00 | | |
| 3. | Multiply amount on line 2 by 20 percent (.20). | \$ | | 00 | | |
| 4. | | \$ | 670 | 00 | | |
| 5. | Enter the larger of line 3 or line 4. | \$ | | 00 | | |
| 6. | Enter the smaller of line 1, line 2, or line 5 here and on 2012 Form 120X, line 22(c). | \$ | | 00 | | |

Line 24 - Refundable Tax Credits

Check the box marked 308 or 342 to indicate which of these tax credits the taxpayer is claiming. Enter the amount of the credit claimed on line 24. Attach the completed credit form(s) to Form 120X, whether or not the amount claimed on line 24 has changed.

Credit for Increased Research Activities. A portion of this tax credit is refundable for qualified taxpayers. The refund is limited to 75% of the excess credit, which is the current year's credit less the current year's tax liability, not to exceed the amount approved by the Arizona Commerce Authority. Attach your "Certificate of Qualification" from the Arizona Commerce Authority, Form 300 and Form 308 to your return. Enter the amount from Form 308, Part VI, line 46.

Credit for Renewable Energy Industry. This tax credit is for expanding or locating qualified renewable energy operations in Arizona and is refundable in five equal installments. Preapproval and postapproval are required through the Arizona Commerce Authority. Attach your "Certificate of Qualification" from the Arizona Commerce Authority and Form 342 to your tax return to claim this credit. Enter the amount from Form 342, Part VI, line 18.

If you are claiming both tax credits, check both boxes and add the amounts from the credit forms together and enter the total on line 24.

Line 25 - Payments (Extension, Estimated)

Enter the total amount from the original return (2012 Form 120, lines 25 and 26; or 2012 Form 120A, lines 17 and 18).

Line 26 - Payment With Original Return (Plus All Payments After It Was Filed)

Enter the amount from page 2, Schedule D, line D4.

Line 27 - Total Payments

Add lines 24, 25 and 26. Enter the total.

NOTE FOR CLAIM OF RIGHT RESTORATION: If the tax for the taxable year 2012 was computed under the provisions for a claim of right restoration, line 27 also includes the credit for the tax reduction for prior taxable year(s). Refer to Arizona Corporate Income Tax Procedure CTP 95-3 for further information. Write "ARS § 43-1130.01" and the total amount of the tax reduction for prior taxable year(s) in the space to the left of the total payment amount entered on line 27. The amount entered on line 27 is the total of lines 24, 25 and 26 and the tax reduction for the prior taxable year(s).

Line 28 - Overpayment From Original Return or as Later Adjusted

Enter the amount of any overpayment of tax from the original return (2012 Form 120, line 33, or 2012 Form 120A, line 25), and the total amount of any overpayments of tax from a Department of Revenue correction notice, a previously filed amended return (2012 Form 120X, line 33), or an audit.

Line 30 - Total Due

If line 23(c) is **larger** than line 29, enter the difference. This is the amount of tax due.

Line 31 - Penalty and Interest

Calculate any penalty and interest due. Calculate interest on the amount shown on line 30 at the prevailing rate. The interest period is from the original due date of the return to the payment date, and is compounded annually.

Line 32 - Payment Enclosed

Add lines 30 and 31, and enter the total here. This amount must be paid with the amended return. Payments can be made via check, electronic check, money order, or credit card.

Check or Money Order

Make checks payable to Arizona Department of Revenue. Write the taxpayer's EIN on the front of the check or money order. Include the check or money order with the return.

Internet Payments

Corporate taxpayers must be licensed by the Department of Revenue before they can register to pay taxes online. Go to www.aztaxes.gov to register and make payments over the internet.

Electronic payment from checking or savings account

Payments can be made electronically from a checking or savings account. Go to www.aztaxes.gov and choose the e-check option. There is no fee to use this method. This payment method will debit the amount from the specified checking or savings account on the date specified. If an electronic payment is made from a checking or savings account, a confirmation number will be generated. Please keep this confirmation number as proof of payment.

Credit card payment

Payments can be made via American Express, Discover, MasterCard or VISA credit cards. Go to www.aztaxes.gov and choose the credit card option. This will take you to the website of the credit card payment service provider. The service provider will charge a convenience fee based on the amount of the tax payment. The service provider will disclose the amount of the convenience fee during the transaction and the option to continue or cancel the transaction will be presented. If you accept the convenience fee and complete the credit card transaction, a confirmation number will be generated. Please keep this confirmation number as proof of payment.

Line 33 - Overpayment

If line 29 is **larger** than line 23(c), enter the difference. This amount is the overpayment from this amended return.

Line 34 - Amount to be Applied to 2013 Estimated Taxes

The taxpayer may apply part or all of an overpayment reported on line 33 as a 2013 estimated tax payment, if this

amended return is filed during the taxpayer's taxable year 2013. Enter the applicable amount on line 34. If the taxpayer wants the entire line 33 amount to be refunded, enter zero.

Line 35 - Amount to be Refunded

Subtract line 34 from line 33, and enter the difference. This is the net refund amount.

Schedule ACA – Air Carrier Apportionment Formula (Multistate Air Carriers Only)

Schedule ACA must be completed and attached only if the 2012 Form 120X is filed to amend the apportionment ratio. The taxpayer must complete Schedule ACA to amend the apportionment ratio originally computed on Schedule ACA or if the taxpayer incorrectly used the Form 120, Schedule C, rather than Schedule ACA to compute the apportionment ratio. Schedule ACA is available on the department's website: http://www.azdor.gov/Forms/Corporate.aspx. If the apportionment ratio is not being amended, enter the apportionment ratio from the 2012 Form 120 or as adjusted by any prior audit or amended return, whichever is latest, on the Form 120X, page 1, line 9, in column (a) and column (c).

ARS § 43-1139 requires a taxpayer that is a qualifying air carrier to use an alternate apportionment method to apportion its business income to Arizona.

The taxpayer must be engaged in air commerce. "Air commerce" means transporting persons or property for hire by aircraft in interstate, intrastate or international transportation. If the taxpayer files a combined or consolidated return, the combined group or the Arizona affiliated group must use this method of apportionment if 50 percent or more of the taxpayer's gross income is derived from air commerce. The taxpayer will apportion its business income by means of a single apportionment ratio computed under this method for all group members.

Schedule C – Apportionment Formula (Non-Air Carrier Multistate Taxpayers Only)

Schedule C must be completed only if the 2012 Form 120X is filed to amend the apportionment ratio (if the taxpayer was required to use Schedule C). If the apportionment ratio is not being amended, enter the apportionment ratio from the 2012 Form 120 or as adjusted by any prior audit or amended return, whichever is latest, on the Form 120X, page 1, line 9, in column (a) and column (c).

ARS § 43-1139 (Allocation of business income) provides that the apportionment ratio is a fraction. Non-air carrier taxpayers may choose between the standard sales factor formula and the enhanced sales factor formula. For the standard sales factor formula, the numerator of the fraction is the property factor, plus the payroll factor, plus two times the sales factor. The denominator of the fraction is four. The numerator of the fraction of the enhanced sales factor formula is the property factor, plus the payroll factor, plus eight times the sales factor. The denominator of the fraction is ten.

Determine sales within Arizona on a destination sales basis.

NOTE: When computing the factors of the apportionment ratio, round amounts to the nearest whole dollar. If 50 cents or more, round up to the next dollar. If less than 50 cents, round down.

For more detailed instructions with respect to the Standard Sales Factor or the Enhanced Sales Factor, see the instructions for 2012 Form 120.

Standard Sales Factor

Line C3(e) -

NOTE: Multiply the amount entered on line C3(c), column *A*, the total Arizona sales, by two (double weighted sales factor) on line C3(d), column *A*. Enter the result on line C3(e), column *A*. Do not double the amount entered on line C3(c), column *B*, the everywhere sales of the taxpayer.

EXAMPLE: The taxpayer has total Arizona sales of \$100,000 and total everywhere sales of \$1,000,000. On line C3(e), column A, enter \$200,000 of Arizona sales. On line C3(e), column B, enter \$1,000,000 of everywhere sales for the taxpayer.

The sales factor ratio in column C of line C3(e) may, in certain circumstances, exceed 100 percent. However, since the total ratio (line C4) is divided by four, the average ratio (line C5) will not exceed 100 percent.

Line C5 - Average Apportionment Ratio

Divide the total ratio, line C4, column C, by four. Enter the average ratio amount here and on page 1, line 9, column (c). Express the ratio as a decimal carried out to six places.

NOTE: The taxpayer must exclude a factor if both the numerator and the denominator of a factor are zero. Do not exclude a factor from the total ratio (line C4, column C) if the numerator of a factor is zero and the denominator of a factor is greater than zero. If the property or payroll factor is excluded, determine the average ratio (line C5, column C) by dividing the total ratio by three. If the sales factor is excluded, determine the factor is excluded, the remaining factor, without respect to any weighting, is the apportionment ratio.

Enhanced Sales Factor

Line C3(e) -

NOTE: Multiply the amount entered on line C3(c), column A, the total Arizona sales, by eight on line C3(d), column A. Enter the result on line C3(e), column A. Do not multiply the amount entered on line C3(c), column B, the everywhere sales of the taxpayer, by eight.

EXAMPLE: The taxpayer has total Arizona sales of \$100,000 and total everywhere sales of \$1,000,000. On line C3(e), column A, enter \$800,000 of Arizona sales. On line C3(e), column B, enter \$1,000,000 of everywhere sales for the taxpayer.

The sales factor ratio in column C of line C3(e) may, in certain circumstances, exceed 100 percent. However, since the total ratio (line C4) is divided by ten, the average ratio (line C5) will not exceed 100 percent.

Line C5 - Average Apportionment Ratio

Divide the total ratio, line C4, column C, by ten. Enter the average ratio amount here and on page 1, line 9, column (c). Express the ratio as a decimal carried out to six places.

NOTE: The taxpayer must exclude a factor if both the numerator and the denominator of a factor are zero. Do not exclude a factor from the total ratio (line C4, column C) if the numerator of a factor is zero and the denominator of a factor is greater than zero. If the property or payroll factor is excluded, determine the average ratio (line C5, column C) by dividing the total ratio by nine. If the sales factor is excluded, determine the average ratio by dividing the total ratio by two. If two of the factors are excluded, the remaining factor, without respect to any weighting, is the apportionment ratio.

Schedule D – Schedule of Payments

List the payment sent with the original return and all payments made by the taxpayer after the original return was filed.

If additional space is required to list all of the payments, prepare a schedule (in the same format) labeled "Schedule D -Schedule of Payments" and attach the schedule to Form 120X.

DO NOT include the claim of right credit computed under ARS § 43-1130.01 in this schedule.

DO NOT include amounts paid for penalties and interest or payments reported on page 1, line 25.

Enter the total on Schedule D, line D4, and on page 1, line 26.

Schedule E – Explanation of Changes

Explain the changes made in this return. If additional space is needed, prepare a schedule (in the same format) labeled "Schedule E - Explanation of Changes" and attach the schedule to the Form 120X. Include any necessary supporting documentation with the return.

Certification

One or more of the following officers (president, treasurer, or any other principal officer) must sign the return.

Paid preparers: Sign and date the return. Complete the firm name and address lines (the preparer's name and address, if self-employed). Enter the preparer's TIN, which is the firm's EIN or the individual preparer's social security number.

Interest

The department will calculate any interest due and will either include it in the refund or bill the taxpayer for the interest.

Obtain information and current interest rates by contacting one of the numbers listed on page 1 of these instructions. Interest rate tables are also available on the department's internet home page at the address listed on page 1 of these instructions.

ARIZONA FORM Authorization and Consent of Subsidiary Corporation to be Included in a Consolidated Income Tax Return

For the calendar year 2012 or fiscal year beginning MMDDIYYYYY and ending MMDDIYYYYY.

Attach to your return.

(Please type or print.)

For the first taxable year a consolidated return is filed, this form must be completed by each subsidiary, and attached to the return. Name Employer identification number Number and street or PO Box City or town, state, and ZIP code Name of common parent corporation Employer identification number

The subsidiary corporation named above authorizes its common parent corporation to include it in a consolidated return for the taxable year indicated. The authorization also applies to each succeeding taxable year, unless the department consents to a change of filing method.

Signature

Under penalties of perjury, I declare that the subsidiary named above has authorized me to sign this form on its behalf, that I have examined this form and the information contained herein, and to the best of my knowledge and belief, it is correct and complete.

| Signature of corporate officer | Title | | Date |
|--------------------------------|-------|----|------|
| | | | |
| | | | |
| | | () | |

Name of corporate officer (print or type)

Purpose of Form

122

The common parent of an affiliated group that files a federal consolidated return may elect to file an Arizona consolidated return. The election by the common parent is effective only if it is accompanied by written consents to the election signed by each of the members of the affiliated group. This form is used by each of the subsidiary corporations included in the affiliated group to consent to the election made by the common parent. The consent form must be signed by a current officer of each subsidiary in the affiliated group.

NOTE: Refer to ARS § 43-947 and Form 120 instructions for further information regarding the election to file an Arizona consolidated return.

Elections for Taxable Years Beginning From and After December 31, 1993

The election must be made by the common parent on or before the due date, including any extensions, for filing the original return (Form 120). The completed Form(s) 122 must be attached to Form 120 filed with the department for the first taxable year a consolidated return is filed. The consent form must be signed by a current officer of each subsidiary in the affiliated group.

How to Make an Election to File an Arizona **Consolidated Return**

Telephone number

 Complete a separate Form 122 for each subsidiary included in the federal affiliated group for the taxable year for which the election is made. The Form 122 for each subsidiary must be signed by a current officer of that subsidiary.

• File all of the completed Form(s) 122 (for each subsidiary included in the federal affiliated group) AND the tax return by the due date, including extensions, for filing the original return.

THIS PAGE INTENTIONALLY LEFT BLANK

ARIZONA FORM 165

Arizona Partnership Income Tax Return

| CHECK ONE: |] | | | | | | |
|--|-------------|--|-----------------------|-----------------------|----------|---|------------|
| □ Original □ Amended | For the | e 🗆 calendar year 2012 or 🗆 fiscal year beginni | ing [M _i M | <u>D,D Y,Y,Y,Y</u>]a | and endi | ng (M _i M _i D _i D _i) | (,Y,Y,Y). |
| Business telephone number | | Name | | | Employe | er identification nu | mber (EIN) |
| (with area code) | Please | | | | | | |
| | Туре | Number and street or PO Box | | | | | |
| Business activity code number (from federal Form 1065) | or | | | | AZ trans | action privilege ta | ax number |
| | Print | City or town, state, and ZIP code | | | | | |
| | | | | I | | | |
| | | | | CHECK BOX II | F: Retur | n filed under e | |
| 68 Check box if: This is | a first ret | urn 🔲 Name change 🔲 Address change | | | | | 82 E |
| A DBA | | | | REVENUE USE (| JNLY. DC | NOT MARK IN I | HIS AREA. |
| | | Form 140NR? 🔲 Yes 🔲 No | | | | | |
| | | ual partners: | | | | | |
| | | partners: | | | | | |
| | | e instructions, page 2): | | | | | |
| F Date business commence | | []D,D[Y,Y,Y,Y] | | | | | |
| G Multistate partnerships of | - | | | | | | |
| Arizona apportionment (ch | - | , | | 81 | | 66 | |
| AIR Carrier STAN | DARD S | ales Factor 🔲 ENHANCED Sales Factor | | | | | |
| | | | | | | YES | NO |
| | | ? | | | | | H |
| | | partnership returns? | | | | I 🗖 | |
| | | rtnership returns for prior years? | | | | — . — | |
| | • | | | | | J 🔲 | |
| If yes, list years | | ederal Form 1065 and supporting schedules to this re | oturo inol | uding Sahadula(| NK 12 | кП | |
| • • • • | • | nade any adjustments in any federal income tax retur | | • | , | | |
| | | ent? | | | | LП | |
| | • | 5111: | | | | | |
| · · · · · · · | | y of the IRS report as finally determined. | | | , | | |
| | | of: | | | | | |
| Located at: | | | | | | | |
| Number and s | treet or F | PO Box City | | | State | e ZIP Code | |
| | | | | | | | |
| Adjustment of Partners | ship In | come From Federal to Arizona Basis | | | | | |
| 1 Federal ordinary busines | ss and re | ntal income – from Form 1065, Schedule K. See instr | ructions | | | 1 | 00 |
| SCHEDULE A – Additio | ons to Pa | artnership Income | | | | | |
| A1 Total federal deprec | iation | | A1 | | 00 | | |
| A2 Non-Arizona munici | pal bond | interest | A2 | | 00 | | |
| A3 Capital investment b | oy certifie | d defense contractor | A3 | | 00 | | |
| A4 Additions related to | Arizona t | ax credits | A4 | | 00 | | |
| A5 Other additions to pa | artnership | p income | A5 | | 00 | | |
| 2 Total additions to partne | rship inco | ome – add lines A1 through A5 | | | L | 2 | 00 |
| 3 Subtotal – add lines 1 al | nd 2 | | | | | 3 | 00 |
| SCHEDULE B – Subtra | ctions F | rom Partnership Income | | | | | |
| B1 Recalculated Arizon | a deprec | iation – see instructions | B1 | | 00 | | |
| B2 Basis adjustment for | r property | v sold or otherwise disposed of during the taxable year | ar — | | | | |
| see instructions | | | B2 | | 00 | | |
| • | | nt obligations | | | 00 | | |
| | | of property | | | 00 | | |
| | | contribution – see instructions | | | 00 | | |
| | | d defense contractor | | | 00 | | |
| | | nership income | | | 00 | | |
| | | ip income – add lines B1 through B7 | | | | 4 | 00 |
| | | rizona basis – <i>subtract line 4 from line 3</i> | | | | 5 | 00 |
| | ership inc | come from federal to Arizona basis – subtract line 1 fro | om line 5 | | | 6 | 00 |
| Penalty | | * | | | | _ | |
| I Penalty for late filing or i | ncomplet | te filing – see instructions | | | L | 7 | 00 |

| Nan | e (as shown on page 1) | | EIN | | | | | | |
|-----|--|-----------------------|--|--------------|--|--|--|--|--|
| SC | HEDULE C – Apportionment Formula (Multistate Part | nerships Only) | | | | | | | |
| See | instructions, pages 6 and 7. | | | | | | | | |
| C1 | Property Factor | | ualifying air carriers must use Schedule ACA | | | | | | |
| | Value of real and tangible personal property (by averaging the | Column A | Column B | Column C | | | | | |
| | value of owned property at the beginning and end of the tax | Total Within Arizona | Total Everywhere | Ratio Within | | | | | |
| | period; rented property at capitalized value) | Round to the | Round to the | Arizona | | | | | |
| | a Owned property (at original cost): | Nearest Dollar | Nearest Dollar | A ÷ B | | | | | |
| | Inventories | | | | | | | | |
| | Depreciable assets – (do not include Construction in Progress) | | | | | | | | |
| | Land | | | | | | | | |
| | Other assets – (describe) | | | | | | | | |
| | Less: Nonbusiness property (if included in above totals) | () | () | | | | | | |
| | Total of section a | | | | | | | | |
| | b Rented property (capitalize at 8 times net rental paid) | | | | | | | | |
| | c Total owned and rented property (section a total plus section b) | | | | | | | | |
| C2 | Payroll Factor | | | | | | | | |
| | Total wages, salaries, commissions and other compensation | | | | | | | | |
| | paid to employees (per federal Form 1065 or payroll reports) | | | | | | | | |
| C3 | Sales Factor | | | | | | | | |
| | a Sales delivered or shipped to Arizona purchasers | | | | | | | | |
| | b Other gross receipts | | | | | | | | |
| | c Total sales and other gross receipts | | | | | | | | |
| | d Weight AZ sales – (STANDARD uses X 2; ENHANCED uses X 8) | X 2 OR X 8 | | | | | | | |
| | e Sales factor (for column A – multiply item c by item d; | | | | | | | | |
| | for column B – enter the amount from item c) | | | • | | | | | |
| C4 | Total ratio – add C1(c), C2, and C3(e), in column C | | | | | | | | |
| C5 | Average apportionment ratio | | | | | | | | |
| | Divide line C4, column C, by the denominator (STANDARD divides by four (4); ENHANCED divides by ten (10)). | | | | | | | | |
| | Enter the result in column C and on the Arizona Form 165, Schedule | K-1(NR) in column (b) | | • | | | | | |

SCHEDULE D – Business Information

Describe briefly the nature and location(s) of the partnership's Arizona business activities:

Describe briefly the nature and location(s) of the partnership's business activities outside of Arizona:

SCHEDULE E – Partner Information

Prepare a schedule that lists each partner's name, address, taxpayer identification number, and pro rata share of the amount shown on line 5. Label the listing as "Schedule E – Partner Information" and attach the schedule immediately after page 2 of Form 165.

Certification I, the undersigned partner of the partnership for which this return is made, certify under penalty of perjury, that this return, including the accompanying schedules and statements, has been examined by me and is to the best of my knowledge and belief, a correct and complete return, made in good faith, for the taxable year stated pursuant to the income tax laws of the State of Arizona. Please Sign Title Partner's Signature Date Here Paid Preparer's PTIN Preparer's Signature Date Preparer's Use Only Firm's Name (or Preparer's Name, if self-employed) Firm's EIN or SSN ZIP Code Firm's Address Firm's Telephone Number

Attach all schedules to this return including federal Form 1065 and federal Schedule(s) K-1 (Form 1065). Mail to: Arizona Department of Revenue, PO Box 52153, Phoenix AZ 85072-2153

2012 Arizona Partnership Income Tax Return

Obtain additional information or assistance by calling one of the numbers listed below:

| Phoenix From area codes 520 and 928, toll-free | (602) 255-3381 (800) 352-4090 |
|---|----------------------------------|
| Hearing impaired TDD user | |
| Phoenix | (602) 542-4021 |
| From area codes 520 and 928, toll-free | (800) 397-0256 |

Obtain tax rulings, tax procedures, tax forms and instructions, and other tax information by accessing the department's Internet home page at www.azdor.gov.

General Instructions

Who Must Use Form 165

File Arizona Form 165 for every domestic partnership including syndicates, groups, pools, joint ventures, and every foreign partnership (syndicate, pool, etc.) doing business in Arizona.

NOTE: A nonprofit medical marijuana dispensary (NMMD) under Arizona Revised Statutes Title 36, Chapter 28.1, is exempt from Arizona income tax in accordance with ARS \S 43-1201(B). If the NMMD is organized or taxed as a partnership, it must file Arizona Form 165 to meet the filing requirements of ARS § 43-306. The NMMD must also complete Arizona Form 165, Schedules K-1 and/or K-1(NR), as applicable, and provide copies to its partners, as the partners are not exempt from Arizona income tax.

Entity Classification Under the Federal "Check-the-Box Rules"

The federal tax classification of an entity under the federal "check-the-box rules" determines the entity's classification for Arizona tax purposes. Refer to Arizona Partnership Tax Ruling PTR 97-1 for further information.

Limited Liability Companies

Under the provisions of the Arizona Limited Liability Company Act, a limited liability company is classified as a partnership, or as a corporation, or is disregarded as an entity as determined under the Internal Revenue Code (IRC) as defined in ARS § 43-105. A limited liability company classified as a partnership for federal tax purposes must file Form 165. A limited liability company classified as a corporation for federal tax purposes must file Form 120. A limited liability company classified as a corporation for federal tax purposes that makes a valid federal election to be taxed as an S corporation must file Form 120S. A single member limited liability company that is disregarded as an entity for federal tax purposes is included in the Arizona return of its owner. Refer to Arizona Partnership Tax Ruling PTR 97-2 for further information.

Taxable Year Covered by Return

The partnership must have the same taxable year for Arizona purposes as it has for federal purposes. Indicate the period covered by the taxable year and whether the taxable year is a calendar year or a fiscal year.

Filing Original Returns

Returns are due by the 15th day of the fourth month following the close of the taxable year. If the partnership has

a valid federal or Arizona extension, file the return by the extended due date. If the partnership files under an extension, the taxpayer must check box 82E, on page 1 of the return. Attach a copy of the completed federal Form 1065 and supporting schedules to the Arizona return. File the return with the Arizona Department of Revenue, PO Box 52153, Phoenix AZ 85072-2153.

The department normally determines the timeliness of a return by the postmark or other official mark of the U.S. Postal Service stamped on the envelope in which the return is mailed. Refer to Arizona General Tax Ruling GTR 93-1 for further information. The department will also accept proof of mailing from a private delivery service included in the Internal Revenue Service (IRS) list of designated private delivery services. Contact the private delivery service for information regarding how to obtain written proof of mailing.

Extension of Time to File a Return

The partnership can apply for an Arizona extension by filing a completed Form 120EXT by the original due date of the return. The partnership can substitute a valid federal extension for an Arizona extension.

NOTE: Arizona's extension conforms to the federal extension, which allows partnerships an additional five months after the original due date to file the income tax return. See Arizona Partnership Tax Ruling PTR 09-1.

Composite returns: Use Form 204 to request an extension of time to file a composite return on Form 140NR for qualifying nonresident individual partners.

Filing Amended Returns

Any taxpayer who files an amended return with the IRS must file an Arizona amended return on Form 165 within 90 days of its final determination by the IRS.

The taxpayer must report changes or corrections of the taxpayer's taxable income by the IRS or as the result of renegotiation of a contract or subcontract with the United States to the department. The taxpayer must, within 90 days after the final determination of the change or correction, either:

- File a copy of the final determination with the department, concede the accuracy of the determination or state any errors, and request the department to recompute the tax owed to Arizona; or
- File an amended return as required by the department.

The taxpayer must include additional schedules that provide sufficient information for the department to recompute the taxpayer's Arizona taxable income based on the Revenue Agent Report (RAR) changes. The department may require the taxpayer to file an amended return if the department does not have the necessary information to recompute the tax owed to Arizona.

NOTE: *File amended returns for prior taxable years on* Form 165 for those taxable years. Use the 2012 Form 165 to amend only the taxable year 2012.

Do not file an amended return until the original return has been processed.

Records

The partnership should maintain books and records substantiating information reported on the return and keep these documents for inspection. Arizona General Tax Ruling GTR 96-1 discusses the general requirements for the maintenance and retention of books, records and other sources of information received, created, maintained or generated through various computer, electronic and imaging processes and systems. Refer to this tax ruling for further information.

Partnerships should complete three copies of Form 165, Schedule K-1 or Schedule K-1(NR) for each partner. File one copy of each partner's Schedule K-1 with the partnership's Form 165. Provide all partners with a copy of their Schedule K-1. Retain a copy for the partnership's records.

OPTIONAL REPORTING FORMAT FOR FORM 165, Schedule K-1 and Schedule K-1(NR): The Department of Revenue will accept a hard copy spreadsheet that contains all the requested information or the information may be submitted on electronic media as a Microsoft Excel spreadsheet or pdf file on a CD-ROM or DVD. The chosen media must be Microsoft Windows compatible.

Taxpayers submitting the information on CD-ROM or DVD should secure the CD-ROM or DVD in a hard case and include it with the tax return. The Schedule K-1 and Schedule K-1(NR) submitted on CD-ROM or DVD are part of the income tax return and are subject to the sworn statement on the return that they are true and correct to the best of the signer's knowledge and belief.

The CD-ROM or DVD should be labeled with the partnership's name, employer identification number, taxable year and Form 165, Schedule K-1/K-1(NR). Partnerships may password protect the CD-ROM or DVD and email the password separately to MediaLibrarian@azdor.gov. The Department of Revenue **will not** return or copy any media.

CAUTION: The partnership substitutes the CD-ROM or DVD at its own risk and understands that the information may need to be provided to the department again at a later date if it is not accessible by the department for any reason.

The Department is currently evaluating other methods of accepting the required schedules. Please contact the Process Administration Section at (602) 716-7095 for the most updated filing options.

Rounding Dollar Amounts

Taxpayers must round amounts to the nearest whole dollar. If 50 cents or more, round up to the next dollar. If less than 50 cents, round down.

Penalties

This form is an information return. The penalty for failing to file, filing late (including extensions) or filing an incomplete information return is \$100 for each month, or fraction of a month, that the failure continues, up to a maximum penalty of \$500.

IRC § 7519 - Required Payments

Taxpayers cannot deduct the federal required payments on their Arizona tax returns as an ordinary and necessary business expense or otherwise.

Specific Instructions

Type or print the required information in the name, address, and information boxes on the top of page 1. Indicate the period covered by the taxable year and whether the taxable year is a calendar year or a fiscal year. Indicate whether this return is an original or an amended return.

Enter the partnership's employer identification number, which is the taxpayer identification number (TIN). If the partnership has an Arizona transaction privilege tax number, enter the number in the place provided.

All returns, statements, and other documents filed with the department require a TIN. The TIN for a corporation, S corporation, or a partnership is the taxpayer's employer identification number (EIN). The TIN for an individual is the taxpayer's social security number or an IRS individual taxpayer identification number. The TIN for a paid tax return preparer is that individual's social security number or the employer identification number of the business. Taxpayers and tax preparers who fail to include their TIN may be subject to a penalty.

If the taxpayer has a valid federal or Arizona extension, file the return by the extended due date. If the taxpayer files under extension, the taxpayer must check box 82E on page 1 of the return.

Other Information (Page 1)

Answer all questions (A through M).

Information Question E: Enter the total number of entity partners (exempt organizations, corporations, S corporations, trusts, estates, partnerships).

NOTE: The total of the amounts entered for questions C, D, and E should equal the total number of partners.

Information Question L: Report any adjustments made by the IRS to any federal income tax return filed by the partnership not previously reported to the department. Submit these adjustments separately to Arizona Department of Revenue, PO Box 52153, Phoenix, AZ 85072-2153.

Adjustment of Partnership Income From Federal to Arizona Basis

Note: The 2004 Internal Revenue Code conformity bill (SB 1389) made changes affecting tax years beginning from and after December 31, 1999. Arizona conforms but makes specific additions and subtractions that have the effect of not conforming to the increased IRC § 179 expense limitation and the 30% and 50% bonus depreciation provisions of IRC § 168(k). Because depreciation is reported at the partnership level, adjustments will need to be made in the partnership additions and subtractions. Because IRC § 179 expenses are reported at the partner level, Form 165 requires no adjustments relating to those expenses. Partners must make the adjustments on their income tax returns (for example, on Form 140 or Form 120).

Note: The 2009 Internal Revenue Code conformity bill (HB 2156) made changes affecting tax years beginning from and

2

after December 31, 2008. Arizona conforms but makes specific additions and subtractions that have the effect of not conforming to the deferral of discharge of indebtedness (DOI) income under IRC § 108(i) and the deferral of original issue discount (OID) deduction under IRC § 108(i). Because the partnership can determine the amount of deferred DOI and OID to allocate to each partner in any manner, not necessarily based on ownership or profit percentage, Form 165 requires no adjustments relating to these deferrals. Partners must make the adjustments on their income tax returns (for example, on Form 140 or Form 120).

Line 1 - Federal Ordinary Business and Rental Income

Enter the total of ordinary income (loss) from trade or business activities, rental real estate activities, and other rental activities from the federal Form 1065, Schedule K. Attach a copy of the federal Form 1065 and its component schedules.

Schedule A - Additions to Partnership Income

Line A1 - Total Federal Depreciation

Enter the total amount of depreciation deducted on the federal return. Do not include depreciation included on line A3.

Line A2 - Non-Arizona Municipal Bond Interest

Enter interest income received from any state or municipal obligations (other than Arizona) credited to or earned by the partnership during the taxable year. Reduce the amount of interest income by the amount of any interest on indebtedness and other related expenses incurred or continued to purchase or carry those obligations that were not otherwise deducted or subtracted in the computation of Arizona gross income. Do not include interest from obligations specifically exempt from Arizona income tax, nor any related expenses.

Line A3 - Capital Investment by Certified Defense Contractor

• Federal Depreciation or Deduction for Cost of Capital Investment

If the taxpayer was a certified defense contractor that previously elected to amortize capital investments in accordance with ARS § 43-1024, enter the amount of IRC § 167 depreciation or IRC § 179 expense deducted in calculating federal taxable income that was not already included on line A1. This adjustment must continue until the property is completely depreciated, otherwise disposed of, or the taxpayer opts out of the election. This adjustment should not be made for property placed in service after the certification expired.

• Gain on Sale of Capital Investment

Enter the amount of gain from the sale or other disposition of a capital investment which a certified defense contractor elected to amortize pursuant to ARS § 43-1024.

Line A4 - Additions Related to Arizona Tax Credits

Enter on line A4 the following additions to partnership income that are related to Arizona tax credits. Attach a schedule detailing these additions.

A. Environmental Technology Facility Credit

These adjustments apply to partnerships that elected to claim a tax credit under ARS § 43-1080 or § 43-1169 and have sold or otherwise disposed of the facility or any component of the facility during the taxable year.

• Excess Federal Depreciation or Amortization

Enter the excess of depreciation or amortization computed on the federal basis of the facility over depreciation or amortization computed on the Arizona adjusted basis of the facility.

• Excess in Federal Adjusted Basis

Enter the amount by which the federal adjusted basis of the facility exceeds the Arizona adjusted basis of the facility.

B. Pollution Control Credit

• Excess Federal Depreciation or Amortization

Enter the excess of depreciation or amortization computed on the federal basis of the property over depreciation or amortization computed on the Arizona adjusted basis of the property. Make this adjustment for the property for which the partnership elected to claim a tax credit under ARS § 43-1081 or § 43-1170.

• Excess in Federal Adjusted Basis

Enter the amount by which the federal adjusted basis of the property exceeds the Arizona adjusted basis of the property. Make this adjustment if the property for which the partnership elected to claim a tax credit under ARS § 43-1081 or § 43-1170 was sold or otherwise disposed of during the taxable year.

C. Credit for Taxes Paid for Coal Consumed in Generating Electrical Power in Arizona

Enter the amount of expenses deducted pursuant to the Internal Revenue Code for which the taxpayer claimed the credit for taxes paid for coal consumed in generating electrical power in Arizona. The addition is required for the amount of Arizona transaction privilege taxes and Arizona use taxes included in the computation of federal taxable income for which the Arizona credit is claimed under ARS § 43-1178.

D. Credit for Solar Hot Water Heater Plumbing Stub Outs or Electric Vehicle Recharge Outlets

Enter the amount of expenses deducted in computing Arizona taxable income for the installation of solar hot water heater plumbing stub outs or electric vehicle recharge outlets for which the taxpayer claimed the credit under ARS § 43-1090 or § 43-1176.

E. Credit for Employment of Temporary Assistance for Needy Families (TANF) Recipients

Enter the amount of wage expenses deducted pursuant to the Internal Revenue Code for which the taxpayer claimed the TANF credit under ARS § 43-1087 or § 43-1175.

F. Agricultural Pollution Control Equipment Credit

• Excess Federal Depreciation or Amortization

Enter the excess of depreciation or amortization computed on the federal basis of the property over depreciation or amortization computed on the Arizona adjusted basis of the property. Make this adjustment for the property for which the partnership elected to claim a tax credit under ARS § 43-1081.01 or § 43-1170.01.

• Excess in Federal Adjusted Basis

Enter the amount by which the federal adjusted basis of the property exceeds the Arizona adjusted basis of the property. Make this adjustment if the property for which the partnership elected to claim a tax credit under ARS § 43-1081.01 or § 43-1170.01 was sold or otherwise disposed of during the taxable year.

G. Credit for Donation of School Site

Enter the amount deducted pursuant to the Internal Revenue Code representing a donation of a school site for which the taxpayer claimed the credit for donation of school site under ARS § 43-1089.02 or § 43-1181.

H. Motion Picture Credits

This credit is in lieu of any allowance for deduction of expenses related to the production or related to a transferred credit. Enter the amount of any such expenses that were deducted in computing federal taxable income for which the credit was claimed or transferred under ARS § 43-1075 or § 43-1163.

I. Credit for Corporate Contributions to School Tuition Organizations

Enter the amount deducted in computing federal taxable income as contributions for which a credit is claimed under ARS § 43-1183.

J. Credit for Corporate Contributions to School Tuition Organizations for Displaced Students or Students With Disabilities

Enter the amount deducted in computing federal taxable income as contributions for which a tax credit is claimed under ARS § 43-1184.

K. Credit for Qualified Health Insurance Plans

Enter the amount deducted in computing federal taxable income for health insurance premiums or contributions to a health savings account for which a tax credit is claimed under ARS § 43-1185.

Line A5 - Other Additions to Partnership Income

Enter the following "other additions" to the partnership income reported on line 1. Attach a schedule listing each item separately.

A. Excess of a Partner's Share of Partnership Taxable Income or Loss

Make this adjustment if the partnership is a partner of another partnership. Enter the excess of a partner's share of partnership taxable income or loss included under ARS \S 43-1401 through 43-1413 over the income reported under IRC \S 702(a)(8).

B. Income Recognized Because of Difference in Adjusted Basis of Property

Enter the amount by which the adjusted basis of property described in ARS § 43-1021(7), computed according to the Internal Revenue Code, exceeds the adjusted basis according to Arizona law. Basis computed according to Arizona law means according to Title 43 of the Arizona Revised Statutes effective January 1, 1979, and the Income Tax Act of 1954, as amended. This adjustment applies to all property, held for

the production of income, sold, or otherwise disposed of during the taxable year. This adjustment does not apply to depreciable property used in a trade or business.

C. Federal Amortization of Pollution Control Devices and Federal Depreciation of Child Care Facilities

Arizona's statutes, which allow special amortization for pollution control devices and for the cost of day care facilities, are no longer applicable to partnerships. However, if the partnership elected to claim the special amortization under Arizona's former statutory provisions, the partnership must continue to amortize these items in accordance with those provisions. Therefore, the partnership must make the same additions to and subtractions from Arizona gross income that Arizona's former statutory provisions required. If this applies to the partnership, enter the amount of amortization or depreciation deducted for these items on the federal partnership return.

Line 2 - Total Additions to Partnership Income

Add lines A1 through A5. Enter the total.

Line 3 - Subtotal

Add lines 1 and 2. Enter the total.

Schedule B - Subtractions From Partnership Income

Line B1 - Recalculated Arizona Depreciation

Enter the total amount of depreciation allowable pursuant to IRC § 167(a) for the taxable year calculated as if the taxpayer had elected not to claim bonus depreciation for eligible properties for federal purposes. Do not include amortization included on Line B6.

Line B2 - Basis Adjustment for Property Sold or Otherwise Disposed of During the Taxable Year

With respect to property that is sold or otherwise disposed of during the taxable year by a taxpayer who has complied with the requirement to add back all depreciation with respect to that property on tax returns for all taxable years beginning from and after December 31, 1999, enter the amount of depreciation that has been allowed pursuant to IRC § 167(a) to the extent that the amount has not already reduced Arizona taxable income in the current or prior years. The effect of this is to allow a subtraction for the difference in basis for any asset for which bonus depreciation has been claimed on the federal return.

Line B3 - Interest From U.S. Government Obligations

Enter the interest income received from U.S. obligations included on the federal Form 1065, Schedule K, exempt from state income taxes under federal law.

NOTE: Not all obligations associated with the federal government are obligations of the federal government. Obligations of the Government National Mortgage Association (GNMA) or the Federal National Mortgage Association (FNMA) are not obligations of the U.S. government and, therefore, are taxable to Arizona.

Line B4 - Difference in Adjusted Basis of Property

Enter the amount by which the adjusted basis of property described in this paragraph, computed according to Arizona law, exceeds the adjusted basis of such property computed according to the Internal Revenue Code. Basis computed according to Arizona law means according to Title 43 of the Arizona Revised Statutes, effective January 1, 1979, and the Income Tax Act of 1954, as amended. This adjustment applies to all property held for the production of income sold or otherwise disposed of during the taxable year. This adjustment does not apply to depreciable property used in a trade or business.

Line B5 - Agricultural Crops Charitable Contribution

Enter the amount of the allowable subtraction for qualified crop contributions made during the taxable year to one or more Arizona tax exempt charitable organizations for use in Arizona. Refer to Arizona Individual Income Tax Procedure ITP 12-1 for information on how to determine if the contribution qualifies for the subtraction.

Line B6 - Capital Investment by Certified Defense Contractor

• Arizona Amortization of Cost of Capital Investment

If the taxpayer was a certified defense contractor that previously elected to amortize capital investments in accordance with ARS § 43-1024, enter the amount allowed by ARS § 43-1024 that was not already included on line B1, for assets placed in service while certified. This adjustment must continue until the property is completely depreciated, otherwise disposed of, or the taxpayer opts out of the election. This adjustment should not be made for property placed in service after the certification expired.

• Gain on Sale of Capital Investment

Enter the amount of gain included in Arizona gross income on the sale or other disposition of a capital investment. Make this adjustment if a certified defense contractor elected to amortize the capital investment pursuant to ARS § 43-1024.

Line B7 - Other Subtractions From Partnership Income

Enter the following "other subtractions" from partnership income; attach a schedule listing each item separately.

A. Excess of Partner's Share of Partnership Income or Loss

Make this adjustment if the partnership is a partner in another partnership. Enter the excess of the partner's share of the income or losses included under IRC § 702(a)(8) over the income included under ARS §§ 43-1401 through 43-1413.

B. Mine Exploration Expenses

Arizona no longer has special mine exploration expense provisions for partnerships. Arizona now conforms to the federal treatment of mine exploration expenses. However, if the partnership deferred exploration expenses under Arizona's former provisions, the partnership may subtract such deferred expenses. The partnership claims the subtraction on a ratable basis as the units of produced ores or minerals discovered or explored as a result of such expenditures are sold. Enter the amount of such deferred exploration expenses.

C. Interest on Federally Taxable Arizona Obligations

Enter the amount of interest income received on obligations of the State of Arizona, or any of its political subdivisions, included on the federal Form 1065, Schedule K. Omit interest income received on obligations of the State of Arizona, or any of its political subdivisions, exempt from federal taxation and not included in the partnership's federal distributive income.

D. Wood Stoves, Wood Fireplaces or Gas-Fired Fireplaces

Enter the amount allowed by ARS § 43-1027 for the cost of *converting* an existing wood fireplace to a qualified wood stove, wood fireplace, or gas-fired fireplace on property located in Arizona.

E. Employer Contributions to Medical Savings Accounts

Enter the amount of contributions made by the partnership during the taxable year to medical savings accounts established on behalf of the partnership's employees as provided by ARS § 43-1028. The subtraction is allowed for such contributions to the extent that the contributions are not deductible by the partnership under the Internal Revenue Code.

F. Expenses Related to Certain Federal Tax Credits

Enter the amount of wages or salaries paid or incurred by the taxpayer for the taxable year not deducted in the computation of Arizona gross income if the taxpayer received certain federal tax credits. The specific federal tax credits are the work opportunity credit, the empowerment zone employment credit, the credit for employer-paid social security taxes on employee cash tips, and the Indian employment credit.

Line 4 - Total Subtractions From Partnership Income

Add lines B1 through B7. Enter the total.

Line 5 - Partnership Income Adjusted to Arizona Basis

Subtract line 4 from line 3. Enter the difference. This is the partnership income adjusted to an Arizona basis.

Line 6 - Net Adjustment of Partnership Income From Federal to Arizona Basis

Subtract line 1 from line 5. Enter the difference. This is the adjustment of partnership income from federal to Arizona basis that will be reported on Form 165, Schedules K-1 and K-1(NR).

Line 7 - Penalty

This form is an information return. An information return that is incomplete or filed after its due date (including extensions) is subject to a penalty of \$100 per month, or fraction of a month, the failure continues, up to a maximum penalty of \$500.

If the partnership files this return after its due date (including extensions), enter the amount of the penalty on this line. Payments can be made via check or money order.

Make checks payable to Arizona Department of Revenue. Write the partnership's EIN on the front of the check or money order. Include the check or money order with the return.

Schedule C - Apportionment Formula

NOTE: Qualifying multistate air carriers are required to use revenue miles, and cannot use Schedule C. Multistate air carriers must use Schedule ACA, which is a separate form available on the department's website: www.azdor.gov. See Schedule ACA for more information.

ARS § 43-306 requires partnerships having nonresident partners to allocate and apportion their income under the Arizona Uniform Division of Income for Tax Purposes Act (ARS §§ 43-1131 through 43-1150). The basis of the apportionment formula is property, payroll, and sales in Arizona as compared with everywhere. "Everywhere" means the property, payroll, and sales related to the whole business.

In addition to being required for partnerships with nonresident partners, all partnerships with corporate partners may use Schedule C to provide partners with information needed to accurately allocate and apportion Arizona source income.

For tax years beginning from and after December 31, 2006, nonair carrier multistate partnerships have the opportunity to choose one of two apportionment formulae for calculating the apportionment ratio. Non-air carrier multistate partnerships may select the enhanced sales factor formula. The standard sales factor formula must be used by partnerships not selecting to use the enhanced sales factor formula.

The numerator of the fraction of the standard sales factor formula is the property factor plus the payroll factor plus two times the sales factor. The denominator of the fraction is four. For tax years beginning from and after December 31, 2008, the numerator of the fraction of the enhanced sales factor formula is the property factor plus the payroll factor plus eight times the sales factor. The denominator of the fraction is ten.

NOTE: When computing the factors of the apportionment ratio, round amounts to the nearest whole dollar. If 50 cents or more, round up to the next dollar. If less than 50 cents, round down.

Line C1 - Property Factor

Refer to AAC R15-2D-601 through R15-2D-607 and R15-2D-902. The value of tangible personal property and real property owned by the partnership is its original cost. The partnership normally determines the average value of its owned property by averaging the values at the beginning and ending of the tax period. Refer to Arizona Corporate Tax Ruling CTR 01-2 regarding the treatment of computer software in the property factor (whether to include it and attribution to particular state(s) in the numerator).

The value of tangible personal property and real property rented by the partnership is eight times its net annual rental rate. The net annual rental rate is the annual rental rate paid by the partnership for the rented property less the aggregate annual subrental rates paid by subtenants of the partnership. The partnership automatically achieves averaging for rented property by the method of determining the net annual rental rate of such property.

Report real property situated in and tangible personal property permanently located in Arizona as property within Arizona, if connected with the business activity. Allocate the value of mobile property to Arizona based on the total time the property was within Arizona.

Compute the property factor on line C1(c), by dividing column A by column B and entering the resulting ratio in column C. Express the ratio as a decimal carried out to six places. The property factor on line C1(c), column C, will never exceed 100 percent.

Line C2 - Payroll Factor

Refer to AAC R15-2D-701 through R15-2D-705. Report salaries, wages, or other compensation of officers, employees, etc., as within Arizona if performance of the services occurs here. This rule applies regardless of where payment is made or control exercised. This rule also applies regardless of whether the performance of the services is partly or wholly in connection with the apportionable business carried on outside the state or in interstate or foreign commerce.

Allocate the compensation of officers and employees who perform services partly within and partly without Arizona to this state when:

- The services performed outside of Arizona are incidental to the employee's service within Arizona; or
- The employee's base of operation is in Arizona; or
- The employee has no base of operation in any state but the direction or control of the employee is from Arizona; or
- The employee has no base of operation in any state, and there is no direction or control from a state in which the employee performs some part of his services, but the employee's residence is in Arizona.

Compute the payroll factor on line C2 by dividing column A by column B and entering the resulting ratio in column C. Express the ratio as a decimal carried out to six places. The payroll factor on line C2, column C, will never exceed 100 percent.

Instructions for the standard sales factor formula begin below. If you have selected the enhanced sales factor formula, skip ahead to the section titled "Enhanced Sales Factor".

Standard Sales Factor

Check the box for information question G on page 1 of the return to indicate that the standard double weighting of the sales factor will be used to calculate the apportionment ratio on the partnership's return. Use the number located on the left-hand side of Schedule C, line C3(d), column A, to double weight the sales factor.

Line C3 - Standard Sales Factor

Refer to AAC R15-2D-801 through R15-2D-807 and R15-2D-903. The term "sales" includes all gross receipts

from transactions and activities in the course of the regular trade or business that produce income.

Determine sales within Arizona on a destination sales basis.

NOTE: Multiply the amount entered on line C3(c), column *A*, of Schedule *C* (the total Arizona sales) by two (double weighted sales factor) on line C3(d), column *A*. Enter the result on line C3(e), column *A*. Do not multiply the amount entered on line C3(c), column *B*, of Schedule *C* (the everywhere sales of the taxpayer) by two.

EXAMPLE: The partnership has total Arizona sales of \$100,000 and total everywhere sales of \$1,000,000. On line C3(e), column A, enter \$200,000 of Arizona sales. On line C3(e), column B, enter \$1,000,000 of everywhere sales for the partnership.

The sales factor ratio on line C3(e), column C, may, in certain circumstances, exceed 100 percent. However, since the total ratio (line C4) is divided by four, the average ratio (line C5) will not exceed 100 percent.

Line C5 - Average Apportionment Ratio

Divide the total ratio, line C4, column C, by four. Enter the average ratio here and on Form 165, Schedule K-1(NR), column (b). Express the ratio as a decimal carried out to six places.

NOTE: The partnership must exclude a factor if both the numerator and the denominator of a factor are zero. Do not exclude a factor from the total ratio if the numerator of a factor is zero and the denominator of a factor is greater than zero. If the property or payroll factor is excluded, determine the average ratio (line C5, column C) by dividing the total ratio by three. If the sales factor is excluded, determine the average ratio by dividing the total ratio by two. If two of the factors are excluded, the remaining factor, without respect to any weighting, is the apportionment ratio.

Enhanced Sales Factor

Check the box for information question G on page 1 of the return to indicate that the enhanced sales factor formula will be used to calculate the apportionment ratio on the partnership's return. Use the number located on the right-hand side of Schedule C, line C3(d), column A, to weight the sales factor at eight times.

Line C3 - Enhanced Sales Factor

Refer to AAC R15-2D-801 through R15-2D-807 and R15-2D-903. The term "sales" includes all gross receipts from transactions and activities in the course of the regular trade or business that produce income.

Determine sales within Arizona on a destination sales basis.

NOTE: Multiply the amount entered on line C3(c), column A, of Schedule C (the total Arizona sales) by eight on line C3(d), column A. Enter the result on line C3(e), column A. Do not multiply the amount entered on line C3(c), column B, of Schedule C (the everywhere sales of the taxpayer) by eight.

EXAMPLE: The partnership has total Arizona sales of \$100,000 and total everywhere sales of \$1,000,000. On line C3(e), column A, enter \$800,000 of Arizona sales. On line C3(e), column B, enter \$1,000,000 of everywhere sales for the partnership. The sales factor on line C3(e), column C, may, in certain circumstances, exceed 100 percent. However, since the total ratio (line C4) is divided by ten, the average ratio (line C5) will not exceed 100 percent.

Line C5 - Average Apportionment Ratio

Divide the total ratio, line C4, column C, by ten. Enter the average ratio here and on Form 165, Schedule K-1(NR), column (b). Express the ratio as a decimal carried out to six places.

NOTE: The partnership must exclude a factor if both the numerator and the denominator of a factor are zero. Do not exclude a factor from the total ratio if the numerator of a factor is zero and the denominator of a factor is greater than zero. If the property or payroll factor is excluded, determine the average ratio (line C5, column C) by dividing the total ratio by nine. If the sales factor is excluded, determine the average ratio by dividing the total ratio by two. If two of the factors are excluded, the remaining factor, without respect to any weighting, is the apportionment ratio.

ADMINISTRATIVE RELIEF REQUESTS

ARS § 43-1148 provides administrative relief if the allocation and apportionment provisions do not fairly represent the extent of the taxpayer's business activity in Arizona. **The taxpayer may petition for, or the department may require,** in respect to all or any part of the taxpayer's business activity, if reasonable:

- Separate accounting.
- The exclusion of any one or more of the factors.
- The inclusion of one or more additional factors which will fairly represent the taxpayer's business activity in this state.
- The employment of any other method to effectuate an equitable allocation and apportionment of the taxpayer's income.

This section permits a departure from the allocation and apportionment provisions only in limited cases. ARS § 43-1148 may be invoked only in specific cases where unusual fact situations produce incongruous results under the apportionment and allocation provisions.

Taxpayers seeking relief should submit a letter to the Corporate Income Tax Audit Section 60 days prior to the filing of the return setting forth the relief that is requested and the justification for the relief. The department normally makes such determinations only upon audit of the taxpayer. Such a detailed examination of the specific facts and circumstances reveals whether such unusual fact situations and incongruous results exist.

Schedule D - Business Information

If the partnership has income from business activity *taxable entirely within Arizona*, complete only the first section of the schedule.

If the partnership has income from business activity *taxable* within and without Arizona, complete both parts of the schedule.

Certification

One of the partners must sign the return. If receivers, trustees in bankruptcy, or assignees are in control of the property or business of the organization, such receivers, trustees, or assignees must sign the return.

Paid preparers: Sign and date the return. Complete the firm name and address lines (the preparer's name and address, if self-employed). Enter the preparer's TIN, which is the firm's EIN or the individual preparer's social security number.

Schedule K-1 - Partnership Instructions

Use Form 165, Schedule K-1, for all resident individual partners, all resident estate partners, and all resident trust partners. Use Form 165, Schedule K-1(NR), for all other partners.

Type or print the required information in the name, address, and information boxes on the top of the Arizona Form 165, Schedule K-1. Indicate the period covered by the taxable year on the schedule and whether the partnership's taxable year is a calendar year or a fiscal year. Indicate whether this is an original or an amended schedule.

Complete lines 1 through 3 as instructed on the schedule.

Schedule K-1(NR) - Partnership Instructions

Any partnership that has income from business activity that is taxable both within and without Arizona must allocate and apportion its net income. The partnership must allocate and apportion its net income according to the Uniform Division of Income for Tax Purposes Act (UDITPA), ARS §§ 43-1131 through 43-1150. A partnership that has income from business activity taxable in more than one state is a *multistate partnership*. A partnership that has income from business activity taxable entirely within Arizona is a *wholly Arizona partnership*.

Type or print the required information in the name, address, and information boxes on the top of the Arizona Form 165, Schedule K-1(NR). Indicate the period covered by the taxable year on the schedule and whether the partnership's taxable year is a calendar year or a fiscal year. Indicate whether this is an original or an amended schedule.

Column (a) - Distributive Share Amount

Wholly Arizona partnerships - In column (a), enter the distributive share amount for each line item from the federal Form 1065, Schedule K-1. On Part II, line 17, enter the adjustment of partnership income from federal to Arizona basis (Form 165, page 1, line 6) multiplied by the partner's percentage of gain or loss.

NOTE: For corporate partners: complete only Part II, line 17, of Form 165, Schedule K-1(NR). Leave Part I blank.

Multistate partnerships - Apportion all business income of a multistate partnership by the use of the apportionment formula. Nonbusiness income of a multistate partnership is nonapportionable and specifically allocable to a particular state.

"Business income" under the transactional test means income arising from transactions and activity in the regular

course of the taxpayer's trade or business. Business income under the functional test includes income from tangible and intangible property if the acquisition, management, and disposition of the property constitute integral parts of the taxpayer's regular trade or business operations. (ARS § 43-1131(1))

"Nonbusiness income" means all income other than business income. (ARS § 43-1131(4))

In column (a), enter the partner's distributive share of the multistate partnership's income or (loss) that is subject to apportionment.

The multistate partnership must compute the partner's distributive share of the partnership's income that is subject to apportionment. Make this computation by subtracting the partner's distributive share of the multistate partnership's nonbusiness income from the partner's total distributive share amount of the partnership's income. The multistate partnership must attach a computation schedule that details the following, for each line item:

- The partner's distributive share amount from the federal Form 1065, Schedule K-1, or from the adjustment of partnership income from federal to Arizona basis (Form 165, page 1, line 6).
- The partner's distributive share amount of the partnership's nonapportionable or allocable income.
- The partner's distributive share of the partnership's income that is subject to apportionment. Refer to ARS §§ 43-1134 through 43-1138 for the methods of allocating certain types of nonbusiness income.

NOTE: For corporate partners, apply this computation only for the amount to be entered on Part II, line 17. Do not complete any other lines on the schedule for a corporate partner.

Column (b) - Arizona Apportionment Ratio

Wholly Arizona partnerships - Enter 100 percent.

Multistate partnerships - Enter the average ratio amount from Form 165, Schedule C, line C5, column C, or from Schedule ACA, line 3. (Refer to Schedule ACA or Schedule C instructions.)

Column (c) - Arizona Source Income

Wholly Arizona partnerships - Multiply column (a) by column (b). Enter the result in column (c).

Multistate partnerships - Attach a schedule that details (for each line item) the following computation:

- 1. The partner's distributive share of the partnership's income subject to apportionment multiplied by the average ratio in column (b).
- 2. The partner's distributive share of the partnership's income or (loss) which is specifically allocable to Arizona.
- 3. The total of the amounts computed in steps 1 and 2 that is to be entered in column (c).

NOTE: ARS §§ 43-1134 through 43-1138 specify the methods for allocating certain types of income to Arizona. Do not include the amount of any nonbusiness income allocable to another state in the total entered in column (c).

All partnerships - Column (c) is the partner's Arizona source income from the partnership. Partners should refer to the Form 165, Schedule K-1(NR), instructions for information on completing their Arizona returns.

Complete three copies of Form 165, Schedule K-1(NR), for each partner. File one copy of each partner's Form 165, Schedule K-1(NR), with the partnership's Form 165. Provide all partners with a copy of their Form 165, Schedule K-1(NR). Retain a copy for the partnership's records.

Information on Filing Composite Returns on Form 140NR for Qualifying Nonresident Partners

Arizona law requires an individual resident or nonresident to file his or her own income tax return. The Arizona Department of Revenue will accept a composite return on Form 140NR for qualifying nonresident individual partners of a partnership.

NOTE: *A* composite return cannot be filed with fewer than ten participating members.

Refer to Arizona Individual Income Tax Ruling ITR 97-1 for information regarding the requirements for filing a composite return on Form 140NR.

THIS PAGE INTENTIONALLY LEFT BLANK

<u>ARIZONA FORM</u> 165

Schedule K-1

Resident Partner's Share of Adjustment to Partnership Income

| CHECK ONE: Original ☐ Amended ☐ For the □ calendar year 2012 or □ fiscal | year beginning (M,M,D,D,Y,Y,Y,Y) and ending (M,M,D,D,Y,Y,Y,Y) . |
|---|---|
| Partner's identifying number | Partnership's employer identification number |
| | |
| Partner's name, address, and ZIP code | Partnership's name, address, and ZIP code |
| | |
| | |
| | |
| | |

| Partner's percentage of: | Before change or termination | End of year |
|--------------------------|---------------------------------|-------------|
| Profit sharing | % | % |
| Loss sharing | % | % |
| Ownership of capital | % | % |

Type of partner (individual, trust, etc.): ____

NOTE: CORPORATE PARTNERS MUST USE FORM 165, SCHEDULE K-1(NR).

| 1 | Adjustment of partnership income from federal to Arizona basis - from Form 165, page 1, line 6 | 1 | | | | | 00 |
|---|---|---|--|------|--|--|----|
| 2 | Partner's percentage of profit or loss (expressed as a decimal) | 2 | | | | | |
| 3 | Partner's distributive share of the adjustment of partnership income from federal to Arizona basis - <i>multiply line 1 by line 2</i> | 3 | | | | | 00 |

PARTNER'S INSTRUCTIONS

The partnership is required to adjust its income from a federal to Arizona basis. Line 3 of Form 165, Schedule K-1, is the partner's distributive share of that adjustment. Report the amount from line 3 on your Arizona tax return according to the instructions below.

Resident Individuals:

If line 3 is a positive number, enter the amount on Form 140, page 2, line B11. If line 3 is a negative number, enter the amount on Form 140, page 2, line C29.

Part-Year Resident Individuals:

If line 3 is a positive number, enter that portion of line 3 that is allocable to partnership income taxable by Arizona on Form 140PY, page 2, line C23. If line 3 is a negative number, enter that portion of line 3 that is allocable to partnership income taxable by Arizona on Form 140PY, page 2, line D35.

Resident Estates or Resident Trusts:

If line 3 is a positive number, enter the amount on Form 141AZ, page 2, Schedule B, line B3. If line 3 is a negative number, enter the amount on Form 141AZ, page 2, Schedule B, line B8.

THIS PAGE INTENTIONALLY LEFT BLANK

ARIZONA FORM 165 Schedule K-1(NR)

Arizona Nonresident and Out-of-State Partner's Share of Income and Deductions

| CHECK ONE: | |
|---|---|
| Original Amended For the Calendar year 2012 | or \Box fiscal year beginning $MMDDYYYYY$ and ending $MMDDYYYYYY$ |
| Partner's identifying number | Partnership's employer identification number |
| | |
| | |
| Partner's name, address, and ZIP code | Partnership's name, address, and ZIP code |
| | |
| | |
| | |
| | |
| | |
| | |
| | |
| | Before change |

| Partner's percentage of: | or termination | End of year |
|--------------------------|----------------|-------------|
| Profit sharing | % | % |
| Loss sharing | % | % |
| Ownership of capital | % | % |

Type of partner (individual, trust, etc.): _____

NOTE: ALL CORPORATE PARTNERS MUST USE THIS SCHEDULE.

| Р | art I - Distributive Share Items From Federal Form 1065, Schedule K-1 | (a) Distributive Share Amount | (b) Arizona Apportionment Ratio | (c) Arizona Source Income | Form 140NR Filers Enter the Amount in Column (c) on: |
|----|---|--|--|------------------------------------|--|
| 1 | Ordinary income (loss) from trade or business activities | | | | |
| 2 | Net income (loss) from rental real estate activities | | | | 1 |
| 3 | Net income (loss) from other rental activities | | | | 1 |
| 4 | Total - Add lines 1, 2 and 3 | | | | Line B11 |
| 5 | Interest | | | | Line B6 |
| 6 | Dividends | | | | Line B7 |
| 7 | Royalties | | | | Line B11 |
| 8 | Net short-term capital gain (loss) | | | | Line B10 |
| 9 | Net long-term capital gain (loss) | | | | Line B10 |
| 10 | Guaranteed payments to partner | | | | |
| 11 | Net IRC Section 1231 gain (loss) | | | | Line B10 |
| 12 | Deferred amount of discharge of indebtedness income included | | | | Line B11 |
| | in federal income in the current year under IRC Section 108(i) | | | | |
| 13 | Other income (loss) - attach schedule | | | | Line B12 |
| 14 | IRC Section 179 expense | | | | Line B11 |
| 15 | Deferred amount of original issue discount deduction included | | | | |
| | in federal income in the current year under IRC Section 108(i) | | | | Line B11 |
| 16 | Other deductions - attach schedule | | | | |
| | | | | | |
| | art II - Partner's Distributive Share of the Adjustment f Partnership Income From Federal to Arizona Basis | (a) Distributive Share Amount | (b) Arizona Apportionment Ratio | (c) Arizona Source Income | Form 140NR Filers Enter the Amount in Column (c) on: |
| 17 | Adjustment of partnership income from federal to Arizona basis - from Form 165, page 1, line 6 | | | | Line C20 or D31 |

NOTE: Corporate partners see Form 120 or Form 120A instructions for information on reporting the amount from line 17. ADOR 10345 (12)

INSTRUCTIONS FOR INDIVIDUALS AND FIDUCIARIES

Column (c) is your Arizona source income. Nonresident individuals should report the amounts in column (c) on Form 140NR line numbers indicated on Form 165, Schedule K-1(NR). Nonresident trusts or nonresident estates should add lines 4 through 13, column (c), and enter the total on Form 141AZ, page 2, Schedule A.

However, if Form 165, Schedule K-1(NR) shows a loss, you may only claim such losses on your Arizona nonresident return to the extent that such losses are included in your federal adjusted gross income (individuals) or federal taxable income (trust and estates). Therefore, if the loss is considered to be a passive activity loss for federal purposes, the loss will likewise be considered to be a passive activity loss for Arizona purposes.

If you have a passive activity loss from a partnership that was derived from Arizona sources, you would not necessarily begin the Arizona return with the amounts shown in column (c) of Form 165, Schedule K-1(NR). For Arizona purposes, you must first determine if any portion of the loss shown on Form 165, Schedule K-1(NR) has been limited on your federal return because of the federal passive activity loss rules.

The amount of passive activity loss which is derived from Arizona sources is the amount of the passive activity loss which will be allowed on the Arizona return. Therefore, any portion of the passive activity loss which is not allowed on the federal return due to the passive activity loss limitations will likewise be limited on the Arizona return. That portion of the passive activity loss derived from Arizona sources which is required to be carried forward for federal purposes will similarly be carried forward for Arizona purposes.

Note: The amount of Internal Revenue Code § 179 expense deductible is limited to the Arizona portion of the amount deducted on federal Form 1040, Schedule E.

Line 17 -

Line 17 reflects the amount of partnership income which must be adjusted to determine the difference between Internal Revenue Code § 702(a)(8) and ARS § 43-1401(2). If the amount on line 17 is a positive number, individual partners should enter this amount as an "other addition to income" on Form 140NR, line C20. Fiduciaries should enter a positive amount on line 17 as an "other addition" on Form 141AZ, page 2, line B3. If the amount on line 17 is a negative number, individual partners should enter this amount as an "other subtraction from income" on Form 140NR, line C10NR, line D31. Fiduciaries should enter a negative amount on line 17 as an "other subtraction" on Form 141AZ, page 2, line B8.

INSTRUCTIONS FOR CORPORATE PARTNERS

Corporate partners should report the amount on line 17 of Form 165, Schedule K-1(NR) according to the instructions for Form 120 or Form 120A.

ARIZONA FORM Underpayment of Estimated Tax by Corporations 2012

For the calendar year 2012 or fiscal year beginning $M_{M}D_{D}D_{Y}Y_{Y}Y_{Y}$ and ending $M_{M}D_{D}D_{Y}Y_{Y}Y_{Y}Y_{Y}$.

Attach to the corporation's return.

| Name as shown on Form 99T, 120, 120A, 120S | | | | Employer identification number (EIN) | | | |
|--|--|------------------------|--|--|----------------------|-----------------------|--|
| due pena | E : In most cases, the taxpayer DOES NOT HAVE TO FILE Form 220 and bill the taxpayer. [If the taxpayer does not have to file Form 22 alty on the estimated tax underpayment penalty line of the taxpayer's A - Reasons for Filing Form 220 | 20, the | e form may still be | used to comput | e the penalty. En | ter the amount of the | |
| | the boxes below that apply to the taxpayer. If any box is checked, alty is due. See page 2 of the instructions. | the ta | axpayer must file F | orm 220 with the | e taxpayer's tax rel | turn, even though no | |
| 1 [2 [3 [4 [| The taxpayer is using the annualized income installment method. The taxpayer is using the adjusted seasonal installment method. Forms 120 and 120A only. The taxpayer is a "large corporation" or Form 120S only. The taxpayer is computing its required annual portion of the current taxable year's liability attributable to built-in the portion of the prior taxable year's tax liability attributable to explanate the portion of the prior taxable year's tax liability attributable to explanate the portion of the prior taxable year's tax liability attributable to explanate the portion of the prior taxable year's tax liability attributable to explanate the portion of the prior taxable year's tax liability attributable to explanate the portion of the prior taxable year's tax liability attributable to explanate the portion of the prior taxable year's tax liability attributable to explanate the portion of the prior taxable year's tax liability attributable to explanate the portion of the prior taxable year's tax liability attributable to explanate the portion of the prior taxable year's tax liability attributable to explanate the portion of the prior taxable year's tax liability attributable to explanate the portion of the prior taxable year's tax liability attributable to explanate the portion of the prior taxable year's tax liability attributable to explanate the portion of the prior taxable year's tax liability attributable to explanate the portion of the prior taxable year's tax liability attributable to explanate the portion of the prior taxable year's tax liability attributable to explanate the portion of the prior taxable year's tax liability attributable to explanate the portion of the portion of the prior taxable year's tax liability attributable to explanate the portion of the portion of the portion of taxable year's tax liability attributable to explanate the portion of taxable year's tax liability attributable to explanate taxable year's tax liability attributable to explanate t | omput paym gains | ent based on an ar income or certain | mount equal to th capital gains inc | he sum of: (a) nine | ety percent of the | |
| Parl | B - Calculation of Underpayment | | | | | | |
| 5 6 | 2012 Arizona tax liability - from Form 99T, line 6; or Form 120, line 2 or Form 120S, line 19 less line 20. Taxpayers with a claim of right tax REQUIRED ANNUAL PAYMENT. a Enter 90 percent of line 5 b Forms 99T, 120, and 120A - enter the tax as shown on the 2011 re c Form 120S - see instructions d Forms 99T, 120, and 120A - enter the smaller of line 6a or line 6b. | x calc | ulation - see instru See instructions | 6a 6b 6c | 00 00 00 00 | 00 | |
| | | ſ | (-) | (1-) | (-) | (-1) | |
| 7 | Installment due dates. In columns (a) through (d), enter the 15th day of the 4th, 6th, 9th, and 12th months of the taxable year | 7 | (a) | (b) | (c) | (d) | |
| 8 | Required installments. If the box on line 1 and/or line 2 above is checked, enter the amounts from Schedule A, Part III, line 52. If the box on line 3 above is checked (but not the box on line 1 or line 2), see instructions, page 3, for the amounts to enter. If the box on line 4 above is checked, or if none of these boxes are checked, actor 25 parcent of line 6d in each column. | 8 | | | | | |
| 9 | checked, enter 25 percent of line 6d in each column Estimated tax paid or credited for each period (see pages 3 and 4 of the instructions). For column (a) only - skip lines 10 through 12. Enter the amount from line 9 on line 13 Complete lines 10 through 16 of one column before | 9 | | | | | |
| 10 | completing the next column. For columns (b) through (d) only - enter the amount, if any, | | | | | | |
| 11 | from line 16 of the preceding column For columns (b) through (d) only - add lines 9 and 10. Enter the total | 10 11 | | | | | |
| 12 | For columns (b) through (d) only - add the amounts on lines 14 and 15 of the preceding column | 12 | | | | | |
| 13 | For columns (b) through (d) only - subtract line 12 from line 11. If zero or less, enter zero | 13 | | | | | |
| 14 | For columns (b) and (c) only - if the amount on line 13 is zero, subtract line 11 from line 12. Otherwise, enter zero | 14 | | | | | |
| 15 | Underpayment. If line 13 is less than or equal to line 8, subtract line 13 from line 8. Then go to line 10 of the next column (see page 4 of the instructions). Otherwise, go to line 16 | 15 | | | | | |
| 16 | Overpayment. If line 8 is less than line 13, subtract line 8 from line 13. Then go to line 10 of the next column | 16 | | | | | |

220

| AZ F | orm 220 (2012) Name: | | Page 2 of 4 | | | |
|------|--|----|-------------|-----|-----|-----|
| Par | t C - Penalty Calculation | | | | | |
| 17 | Forms 120 and 120A: Enter the date of payment or the 15th day | | (a) | (b) | (c) | (d) |
| | of the 4th month after the close of the taxable year, whichever is | | | | | |
| | earlier. Form 120S: Use 3rd month instead of 4th month. | | | | | |
| | Form 99T: Use 5th month instead of 4th month | 17 | | | | |
| 18 | Number of days from due date of installment on line 7 to the | | | | | |
| | date shown on line 17 | 18 | | | | |
| 19 | Number of days on line 18 after 4/15/2012 and before 7/1/2012. | 19 | | | | |
| 20 | Underpayment on line 15 x Number of days on line 19 x 3% | | | | | |
| | 366 | 20 | \$ | \$ | \$ | \$ |
| 21 | Number of days on line 18 after 6/30/2012 and before 10/1/2012 | 21 | | | | |
| 22 | Underpayment on line 15 x Number of days on line 21 x 3% | | | | | |
| | 366 | 22 | \$ | \$ | \$ | \$ |
| 23 | Number of days on line 18 after $9/30/2012$ and before $1/1/2013$. | 23 | | | | |
| 24 | Underpayment on line 15 x Number of days on line 23 x 3% | | | | | |
| | 366 | 24 | \$ | \$ | \$ | \$ |
| 25 | Number of days on line 18 after 12/31/2012 and before 4/1/2013 | 25 | | | | |
| 26 | Underpayment on line 15 x Number of days on line 25 x *% | | | | | |
| | + compounding, if applicable 365 | 26 | \$ | \$ | \$ | \$ |
| 27 | Number of days on line 18 after 3/31/2013 and before 7/1/2013 \ldots | 27 | | | | |
| 28 | Underpayment on line 15 x <u>Number of days on line 27</u> x *% | | | | | |
| | + compounding, if applicable 365 | 28 | \$ | \$ | \$ | \$ |
| 29 | Number of days on line 18 after 6/30/2013 and before 10/1/2013. | 29 | | | | |
| 30 | Underpayment on line 15 x <u>Number of days on line 29</u> x *% | | | | | |
| | + compounding, if applicable 365 | 30 | \$ | \$ | \$ | \$ |
| 31 | Number of days on line 18 after 9/30/2013 and before 1/1/2014 | 31 | | | | |
| 32 | Underpayment on line 15 x <u>Number of days on line 31</u> x *% | | | | | |
| | + compounding, if applicable 365 | 32 | \$ | \$ | \$ | \$ |
| 33 | Number of days on line 18 after 12/31/2013 and before 3/15/2014 | 33 | | | | |
| 34 | Underpayment on line 15 x <u>Number of days on line 33</u> x *% | | | | | |
| | + compounding, if applicable 365 | 34 | | \$ | \$ | \$ |
| | Add lines 20, 22, 24, 26, 28, 30, 32, and 34 | 35 | \$ | \$ | \$ | \$ |
| 36 | Penalty Limitation. In columns (a) through (d), list the smaller | | | | | |
| | of Part B, line 15 x 10% OR the amount from Part C, line 35 | 36 | | \$ | \$ | \$ |
| 37 | Penalty. Add columns (a) through (d) of line 36. Enter the total he | | | | | |
| | or Form 120A, line 23; or Form 120S, line 27 | | | | | \$ |
| | | | | | | |

* Percentage rate to be announced

Schedule A - Annualized Income Installment Method and/or Adjusted Seasonal Installment Method Under IRC § 6655(e)

Part I - Annualized Income Installment Method

| | | [| (a) | (b) | (c) | (d) |
|----|---|----|--------|--------|--------|--------|
| | | | First | First | First | First |
| 1 | Annualization periods. See instructions | 1 | Months | Months | Months | Months |
| 2 | Enter taxable income for each annualization period | 2 | | | | |
| 3 | Annualization amounts. See instructions | 3 | | | | |
| 4 | Annualization taxable income. Multiply line 2 by line 3 | 4 | | | | |
| 5 | Calculate the tax on the amount in each column on line 4. See instructions | 5 | | | | |
| 6 | Enter tax from recapture of tax credits for each payment period. See instructions | 6 | | | | |
| 7 | Subtotal tax. Add lines 5 and 6 | 7 | | | | |
| 8 | For each period, enter the amount of nonrefundable tax credits. See instructions | 8 | | | | |
| 9 | Arizona tax liability. Subtract lines 8 from line 7. If zero or less, enter zero | 9 | | | | |
| 10 | Clean Elections Fund Tax Credit. See instructions | 10 | | | | |
| 11 | Tax liability after Clean Elections Fund tax credit. Subtract line 10 from line 9 | 11 | | | | |
| 12 | Refundable tax credits. See instructions | 12 | | | | |
| 13 | Claim of right adjustment. See instructions | 13 | | | | |
| 14 | Net liability. Subtract the sum of lines 12 and 13 from line 11. If zero or less, | | | | | |
| | enter zero | 14 | | | | |
| 15 | Applicable percentage | 15 | 22.5% | 45% | 67.5% | 90% |
| 16 | Multiply line 14 by line 15 | 16 | | | | |
| 17 | Add the amount in all preceding columns from page 4, Part III, line 52. See instr | 17 | | | | |
| 18 | Annualized income installments. Subtract line 17 from line 16. If zero or less, | | | | | |
| | enter zero | 18 | | | | |

Part II - Adjusted Seasonal Installment Method

| (Caution: Use this method only if the base period percentage of any 6 | | (a) | (b) | (c) | (d) |
|---|-----|---------|---------|---------|----------|
| consecutive months is at least 70%. See the instructions for more information.) | | First 3 | First 5 | First 8 | First 11 |
| 19 Enter taxable income for the following periods: | | Months | Months | Months | Months |
| a Taxable year beginning in 2009 | 19a | | | | |
| b Taxable year beginning in 2010 | 19b | | | | |
| c Taxable year beginning in 2011 | 19c | | | | |
| 20 Enter taxable income for each period for taxable year beginning in 2012 | 20 | | | | |

| | | | (a) | (b) | (c) | (d) |
|----|--|-----|---------|---------|---------|--------|
| | | | First 4 | First 6 | First 9 | Entire |
| | | | Months | Months | Months | Year |
| 21 | Enter taxable income for the following periods: | | | | | |
| | a Taxable year beginning in 2009 | 21a | | | | |
| | b Taxable year beginning in 2010 | 21b | | | | |
| | c Taxable year beginning in 2011 | 21c | | | | |
| 22 | Divide the amount in each column on line 19a by the amount in column (d) | | | | | |
| | on line 19a | 22 | | | | |
| 23 | Divide the amount in each column on line 19b by the amount in column (d) | | | | | |
| | on line 19b | 23 | | | | |
| 24 | Divide the amount in each column on line 19c by the amount in column (d) | | | | | |
| | on line 19c | 24 | | | | |

| ZF | orm 220 (2012) Name: | | EIN: _ | | | Page 4 of |
|----|---|----|---------|---------|---------|-----------|
| | | | (a) | (b) | (c) | (d) |
| | | ľ | First 4 | First 6 | First 9 | Entire |
| | | | Months | Months | Months | Year |
| 25 | Add lines 22 through 24 | 25 | | | | |
| 26 | Divide line 25 by three (3) | 26 | | | | |
| 27 | Divide line 20 by line 26 | 27 | | | | |
| 28 | Calculate the tax on the amount in each column on line 27. See instructions | 28 | | | | |
| 29 | Divide the amount in columns (a) through (c) on line 21a by the amount in | | | | | |
| | column (d) on line 21a | 29 | | | | |
| 30 | Divide the amount in columns (a) through (c) on line 21b by the amount in | | | | | |
| | column (d) on line 21b | 30 | | | | |
| 31 | Divide the amount in columns (a) through (c) on line 21c by the amount in | | | | | |
| | column (d) on line 21c | 31 | | | | |
| 32 | Add lines 29 through 31 | 32 | | | | |
| 33 | Divide line 32 by three (3) | 33 | | | | |
| 34 | Multiply the amount in columns (a) through (c) of line 28 by the amount in the | | | | | |
| | corresponding column of line 33. In column (d), enter the amount from line 28, | | | | | |
| | column (d) | 34 | | | | |
| 35 | Enter tax from recapture of tax credits for each payment period. See instructions | 35 | | | | |
| 36 | Subtotal tax. Add lines 34 and 35 | 36 | | | | |
| 37 | For each period, enter the amount of nonrefundable tax credits. See instructions | 37 | | | | |
| 38 | Arizona tax liability. Subtract line 37 from line 36. If zero or less, enter zero | 38 | | | | |
| 39 | Clean Elections Fund Tax Credit. See instructions | 39 | | | | |
| 40 | Tax liability after Clean Elections Fund tax credit. Subtract line 39 from line 38. | 40 | | | | |
| 41 | Refundable tax credits. See instructions | 41 | | | | |
| 42 | Claim of right adjustment. See instructions | 42 | | | | |
| 43 | Net liability. Subtract the sum of lines 41 and 42 from line 40. If zero or less, | | | | | |
| | enter zero | 43 | | | | |
| 44 | Multiply line 43 by 90% | 44 | | | | |
| 45 | Add the amounts in all preceding columns from Part III, line 52. See instructions | 45 | | | | |
| | Adjusted seasonal installments. Subtract line 45 from line 44. If zero or less, | | | | | |
| | enter zero | 46 | | | | |

Part III - Required Installments

| | | | (a) | (b) | (c) | (d) |
|----|---|----|-------------|-------------|-------------|-------------|
| | | | 1st | 2nd | 3rd | 4th |
| | | | Installment | Installment | Installment | Installment |
| 47 | If only one of the above parts is completed, enter the amount in each column | | | | | |
| | from line 18 or line 46. (If both parts are completed, enter the smaller of the | | | | | |
| | amounts in each column from line 18 or line 46.) | 47 | | | | |
| 48 | Enter 25% of line 6d on Form 220 in each column. NOTE: "Large corporations" | | | | | |
| | see line 8 instructions on page 3 for the amount to enter | 48 | | | | |
| 49 | Enter the amount from line 51 of this worksheet for the preceding column | 49 | | | | |
| 50 | Add lines 48 and 49. Enter the total | 50 | | | | |
| 51 | If line 50 is more than line 47, subtract line 47 from line 50. Otherwise, enter zero | 51 | | | | |
| 52 | Required Installments. Enter the smaller of line 47 or line 50 here and on | | | | | |
| | Arizona Form 220, page 1, line 8 | 52 | | | | |

r

2012 Underpayment of Estimated Tax by Corporations

Obtain additional information or assistance by calling one of the numbers listed below:

| Phoenix From area codes 520 and 928, toll-free | (602) 255-3381 (800) 352-4090 |
|---|----------------------------------|
| Hearing impaired TDD user | |
| Phoenix | (602) 542-4021 |
| From area codes 520 and 928, toll-free | (800) 397-0256 |

Obtain tax rulings, tax procedures, tax forms and instructions, and other tax information by accessing the department's Internet home page at www.azdor.gov.

General Instructions

Purpose of Form

Taxpayers filing Forms 99T, 120, 120A, and 120S use Form 220 to determine whether they are subject to a penalty for underpayment of their Arizona estimated tax liability and, if so, the amount of the penalty.

The taxpayer's Arizona estimated tax liability is determined as follows:

- Forms 120, 120A, and 120S [income tax plus tax from recapture of tax credits] less [nonrefundable tax credits, the Clean Elections Fund Tax Credit and any refundable tax credit];
- Form 99T [income tax] less [the Clean Elections Fund Tax Credit].

CLAIM OF RIGHT ADJUSTMENT (FORMS 120 AND 120A):

A taxpayer that computes its tax liability under the claim of right provisions should base its estimated tax liability on the net tax liability computed under the claim of right provisions.

Who is Subject to the Underpayment Penalty

If the taxpayer's Arizona tax liability (reduced by any refundable tax credit and the claim of right adjustments, if applicable) is less than \$1,000, the taxpayer is not subject to this penalty. Arizona tax liability is from Form 99T, page 1, line 6; or Form 120, page 1, line 23 (reduced by any refundable tax credit and the claim of right adjustments, if applicable); or Form 120A, page 1, line 15 (reduced by any refundable tax credit and claim of right adjustments, if applicable); or Form 120S, page 1, line 19 (reduced by any refundable tax credit, if applicable).

A. *Forms 99T, 120, and 120A:* Generally, the taxpayer is subject to the penalty if the tax shown on the taxpayer's 2012 Arizona tax return is \$1,000 or more and it did not timely pay at least the **smaller** of:

- Ninety percent of the tax (reduced by any refundable tax credit and the claim of right adjustments, if applicable) shown on its 2012 return, OR
- The tax shown on its 2011 return (reduced by any refundable tax credit and the claim of right adjustments, if applicable). The taxpayer must have filed a 2011 return showing at least some amount of tax and the return must have been filed for a period of 12 full months. However, a "large corporation" may base only its first required installment on the prior taxable year's tax.

NOTE FOR FORM 120: A unitary group of corporations filing a combined return must make its estimated tax payments on a combined basis. Therefore, a unitary group, as a single taxpayer, must compute the underpayment of estimated tax penalty on a combined basis if its Arizona tax liability for the taxable year is \$1,000 or more.

NOTE FOR FORM 120: An Arizona affiliated group filing a consolidated return pursuant to ARS § 43-947 must make its estimated tax payments on a consolidated basis. Therefore, an Arizona affiliated group, as a single taxpayer, must compute the underpayment of estimated tax penalty on a consolidated basis if its Arizona tax liability for the taxable year is \$1,000 or more.

B. *Form 120S:* Generally, the taxpayer is subject to the penalty if the tax shown on the taxpayer's 2012 Arizona tax return is \$1,000 or more and it did not timely pay at least the **smaller** of:

- Ninety percent of the tax (reduced by any refundable tax credit, if applicable) shown on its 2012 return, OR
- If the taxpayer's 2011 return was filed for a period of twelve months, an amount of tax equal to the sum of: Ninety percent of the portion of the 2012 Arizona tax liability that is attributable to built-in gains income or certain capital gains income; **plus**

One hundred percent of the portion of the 2011 Arizona tax liability that is attributable to excess net passive income.

NOTE: In these instructions, "return" generally refers to the corporation's original return. However, an amended return is considered the original return if the amended return is filed by the due date (including extensions) of the original return. Refer to Arizona Corporate Tax Ruling CTR 02-1 for further information.

The penalty is calculated separately for each installment due date. Therefore, the taxpayer may owe a penalty for an earlier installment due date, even if later "catch-up" payments were made for the earlier installment due date underpayment. A taxpayer may be subject to the underpayment penalty even if the taxpayer is due a refund when its return is filed.

A taxpayer may be able to reduce or eliminate the penalty by using the annualized income installment method or the adjusted seasonal installment method.

Who Must Complete This Form

A taxpayer DOES NOT HAVE TO COMPLETE Form 220, Underpayment of Estimated Tax by Corporations, if the taxpayer made estimated tax payments based on either of the following methods:

- *All taxpayers:* An amount equal to 90 percent of the current taxable year's tax liability (reduced by any refundable tax credit and the claim of right adjustments, if applicable), paid in four equal installments; or
- *Form 99T, 120, and 120A:* An amount equal to 100 percent of the taxpayer's tax liability (reduced by any refundable tax credit and the claim of right adjustments, if applicable) for the prior taxable year, paid in four equal installments. A "large corporation" may not use this method.

The department will compute the estimated tax penalty based on either of these methods and notify the taxpayer of any amount due.

A taxpayer MUST COMPLETE Form 220, even though no penalty is due, if it made its estimated tax payments based on any of the following methods:

- *All taxpayers:* The annualized income installment method; **or**
- *All taxpayers:* The adjusted seasonal installment method; **or**
- *Forms 120 and 120A:* The taxpayer is a "large corporation" that computed its first required installment based on the taxpayer's tax liability for the prior taxable year; **or**
- *Form 120S:* An amount, paid in four equal installments, that is equal to the sum of:

Ninety percent of the portion of the current taxable year's Arizona tax liability that is attributable to built-in gains income or certain capital gains income; **plus**

One hundred percent of the portion of the prior taxable year's Arizona tax liability that is attributable to excess net passive income.

How to Use This Form

Check the applicable boxes in Part A. Complete Part B to determine if the taxpayer has an underpayment for any of the four installment due dates. If the taxpayer has an underpayment on line 15 (column (a), (b), (c), or (d)), complete Part C to calculate the penalty.

If the taxpayer is required to complete Form 220, attach the completed Form 220 to the taxpayer's Arizona tax return. Check the box on Form 99T, page 1, line 16; Form 120, page 1, line 31; Form 120A, page 1, line 23; or Form 120S, page 1, line 27.

Specific Instructions

Complete the name and taxpayer identification number section at the top of the form. Indicate the period covered by the taxable year.

All returns, statements, and other documents filed with the department require a taxpayer identification number (TIN). The TIN for a corporation is the corporation's employer identification number. Taxpayers that fail to include their TIN may be subject to a penalty.

Part A - Reasons for Filing Form 220

Lines 1 and 2 - Annualized Income Installment Method and/or Adjusted Seasonal Installment Method

If the taxpayer's income varied during the taxable year because, for example, it operates its business on a seasonal basis, it may be able to lower the amount of one or more required installments by using the annualized income installment method or the adjusted seasonal installment method.

Use Form 220, Schedule A, to calculate one or more required installments. If Schedule A is used for any payment due date, it must be used for all payment due dates.

Use Schedule A to arrive at the amount of each required installment and to select the lesser of:

- the annualized income installment;
- the adjusted seasonal installment (if applicable); or
- the regular installment (25 percent of the required annual payment) increased by any reduction recaptured under Internal Revenue Code (IRC) § 6655(e)(1)(B).

Follow the steps below to determine which parts of Form 220, Schedule A, to complete.

- If the taxpayer is using only the annualized income installment method, check the box on line 1 of Part A and complete Parts I and III of Schedule A.
- If the taxpayer is using only the seasonal installment method, check the box on line 2 of Part A and complete Parts II and III of Schedule A.
- If the taxpayer is using both methods, check the boxes on lines 1 and 2 of Part A and complete all three parts of Schedule A.
- All taxpayers: In each column on line 8, enter the amounts from the corresponding column of line 52 of Schedule A. Attach a copy of Schedule A to Form 220.

Line 3 - Large Corporations (Forms 120 and 120A)

"Large corporation" means a corporation or unitary group of corporations if the corporation, or a predecessor corporation, had federal taxable income of one million dollars or more for any of the immediately preceding three taxable years, excluding any federal net operating loss or capital loss carrybacks or carryovers. An Arizona affiliated group filing a consolidated return pursuant to ARS § 43-947 is treated as a single corporation for purposes of applying the large corporation definition.

If the taxpayer is a large corporation, check the box on line 3 of Part A. In addition, if applicable, check the box(es) on line 1 and/or line 2. Complete Parts I, II, and III of Schedule A, as discussed above.

Part B - Calculation of Underpayment

Line 5 - Arizona Tax Liability

Enter the 2012 Arizona tax liability from Form 99T, line 6; or Form 120, line 23 less line 24; or Form 120A, line 15 less line 16; or Form 120S, line 19 less line 20.

CLAIM OF RIGHT ADJUSTMENT (FORMS 120 AND 120A):

Taxpayers computing the Arizona tax liability under the claim of right provisions of ARS § 43-1130.01 should use the Arizona tax liability reduced by those provisions for purposes of computing underpayment of estimated tax.

Line 6 - Required Annual Payment

The Arizona required annual payment of estimated tax is the smaller of:

- *All taxpayers* ninety percent of the taxpayer's Arizona tax liability (reduced by any refundable tax credit and the claim of right adjustments, if applicable) for the current taxable year; **or**
- *Forms 99T, 120, and 120A* one hundred percent of the taxpayer's Arizona tax liability (reduced by any refundable tax credit and the claim of right adjustments, if applicable) for the prior taxable year.

Form 120S - an amount equal to the sum of:

Ninety percent of the portion of the current taxable year's Arizona tax liability that is attributable to built-in-gains income or certain capital gains income; **plus**

One hundred percent of the portion of the prior taxable year's Arizona tax liability that is attributable to excess net passive income.

Line 6a - (All Taxpayers)

Multiply line 5 by 90 percent. Enter the result on line 6a.

Line 6b - (Forms 99T, 120, and 120A)

Determine the amount of the taxpayer's Arizona tax liability from the prior taxable year (reduced by any refundable tax credit and the claim of right adjustments, if applicable). Enter the net amount on line 6b.

DO NOT COMPLETE THIS LINE IF: (1) a return was not filed for the taxable year showing at least some amount of tax liability (an amount greater than zero), OR (2) the 2011 taxable year was a period of less than twelve months. Skip line 6b and enter the amount from line 6a on line 6d.

Line 6c - (Form 120S)

Enter an amount on line 6c that is the sum of:

- Ninety percent of the portion of the 2012 Arizona tax liability that is attributable to built-in gains income or certain capital gains income, **plus**
- One hundred percent of the portion of the 2011 Arizona tax liability that is attributable to excess net passive income.

DO NOT COMPLETE THIS LINE IF the 2011 taxable year was a period of less than twelve months. Skip line 6c and enter the amount from line 6a on line 6d.

Line 6d - (All Taxpayers)

Forms 99T, 120, and 120A - enter the smaller of line 6a or line 6b (if an amount was entered on line 6b).

Form 120S - enter the smaller of line 6a or line 6c (if an amount was entered on line 6c).

Line 7 - Installment Due Dates

Calendar year and fiscal year basis taxpayers are required to make their Arizona corporate estimated tax payments by the 15th day of the 4th, 6th, 9th, and 12th months of the taxable year. If the installment due date falls on a weekend or legal holiday, the payment is considered timely if made on the next business day. **Note for short period returns:** *Enter the installment due dates and the number of installments required by the Internal Revenue Service.*

Line 8 - Required Installments

Each required installment is 25 percent of the required annual payment (line 6d) *unless* the taxpayer checked the box(es) on lines 1, 2, or 3 of Form 220, Part A.

Instructions for "Large Corporations" - Forms 120 and 120A.

A. If the box on line 3 (but not the box on line 1 or line 2) is checked, follow the instructions below to compute the amount to enter on Part B, line 8.

If line **6a** is **less than** line **6b**:

• Enter 25 percent of line 6a in columns (a) through (d) of line 8.

If line **6b** is **less than** line **6a**:

- Enter 25 percent of line 6b in column (a) of line 8.
- Determine the amount to enter in column (b) of line 8 as follows:
 - (i) Subtract line 6b from line 6a,
 - (ii) Add the result to the amount on line 6a, and
 - (iii) Multiply the total in (ii) above by 25 percent.
- Enter 25 percent of line 6a in columns (c) and (d) of line 8.

B. If the box on line 3 **and** the box on line 1 and/or line 2 is checked, use the following instructions to determine the amounts to enter on the Form 220, Schedule A, Part III, line 48, columns (a) through (d). Then complete the remainder of the lines in Part III of Schedule A. Enter the amounts from Schedule A, Part III, line 52, columns (a) through (d) on Form 220, Part B, line 8, columns (a) through (d).

If Form 220, Part B, line **6a** is **less than** line **6b**:

• Enter 25 percent of line 6a in columns (a) through (d) of Schedule A, Part III, line 48.

If Form 220, Part B, line **6b** is **less than** line **6a**:

- Enter 25 percent of line 6b in column (a) of Schedule A, Part III, line 48.
- Determine the amount to enter in column (b) of Schedule A, Part III, line 48 as follows:
 - (i) Subtract line 6b from line 6a,
 - (ii) Add the result to the amount on line 6a, and
 - (iii) Multiply the total in (ii) above by 25 percent.
- Enter 25 percent of line 6a in columns (c) and (d) of Schedule A, Part III, line 48.

Line 9 - Estimated Tax Paid or Credited

Enter the estimated tax payments made by the taxpayer for its taxable year *as indicated on the next page*.

The department will apply the payment of a required installment in the order in which the installments are required to be paid, regardless of the installment to which the payment pertains. Include any overpayment of tax from the taxpayer's 2011 Arizona tax return that the taxpayer elected to apply to its 2012 Arizona estimated tax.

Column (a) Enter payments made by the 15th day of the fourth month.

Column (b) Enter payments made after the 15th day of the fourth month through the 15th day of the sixth month.

Column (c) Enter payments made after the 15th day of the sixth month through the 15th day of the ninth month.

Column (d) Enter payments made after the 15th day of the ninth month through the 15th day of the 12th month.

Line 15 - Underpayment

This amount (an amount greater than zero) is the underpayment of a required installment. If an amount greater than zero is entered here, the taxpayer should complete Part C to calculate the underpayment penalty.

Part C - Penalty Calculation

The underpayment of estimated tax penalty is imposed on any required installment of estimated tax that is late or underpaid. The penalty is equal to the interest that would accrue under ARS § 42-1123 on the amount not paid for the period of nonpayment, not to exceed 10 percent of the amount not paid.

Compute the underpayment penalty for any underpayment of a required installment for the period of nonpayment on page 2, Part C, lines 17 through 37. "Underpayment" refers to a late payment or underpayment of a required installment.

Compute the penalty by applying the applicable rate to each underpayment. The penalty is computed for the number of days that the underpayment remained unpaid or until the original due date of the return, whichever is earlier.

The Arizona interest rates are established at various times during the year. Arizona interest rates are the interest rates prescribed by IRC § 6621 for each calendar quarter with the following exception. **Exception:** The Arizona rate of interest for both underpayments and overpayments *for all taxpayers* is the federal underpayment rate under IRC § 6621(a)(2) [the federal short-term rate, determined pursuant to IRC § 6621(b), plus three percentage points].

If the taxpayer has made more than one payment for a required installment, attach a separate computation for each payment.

NOTE FOR COMPOUND PENALTY AMOUNT: The penalty is compounded annually (on January 1 of each year) on any underpayment of an installment outstanding as of that date. The compound penalty amount is added to the principal amount of the underpayment. The amount added to the principal accrues penalty until the underpayment is paid or until the original due date of the return, whichever is earlier.

Line 36 - Penalty Limitation

The penalty for an underpayment of a required installment cannot exceed 10 percent of the amount not paid.

Form 220, Schedule A

Part I - Annualized Income Installment Method

Line 1 - Annualization Periods

Enter the annualization period that the taxpayer is using in the space on line 1, columns (a) through (d), respectively.

Forms 120, 120A, and 120S

| Option | 1st Installment | 2nd Installment | 3rd Installment | 4th Installment |
|-----------------|--------------------|--------------------|--------------------|--------------------|
| Standard option | 3 | 3 | 6 | 9 |
| Option 1 | 2 | 4 | 7 | 10 |
| Option 2 | 3 | 5 | 8 | 11 |

Form 99T 1st Installment 2nd 3rd Installment 4th Option Installment Installment Standard option 2 3 6 9 Option 1 2 4 7 10

Line 3 - Annualization Amounts

Enter the annualization amounts for the option used on line 1.

| Forms 120, 120A, and 120S | | | | | | | |
|---------------------------|--------------------|--------------------|--------------------|--------------------|--|--|--|
| Option | 1st Installment | 2nd Installment | 3rd Installment | 4th Installment | | | |
| Standard option | 4 | 4 | 2 | 1.33333 | | | |
| Option 1 | 6 | 3 | 1.71429 | 1.2 | | | |
| Option 2 | 4 | 2.4 | 1.5 | 1.09091 | | | |

| Form 99T | | | | | | |
|-----------------|--------------------|--------------------|--------------------|--------------------|--|--|
| Option | 1st Installment | 2nd Installment | 3rd Installment | 4th Installment | | |
| Standard option | 6 | 4 | 2 | 1.33333 | | |
| Option 1 | 6 | 3 | 1.71429 | 1.2 | | |

Line 5 - Calculate the Tax

Calculate the tax on the amount in each column using the instructions for Form 99T, line 4; or Form 120, line 16; or Form 120A, line 8; or Form 120S, line 12.

Line 6 - Tax From Recapture of Tax Credits

Enter the amount of tax due from recapture of the environmental technology facility, healthy forest enterprises, and renewable energy industry tax credits from Form 300, Part II, line 28.

Calculate this amount using the instructions for Form 120, line 17; or Form 120A, line 9; or Form 120S, line 13. Form 99T filers, enter zero.

Line 8 - Nonrefundable Tax Credits

Enter the total amount of nonrefundable tax credits to which the taxpayer is entitled because of events that occurred during the months shown in the column headings used to calculate annualized taxable income. Calculate this amount using the instructions for Form 120, line 19; or Form 120A, line 11; or Form 120S, line 15. Form 99T filers, enter zero.

Line 10 - Clean Elections Fund Tax Credit

Enter the amount of the Clean Elections Fund Tax Credit, if applicable. Refer to the instructions for Form 99T, line 5; or Form 120, line 22; or Form 120A, line 14; or Form 120S, line 18.

Line 12 - Refundable Tax Credits

Enter the total amount of refundable tax credits to which the taxpayer is entitled because of events that occurred during the months shown in the column headings used to calculate annualized taxable income. Calculate this amount using the instructions for Form 120, line 24; or Form 120A, line 16; or Form 120S, line 20. Form 99T filers, enter zero.

Line 13 - Claim of Right Adjustment (Forms 120 and 120A)

A taxpayer that computes its tax liability under the claim of right provisions should base its estimated tax liability on the net tax liability computed under the claim of right provisions.

Line 17 - Cumulative Installments

Complete column (a) before completing columns (b) through (d). Before completing line 17 *in columns (b) through (d)*, complete line 18, Part II (if applicable), and Part III, *in each of the preceding columns*.

EXAMPLE: Complete line 18, lines 19 through 46 (if using the adjusted seasonal installment method), and lines 47 through 52, *in column (a)* before completing line 17 *in column (b)*.

Part II - Adjusted Seasonal Installment Method

Do not complete this part unless the taxpayer's base period percentage for any six consecutive months of the taxable year equals or exceeds 70 percent. The term "base period percentage" for any period of six consecutive months is the average of the three percentages calculated by dividing the taxable income for the corresponding six month period in each of the three preceding taxable years by the taxable income for each of their respective taxable years.

Line 28 - Calculate the Tax

Calculate the tax on the amount in each column using the instructions for Form 99T, line 4; or Form 120, line 16; or Form 120A, line 8; or Form 120S, line 12.

Line 35 - Tax From Recapture of Tax Credits

Calculate the tax from the recapture of the environmental technology facility credit, the credits for healthy forest enterprises or the credit for renewable energy industry. Use the instructions for Form 120, line 17; or Form 120A, line 9; or Form 120S, line 13. Form 99T filers, enter zero.

Line 37 - Nonrefundable Tax Credits

Enter the total amount of nonrefundable tax credits to which the taxpayer is entitled because of events that occurred during the months shown in the column headings above line 19. Calculate this amount using the instructions for Form 120, line 19; or Form 120A, line 11; or Form 120S, line 15. Form 99T filers, enter zero.

Line 39 - Clean Elections Fund Tax Credit

Enter the amount of the Clean Elections Fund Tax Credit, if applicable. Refer to the instructions for Form 99T, line 5; or Form 120, line 22; or Form 120A, line 14; or Form 120S, line 18.

Line 41 - Refundable Tax Credits

Enter the total amount of refundable tax credits to which the taxpayer is entitled because of events that occurred during the months shown in the column headings above line 19. Calculate this amount using the instructions for Form 120, line 24; or Form 120A, line 16; or Form 120S, line 20. Form 99T filers, enter zero.

Line 42 - Claim of Right Adjustment (Forms 120 and 120A):

A taxpayer that computes its tax liability under the claim of right provisions should base its estimated tax liability on the net tax liability computed under the claim of right provisions.

Line 45 - Cumulative Installments

Complete column (a) before completing columns (b) through (d). Before completing line 45 *in columns (b) through (d)*, complete lines 46 through 52 *in each of the preceding columns*.

EXAMPLE: Complete lines 46 through 52 *in column (a)* before completing line 45 *in column (b)*.

THIS PAGE INTENTIONALLY LEFT BLANK

ARIZONA SCHEDULE

Air Carrier Apportionment

(Applies to taxable years beginning from and after December 31, 2000.)

For the calendar year 2012 or fiscal year beginning [M,M,D,D,Y,Y,Y,Y] and ending [M,M,D,D,Y,Y,Y,Y].

Attach this schedule to the tax return.

| Name as shown on Form 99T, 120, 120S, 120X, or 165 | Employer ide | ployer identification number | | | | | |
|--|--------------|------------------------------|--|--|--|---|--|
| | | | | | | | |
| | | | | | | | |
| 1 Revenue aircraft miles flown within Arizona for flights beginning or ending in Arizona | | | | | | | |
| 2 Total revenue aircraft miles flown everywhere | | | | | | | |
| 3 Arizona apportionment ratio - divide line 1 by line 2. Enter result here and on Form 99T, page 1, line 2; or | | | | | | | |
| Form 120, page 1, line 9; or Form 120S, page 1, line 7, and Form 120S, Schedule K-1(NR); or | | | | | | | |
| Form 120X, page 1, line 9; or Form 165, Schedule K-1(NR) | | | | | | | |
| | | | | | | _ | |

General Instructions

Effective for taxable years beginning from and after December 31, 2000, ARS § 43-1139 requires a taxpayer that is a qualifying air carrier to use an alternate apportionment method to apportion its business income to Arizona.

The taxpayer must be engaged in air commerce. "Air commerce" means transporting persons or property for hire by aircraft in interstate, intrastate or international transportation. FORM 120 FILERS: If the taxpayer files a combined or consolidated return, the combined group or the Arizona affiliated group must use this method of apportionment if 50 percent or more of the taxpayer's gross income is derived from air commerce. The taxpayer will apportion its business income by means of a single apportionment ratio computed under this method for all group members.

The numerator of the ratio is the revenue aircraft miles flown within Arizona by the taxpayer's aircraft for flights beginning or ending in Arizona. The denominator of the ratio is the total revenue aircraft miles flown by the taxpayer's aircraft everywhere.

"Revenue aircraft miles flown" has the same meaning prescribed by the U.S. Department of Transportation uniform system of accounts and reports for large certified air carriers [14 Code of Federal Regulations, Part 241]. "Revenue aircraft miles flown" means the aircraft miles flown in revenue service. "Aircraft miles flown" means the miles (computed in airport-to-airport distances) for each flight stage actually completed, whether or not performed in accordance with the scheduled pattern. For this purpose, operation to a flag stop is a stage completed even though a landing is not actually made. In cases where the interairport distances are inapplicable, aircraft miles flown are determined by multiplying the normal cruising speed for the aircraft type by the airborne hours.

THIS PAGE INTENTIONALLY LEFT BLANK

CONTENTS OF BOOKLET X, VOLUMES 1 AND 2

| FORM | VOL. | PAGE |
|-----------------------------------|------|------|
| A1-APR | 2 | 565 |
| A1-C | 2 | 583 |
| A1-E | 2 | 591 |
| A1-QRT | 2 | 571 |
| A1-R | 2 | 587 |
| A1-WP | 2 | 581 |
| A-4 | 2 | 593 |
| A-4 Employer | • | 505 |
| Instructions | 2 | 595 |
| A-4P | 2 | 597 |
| A-4V Corporate Income | 2 | 599 |
| Tax Highlights | 1 | 209 |
| Exempt | | |
| Organization Information Sheet | 1 | 189 |
| Schedule ACA | 1 | 307 |
| Tax Tables | 1 | 171 |
| WEC | 2 | 601 |
| WECI | 2 | 603 |
| WECM | 2 | 605 |
| 51 | 1 | 185 |
| 99 | 1 | 191 |
| 99T | 1 | 199 |
| 120 | 1 | 211 |
| 120A | 1 | 231 |
| 120ES | 1 | 245 |
| 120EXT | 1 | 247 |
| 120\$ | 1 | 251 |
| 120S | | |
| Schedule K-1(NR) | 1 | 263 |
| 120W | 1 | 265 |
| 120X | 1 | 271 |
| 122 | 1 | 279 |
| 131 140 | 1 | 1 |
| Items of Interest | 1 | 3 |
| 140 | 1 | 5 |
| 140 | | |
| Schedule A | 1 | 31 |
| 140A | 1 | 33 |
| 140ES | 1 | 119 |
| 140ET | 1 | 123 |

| FORM | VOL. | PAGE |
|----------------------------------|------|------|
| 140EZ | 1 | 47 |
| 140NR | 1 | 95 |
| 140NR | _ | |
| Schedule A(NR) | 1 | 117 |
| 140PTC | 1 | 129 |
| 140PY | 1 | 57 |
| 140PY Schedule A(PY) 140PY | 1 | 85 |
| Schedule A(PYN) | 1 | 89 |
| 140X | 1 | 137 |
| 141AZ | 2 | 539 |
| 141AZ ES | 2 | 559 |
| 141AZ EXT | 2 | 561 |
| 141AZ | | |
| Schedule K-1 141AZ | 2 | 555 |
| Schedule K-1(NR) | 2 | 557 |
| 165 | 1 | 281 |
| 165 | | |
| Schedule K-1 | 1 | 293 |
| 165 Schedule K-1(NR) | 1 | 295 |
| 200 | 1 | 149 |
| 201 | 1 | 159 |
| 202 | 1 | 161 |
| 204 | 1 | 163 |
| 210 | 2 | 563 |
| 220 | 1 | 297 |
| 221 | 1 | 165 |
| 285 | 1 | 181 |
| 300 | 2 | 309 |
| 301 | 2 | 315 |
| 304 | 2 | 321 |
| | | |
| 305 | 2 | 331 |
| 306 | 2 | 339 |
| 307 | 2 | 351 |
| 308 | 2 | 353 |
| 308-1 | 2 | 363 |
| 309 | 2 | 373 |
| 310 | 2 | 385 |
| 312 | 2 | 389 |
| 315 | 2 | 393 |
| 318 | 2 | 397 |

| FORM | VOL. | PAGE |
|-------|------|------|
| 319 | 2 | 401 |
| 320 | 2 | 411 |
| 321 | 2 | 419 |
| 322 | 2 | 423 |
| 323 | 2 | 427 |
| 325 | 2 | 433 |
| 331 | 2 | 437 |
| 332 | 2 | 441 |
| 333 | 2 | 457 |
| 334 | 2 | 463 |
| 334-E | 2 | 471 |
| 334-O | 2 | 473 |
| 335 | 2 | 475 |
| 336 | 2 | 479 |
| 337 | 2 | 487 |
| 338 | 2 | 489 |
| 339 | 2 | 493 |
| 340 | 2 | 495 |
| 341 | 2 | 497 |
| 342 | 2 | 501 |
| 343 | 2 | 505 |
| 344 | 2 | 509 |
| 345 | 2 | 513 |
| 346 | 2 | 523 |
| 347 | 2 | 527 |
| 348 | 2 | 533 |