### Nonresident Personal Income Tax

### **This Booklet Contains:**

- Form 140NR Nonresident Personal Income Tax Return
- Schedule A(NR) Itemized Deduction
- Form 204 –
   Extension Request

### Where's my Refund?

Check your refund status at

www.AZTaxes.gov

### Who must use Arizona Form 140NR?

File a Form 140NR if you were not an Arizona resident but earned income from an Arizona source in 2014



consider it done

File Online! Easy. Fast. Free.

www.azdor.gov

# Great Reasons to e-File this Form!

- ♦ Faster Refunds: With Direct Deposit
- ♦ Filing Confirmation Provided
- ♦ Error/Math Checking Feature
- ♦ If You Qualify, It's Free
- Direct Debit of Tax Payment
- ♦ Makes Complex Returns Easy
- ♦ File Federal & State Forms Together
- ♦ Secure



Pay your taxes by credit card!

American Express ♦ Visa ♦ Discover Card ♦ MasterCard

### CAUTION

The federal adjusted gross income that you use on your Arizona return may not be the same as the federal adjusted gross income from your federal tax return. Also, the federal Schedule A deductions used on the Arizona return may be different from the federal Schedule A deductions taken on your federal return.

Each year the Arizona State Legislature considers if they will adopt changes made to the federal tax law during the prior year. These forms assume the

Legislature will adopt all federal law changes made after January 1, 2014. If you use the amounts from your 2014 federal tax return to complete your Arizona return and the Legislature does not adopt the 2014 federal changes, you may have to amend your return at a later date for any difference between Arizona and federal law. For more details, visit **www.azdor.gov** and click on the link for 2014 conformity.

### **Notice**

As a rule, the starting point for your Arizona return is your federal adjusted gross income. To take itemized deductions, you must start with the amount shown on the federal Schedule A. This is the case for 2014, except for changes Congress made to the federal tax code during 2014 and the following apply.

1. The changes affect how you figure your federal adjusted gross income.

### AND/OR

2. The changes affect how you figure your itemized deductions.

When federal changes are made, Arizona legislature must adopt those changes if the Arizona starting points are to be kept the same. The legislature will address this issue when it is in session during 2015. We must publish these forms before this issue will be addressed by the legislature. When we went to print, Arizona had not yet adopted any federal tax law changes made after January 1, 2014.

What does this mean to you? It means that if any of the federal law changes made in 2014 apply to your 2013 return, you can opt to file your 2014 return using one of the following methods.

- 1. You can wait and file your 2014 return after this issue has been addressed.
  - To do this, you may need to ask for a filing extension. You must pay 90% of the tax due by the due
    date of the return before any extension.
- 2. You can file your 2014 return assuming that the federal law changes will be adopted. The 2014 tax forms make this assumption.

#### If you opt for method 2, one of the following will apply.

- If Arizona adopts those changes, you do not have to do anything more.
- If Arizona does not adopt all those changes, you may need to amend your 2014 Arizona return. Your amended return will have to show the difference between the Arizona law and the federal law. If this happens, we will post more details on our Conformity to IRC webpage. To view this page go to <a href="http://www.azdor.gov">http://www.azdor.gov</a> and click on Legal Research on the left side, then click on Conformity to IRC. Generally, no penalties or interest will be assessed on these amended returns, if you follow the Department's instructions and pay any tax due when you file your original 2014 return and you file and pay the required amended return by the extended due date of your 2015 return.
- **3.** You can file your 2014 return assuming that we will not adopt the federal law changes. If you opt for this method, you will have to do the following.
  - You will have to research all of the federal changes made after January 1, 2014.
  - You will have to figure out if any of those changes apply to you.
  - You will have figure out how to make adjustments for those changes on your return.

### If you opt for method 3, one of the following will apply.

- If Arizona does not adopt those changes, you do not have to do anything more.
- If Arizona adopts those changes, you may need to amend your 2014 Arizona return. Your amended return will have to show the difference between what you reported and what you should have reported. If this happens, we will post more details on our Conformity to IRC webpage. To view this page go to <a href="http://www.azdor.gov">http://www.azdor.gov</a> and click on Legal Research on the left side, then click on Conformity to IRC.

### 2014 Individual Income Tax Forms take on a new look

With the exception of Arizona Form 140EZ, the department reformatted the Arizona individual income tax forms to make the forms easier to follow. For example, there is no longer a need to go to separate schedules for the additions and subtractions.

### New Continuation Sheet for Dependent and Qualifying Parent and Grandparent Information

To claim an exemption for children, other dependents and/or qualifying parents and grandparents, you are required to provide dependent and qualified parent and grandparent information on page 1 of the return. If more space is needed to list dependents or qualifying parents and grandparents taxpayers are required to (a) check a box; and (b) complete and include page 3 of the form, *Dependent Information – Continuation Sheet*, with the return when filed.

### With a Few Exceptions, Arizona Form 301 Must be Filed When Claiming Income Tax Credits

Beginning 2014, every individual taxpayer who claims a tax credit must also complete Arizona Form 301, *Nonrefundable Individual Tax Credits and Recapture*, and include it and the applicable credit form(s) with the tax return when filed.

You do not have to file Form 301 when the only credits being claimed are any of the following:

- Family Tax Credit (from worksheet provided in the income tax form instructions);
- Excise Tax Credit (Arizona Form 140ET or worksheet);
- The Property Tax Credit (Arizona Form 140PTC);
- The refundable portion of the Increased Research Activities Credit (Arizona Form 308-I);
- The Renewable Energy Industry Credit (Arizona Form 342); and/or
- The Credit for Qualified Facilities (Arizona Form 349).

### Do Not Staple

To reduce time to process returns, the department is asking taxpayers **not** to staple the tax return before mailing. Also, do **not** staple any required documents, schedules and payment(s) to the return. Include these additional items behind the return. Stapling (or using any other method to attach) may cause a delay in processing your return.

### 2014 Arizona Standard Deduction Indexed for Inflation

The Arizona standard deduction was indexed for inflation, for 2014. For a single taxpayer or a married taxpayer filing a separate return the amount is \$5,009. For a head of household or a married couple filing a joint return the amount is \$10,010.

### New Subtraction for Net Capital Gain from Investment in Qualified Small Business

Beginning 2014, you are allowed to subtract the amount of any net capital gain included in federal adjusted gross income for the taxable year derived from investment in a qualified small business as determined by the Arizona Commerce Authority.

# The portion of Net Long-Term Capital Gain from Assets acquired *after* December 31, 2011 that may be subtracted increased for 2014

The portion that may be subtracted has increased for taxable year 2014. The subtraction is equal to 20% of the net long-term capital gain from assets acquired *after* December 31, 2011 and included in federal adjusted gross income.

### New Subtraction for Arizona Bonus Depreciation Adjustment for assets placed in service in taxable years beginning from and after December 31, 2012

The Arizona bonus depreciation is 10% of the amount of bonus depreciation claimed on the federal income tax return. For an asset placed in service during taxable year 2013, a taxpayer that claimed bonus depreciation for the asset on the 2013 federal income tax return, may elect to claim Arizona bonus depreciation for that asset on the 2014 Arizona income tax return. This election is made by taking a subtraction, on the 2014 Arizona income tax return. For more information, see the department's procedure ITP 14-3, *Procedure for Individuals who Claim Federal and/or Arizona Bonus Depreciation*.

### Claiming the Enterprise Zone Credit (Arizona Form 304)

The laws providing for the enterprise zone credit were repealed effective from and after June 30, 2011. Form 304 is now only available for claiming credits carried forward from prior years.

# Credit for Contributions to <u>Private</u> School Tuition Organizations Indexed for Inflation (Arizona Form 323)

For 2014, the amount of the allowable credit for contributions to private school tuition organizations was adjusted for inflation purposes. The maximum credit for single taxpayers or heads of household is \$528. For married taxpayers that file a joint return, the maximum credit is \$1,056.

# Credit for Contributions Made to Certified School Tuition Organization Indexed for Inflation (Arizona Form 348)

For 2014, the amount of the allowable credit for contributions to certified school tuition organizations was adjusted for inflation purposes. The maximum credit for single taxpayers or heads of household is \$525. For married taxpayers that file a joint return, the maximum credit is \$1,050.

### Credit for Investment in Qualified Small Business Extended (Arizona Form 338)

Recent Arizona legislation extended the time to claim a credit for Investment in Qualified Small Business. The credit was extended through taxable years ending on or before December 31, 2024. The "Angel Investment" Small Business Capital Investment Incentive Program was established in 2005 to provide tax credits to investors that make investments in qualified small businesses certified by the Arizona Commerce Authority.

### New Credit for Renewable Energy Investment and Production for Self-Consumption by Manufacturers (Arizona Form 351)

Recent legislation enacted a new nonrefundable corporate and individual tax credit for investment in new renewable energy resources that produce energy for self-consumption using renewable resources if the power will be used primarily for manufacturing.

### **New Voluntary Gift on the tax return: Sustainable State Parks and Roads Fund**

Beginning 2014, you may give some or all of your refund to the Sustainable State Parks and Roads Fund. You may also give more than your entire refund. Gifts that you make to the Sustainable State Parks and Roads Fund will aid the state to operate, maintain and make capital improvements to buildings, roads, parking lots, highway entrances and any related structure used to operate state parks.

### 2014 Nonresident Personal Income Tax Return

### For information or help, call one of the numbers listed:

Phoenix (602) 255-3381 From area codes 520 and 928, toll-free (800) 352-4090

#### Tax forms, instructions, and other tax information

If you need tax forms, instructions, and other tax information, go to the department's website at www.azdor.gov.

### **Income Tax Procedures and Rulings**

These instructions may refer to the department's income tax procedures and rulings for more information. To view or print these, go to our website and click on *Legal Research* then click on *Procedures* or *Rulings* and select a tax type from the drop down menu.

#### **Publications and Brochures**

To view or print the department's publications and brochures, go to our website and click on *Publications*.



### Leave the Paper Behind - e-file!

- Quick Refunds
- Accurate
- Proof of Acceptance
- Free \*\*

No more paper, math errors, or mailing delays!

Get your refunds quicker with direct deposit option.

e-file today, pay by April 15, 2015, to avoid penalties and interest.

*e-file* through an Authorized IRS/DOR *e-file* provider or by using your personal computer and the Internet.

Visit our website at www.azdor.gov for a listing of approved *e-file* providers and on-line filing sources.

\*\* For free *e-file* requirements, check out our website at www.azdor.gov.

### Are You Subject to Tax in Arizona?

You are subject to Arizona income tax on all income derived from Arizona sources. If you are in this state for a temporary or transitory purpose or did not live in Arizona but received income from sources within Arizona during 2014, you are subject to Arizona tax.

Income from Arizona sources includes the following:

- wages
- rental income
- business income
- the sale of Arizona real estate
- interest and dividends having a taxable or business situs in this state
- any other income from an Arizona source

### Do You Have to File?

Arizona Filing Requirements These rules apply to all Arizona taxpayers.						
You must file if you are:	and your Arizona adjusted gross income is at least:	or your gross income is at least:				
Single	\$ 5,500	\$15,000				
Married filing joint	\$11,000	\$15,000				
Married filing separate	\$ 5,500	\$15,000				
Head of household	\$ 5,500	\$15,000				

If you are a nonresident, you must report income derived from Arizona sources.

To see if you have to file, figure your gross income the same as you would figure your gross income for federal income tax purposes. Then you should exclude income Arizona law does not tax.

You can find your Arizona adjusted gross income on line 52 of Arizona Form 140NR.

**NOTE:** Even if you do not have to file, you must still file a return to get a refund of any Arizona income tax withheld.

### Do You Have to File if You Are an American Indian?

You must file if you meet the Arizona filing requirements unless **all** the following apply to you.

- You are an enrolled member of an Indian tribe.
- You live on the reservation established for that tribe.
- You earned **all** of your income on that reservation.

The department has issued a ruling on the Arizona tax treatment of American Indians. This ruling is ITR 96-4.

# Do You Have to File if You Are The Spouse of an American Indian and You Are Not an Enrolled Indian?

You must file if you meet the Arizona filing requirements. The department has issued a ruling on the tax treatment of spouses of American Indians. This ruling is ITR 96-4.

### Do You Have to File if You Are in the Military?

You must file if you meet the Arizona filing requirements unless **all** the following apply to you.

- You are an active duty member of the United States armed forces.
- Your only income for the taxable year is pay received for active duty military service.
- There was no Arizona tax withheld from your active duty military pay.

If Arizona tax was withheld from your active duty military pay, you must file an Arizona income tax return to claim any refund you may be due from that withholding.

You must also file an Arizona income tax return if you have any other income besides pay received for active duty military service. If you are an Arizona resident and you have to file an Arizona return, you should file using Form 140. If you were an Arizona resident when you entered the service, you remain an Arizona resident, no matter where stationed, until you establish a new domicile. As an Arizona resident, you must report all of your income to Arizona, no matter where stationed. You must include your military pay, but using Form 140, you may subtract all pay received for active duty military service; to the extent it is included in your federal adjusted gross income.

If you are not an Arizona resident, but stationed in Arizona, the following applies to you.

- You are not subject to Arizona income tax on your military pay.
- You must report any other income you earn in Arizona. Use Form 140NR, *Nonresident Personal Income Tax Return*, to report this income.

To find out more, see our brochure, Pub 704, Taxpayers in the Military.

# If You Included Your Child's Unearned Income on Your Federal Return, Does Your Child Have to File an Arizona Return?

No. In this case, the child should not file an Arizona return. The parent must include that same income in his or her Arizona taxable income.

### **Residency Status**

If you are not sure if you are an Arizona resident for state income tax purposes, we may be able to help.

The department has issued a procedure on determining residency status. This procedure is ITP 92-1.

#### Residents

You are a resident of Arizona if your domicile is in Arizona. Domicile is the place where you have your permanent home. It is where you intend to return if you are living or working temporarily in another state or country. If you leave Arizona for a temporary period, you are still an Arizona resident while gone. A resident is subject to tax on all income no matter where the resident earns the income.

If you are a full year resident, you must file Form 140, Form 140A, or Form 140EZ.

### **Part-Year Residents**

If you are a part-year resident, you must file Form 140PY, Part-Year Resident Personal Income Tax Return.

You are a part-year resident if you did either of the following during 2014.

- You moved into Arizona with the intent of becoming a resident.
- You moved out of Arizona with the intent of giving up your Arizona residency.

#### **Nonresidents**

If you are a nonresident, you must file Form 140NR, Nonresident Personal Income Tax Return.

### What if a Taxpayer Died?

If a taxpayer died before filing a return for 2014, the taxpayer's spouse or personal representative may have to file and sign a return for that taxpayer. A personal representative can be an executor, administrator, or anyone

who is in charge of the deceased taxpayer's property. If the deceased taxpayer did not have to file a return but had tax withheld, a return must be filed to get a refund.

The person who files the return should use the form the taxpayer would have used. The person who files the return should print the word "deceased" after the decedent's name in the address section of the form. Also, enter the date of death after the decedent's name.

If your spouse died in 2014 and you did not remarry in 2014, or if your spouse died in 2015 before filing a return for 2014, you may file a joint return. If your spouse died in 2014, the joint return should show your spouse's 2014 income before death and your income for all of 2014. If your spouse died in 2015, before filing the 2014 return, the joint return should show all of your income and all of your spouse's income for 2014. Print "Filing as surviving spouse" in the area where you sign the return. If someone else is the personal representative, he or she must also sign the return.

### Are any Other Returns Required?

You may also have to file a fiduciary income tax return (Form 141AZ). For details about filing a fiduciary income tax return, call the department at (602) 255-3381.

### Claiming a Refund for a Deceased Taxpayer

If you are claiming a refund for a deceased taxpayer, you **must** complete Arizona Form 131, *Claim for Refund on Behalf of Deceased Taxpayer*. Include this form with the return.

### What Are the Filing Dates and Penalties?

### When Should You File?

Your 2014 calendar year tax return is due no later than midnight, April 15, 2015. File your return as soon as you can after January 1, but no later than April 15, 2015.

If you are a fiscal year filer, your return is due on the 15th day of the fourth month following the close of your fiscal year.

### What if You Cannot File on Time?

You may request an extension if you know you will not be able to file on time.

NOTE: An extension does not extend the time to pay your income tax. For details, see the instructions for Arizona Form 204

### To get a filing extension, you can either:

- 1. Apply for a state extension (Arizona Form 204). To apply for a state extension, file Arizona Form 204 by April 15. See Form 204 for details. You do not have to include a copy of the extension with your return when you file, but make sure that you check box 82F on page 1 of the return. If you must make a payment, use Arizona Form 204, or visit www.AZTaxes.gov to make an electronic payment.
- Use your federal extension (federal Form 4868). File your Arizona return by the same due date. You do not have to include a copy of your federal extension with your return, but make sure that you check box 82F on page 1 of the return.

### When Should You File if You Are a Nonresident Alien?

The due date for your Arizona return is not the same as the due date for your federal return. Your Arizona return is due by April 15 even though your federal return is due on June 15. If you want to file your Arizona return after April 15, you must ask for a filing extension. You must file this

request by April 15. Arizona will allow up to a 6-month extension. This will allow you to file your return by October 15, 2015. See Form 204 for extension filing details.

If you have a federal 6-month extension, you can file your Arizona return under that extension. If you file using your federal extension, Arizona will also allow you an extra 6 months. Because we will allow only 6 months, the due date for your Arizona return is not the same as the due date for your federal return. In this case, your Arizona return will be due by October 15 even though your federal return will not be due until December 15. If you file your 2014 Arizona calendar year return after October 15, 2015, your return will be late.

If you are a fiscal year filer, your return is due on the 15th day of the fourth month following the close of your fiscal year.

### What if You File or Pay Late?

If you file or pay late, we will charge you interest and penalties on the amount you owe. If the U.S. Post Office postmarks your 2014 calendar year return by April 15, 2015, your return will not be late.

You may also use certain private delivery services designated by the IRS to meet the "timely mailing as timely filed" rule.

### **Late Filing Penalty**

If you file late, we will charge you a late filing penalty. This penalty is  $4\frac{1}{2}$ % (.045) of the tax required to be shown on the return for each month or fraction of a month the return is late. This penalty cannot exceed 25% (.25) of the tax found to be remaining due.

### **Late Payment Penalty**

If you pay your tax late, we will charge you a late payment penalty. This penalty is  $\frac{1}{2}$  of  $\frac{1}{2}$  (.005) of the amount shown as tax for each month or fraction of a month for which the failure continues. We charge this penalty from the original due date of the return until the date you pay the tax. This penalty cannot exceed a total of  $\frac{10}{2}$  (.10) of the unpaid tax.

### **Extension Underpayment Penalty**

If you file your return under an extension, you must pay 90% of the tax shown on your return by the return's original due date. If you do not pay this amount, we will charge you a penalty. This penalty is ½ of 1% (.005) of the tax not paid for each 30-day period or fraction of a 30-day period. We charge this penalty from the original due date of the return until the date you pay the tax. This penalty cannot exceed 25% (.25) of the unpaid tax. If we charge you the extension underpayment penalty, we will not charge you the late payment penalty under Arizona Revised Statutes (A.R.S.) § 42-1125(D).

**NOTE:** If you are subject to two or more of the above penalties, the total cannot exceed 25%.

#### Interest

We charge interest on any tax not paid by the due date. We will charge you interest even if you have an extension. If you have an extension, we will charge you interest from the original due date until the date you pay the tax. The Arizona interest rate is the same as the federal rate.

### When Should You Amend a Return?

If you need to make changes to your return once you have filed, you should file Arizona Form 140X, *Individual* 

Amended Income Tax Return. You should file your amended return after your original return has processed. **Do not** file a new return for the year you are correcting. Generally, you have four years to amend a return to claim a refund.

If you amend your federal return for any year, you must also file an Arizona Form 140X for that year. You must file Form 140X within 90 days of the final determination of the IRS.

If the IRS makes a change to your federal taxable income for any year, you must report that change to Arizona. You may use one of the following two options to report this change.

#### Option 1

You may file a Form 140X for that year. If you choose this option, you must amend your Arizona return within 90 days of the final determination of the IRS. Include a complete copy of the federal notice with your Form 140X.

#### Option 2

You may file a copy of the final federal notice with the department within 90 days of the final determination of the IRS. If you choose this option, you must include a statement in which you must:

- 1. Request that the department recompute your tax; and
- 2. Indicate if you agree or disagree with the federal notice.

If you do not agree with the federal notice, you must also include any documents that show why you do not agree.

If you choose option 2, mail the federal notice and any other documents to

Arizona Department of Revenue Attention: Individual Income Audit PO Box 29084

Phoenix, AZ 85038-9084

### Do You Need to Make Estimated Payments in 2015?

You must make Arizona estimated income tax payments during 2015 if:						
	AND	AND				
	Your Arizona	Your Arizona				
Your filing status is:	gross income	gross income for				
	for 2014 was	2015 exceeds:				
	greater than:					
Married Filing Joint	\$150,000	\$150,000				
Single	\$75,000	\$75,000				
Head of Household	\$75,000	\$75,000				
Married Filing	\$75,000	\$75,000				
Separate						

If you met the income threshold for 2014, you must make estimated payments during 2015 unless you are sure you will not meet the threshold for 2015.

As a nonresident, your Arizona gross income is that part of your federal adjusted gross income derived from Arizona sources. Your Arizona gross income is on line 26 of the 2014 Arizona Form 140NR. See the worksheet for Arizona Form 140ES to figure how much your payments should be. For more information, see the department's brochure (Pub 012), *Arizona Individual Estimated Income Tax Payments*.

### What if You Make Your Estimated Payments Late?

We will charge you a penalty if you fail to make any required payments. We will charge you a penalty if you make any of your required payments late. For details, see Arizona Form 221.

### Can You Make Estimated Payments Even if You Do Not Have to?

If you do not have to make Arizona estimated income tax payments, you may still choose to make them. For details, see Arizona Form 140ES.

### **Line-by-Line Instructions**

### **Tips for Preparing Your Return:**

- Make sure that you write your SSN on your return.
- Complete your return using black ink.
- You must round dollar amounts to the nearest whole dollar. If 50 cents or more, round up to the next dollar. If less than 50 cents, round down. Do not enter cents.
- When asked to provide your own schedule, include a separate sheet with your name and SSN at the top. Include these schedules behind your return and behind your Schedules A, if itemizing.
- You must complete your federal return before you can start your Arizona return.
- Make sure you include your daytime telephone number.
- If filing a fiscal year return, fill in the period covered in the space provided at the top of the form.

### **Entering Your Name, Address, and SSN**

### Lines 1, 2, and 3 -

**NOTE:** Make sure that you write your SSN on the appropriate line.

Print or type your name, address, and SSN in the space provided.

If you are filing a joint return, enter your SSNs in the same order as your names. If your name appears first on the return, make sure your SSN is the first number listed.

If you are married filing separately, enter your name and SSN on the first line 1. Then enter your spouse's name and SSN on the second line 1.

If you are a nonresident of the United States or a resident alien who does not have an SSN, use the individual taxpayer identification number (ITIN) the IRS issued to you.

**NOTE:** Make sure your SSN is correct. If you are filing a joint return, also make sure you enter your SSNs in the same order every year.

Make sure that you enter your SSN on your return. Make sure that all SSNs are clear and correct. You may be subject to a penalty if you fail to include your SSN. It will take longer to process your return if SSNs are missing, incorrect, or unclear.

Use your current home address. The department will send your refund or correspond with you at that address.

For a deceased taxpayer, see page 2 of these instructions.

### Foreign Addresses

If you have a foreign address, enter the information in the following order: city, province or state, and country. Follow the country's practice for entering the postal code. Do not abbreviate the country name.

### **Last Names Used in Last 4 Prior Years**

If the last name that you or your spouse are using on this return is not the same as the last name you or your spouse used on returns filed for the last 4 years, enter any other last

name(s) that you or your spouse used when filing your return during the last 4 years.

### **ID Numbers for Paid Preparers**

If you pay someone else to prepare your return, that person must also include an ID number where requested.

A paid preparer may use any of the following.

- his or her PTIN
- his or her SSN
- the EIN for the business

A paid preparer who fails to include the proper ID numbers may be subject to a penalty.

### **Determining Your Filing Status**

The filing status that you use on your Arizona return may be different from that used on your federal return.

Use this section to determine your filing status. Check the correct box (4 through 7) on the front of Form 140NR.

### Box 4 - Married Filing Joint Return

If you are married and filing a joint return, check box 4.

You may file a joint return if you were married as of December 31, 2014. It does not matter whether or not you were living with your spouse. You may file a joint return, even if you and your spouse filed separate federal returns.

You may file a joint return with your deceased spouse if your spouse died during 2014 and you did not remarry in 2014. See page 2 of these instructions for details.

If you are married to an Arizona full year resident, you may file a joint return with your Arizona resident spouse. If filing a joint return with your Arizona resident spouse, you must use Form 140NR.

**NOTE:** The department has issued a ruling on filing a joint return with your full-year resident spouse. This ruling is ITR 14-1.

### Box 5 - Head of Household

If you are filing as a head of household, check box 5.

You may file as head of household on your Arizona return, only if one of the following applies.

- You qualify to file as head of household on your federal return
- You qualify to file as a qualifying widow or widower on your federal return.

#### **Box 6 - Married Filing Separate Return**

If you are filing a separate return, check box 6 and enter your spouse's name and SSN on the second line 1.

If you were married as of December 31, 2014, you may choose to file a separate return. You may file a separate return, even if you and your spouse filed a joint federal return.

Arizona is a community property state. If you file a separate return, you must figure how much income to report using community property laws. If one spouse is a resident and the other spouse is not, special rules apply when filing a separate return. The department has issued a ruling on how to report income in this case. This ruling is ITR 93-20.

**NOTE:** In some cases, you may treat community income as separate income. The department has issued a ruling on when you may treat community income as separate income. This ruling is ITR 93-22.

### Box 7 - Single

If you are filing as single, check box 7.

Use this filing status if you were single on December 31, 2014. You are single if any of the following apply to you.

- You have never been married.
- You are legally separated under a decree of divorce or of separate maintenance.
- You were widowed before January 1, 2014, and you did not remarry in 2014, and you do not qualify to file as a qualifying widow or widower with dependent children on your federal return.

**NOTE:** If you got divorced during the year, see our income tax ruling, ITR 14-2; and Publication 200 for help completing your return.

### **Exemptions**

Write the number of exemptions you are claiming in boxes 8, 9, and 10. **Do not put a check mark**. You may lose the exemption if you put a checkmark in these boxes. You may lose the dependent exemption if you do not complete the Dependent section on page 1.

### Box 8 - Age 65 or Over

Enter "1" in box 8 if you or your spouse were 65 or older in 2014. Enter "2" in box 8 if both you and your spouse were 65 or older in 2014.

#### Box 9 - Blind

Enter "1" in box 9 if you or your spouse is totally or partially blind. Enter "2" in box 9 if both you and your spouse are totally or partially blind.

If you or your spouse were partially blind as of December 31, 2014, you must get a statement certified by your eye doctor or registered optometrist that:

- 1. You cannot see better than 20/200 in your better eye with glasses or contact lenses or
- 2. Your field of vision is 20 degrees or less.

If your eye condition is not likely to improve beyond the conditions listed above, you can get a statement certified by your eye doctor or registered optometrist to that effect instead. You must keep the statement for your records.

#### **Box 10 - Dependents**

You must complete the Dependent section on page 1 of your return before you can total your dependent exemptions. You may claim only the following as a dependent.

 A person that qualifies as your dependent on your federal return.

**NOTE:** If you do not claim a dependent exemption for a student on your federal return in order to allow the student to claim a federal education credit on the student's federal return, you may still claim the exemption on your Arizona return. For more information, see Arizona Individual Income Tax Ruling ITR 05-02 at www.azdor.gov.

- A person who is age 65 or over (related to you or not) that does not qualify as your dependent on your federal return, but one of the following applies.
  - In 2014, you paid more than one-fourth of the cost of keeping this person in an Arizona nursing care institution, an Arizona residential care institution, or an Arizona assisted living facility. Your cost must be more than \$800.

- In 2014, you paid more than \$800 for either Arizona home health care or other medical costs for the person.
- A stillborn child if the following apply.
  - 1. The stillbirth occurred in Arizona during 2014.
  - 2. You received a certificate of birth resulting in stillbirth from the Arizona Department of Health Services.
  - 3. The child would have otherwise been a member of your household.

### **Completing the Dependent Section**

If you need additional lines to list all of your dependents, complete page 3, Dependent Information – Continuation Sheet, and include this page with your return. Be sure to check the box indicating you are completing page 3.

Do **not** include page 3 with your return if you do not use it.

### Dependent information: children and other dependents

Enter the following.

- a) The dependent's name. If you are claiming an exemption for a stillborn child and the child was not named, enter "stillborn child" in place of a name.
- b) The dependent's SSN. If you are claiming an exemption for a stillborn child enter the certificate number from the certificate of birth resulting in stillbirth.
- c) The dependent's relationship to you.
- d) The number of months the dependent lived in your home during 2014. If you are claiming an exemption for a stillborn child, enter the date of birth resulting in the stillbirth.
- e) Check this box if this person did not qualify as a dependent on your federal return.
- f) Check the box if you did not claim this person (student) as a dependent on your federal return in order to allow that student to claim a federal education credit on the student's federal return.

You may lose the exemption if you do not furnish this information.

Enter the total number of dependents listed on line 10 (Box).

### **Reporting Your Residency Status**

Check the appropriate box (11 through 13). Check only one box.

### **Box 11 - Nonresident**

Check box 11, if you were not an Arizona resident during 2014, and were not on active military duty in Arizona.

#### **Box 12 - Nonresident Active Military**

Check box 12, if you were a nonresident on active duty military assignment in Arizona during 2014.

### **Box 13 - Composite Return**

Check box 13, if this is a composite return to be filed by one of the following.

- 1. A partnership filing on behalf of its nonresident partners.
- 2. An S corporation filing on behalf of its nonresident shareholders.

For information on filing an Arizona nonresident composite income tax return, see Income Tax Ruling ITR 13-2.

### **Determining Arizona Income**

Use lines 15 through 27 to determine what portion of your total income is taxable by Arizona.

**NOTE:** If you are unable to determine the proper line to use, please call one of the numbers listed on page 1.

#### **FEDERAL Column**

Enter the actual amounts shown on your 2014 federal income tax return in the FEDERAL column. Complete lines 15 through 25. Line 25 should equal the federal adjusted gross income shown on your 2014 federal Form 1040, Form 1040A, Form 1040EZ, or Form 1040NR.

#### ARIZONA Column

Enter that portion of your federal income received from Arizona sources in the ARIZONA column. Such income includes wages earned in Arizona, Arizona rental and business income, and gains on the sale of Arizona property.

**NOTE:** If you are filing a joint return with your full year resident spouse, you must enter your Arizona source income in the ARIZONA column and your spouse must enter all income from all sources in the ARIZONA column. For details, see Arizona Department of Revenue Income Tax Ruling, ITR 14-1 at www.azdor.gov.

The Tax Reform Act of 1986 limits the amount of losses that you may deduct from passive activities. A passive activity is one that involves the conduct of any trade or business in which the taxpayer does not materially participate.

As a nonresident, your Arizona gross income may include some of these losses. You may consider only those passive losses that arose from Arizona sources. Your 2014 Arizona gross income can include only Arizona source losses you used on your 2014 federal return.

### Line 14 Box - Spouse of Active Duty Military Member

Check line 14 Box if married and you are the spouse of an active duty military member and you qualify for relief under the Military Spouses Residency Relief Act. For information about who qualifies for relief, see the department's brochure, Pub 705, Spouses of Active Duty Military Members.

### Lines 15 through 24 -

The following line-by-line instructions apply to the ARIZONA column.

### Line 15 - Wages, Salaries, Tips, etc.

Enter all amounts received for services performed in Arizona.

**NOTE:** Active Duty Military Members - Do not include active duty military pay unless the active duty military member is an Arizona resident filing a joint return with his or her Arizona nonresident spouse on Form 140NR. If you are an Arizona resident active duty military member including military pay on line 15 in the "ARIZONA" column, also include that amount in the amount entered as an "Other Subtraction From Income" on Form 140NR, page 2, line 46.

**NOTE: Spouses of Active Duty Military Members** If you are the spouse of an active duty military and you qualify for relief under the Military Spouses Residency Relief Act, do not enter any wages, salaries or tips you earned during the taxable year for services performed in Arizona.

#### Line 16 - Interest

If you have an Arizona business, enter only interest (including U.S. Government interest) you earned on accounts pledged as collateral. Also, enter your distributive share of interest from a partnership doing business in Arizona or an S corporation doing business in Arizona. Do not include any other interest income, even if it was earned in Arizona banks.

### Line 17 - Dividends

If you have an Arizona business, enter only those dividends earned on stocks pledged as collateral, including dividends from small business corporations. Also, enter your distributive share of dividend income from a partnership doing business in Arizona or an S corporation doing business in Arizona. Do **not** include any other dividend income.

#### Line 18 - Arizona Income Tax Refunds

Enter the amount of Arizona income tax refunds received in 2014 that you included in your federal adjusted gross income.

### Line 19 - Business Income or (Loss)

Enter income or (loss) from Arizona businesses.

### Line 20 - Gains or (Losses)

Enter gains or (losses) on sales of Arizona property.

### Line 21 - Rents, etc.

Enter the following income on line 21.

- Rent or royalty income earned on Arizona properties.
- Income from Form 141AZ, Schedule K-1(NR), line 2, from estates or trusts.
- Income or (loss) from Schedule(s) K-1(NR) from Arizona partnerships (Arizona Form 165), or small business corporations (Arizona Form 120S).

### Line 22 - Other Income Reported on Your Federal Return

Enter other income from sources within Arizona. Do not include pension income or social security taxed by the federal government.

### Line 23 - Total Income

Add lines 15 through 22 and enter the total.

### Line 24 - Other Federal Adjustments

Include on line 24 any other federal adjustments included in your federal adjusted gross income that are attributable to the Arizona source income reported on your 2014 Arizona nonresident return.

### Line 25 – Federal Adjusted Gross Income

Subtract line 24 from line 23 in the FEDERAL column.

#### Line 26 - Arizona Income

Subtract line 24 from line 23.

### Line 27 - Arizona Percentage

Divide line 26 by line 25 and enter the result. **Do not enter more than 100 percent. Do not enter less than 0.** This is the Arizona percentage of your total income.

Examples:					
Arizona Gross	Federal Adjusted	Arizona percentage			
Income from line 26	Gross Income from line 25				
\$ 7,500	\$ 30,000	\$7,500/30,000 = 25%			
\$10,000	\$ 9,000	\$10,000/\$9,000=111.1%			
		Taxpayer would enter <b>100%</b> on line 27			

- If Arizona gross income is positive (greater than zero), and federal adjusted gross income is equal to or less than zero (negative), enter 100% on line 27.
- If Arizona gross income is equal to or less than zero (negative), and federal adjusted gross income is positive, enter 0% on line 27.
- If Arizona gross income and federal gross income are both negative, divide the Arizona amount by the federal amount and enter the percentage on line 27. The percentage cannot be more than 100%.

### **Additions to Income**

### Line 28 - Total Depreciation Included in Arizona Gross Income

Enter the amount of depreciation deducted on the federal return that is included in Arizona gross income. If you make an entry here, you should also take a subtraction on line 37 for allowable depreciation attributable to assets used in your Arizona business. See the instructions for line 37.

NOTE: You may take a subtraction, on line 38, for Arizona bonus depreciation on assets placed in service during 2013. For more information, see the department's income tax procedure, ITP 14-3.

### Line 29 - Other Additions to Income

Use line 29 if any of the special circumstances below apply. Include your own schedule with your return, explaining any amounts entered on line 29.

#### A. Fiduciary Adjustment

A fiduciary uses Form 141AZ, Schedule K-1(NR), to report to you your share of the fiduciary adjustment from the trust or estate. Line 5 of Form 141AZ, Schedule K-1(NR), shows your share of the fiduciary adjustment from the estate or trust.

Depending on your situation, you may either add (line 29) or subtract (line 46) this amount.

If the amount reported on line 5 of your Arizona Form 141AZ, Schedule K-1(NR), is a positive number, enter that amount as an addition on line 29.

If the amount reported on line 5 of your Arizona Form 141AZ, Schedule K-1(NR), is a negative number, enter that amount as a subtraction from income on line 46.

### **B. Items Previously Deducted for Arizona Purposes**

Arizona statutes prohibit a taxpayer from deducting items more than once. If your Arizona taxable income includes items previously deducted for Arizona purposes, you must add such amounts to your Arizona gross income.

### C. Claim of Right Adjustment for Amounts Repaid in 2014

You must make an entry here if **all** of the following apply.

1. During 2014, you were required to repay amounts held under a claim of right.

- 2. The amount required to be repaid was subject to Arizona income tax in the year included in income.
- 3. The amount required to be repaid during 2014 was more than \$3,000.
- 4. You took a deduction for the amount repaid on your 2014 federal income tax return.
- 5. The deduction taken on your federal income tax return is reflected in your Arizona taxable income.

If the above apply, enter the amount deducted on your federal income tax return which is reflected in your Arizona taxable income.

For more information on the Arizona claim of right provisions, see the department's income tax procedure, ITP 95-1.

### D. Claim of Right Adjustment for Amounts Repaid in Prior Taxable Years

You must make an entry here if **all** of the following apply.

- 1. During a year prior to 2014, you were required to repay income held under a claim of right.
- 2. You computed your tax for that prior year under Arizona's claim of right provisions.
- 3. A net operating loss or capital loss was established due to the repayment made in the prior year.
- 4. You are entitled to take that net operating loss or capital loss carryover into account when computing your 2014 Arizona taxable income.
- 5. The amount of the loss carryover included in your Arizona gross income is more than the amount allowed to be taken into account for Arizona purposes.

Enter the amount by which the loss carryover included in your Arizona gross income is more than the amount allowed for the taxable year under Arizona law.

### E. Addition to S Corporation Income Due to Credits Claimed

Shareholders of an S corporation who claim a credit passed through from an S corporation must make an addition to income for the amount of expenses disallowed by reason of claiming the credit.

An S corporation that passes the following credits through to its shareholders must notify each shareholder of his or her pro rata share of the adjustment. You must enter an amount on this line when claiming any of the following credits.

- Environmental technology facility credit (Form 305)
- Agricultural water conservation system credit (Form 312)
- Pollution control credit (Form 315)
- Credit for solar hot water heater plumbing stub outs and electric vehicle recharge outlets (Form 319)
- Credit for employment of TANF recipients (Form 320)
- Agricultural pollution control equipment credit (Form 325)
- Motion picture credits (Form 334)

### F. Solar Hot Water Heater Plumbing Stub Outs and Electric Vehicle Recharge Outlet Expenses

If you claim a credit for installing solar hot water heater plumbing stub outs or electric vehicle recharge outlets in a dwelling you constructed (Form 319), you cannot deduct any expenses for which you claim the credit. If you claim this credit, enter the amount of such expenses that you deducted on your federal return.

#### G. Wage Expense for Employers of TANF Recipients

If you claim a credit for employing TANF recipients (Form 320), you cannot deduct any wage expense for which you

claim the credit. If you claim this credit, enter the amount of such expenses that you deducted on your federal return.

### **H. Motion Picture Expenses**

If you claim a motion picture credit (Form 334), you cannot deduct any expenses related to the production or related to a transferred credit. Enter the amount of any such expenses that were deducted in computing Arizona gross income for which you claimed a credit.

# I. Adjusted Basis in Property for Which You Have Claimed a Credit for Investment in Qualified Small Businesses

If you claim a credit for an investment in a qualified small business (Arizona Form 338), you must adjust your basis in the investment by the amount of the credit claimed. You must report this difference in basis on the Arizona return that you file for the taxable year in which you sell or otherwise dispose of the investment. If you sold or otherwise disposed of the investment during the 2014 taxable year, enter the amount by which the adjusted basis computed under the IRC with respect to that property exceeds the adjusted basis of the property computed under A.R.S. § 43-1074.02.

### J. Original Issue Discount (OID) on Reacquisition of Debt Instrument

For federal purposes, when a taxpayer made the special election to defer discharge of indebtedness (DOI) income under IRC § 108(i) (for 2009 or 2010), the taxpayer was not allowed to take a deduction with respect to the portion of any OID that accrued with respect to that DOI income, during the income deferral period. In this case, the taxpayer had to deduct the aggregate amount of the OID deductions disallowed ratably over a 5-year period, beginning with the period in which the income was includible in federal adjusted gross income.

Arizona did not adopt the federal provisions requiring a taxpayer to defer the OID deduction in cases where the taxpayer federally deferred the DOI income. For Arizona purposes, you had to report the Arizona source DOI income from a debt reacquisition in the year in which you reacquired the debt, and you were allowed to subtract any OID related to that DOI income in the year the OID accrued. (See the instructions for line 46, "Other Subtractions From Income.") If your Arizona gross income includes a deduction for any accrued OID that you have already subtracted for Arizona purposes, you must make an addition to Arizona income for the amount of deferred OID deducted on your federal return that you included in your Arizona gross income.

Generally, this addition will not apply until taxable year 2014 through 2018. On line 29, enter the amount of any previously deferred OID that you deducted in computing your 2014 Arizona gross income, to the extent that the amount was previously subtracted from Arizona gross income.

### K. Qualified Health Insurance Plans

If you claimed a credit on AZ Form 347, you may not deduct any expenses for which you claim the credit. If you take this credit, enter the amount of such expenses that you deducted on your federal return.

### L. Sole Proprietorship Loss of an Arizona Nonprofit Medical Marijuana Dispensary Included in Federal Adjusted Gross Income

If you are registered as an Arizona sole proprietorship with the Arizona Department of Health Services to operate in this state as a nonprofit medical marijuana dispensary, you are required to add the amount of the loss from the dispensary that is included in the computation of your federal adjusted gross income. Include the amount of the loss on line 29.

NOTE: If the Arizona nonprofit medical marijuana dispensary is registered with the Arizona Department of Health Services as anything other than a sole proprietorship, this addition does not apply.

### M. Arizona Long-Term Health Care Savings Account (AZLTHSA) Withdrawals

You must add amounts withdrawn from your AZLTHSA if you withdrew money for purposes other than paying qualified long-term health care expenses. For more information, see A.R.S. § 43-1032.

### N. Other Adjustments

Other special adjustments may be necessary. You may need to make an addition for depreciation or amortization. You may also need to make an addition if you claimed certain tax credits. Call one of the numbers listed on page 1 if any of the following apply.

- You sold or disposed of property that was held for the production of income and your basis was computed under the Arizona Income Tax Act of 1954, as amended (1978 prior) except depreciable property.
- You claimed the environmental technology facility credit.
- You claimed the pollution control credit.
- You claimed the recycling equipment credit.
- You claimed the agricultural pollution control equipment credit
- You elected to amortize cost of a childcare facility under Arizona law in effect before 1990. You are still deducting amortization or depreciation for that facility on your federal income tax return.

### Line 30 - Subtotal

Add lines 26, 28, and 29.

### **Subtractions From Income**

You may only subtract those items for which statutory authority exists. Without such authority, you cannot take a subtraction. *You may not subtract any amount which is allocable to income excluded from your Arizona income.* If you have any questions concerning subtractions from income, call one of the numbers listed on page 1 of these instructions.

**NOTE:** If you reported a net capital gain or (loss) on your federal tax return, you must enter the amount of the net gain or (loss) from Arizona sources, line 31. See the instructions for line 31.

If you are taking a subtraction for any net long-term capital gain from assets acquired after December 31, 2011, you must also complete lines 33 and 34. If you do not complete these lines, you cannot take the subtraction.

You may subtract a percentage of any net long-term capital gain included in your federal adjusted gross income that is derived from an investment in an asset acquired after December 31, 2011. For 2014, the percentage is 20% (.20).

As a nonresident, you may take the allowable subtraction for only those qualified net long-term capital gains that are from Arizona sources. Use the worksheet at the end of these instructions, *Worksheet for Net Long-Term Capital Gain* 

URN.			Arizona Form 140NR	Nonresident Personal Income Tax Ret			Return	I		LENDAR YEAR 014	₹		
RET	82F		Check box 82F f filing under extension	OR FISCAL YEAR BEG	INNI	NG IMIMIDID	12.0.1.	4   /	AND ENDING	ıM.MıD	D12	2.0.Y.Y	66F
	,		First Name and Middle Initial	0.11.100/12.12/11.1220		Last Name						Security Nu	
	1								Enter		1	1	
<u> S</u>	一。 1	Spou	se's First Name and Middle Initi	al (if box 4 or 6 checked)		Last Name			your SSN(s	Spous	se's S	ocial Securi	ty No.
ANY ITEMS	2	Curre	nt Home Address - number and	I street, rural route			Apt. No.		Daytir <b>94</b>	ne Phone (	with a	area code)	
Ä,	3	City, 7	own or Post Office	State		ZIP Code		L	ast Names Used	d in Last Fou	ır Prior	Year(s) (if di	fferent)
DO NOT STAPLE	FILING STATUS	4 5 6 7	Married filing joint return Head of household: Enter Married filing separate ret Single  Enter the number claims	turn: Enter spouse's name a	ınd Sı	ocial Security Numb	per above.		EVENUE USE (	ONLY. DO N	OT MA	ARK IN THIS A	AREA.
	S I	_				completing line		ا اور	IP PM		00B	RCVD	
	ΔPΤ	8	Age 65 or over (you and/or angus)	. ,		hrough 10, also			<u>''-'</u>		OUR		
	EXEMPTIONS	9	Blind (you and/or spouse)			nes 47 through	•	Ш					
	Ш	10	Dependents: Do not inclu	iae seit or spouse.	11	nes 47 unougn	J1.						
		11-	13 Residency Status (chec	k one): 11  Nonreside	nt <b>1</b>	2 ☐ Nonresiden	t Active Milita	ary	13 Compos	site Return			
	Dependents		(Box 10): Dependent Informa (a) FIRST AND LAS (Do not list yourself	ST NAME :		endents. <b>For mo</b> (b) AL SECURITY NO.	(c)		(d) NO. OF MONTHS LIVED IN YOUR HOME IN 2014	(e) if this perdid not qualif dependent of federal re	erson fy as a n your	(f) if you did n this person o federal return educational o	due to
	)eb	10a								片		片	
	_									片		片	
ž										片		片	
nts after Form 140NR	-	10a 14	Check box 14 if married and you who qualifies for relief under the					Am	2014 FEDEI	ll ll		014 ARIZON urce Amount (	
5		15	Wages, salaries, tips, etc					15		00			00
<u></u>			Interest					16		00			00
Ħ		17	Dividends					17		00			00
S	e		Arizona income tax refunds					18		00			00
	COU	19						19		00			00
me	a n		Gains or (losses) from federal					20		00			00
other docume	rizona Income		Rents, royalties, partnerships, esta					21		00			00
용	Ari		Other income reported on your					22		00			00
ē			Total income: Add lines 15 throu					23		00			00
of l			Other federal adjustments: Inc	•						00			00
5			Federal adjusted gross income							00			
es			Arizona income: Subtract line 24							26			00
ᇹ		27	Arizona percentage: Divide lir	ne 26 by line 25, and enter the	e resu	ult (not over 100%).				27			%
pe	ons	28	Total depreciation included in A	Arizona gross income						28			00
SC	Addition	29	Other additions to income: See	e instructions on page 7 and i	nclud	e your own schedu	le			29			00
AZ	¥	30	Subtotal: Add lines 26, 28, and 2	29 and enter the total						30			00
p		31	Total Arizona sourced net capit	tal gain or (loss)				31		00			
<u></u>	7	32	Total net short-term capital gain	ns included on line 20, AR	RIZOI	NA column		32		00			
ra	page		Total net long-term capital gain	` '		=		33		00			
ğ	on p	34	Net long-term capital gain from	assets acquired after De	ceml	ber 31, 2011. En	ter the						
=			amount from your worksheet, line 1							00			
ē	- cont.		Multiply line 34 by 20% (.20) ar										00
in b	ns-		Net capital gain derived from ir										00
9	Subtractions		Recalculated Arizona deprecia										00
Ē	otra		2013 Arizona depreciation adju										00
ce any required federal and AZ schedules or	Suk		Adjustment for I.R.C. §179 exp										00
Jac		40	Reserved							Ī			00
~		41	Subtract lines 35 through 40 fro	om line 30. Enter the tota	1					41			00

	Your I	Name (as shown on page 1)	Your Social Security Nu	mber	
1	42	Enter the amount from page 1, line 41		42	00
Subtractions – cont. from page 1	43	Interest on U.S. obligations such as U.S. savings bonds and treasury bills			00
ction m p	44	Arizona state lottery winnings included as income on your federal return (up to \$5,000 only)			00
btra t. fro	45	Agricultural crops contributed to Arizona charitable organizations		- 1	00
Su	46	Other subtractions: See instructions on page 10 and include your own schedule		- 1	00
	47	Age 65 or over: Multiply the number in box 8 by \$2,100		00	100
us	48	Blind: Multiply the number in box 9 by \$1,500		00	
Exemptions	49	Dependents: Multiply the number in box 10 by \$2,300		00	
em		Add lines 47, 48, and 49 and enter the total		00	
Ä	50				00
	51	Multiply line 50 by the Arizona percentage on line 27			00
	52	Arizona adjusted gross income: Subtract lines 43 through 46 and 51 from line 42  Deductions: Check box and enter amount. See instructions on page 1253I ITEMIZED		52	00
	53				00
ax	54	Personal exemptions: See instructions on page 12		- 1	00
Balance of Tax	55	Arizona taxable income: Subtract lines 53 and 54 from line 52			00
ce	56	Compute the tax using amount from line 55 and Tax Table X or Y			00
alar	57	Tax from recapture of credits from Arizona Form 301, Part 2, line 38		- 1	
В	58	Subtotal of tax: Add lines 56 and 57 and enter the total			00
	59	Credits from Arizona Form 301, Part 2, line 72			00
p s	60	Balance of tax: Subtract line 59 from line 58. If line 59 is more than line 58, enter zero			00
s an redit	61	Arizona income tax withheld during 2014			00
nent le C	62	Arizona estimated tax payments for 2014			00
Payr	63	2014 Arizona extension payment (Form 204)			00
Total Payments and Refundable Credits	64	Other refundable credits: Check the box(es) and enter the total amount641 308-1			00
	65	Total payments and refundable credits: Add lines 61 through 64 and enter the total			00
Due or paymen	66	<b>TAX DUE:</b> If line 60 is larger than line 65, subtract line 65 from line 60, and enter amount of tax due. Skip line			00
Tax Due or Overpayment	67	<b>OVERPAYMENT:</b> If line 65 is larger than line 60, subtract line 60 from line 65, and enter amount of overpay		67	00
Tax	68	Amount of line 67 to be applied to 2015 estimated tax		68	00
	69	Balance of overpayment: Subtract line 68 from line 67.		69	00
ifts	70 -	- 80 Voluntary Gifts to: Solutions Teams Assigned to Chools			
ry G		Child Abuse Prevention72 00 Domestic Violence Shelter73 00 Political Gift			
ınta		National Guard Relief Fund. 75 00 Neighbors Helping Neighbors76 00 Special Olympics  Veterans' Donations Fund 78 00 I Didn't Pay Enough Fund	77 <u>00</u>		
Voluntary Gifts					
	81	Political Party (if amount is entered on line 74 - check only one): 811 Americans Elect 812 Democratic 81		-	
enalty	82	Estimated payment penalty and Arizona Long-Term Health Care Saving Account (AZLTHSA) per	naity	82	00
Pen	83	831 Annualized/Other 832 Farmer or Fisherman 833 Form 221 included 834 AZLTHSA Penalty			
		Add lines 70 through 80 and 82; enter the total		84	00
ed	85	REFUND: Subtract line 84 from line 69. If less than zero, enter amount owed on line 86		85	00
d or		Direct Deposit of Refund: Check box 85A if your deposit will be ultimately placed in a foreign account; see ROUTING NUMBER ACCOUNT NUMBER	or c □ Checking or		
Refund or Amount Owed		98	S Savings		
Am	86	AMOUNT OWED: Add lines 66 and 84. Make check payable to Arizona Department of Revenue; write you			
		and include with your return		86	00
	-	have read this return and any documents with it. Under penalties of perjury, I declare that to	the best of my know	uloda	a and ballof thay are
		rue, correct and complete. Declaration of preparer (other than taxpayer) is based on all informati			
		tao, contact and complete. Declaration of property (other than targetyor) to become on an informati	on or which propare	1100	any momoago.
2	<b>→</b>				
뽀	7	OUR SIGNATURE DATE OF	CCUPATION		_
SIGN HERE	_				
<u>ල</u>	→ ٍ	DATE OF THE PROPERTY OF THE PR	OU IOE/O OOO I DATION		
S		SPOUSE'S SIGNATURE DATE SE	POUSE'S OCCUPATION		
PLEASE	_				
¥	Ē	PAID PREPARER'S SIGNATURE DATE FIRM'S NAME (PREPARER'S IF	SELF-EMPLOYED)		
7	_				
-	F	PAID PREPARER'S STREET ADDRESS	PAID PREPARER'S	IIN	
	-	PAID PREPARER'S CITY STATE ZIP CODE	PAID PREPARER'S I	DUONE	

If you are sending a payment with this return, mail to Arizona Department of Revenue, PO Box 52016, Phoenix, AZ, 85072-2016. Include the payment with Form 140NR.

If you are expecting a refund or owe no tax, or owe tax but are not sending a payment, mail to Arizona Department of Revenue, PO Box 52138, Phoenix, AZ, 85072-2138.

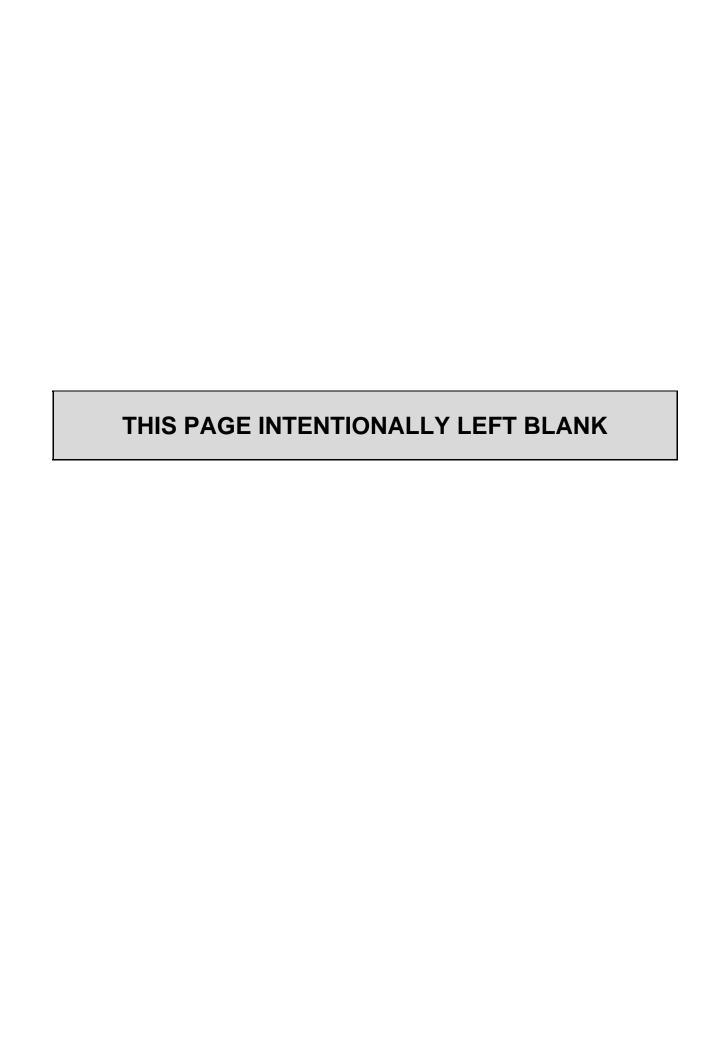
Your Name (as shown on page 1)	Your Social Security Number

### **Dependent Information - Continuation Sheet from Page 1 Dependents**Include with your return *only* if listing additional dependents.

Complete this form *only* if you need additional space from page 1 to list your dependents. If you do not list **all** dependents claimed on page 1 of your income tax return, you may lose the exemptions.

Children and other dependents, continued from page 1

	Children and other dependents, continued from page 1.						
	(a)	(b)	(c)	(d)	(e)	(f)	
	FIRST AND LAST NAME (Do not list yourself or spouse.)	SOCIAL SECURITY NO.	RELATIONSHIP	NO. OF MONTHS LIVED IN YOUR HOME IN 2014	if this person did not qualify as a dependent on your federal return	if you did not claim this person on your federal return due to educational credits	
10e							
10f							
<b>10</b> g							
<b>10</b> h							
10i							
10j							
10k					<u> </u>		
<b>10</b> ı					<u> </u>		
10m							
<b>10</b> n					<u> </u>		
<b>10</b> o					<u> </u>		
<b>10</b> p					<u> </u>	<b>⊢                                    </b>	
<b>10</b> q					<u></u>	<b>⊢</b>	
10r					<u></u>	<u> </u>	
10s					<u></u>	<u> </u>	
10t					<u> </u>	<u> </u>	
<b>10</b> u					<u> </u>	<u> </u>	
10v					Ш	Ш	



# Arizona Schedule A(NR)

### **Itemized Deductions**

For Nonresidents

2014

Include with your return.

Υοι	r Name as shown on Form 140NR	Your Social Security N	lumber
Spo	ouse's Name as shown on Form 140NR (if filling joint)	Spouse's Social Secu	rity Number
Adi	ustment to Medical and Dental Expenses		
	Medical and dental expenses	00	
	Amount of distributions used to pay qualified medical expenses from your		
-	Arizona Long-Term Health Care Savings Account (AZLTHSA) included on line 1. 2	00	
3	Medical expenses allowed to be taken as a federal itemized deduction	00	
	Add line 2 and line 3, and enter the result	00	
5	If line 1 is the same as or more than line 4, subtract line 4 from line 1; otherwise, go to line 6		00
6	If line 4 is more than line 1, subtract line 1 from line 4		00
	,, , , , , , , , , , , , , , , , , , , ,		100
Adj	ustment to Interest Deduction		
7	If you received a federal credit for interest paid on mortgage credit certificates (from federal Fo	orm 8396),	
	enter the amount of mortgage interest you paid for 2014 that is equal to the amount of your 20	14 federal	
	credit	7	00
Adj	ustment to Gambling Losses	<del></del>	
	Wagering losses allowed as a federal itemized deduction	00	
	Total gambling winnings included in your federal adjusted gross income	00	
10	Arizona lottery subtraction from Form 140NR, page 2, line 44	00	
11		00	
12	If line 11 is less than line 8, subtract line 11 from line 8; otherwise enter "zero"	12	00
A ~l:	water and to Charitable Contributions		
	ustment to Charitable Contributions		
13	Amount of charitable contributions for which you are claiming a credit under Arizona law	13	00
Itor	nized Deductions		
	Add the amounts on lines 5 and 714	00	
	Add the amounts on lines 5 and 7	00	
	Total federal itemized deductions allowed to be taken on federal return	00	
17		00	
18	Add lines 16 and 17	00	
19	Enter the amount from line 15 above	00	
20		00	
21		%	
	Arizona itemized deductions: Multiply line 20 by the percentage on line 21. Enter the result h		
	on Form 140NR, page 2, line 53		00



You must include a copy of federal Form 1040, Schedule A with your return if you itemize your deductions on your Arizona return.

### 2014 Form 140NR Schedule A(NR) Itemized Deductions

### For Nonresidents Only

Before you complete this form, you must complete a federal Form 1040, Schedule A. Even if you don't itemize deductions on your federal return, you must include a copy of the federal Form 1040, Schedule A, with this form.

The itemized deductions allowed for Arizona purposes are those itemized deductions that are allowable under the Internal Revenue Code (IRC).

As an Arizona nonresident, you must prorate these deductions by the percentage which your Arizona gross income is to your federal adjusted gross income.

In some cases, the amount allowed for medical and dental expenses, mortgage interest, gambling losses, and charitable contributions may be different for Arizona purposes than for federal purposes. You must complete lines 1 through 13 if any of the following apply.

- 1. You are deducting medical and dental expenses.
- 2. You are claiming a federal credit (from federal Form 8396) for interest paid on mortgage credit certificates.
- 3. You are deducting gambling losses while claiming a subtraction for Arizona lottery winnings.
- You are claiming a credit for a charitable contribution for which you are also taking a credit under Arizona law.

If any of the above items apply, complete lines 1 through 13 as instructed below.

### **Medical and Dental Expenses**

Skip lines 1 through 6 if you are **not** deducting medical and dental expenses.

### Line 1 -

Enter the total of your medical and dental expenses after you reduce these expenses by any payments received from insurance or other sources. Do not reduce the amount you enter on line 1 by amounts paid from an Arizona Long-Term Health Care Savings Account (AZLTHSA).

Be sure you reduce these expenses by any payments received from insurance or other sources. Do not include the following amounts you paid through an employer-sponsored health insurance plan (cafeteria plan) unless your employer included the amount(s) in Box 1 of your Form W-2.

- Insurance premiums you paid through the plan.
- Other medical and dental expenses paid by the plan.

If you are self-employed, do not include any amount that you paid for health insurance that you deducted in computing your federal adjusted gross income.

#### Line 2 -

Enter any amount of medical and dental expenses included on line 1 that were paid from your AZLTHSA.

### Lines 3 through 6 -

Complete lines 3 through 6 as instructed on the form.

### Interest Paid on Mortgage Credit Certificates Line 7 –

Skip line 7 if you are not claiming a federal credit for interest paid on mortgage credit certificates.

If you received a federal credit for interest paid on mortgage credit certificates (from federal Form 8396), you may deduct some of the mortgage interest you paid for 2014 that you could not deduct for federal purposes.

### **Gambling Losses**

### Lines 8 through 12 -

Skip lines 8 through 12 if you are **not** deducting gambling losses.

You can deduct wagering losses only to the extent of wagering gains. If you take a subtraction for Arizona lottery winnings, you may have to adjust your deduction for gambling losses.

Complete lines 8 through 12 as instructed on the form.

### **Gifts to Charity**

#### Line 13 -

Skip line 13 if you are **not** claiming a credit for any of your charitable contributions.

You cannot claim both a deduction and a credit for the same charitable contributions. Enter the amount of charitable contributions for which you are claiming a credit.

For Example:						
If you claimed a credit on AZ Form:	For:					
321	Contributions to Qualifying Charitable Organizations					
322	Contributions Made or Fees Paid to Public School	You must make an entry on line 13 if you deducted the				
323	Contributions to Private School Tuition Organization	amount contributed as an itemized deduction on				
331	Donation of School Site	federal Form 1040, Schedule A.				
340	Donations to the Military Family Relief Fund	benedule 11.				
348	Contributions to Certified School Tuition Organization - Individual					

If you claimed a private school tuition credit on your 2013 return for a contribution that you made during 2014 (see Arizona Forms 323 and 348), you must make this adjustment on your 2014 return, even though you claimed the credit on your 2013 return.


If you are claiming a credit on your 2014 return for a contribution made during 2015 (see Arizona Forms 323 and 348), you must make this adjustment on your 2015 return, even though you are claiming the credit on your 2014 return.

### Adjusted Itemized Deductions

Lines 14 through 22 -

Complete lines 14 through 22 as instructed on the form.

ETURY.		Arizona Form 204	<b>Applic</b> F	calendar year 2014			
E E	Fo	or the calendar year 2014 or fis	cal year beginning	M,MID,DI2	.0.1.4.a	nd ending M.M.D.	$D_12_10_1Y_1Y_1$ 66
Ξ,	Your F	First Name and Middle Initial	<u> </u>	Last Name			our Social Security Number
읻	1						
EMS 	Spous	se's First Name and Middle Initial (if fil	ling joint)	Last Name		SSN(s).	Spouse's Social Security No.
<u>⊨</u> <u>≽</u>	Curre	nt Home Address - number and street	t, rural route		Apt. No.	Daytime Pho	one (with area code)
PLE A	City, T	Town or Post Office	State	ZIP Code		REVENUE USE ONLY. 0	DO NOT MARK IN THIS AREA.
اِ ۵	☐ 140 ☐ Part-`	nt Personal Income Tax Forms -  140A 140EZ  Year Resident Personal Income Tesident Personal Income Tax, For	☐ 140PTC ☐ 14 ax, Form 140PY			81 PM	80 RCVD
	the originate date facase, y busines holiday a 2014	ension requests must be posiginal due date of the return, unlis on a Saturday, Sunday, or your request must be postmass day following that Saturday. If you are a calendar year filing extension must be pos 5, 2015.	inless the original of legal holiday. In the rked on or before the lay, Sunday, or le filer, your request	lue six mo nat Arizona the individu gal 140PTC for extensi ore This in	nths beyor will grant uals filing F or 140E on for the	nd the original dut t an automatic six forms 140, 140A, 1 r. Arizona will a period covered by	ranted for more than e date of the return. x-month extension to L40EZ, 140NR, 140PY, ccept a valid federal the federal extension. nth individual federal
•	CHECK	ONE BOX:			Fisc	al Tax Year Ending	Return Due Date
					1.00	a. rax roa:	Tiotain Dao Dato
		vidual Calendar Year Filers:	D 440DV 440DTO	44057)			
	(filing	g Forms 140, 140A, 140EZ, 140N		•			October 15, 2015
	(filing	g Forms 140, 140A, 140EZ, 140N is a request for an automatic 6-m		•			October 15, 2015
	(filing This Indiv	g Forms 140, 140A, 140EZ, 140N is a request for an automatic 6-m vidual Fiscal Year Filers:		•			October 15, 2015
	(filing This Indiv	g Forms 140, 140A, 140EZ, 140N is a request for an automatic 6-m	onth filing extension	· · · · · · · · · · · · · · · · · · ·		MID,DIY,Y,Y,Y	October 15, 2015  M,M,D,D,Y,Y,Y,Y
	(filing This Indiv (auto	g Forms 140, 140A, 140EZ, 140N is a request for an automatic 6-m vidual Fiscal Year Filers: omatic 6-month extension period)	onth filing extension	e	M <sub>1</sub>	MID,DIY,Y,Y,Y	M,MID,DIY,Y,Y,Y
	(filing This Indiv (auto Enter	g Forms 140, 140A, 140EZ, 140N is a request for an automatic 6-mixidual Fiscal Year Filers: omatic 6-month extension period) r taxable year-end date and 6-moderal extension will be used to file	onth filing extension  nth extended due date this tax return. This f	eorm is being u	M, I		M,MID,DIY,Y,Y,Y sion payment.
	(filing This Indiv	g Forms 140, 140A, 140EZ, 140N is a request for an automatic 6-mixidual Fiscal Year Filers: omatic 6-month extension period) r taxable year-end date and 6-moderal extension will be used to file iability for 2014. You may estimate	onth filing extension  nth extended due date this tax return. This for	eorm is being u	M, I		M,M,D,D,Y,Y,Y,Y sion payment.
	(filing This Indiv (auto Enter	g Forms 140, 140A, 140EZ, 140N is a request for an automatic 6-movidual Fiscal Year Filers: omatic 6-month extension period) r taxable year-end date and 6-moderal extension will be used to file iability for 2014. You may estimate on a income tax withheld during 20	onth filing extension  nth extended due date this tax return. This form the this amount	eorm is being u	sed to transr	2	M,M,D,D,Y,Y,Y,Y sion payment.  1 00 00
	(filing This Indiv (auto Entel  A fed  1 Tax li 2 Arizo 3 Arizo	g Forms 140, 140A, 140EZ, 140N is a request for an automatic 6-mixidual Fiscal Year Filers: omatic 6-month extension period) r taxable year-end date and 6-moderal extension will be used to file iability for 2014. You may estimate on a income tax withheld during 20 on a estimated tax payments for 20	onth filing extension  nth extended due date this tax return. This for the this amount	e orm is being u	sed to transr	2 3	sion payment.  1 00 00 00
	(filing This Indiv (auto Enter  A fed  1 Tax li 2 Arizo 3 Arizo 4 Cred	g Forms 140, 140A, 140EZ, 140N is a request for an automatic 6-movidual Fiscal Year Filers: omatic 6-month extension period) or taxable year-end date and 6-moderal extension will be used to file diability for 2014. You may estimate on a income tax withheld during 20 on a estimated tax payments for 20 lits you will claim on your 2014 ret	nth extended due date this tax return. This for the this amount	eorm is being u	sed to transr	2 3 4	sion payment.  1 00 00 00 00
	(filing This Indiv (auto Enter Indiv 2 Arizo Arizo Add I Add I	g Forms 140, 140A, 140EZ, 140N is a request for an automatic 6-mixidual Fiscal Year Filers: omatic 6-month extension period) r taxable year-end date and 6-moderal extension will be used to file iability for 2014. You may estimate on a income tax withheld during 20 on a estimated tax payments for 20	onth filing extension  nth extended due date this tax return. This for the this amount	eorm is being u	sed to transr	2 3 4	sion payment.  1 00 00 00 00 00 5 00
	(filing This Indiv (auto Enter  A fed  1 Tax li 2 Arizo 3 Arizo 4 Cred 5 Add l 6 Bala	g Forms 140, 140A, 140EZ, 140N is a request for an automatic 6-movidual Fiscal Year Filers: omatic 6-month extension period) r taxable year-end date and 6-moderal extension will be used to file iability for 2014. You may estimate ona income tax withheld during 20 ona estimated tax payments for 20 lits you will claim on your 2014 ret lines 2 through 4	onth filing extension  nth extended due date this tax return. This for the this amount	eorm is being u	sed to transr	2 3 4	sion payment.  1 00 00 00 00 00 5 00 6 00
-	(filing This Indiv (auto Enter  A fed  1 Tax li 2 Arizo 3 Arizo 4 Cred 5 Add l 6 Bala 7 Enter	g Forms 140, 140A, 140EZ, 140N is a request for an automatic 6-movidual Fiscal Year Filers: pmatic 6-month extension period) r taxable year-end date and 6-moderal extension will be used to file iability for 2014. You may estimate ona income tax withheld during 20 ona estimated tax payments for 20 lits you will claim on your 2014 ret lines 2 through 4	onth filing extension  nth extended due date this tax return. This for the this amount	e	sed to transr	2 3 4 MENT ENCLOSED ►	M,M,D,D,Y,Y,Y,Y sion payment.  1
	(filing This Indiv (auto Enter  A fed  1 Tax li 2 Arizo 3 Arizo 4 Cred 5 Add l 6 Bala 7 Enter • Ma	g Forms 140, 140A, 140EZ, 140N is a request for an automatic 6-movidual Fiscal Year Filers: In the properties of the standard	nth extended due date this tax return. This for the this amount	e	sed to transr	2 3 4 MENT ENCLOSED ►	M,M,D,D,Y,Y,Y,Y sion payment.  1
	(filing This Indiv (auto Enter  A fed  1 Tax li 2 Arizo 3 Arizo 4 Cred 5 Add l 6 Bala 7 Enter • Ma	g Forms 140, 140A, 140EZ, 140N is a request for an automatic 6-mixidual Fiscal Year Filers: omatic 6-month extension period) r taxable year-end date and 6-moderal extension will be used to file diability for 2014. You may estimate on a income tax withheld during 20 on a estimated tax payments for 20 lits you will claim on your 2014 retilines 2 through 4	nth extended due date this tax return. This for the this amount	e	sed to transr	2 3 4 MENT ENCLOSED ►	M,M,D,D,Y,Y,Y,Y sion payment.  1
	(filing This Indiv (auto Enter  A fed  1 Tax li 2 Arizo 3 Arizo 4 Cred 5 Add l 6 Bala 7 Enter • Ma	g Forms 140, 140A, 140EZ, 140N is a request for an automatic 6-mixidual Fiscal Year Filers: omatic 6-month extension period) r taxable year-end date and 6-moderal extension will be used to file diability for 2014. You may estimate on a income tax withheld during 20 on a estimated tax payments for 20 lits you will claim on your 2014 retilines 2 through 4	nth extended due date this tax return. This for the this amount	e	sed to transr t of credits. PAYN N and tax y	2 3 4 MENT ENCLOSED ► rear on your payment on Arizona extension /	sion payment.  1
	(filing This Indiv (auto Enter  A fed  1 Tax li 2 Arizo 3 Arizo 4 Cred 5 Add l 6 Bala 7 Enter • Ma	g Forms 140, 140A, 140EZ, 140N is a request for an automatic 6-movidual Fiscal Year Filers: In matic 6-month extension period) or taxable year-end date and 6-movideral extension will be used to file diability for 2014. You may estimate the interest on a income tax withheld during 20 on a estimated tax payments for 20 lits you will claim on your 2014 retaines 2 through 4	this tax return. This fact this amount	e	sed to transr t of credits. PAYN N and tax y re making an apply your ex	2 3 4 MENT ENCLOSED ► rear on your paymen  n Arizona extension / xtension tax paymen	sion payment.  1



### 2014 Filing Extension For Individuals

### For information or help, call one of the numbers listed:

Phoenix (602) 255-3381 From area codes 520 and 928, toll-free (800) 352-4090

#### Tax forms, instructions, and other tax information

If you need tax forms, instructions, and other tax information, go to the department's website at **www.azdor.gov**.

#### **Income Tax Procedures and Rulings**

These instructions may refer to the department's income tax procedures and rulings for more information. To view or print these, go to our website and click on *Legal Research* then click on *Procedures* or *Rulings* and select a tax type from the drop down menu.

#### **Publications and Brochures**

To view or print the department's publications and brochures, go to our website and click on *Publications*.

### Use of Form 204

Leave the paper behind and e-file your Arizona extension request. Visit www.azdor.gov for e-file requirements.

Use Form 204 to apply for an extension of time to file an Arizona Form 140, 140A, 140EZ, 140ET, 140PTC, 140PY, or 140NR. Individuals use this form to apply for an automatic six (6) month extension.

If you are using Form 204 to request a filing extension for an Arizona Form 140NR composite return, enter the partnership's or S corporation's employer identification number (EIN) in the area designated for an individual's social security number (SSN).

Also, use Form 204 to remit an extension payment whether you are requesting an Arizona extension or using a valid federal extension. However, if you are filing under a federal extension, but making an electronic extension payment or making an extension payment using a credit card, you do not need to mail in Form 204. Arizona will accept your federal extension for the period covered by the federal extension.

### Foreign Address

If you have a foreign address, enter the information in the following order: city, province or state, and country. Follow the country's practice for entering the postal code. Do not abbreviate the country name.

#### When to File

For 2014, you must file Form 204 by April 15, 2015 (or by the original due date of your return).

Complete Form 204 to request an automatic six (6) month extension. Mark your envelope "2014 Extension Request."

If you are **sending a payment** with this request, mail the form to:

Arizona Department of Revenue PO Box 29085 Phoenix, AZ 85038-9085

If you are **not sending a payment** with your request, mail the form to:

Arizona Department of Revenue PO Box 52138 Phoenix, AZ 85072-2138 The department will not return a copy of the Form 204 to you. Be sure to keep a copy of the completed Form 204.

An extension does not extend the time to pay your income tax. You must still pay your tax liability by April 15 (or by the original due date of your return). If you do not pay at least 90% (.90) of the income tax liability disclosed by your return by the return's original due date, you will be subject to the extension underpayment penalty. We charge interest from the original due date to the date of payment.

Extension Underpayment Penalty: We impose this penalty if you do not pay at least 90% (.90) of the income tax liability shown on your return filed under an extension by the return's original due date. The extension underpayment penalty is ½ of 1% (.005) of the income tax not paid for each 30-day period or fraction of a 30-day period. We impose this penalty from the original due date of the return until you pay the tax. The extension underpayment penalty cannot exceed 25% (.25) of the unpaid income tax. If we charge you the extension underpayment penalty, we will not charge you the late payment penalty under Arizona Revised Statutes (A.R.S.) § 42-1125(D).

### **Nonresident Aliens**

The due date for your Arizona return is not the same as the due date for your federal return. Your Arizona return is due by April 15 even though your federal return is due on June 15. If you want to file your Arizona return after April 15, you must ask for a filing extension. You must file this request by April 15. Arizona will allow up to a 6-month extension. This will allow you to file your return by October 15, 2015.

If you have a federal 6-month extension, you can file your Arizona return under that extension. If you file using your federal extension, Arizona will also allow you an extra 6 months. Because we will allow only 6 months, the due date for your Arizona return is not the same as the due date for your federal return. In this case, your Arizona return will be due by October 15 even though your federal return will not be due until December 15. If you file your 2014 Arizona calendar return after October 15, 2015, your return will be late.

### **Making Your Payment**

Individuals may make extension payments by check, electronic check, money order, or credit card.

Partnerships or S corporations making an extension payment on behalf of nonresidents participating in the filing of an Arizona Form 140NR composite return must make that payment by check or money order.

#### Check or money order

If paying by check or money order, make your check or money order payable to Arizona Department of Revenue.

Write your SSN (or EIN) and 2014 Extension Request on the front of your check or money order.

Include your check with Form 204.

### Electronic payment from your checking or savings account

You can make an electronic payment from your checking or savings account to pay your balance due for 2014. There is no fee to use this method. To make an electronic payment, go to www.aztaxes.gov and click on the "Make a Payment" link. The "E-Check" option in the "Payment Method" dropdown box will debit the amount from the checking or savings account that you specify. If you make an electronic payment from your checking or savings account, you will receive a confirmation number. Please keep this confirmation number as proof of payment.

**NOTE:** You may not make an electronic payment from your checking or savings account if the payment will ultimately be coming from a foreign account. In this case, you must pay by check or money order.

### Credit card payment

You can pay with your Visa, MasterCard, Discover, or American Express credit card. Go to www.AZTaxes.gov and click on the "Make a Payment" link and choose the credit card option. This will take you to a third party vendor site (provider). The provider will charge you a convenience fee based on the amount of your tax payment. The provider will tell you what the fee is during the transaction; you will have the option to continue or cancel the transaction. If you complete the credit card transaction, you will receive a confirmation number. Please keep this confirmation number as proof of payment.

### **Instructions Before Mailing**

Make sure that you have completed all the information requested on the **front** of the form.

To avoid an extension underpayment penalty, make sure you pay at least 90% (.90) of your Arizona tax liability.

Subtraction for Assets Acquired after December 31, 2011, to determine the allowable subtraction.

### Line 31 – Total Arizona Sourced Net Capital Gain or (Loss)

Enter the total Arizona sourced net capital gain or (loss).

### Line 32 – Total Arizona Sourced Net Short-Term Capital Gain or (Loss)

Enter the amount of net short-term capital gain included on line 20, in the ARIZONA Column.

**NOTE:** If you are not required to report dividend distributions and/or short-term capital gains from mutual funds on federal Form Schedule D, do not include the short-term capital gain distributed by the mutual fund on line 32.

### Line 33 - Total Net Long-Term Capital Gain or (Loss)

Enter the amount from the worksheet, line 14, column (c).

### Line 34 - Net Long-Term Capital Gain From Assets Acquired After December 31, 2011

Enter the amount from the worksheet, line 14, column (e).

### Line 35 - Net Long-Term Capital Gain Subtraction From Income

Multiply the amount on line 34 by 20% (.20) and enter the result.

### Line 36 - Net Capital Gain from Investment in a Qualified Small Business

Beginning in 2014, you may subtract the amount of any net capital gain included in federal adjusted gross income for the taxable year derived from investment in a qualified small business as determined by the Arizona Commerce Authority pursuant to A.R.S. § 41-1518.

Caution: If the amount entered on line 36 includes a long-term capital gain from an investment made after December 31, 2011, you cannot include that portion of the net capital gain in your computation of the allowable subtraction for any net long-term capital gain from assets acquired after December 31, 2011 and included in federal adjusted gross income. For more information, see the instructions on page 21 for the amount to enter on line 13 on the net long-term capital gain worksheet.

#### Line 37 - Recalculated Arizona Depreciation

For assets placed in service in taxable years beginning before December 31, 2012, enter the total amount of depreciation attributable to assets used in your Arizona business allowable pursuant to IRC § 167(a) for the taxable year calculated as if you had elected not to claim bonus depreciation for eligible properties for federal purposes.

For assets placed in service during taxable years beginning from and after December 31, 2012 through December 31, 2013, the amount of the subtraction depends on the method used to compute the depreciation for these assets.

**NOTE:** For more information, see the department's individual income tax procedure, ITP 14-3.

For assets placed in service in taxable years beginning from and after December 31, 2013, enter the total amount of depreciation allowable pursuant to IRC § 167(a) for the taxable year

calculated as if the bonus depreciation is 10% of the amount of federal bonus depreciation pursuant to IRC § 168(k).

Add all amounts together and enter the total on line 37

# Line 38 - 2013 Arizona Depreciation Adjustment for Assets Placed in Service in Taxable Year 2013

For an asset placed in service during taxable year 2013, Arizona law allows a taxpayer that claimed bonus depreciation for the asset on the federal income tax return, to make an election to claim Arizona bonus depreciation for that asset on the 2014 Arizona income tax return. This election is made by taking a subtraction, on the 2014 Arizona income tax return, for Arizona bonus depreciation for the asset placed in service during tax year 2013. The Arizona bonus depreciation is 10% of the amount of bonus depreciation claimed on the federal income tax return.

On line 38, enter the amount of allowable Arizona depreciation adjustment for an asset placed in service during the 2013 taxable year.

**NOTE:** For more information and examples of how to calculate Arizona bonus depreciation, see the department's Income Tax Procedure, ITP 14-3.

### Line 39 - Adjustment for IRC § 179 Expense Not Allowed in Prior Years

If you made an addition for IRC § 179 expense on your 2010, 2011, and/or 2012 return(s), enter 20% (.20) of the amount added for 2010, 2011, and/or 2012.

### Line 40 - Reserved

Do not enter an amount on line 40.

#### Line 41 -

Subtract lines 35 through 40 from line 30.

#### Line 42 -

Enter the amount from page 1, line 41.

### Line 43 - Interest on U.S. Obligations

Enter the amount of interest income from U.S. Government obligations included as income on line 16 in the ARIZONA column. U.S. Government obligations include obligations such as savings bonds and treasury bills. You must reduce this subtraction by any interest or other related expenses incurred to purchase or carry the obligation. Reduce the subtraction only by the amount of such expenses included in your Arizona gross income.

### **Line 44 - Arizona Lottery Winnings**

You may subtract up to \$5,000 of winnings received in 2014 for Arizona lottery prizes. Only subtract those Arizona lottery winnings that you included on line 22 in the ARIZONA column and reported on your federal income tax return.

If you subtract Arizona lottery winnings here, you may have to adjust the amount of gambling losses claimed as an itemized deduction.

### Line 45 - Agricultural Crops Given to Arizona Charitable Organizations

Arizona law allows a subtraction for qualified crop gifts made during 2014 to one or more charitable organizations. To take this subtraction, all of the following must apply.

- 1. You must be engaged in the business of farming or processing agricultural crops; and
- 2. The crop must be grown in Arizona; and
- 3. You made your gift to a charitable organization located in Arizona that is exempt from Arizona income tax.

The subtraction is the greater of the wholesale market price or the most recent sale price for the contributed crop.

The amount of subtraction cannot include any amount deducted pursuant to IRC § 170 with respect to crop contribution that exceeds the cost of producing the contributed crop. To determine if your crop gift qualifies for this subtraction, see income tax procedure, ITP 12-1.

### **Line 46 - Other Subtractions From Income**

Use line 46 if any of the following special circumstances apply. Include your own schedule with the return, explaining any amounts entered here.

### A. Certain Wages of American Indians

Enrolled members of American Indian tribes may subtract wages earned while living and working on their tribe's reservation. You can subtract only those amounts that you included on line 15, ARIZONA column. The federal government must recognize these tribes.

For more information, see income tax ruling, ITR 96-4.

### B. Qualified Wood Stove, Wood Fireplace, or Gas Fired Fireplace

Arizona law provides a subtraction for converting an existing fireplace to one of the following.

- a qualified wood stove
- a qualified wood fireplace
- a gas fired fireplace and non-optional equipment directly related to its operation

You may subtract up to \$500 of the costs incurred for converting an existing fireplace on your property located in Arizona. When you figure your subtraction, do not include taxes, interest, or other finance charges.

A qualified wood stove or a qualified wood fireplace is a residential wood heater that was manufactured on or after July 1, 1990, or sold at retail on or after July 1, 1992. The residential wood heater must also meet the U.S. Environmental Protection Agency's July 1990 particulate emissions standards.

A qualified gas fired fireplace is any device that burns natural or liquefied petroleum gas as its fuel through a burner system that is permanently installed in the fireplace. The conversion of an existing wood burning fireplace to noncombustible gas logs that are permanently installed in the fireplace also qualifies as a gas fired fireplace.

### C. Claim of Right Adjustment for Amounts Repaid in Prior Taxable Years

You must make an entry here if **all** of the following apply.

- 1. During a year prior to 2014, you were required to repay income held under a claim of right.
- 2. The amount required to be repaid was subject to Arizona income tax in the year included in income.
- 3. You computed your tax for that prior year under Arizona's claim of right provisions.
- 4. A net operating loss or capital loss was established due to the repayment made in the prior year.

- You are entitled to take that net operating loss or capital loss carryover into account when computing your 2014 Arizona taxable income.
- 6. The amount of the loss carryover allowed to be taken into account for Arizona purposes is more than the amount included in your Arizona gross income.

Enter the amount by which the loss carryover allowed for the taxable year under Arizona law is more than the amount included in your Arizona gross income. For more information on the Arizona claim of right provisions, see income tax procedure, ITP 95-1.

### D. Certain Expenses Not Allowed for Federal Purposes

You may subtract some expenses that you cannot deduct on your federal return when you claim certain federal tax credits. These federal tax credits include the following.

- the federal work opportunity credit
- the empowerment zone employment credit
- the credit for employer-paid social security taxes on employee cash tips
- the Indian employment credit

If you claimed any of the above federal tax credits for 2014, enter the portion of wages or salaries attributable to Arizona source income that you paid or incurred during the taxable year that is equal to the amount of those federal tax credits you claimed.

### E. Basis Adjustment for Property Sold or Otherwise Disposed of During the Taxable Year

With respect to property used in an Arizona business that is sold or otherwise disposed of during the taxable year by a taxpayer who has complied with the requirement to add back all depreciation with respect to that property on tax returns for all taxable years beginning from and after December 31, 1999, enter the amount of depreciation that has been allowed pursuant to IRC § 167(a) to the extent that the amount has not already reduced Arizona taxable income in the current or prior years. (Note: The practical effect of this is to allow a subtraction for the difference in basis for any asset for which bonus depreciation has been claimed on the federal return.) You may make this adjustment only for property that was used in your Arizona business.

#### F. Fiduciary Adjustment

If the amount on Form 141AZ, Schedule K-1(NR), line 5, is a negative number, enter that amount as a subtraction from income on line 46.

### **G. Net Operating Loss Adjustment**

**NOTE:** This subtraction applies to only those individuals who made an election under the special federal net operating loss rules for 2008 and 2009. Under the special rules for 2008 and 2009, you could have elected to carry the net operating loss back for 3, 4, or 5 years, instead of the normal 2 years. This election would have been allowed under IRC § 172(b)(1)(H) as amended by the American Recovery and Reinvestment Act of 2009 or the Worker, Homeownership, and Business Assistance Act of 2009.

Arizona did not adopt the special federal net operating loss rules for losses incurred during 2008 or 2009. For Arizona purposes, you must deduct an Arizona source net operating loss as if the loss was computed under IRC § 172 in effect prior to the enactment of those special rules. If you made an

election to deduct your 2008 or 2009 federal net operating loss under IRC § 172(b)(1)(H), you may have to enter an amount here. Figure how much of the net operating loss carry forward would have been allowed as a deduction on your 2014 federal income tax return, if the election described in IRC § 172(b)(1)(H) had not been made in the year of the loss. Then figure how much of the carry forward computed under that method was derived from Arizona source losses. The amount you may take as a subtraction is the difference between the amount of Arizona source net operating loss carryover allowable as a deduction for federal purposes under the as if calculation and the amount of the Arizona source net operating loss deduction actually taken for federal purposes that you included in your Arizona gross income. On line 46, enter the amount of allowable Arizona source loss carry forward deduction that exceeds the actual amount of Arizona source net operating loss carry forward deduction that was deducted in arriving at Arizona gross income.

NOTE: As an Arizona nonresident, you may have had a loss from prior year Arizona business operations. However, the loss cannot offset this year's income unless the as if calculation results in an Arizona source net operating loss deduction for federal purposes. You can only take this subtraction if the as if federal net operating loss deduction for 2014 includes Arizona source losses that have not been absorbed by non-Arizona income in any intervening years. You cannot subtract any amount of that net operating loss that has been absorbed by non-Arizona income in any intervening years. You also cannot take a subtraction for any amount that has already been deducted for Arizona purposes.

### H. Previously Deferred Discharge of Indebtedness (DOI) Income Adjustment

Generally, when a loan is settled for less than the amount owed, DOI income is realized by the debtor and usually must be included in the debtor's gross income. The amount of DOI income is generally equal to the amount of loan forgiveness. DOI income also occurs when a debtor repurchases his or her own debt at a discount (a price lower than the adjusted basis issue price of the debt instrument). In debt repurchase transactions, the amount of DOI income is generally equal to the difference between the adjusted issue price and the price paid for the debt instrument.

For federal purposes, a taxpayer may have made a special election for taxable years 2009 or 2010 to include DOI income in connection with the reacquisition of a business debt instrument, ratably over a 5-year period. A taxpayer that made this election will generally include this income in federal adjusted gross income beginning with the 2014 taxable year. A taxpayer would have made the federal election under IRC § 108(i) as added by the American Recovery and Reinvestment Act of 2009.

Arizona did not adopt the special federal DOI income deferral provisions for the 2009 or 2010 taxable year. For Arizona purposes, if you made the federal election to defer the inclusion of Arizona source DOI income under IRC § 108(i), you were required to add the amount of that deferred DOI income to Arizona income for the year for which you made the election. If you made the required addition to Arizona income on the Arizona return filed for the year in which you reacquired the debt instrument (2009 or 2010), Arizona will not tax that Arizona source DOI income twice. In the year in which you include that deferred Arizona source DOI income

in your federal adjusted gross income, and likewise your Arizona gross income, you may take a subtraction for the amount included for that year. Usually this subtraction will apply to taxable years 2014 through 2018. On line 46, enter the amount of previously deferred Arizona source DOI income that you included in your Arizona gross income for the current taxable year to the extent that the amount was previously added to your Arizona income.

### I. Sole Proprietorship Income of an Arizona Nonprofit Medical Marijuana Dispensary Included in Federal Adjusted Gross Income

If you are registered as an Arizona sole proprietorship with the Arizona Department of Health Services to operate in this state as a nonprofit medical marijuana dispensary, you may subtract the amount of the income from the dispensary that is included in the computation of your federal adjusted gross income. Include the amount of the income on line 46.

NOTE: If the Arizona nonprofit medical marijuana dispensary is registered with the Arizona Department of Health Services as anything other than a sole proprietorship, this subtraction does not apply.

### J. Other Adjustments

Other special adjustments may be necessary. Call one of the numbers listed on the back cover if any of the following apply.

- You sold or disposed of property that was held for the production of income subject to Arizona tax and your basis was computed under the Arizona Income Tax Act of 1954, as amended (1978 prior), except depreciable property.
- You deferred exploration expenses determined under IRC § 617 in a taxable year ending before January 1, 1990, and you have not previously taken a subtraction for those expenses.

### **Exemptions**

### Line 47 - Exemption: Age 65 or Over

Multiply the number in box 8 on the front of your return by \$2,100 and enter the result.

#### Line 48 - Exemption: Blind

Multiply the number in box 9 on the front of your return by \$1,500 and enter the result.

### Line 49 - Exemption: Dependents

Multiply the number in box 10 on the front of your return by \$2,300 and enter the result.

#### Line 50 - Total Exemptions

Add lines 47, 48 and 49 and enter the total.

### **Line 51 - Prorated Exemptions**

Multiply the amount on line 50 by your Arizona percentage from line 27 and enter the result.

**For Active Duty Military Personnel Only:** If you were on active duty in Arizona during 2014, but you were a resident of another state, you must prorate these exemptions.

### Line 52 - Arizona Adjusted Gross Income

Subtract lines 43 through 46 and line 51 from line 42.

### **Figuring Your Tax**

### Line 53 - Itemized or Standard Deductions

You must decide whether to take the standard deduction or to itemize your deductions. Your Arizona income tax will be less if you take the larger of your standard deduction or your itemized deductions.



When you *e-file*, the software completes the math for you.

### **Your Standard Deduction**

**Caution:** You must prorate the standard deduction.

Nonresident individuals, who claim the standard deduction, must prorate the deduction by the percentage which the taxpayer's Arizona gross income is of the taxpayer's federal adjusted gross income.

This will in effect prorate the standard deduction between income taxable to Arizona and income not taxable to Arizona and allow only that portion of the deduction allocable to income taxable to Arizona. If you take the standard deduction, check box 53S.

Standard Deduction Chart						
If your filing status is:		Your standard deduction prior to prorating is:				
•	Single		\$5,009			
•	Married filing separate		\$5,009			
•	Married filing joint		\$10,010			
•	Head of household	\$10,010				
	Standard Deduction Worksheet					
1.	Amount from the deduction chart. Enter the shown for your filing sta	the amount	\$			
2.	Enter your Arizona from Form 140NR, page		%			
from Form 140NR, page 1, line 27.  3. Multiply line 1 by the percent on line 2. Enter the result here and on Form 140NR, page 2, line 53.  Also check box 53S if you are taking the standard deduction.						

### **Your Itemized Deduction**

You may itemize deductions on your Arizona return even if you do not itemize deductions on your federal return.

The itemized deductions allowed for Arizona purposes are those itemized deductions that are allowable under the IRC.

As an Arizona nonresident, you must prorate these deductions by the percentage which your Arizona gross income is of your federal adjusted gross income.

To determine your Arizona itemized deductions, complete a federal Form 1040, Schedule A. Then complete the Arizona Form 140NR, Schedule A(NR). If you itemize deductions, check box 53I.

**NOTE:** If you itemize, you must include a copy of your federal Schedule A and your Arizona Schedule A(NR) with your Arizona return.

### **Line 54 - Personal Exemptions**

Your personal exemption depends on your filing status. See Personal Exemption Chart. Then complete the Personal Exemption Worksheet.

	Personal Exemption Chart						
If y	ou checked filing status:	Personal Exemption before proration:					
•	Single (Box 7)	\$2,100					
•	Married filing joint return (Box 4) and claiming no dependents (Box 10)	\$4,200					
•	Married filing joint return (Box 4) and claiming at least one dependent (Box 10 excluding persons who did not qualify as your dependent on your federal return [Box 10, column (e)].	\$6,300					
•	Head of household and you are <b>not</b> married (Box 5)	\$4,200					
•	Head of household and you <b>are</b> a married person who qualifies to file as head of household (Box 5)	\$3,150 or Complete Form 202 Personal Exemption Allocation Election.					
•	Married filing separate (Box 6) with neither spouse claiming any dependents (Box 10)	\$2,100 or Complete Form 202 Personal Exemption Allocation Election.					
•	Married filing separate (Box 6) with one spouse claiming at least one dependent (Box 10 excluding persons who did not qualify as your dependent on your federal return [Box 10, column (e)].	\$3,150 or Complete Form 202 Personal Exemption Allocation Election.					

For Active Duty Military Personnel Only: if you were on active duty in Arizona during 2014, but were a resident of another state, do not prorate your personal exemption. You are allowed a 100% deduction for the personal exemption (to include spouse).

	Personal Exemption Worksheet					
1.	Amount from the personal exemption chart. If you were an active duty military member during 2014, skip lines 2 and 3 and enter this amount on Form 140NR, page 2, line 54. All other taxpayers complete lines 2 and 3.	\$				
2.	Enter your Arizona percentage from Form 140NR, page 1, line 27.	%				
3.	Multiply line 1 by the percent on line 2. Enter the result here and on Form 140NR, page 2, line 54.	\$				

A married couple who does not claim any dependents may take one personal exemption of \$4,200 (prior to prorating). If the husband and wife file separate returns, either spouse may (prior to prorating) take the entire \$4,200 exemption, or the spouses may divide the \$4,200 (prior to prorating) between them. You and your spouse must complete Arizona Form 202 if either you or your spouse claims a personal exemption of more than \$2,100 (prior to prorating). If you and your spouse do not complete Form 202, you may (prior to prorating) take an exemption of only \$2,100 (one-half of the total \$4,200).

A married couple who claims at least one dependent may take one personal exemption of \$6,300 (prior to prorating). If the husband and wife file separate returns, either spouse may (prior to prorating) take the entire \$6,300 exemption, or the spouses may divide the \$6,300 (prior to prorating) between them. You and your spouse must complete Form 202 if either you or your spouse claims a personal exemption of more than \$3,150 (prior to prorating). If you and your spouse do not complete Form 202, you may (prior to prorating) take an exemption of only \$3,150 (one-half of the total \$6,300).

If you are a married person who qualifies to file as a head of household, you may take the entire \$6,300 (prior to prorating) personal exemption or you may divide the exemption with your spouse. You and your spouse must complete Form 202 if either you or your spouse claims a personal exemption of more than \$3,150 (prior to prorating).

If you and your spouse do not complete Form 202, you may (prior to prorating) take an exemption of only \$3,150 (one-half of the total \$6,300). The spouse who claims more than one-half of the total personal exemption (prior to prorating) must include the original Form 202 with his or her return. The spouse who claims less than one-half of the total personal exemption (prior to prorating) must include a copy of the completed Form 202 with his or her return.

### Line 55 - Taxable Income

Subtract lines 53 and 54 from line 52 and enter the difference. Use this amount to calculate your tax using Tax Table X or Y.

### Line 56 - Tax Amount

Enter the tax from Tax Table X or Y.

### Line 57 - Tax From Recapture of Credits From Arizona Form 301

Enter the amount of tax due from recapture of credits from Arizona Form 301, Part 2, line 38.

### Line 58 - Subtotal of Tax

Add lines 56 and 57 and enter the total.

### Line 59 - Nonrefundable Credits From Arizona Form 301

Complete line 59 if you claim any of the following credits. Also, make sure that you include Arizona Form 301 and the appropriate credit form or forms with your return.

- 1. **Enterprise Zone Credit**. Taxpayers can no longer establish credits on their tax year 2014 (or any future) return. All enterprise zone credits properly established can be carried forward for the respective five year carry forward period. See Form 304 for more information.
- 2. Environmental Technology Facility Credit. You may qualify for this credit if your business incurred expenses in

constructing a qualified environmental technology manufacturing facility. Use Form 305 to figure this credit.

- 3. **Military Reuse Zone Credit.** You may qualify for this credit if you have qualifying net increases in full-time employment within a military reuse zone. Use Form 306 to figure this credit.
- 4. **Recycling Equipment Credit.** The recycling equipment credit allowable to individuals has been repealed. You may not take this credit for taxable years beginning January 1, 2003 or later.

However, the repeal did not affect any credit carryover that accrued prior to the repeal. Use Form 307 to figure any allowable credit carryover.

- 5. Credit for Increased Research Activities Individuals. You may qualify for this credit if you incurred qualified research expenses for research conducted in Arizona. Use Form 308-I to figure this credit.
- 6. Credit for Taxes Paid to Another State or Country. You may qualify for this credit if you paid tax to Arizona and another state or country on the same income. Use Form 309 to figure this credit.
- 7. **Agricultural Water Conservation System Credit.** You may qualify for this credit if you incurred expenses to purchase and install an agricultural water conservation system in Arizona. Use Form 312 to figure this credit.
- 8. **Pollution Control Credit.** You may qualify for this credit if you purchased depreciable property used in a trade or business to reduce or prevent pollution. Use Form 315 to figure this credit.
- 9. Credit for Solar Hot Water Heater Plumbing Stub Outs and Electric Vehicle Recharge Outlets. You may qualify for this credit if you installed solar hot water heater plumbing stub outs or electric vehicle recharge outlets in houses or dwelling units you constructed. The taxpayer that constructed the dwelling may also transfer the credit to a purchaser. Use Form 319 to figure this credit.
- 10. **Credit for Employment of TANF Recipients.** You may qualify for this credit if you employed TANF recipients during the taxable year. Use Form 320 to figure this credit.
- 11. Credit for Contributions to Qualifying Charitable Organizations. You may qualify for this credit if you made contributions to qualifying charitable organizations. Use Form 321 to figure this credit.
- 12. Credit for Contributions Made or Fees Paid to Public Schools. You may qualify for this credit if you paid certain fees to public schools in Arizona. Use Form 322 to figure this credit.
- 13. Credit for Contributions to Private School Tuition Organizations. You may qualify for this credit if you made contributions to a school tuition organization that provides scholarships or grants to qualified schools. Use Form 323 to figure this credit.
- 14. **Agricultural Pollution Control Equipment Credit.** You may qualify for this credit if you are involved in commercial agriculture and incurred expenses to purchase tangible personal property that is primarily used in your trade or business in Arizona to control or prevent pollution. Use Form 325 to figure this credit.
- 15. **Credit for Donation of School Site.** You may qualify for this credit if you donated real property and improvements to a school district or a charter school for use as a school or as a site for the construction of a school. Use Form 331 to figure this credit.

- 16. **Credits for Healthy Forest Enterprises.** You may qualify for these credits if you had net increases in qualified employment positions in a healthy forest enterprise and net training and certifying costs. Use Form 332 to figure these credits.
- 17. **Credit for Employing National Guard Members**. You may qualify for this credit if you are an employer who has an employee that is a member of the Arizona National Guard if the employee is placed on active duty. Use Form 333 to figure this credit.
- 18. **Motion Picture Credits.** Motion picture production companies that produced motion pictures, commercials, music videos, or television series completely or partially in Arizona may claim a transferable income tax credit for production costs. To qualify, productions must have been preapproved by the Arizona Commerce Authority by December 31, 2010. See Form 334 for more information.
- 19. Credit for Solar Energy Devices Commercial or Industrial Applications. This credit is available to taxpayers that install solar energy devices for commercial, industrial, or other nonresidential applications in Arizona. Use Form 336 to figure this credit.
- 20. Credit for Investment in Qualified Small Businesses. You may qualify for this credit if you made an investment in a qualified small business. Use Form 338 to figure this credit.
- 21. **Credit for Donations to the Military Family Relief Fund.** You may qualify for this credit if you made a cash contribution to the Arizona Military Family Relief Fund during the taxable year. Use Form 340 to figure this credit.
- 22. **Renewable Energy Production Tax Credit.** You may qualify for this credit if you produced electricity using renewable energy resources. Use Form 343 to figure this credit.
- 23. **Solar Liquid Fuel Credit.** You may qualify for this credit if you incurred expenses for research and development costs associated with solar liquid fuel. Use Form 344 to figure this credit
- 24. **Credit for New Employment.** For taxable years beginning from and after June 30, 2011, you may qualify for this credit if your business had a net increase in qualified employment positions. Use Form 345 to figure this credit.
- 25. Additional Credit for Increased Research Activities for Basic Research Payments. You may qualify for this credit for qualified basic research payments for research conducted in Arizona. Approval by the Department of Revenue is required prior to claiming this credit. Use Form 346 to figure this credit.
- 26. Credit for Qualified Health Insurance Plans. You may qualify for this credit if your business provided qualified health insurance plans or made contributions to health savings accounts (HSA) for its employees who are Arizona residents. Use Form 347 to figure this credit.
- 27. Credit for Contributions to Certified School Tuition Organization (for the amounts that exceed the allowable credit on AZ Form 323). You many qualify for this credit if you made contributions to school tuition organization(s) that exceed the allowable credit amount on AZ Form 323. Use Form 348 to figure this credit.
- 28. Credit for Renewable Energy Investment & Productions for Self-Consumption by Manufactures. You may qualify for this tax credit if you made investment

in new renewable energy facilities that produce energy for self-consumption using renewable energy resources if the power will be used primarily for manufacturing. Use Form 351 to figure this credit.

Compute your credit on the appropriate form. Then complete Arizona Form 301 and enter the amount from Form 301, Part 2, line 72. The amount on line 59 cannot reduce your tax below zero. These credits are not refundable credits.

Include Form 301 along with any supporting documents with your return.

#### Line 60 - Balance of Tax

Subtract line 59 from line 58. If line 59 is more than line 58, enter zero on line 60.

### Totaling Payments and Refundable Credits

#### Line 61 - 2014 Arizona Income Tax Withheld

Enter the Arizona income tax withheld shown on the Form(s) W-2 from your employer. Do not include income taxes withheld by any other state. Include the Form(s) W-2 with your return.

### Line 62 - Arizona Estimated Tax Payments for 2014 and Amount Applied From 2013 Return

Use this line if you did one of the following.

- Made estimated income tax payments to Arizona for 2014.
- 2. Applied any of your refund from your 2013 Arizona return to 2014 estimated taxes for Arizona.

Enter the total amount paid and/or applied to 2014 taxes.

NOTE: If you made joint Arizona estimated payments for 2014, but are filing separate 2014 Arizona income tax returns, see Arizona Department of Revenue Income Tax Ruling ITR 02-3 at www.azdor.gov.

### Line 63 - 2014 Arizona Extension Payment (Arizona Form 204)

Use this line to report the payment you sent with your extension request or the electronic extension payment you made using www.AZTaxes.gov.

### Line 64 - Other Refundable Credits

Enter the total of refundable credits you are claiming from any of the following

- Form 308-I, Credit for Increased Research Activities Individuals,
- Form 342, Credit for Renewable Energy Industry.
- Form 349, Credit for Qualified Facilities

If you enter an amount on this line, be sure you check the box or boxes to show which credits you are claiming. Also, be sure to include the credit form with your return.

### Credit for Increased Research Activities - Individuals (Form 308-I)

A portion of this credit may be refundable. You may qualify for the refundable increased research activities credit if you incurred qualified research expenses for research conducted in Arizona. For more information about this credit, and to see whether you may claim a partial refund of this credit, see Arizona Form 308-I.

You must include a copy of your "Certificate of Qualification" from the Arizona Commerce Authority, Form 301 and Form 308-I with your return to claim this credit.

If you are claiming a refund of the increased research activities credit from Form 308-I, enter the amount from Form 308-I, Part 4, line 31.

#### **Credit for Renewable Energy Industry (Form 342)**

You may qualify for the refundable credit for renewable energy industry if you expanded or located a qualified renewable energy operation in Arizona. The tax credit is refundable in five equal installments. Pre-approval and post-approval are required through the Arizona Commerce Authority. For more information about this credit, see Arizona Form 342.

You must include a copy of your "Certificate of Qualification" from the Arizona Commerce Authority, and Form 342 with your return to claim this credit.

If you are claiming the renewable energy industry credit, from Form 342, enter the amount from Form 342, Part 6, line 18.

#### Credit for Qualified Facilities (Form 349)

You may qualify for the refundable qualified facilities credit if you expanded or located a qualified facility in Arizona. This credit is refundable in five equal installments. Preapproval and post-approval are required through the Arizona Commerce Authority. For more information about this credit, see Arizona Form 349.

You must include a copy of your "Certificate of Qualification" from the Arizona Commerce Authority and Form 349 with your tax return to claim this credit. If you are claiming a refund of the qualified facilities credit from Form 349, enter the amount from Form 349, Part 6, line 18, here.

If you are claiming more than one of the refundable tax credits, check the appropriate boxes and add the amounts from the credit forms together and enter the total on line 64. You may use the table below to figure the amount to enter on line 64.

**NOTE:** If you are claiming more than one of the refundable tax credits, add the amounts from the credit forms together and enter the total on line 64. You may use the following table to figure the amount to enter on line 64.

	2014 - Refundable Credit Wo	orksheet
1.	Enter the refundable credit from Form 308-I, Part 4, line 31.	
2.	Enter the refundable credit from Form 342, Part 6, line 18.	
3.	Enter the refundable credit from Form 349, Part 6, line 18.	
4.	Add the amounts on lines 1 through 3. Enter the total here and on line 64.	

### Line 65 - Total Payments and Refundable Credits

Line 65 is the total payments and refundable credits claimed. Add lines 61 through 64. Enter the total on line 65, if you are not claiming the following refundable credit.

#### Arizona's Claim of Right Provision

If you computed your 2014 tax under Arizona's claim of right provisions do the following.

- 1. Write "A.R.S. § 43-1029" and the amount of the prior year tax reduction in the space to the left of your total payment amount.
- 2. Include the credit for the prior year tax reduction in the total entered on line 65.
- 3. Include a schedule explaining the amounts repaid and the computation of the prior year tax reduction.

For more information on Arizona's claim of right provisions, see income tax procedure, ITP 95-1.

### **Figuring Your Tax Due or Overpayment**

#### Line 66 - Tax Due

If line 60 is more than line 65, you have tax due. Subtract line 65 from line 60. Skip lines 67, 68 and 69.

### Line 67 - Overpayment

If line 65 is more than line 60, subtract line 60 from line 65. Complete lines 68 and 69.

### Line 68 - Amount of Line 67 to Apply to 2015 Tax

If you want all or part of your refund applied to next year's Arizona estimated taxes, enter that amount.

**NOTE:** If you apply any of the amount shown on line 67 to 2015, you cannot use that amount to pay any tax that is later found to be due for 2014. You also may not claim a refund for that amount until you file your 2015 return.

### **Line 69 - Balance of Overpayment**

Subtract line 68 from line 67 to determine your overpayment balance before voluntary gifts and any estimated payment penalty and/or long-term health care savings account withdrawal penalty.

### **Making Voluntary Gifts**

You can make voluntary gifts to each of the funds shown below. A gift will reduce your refund or increase the amount due with your return.

**NOTE:** If you make a gift, you cannot change the amount of that gift later on an amended return.

### Line 70 - Solutions Teams Assigned to Schools Fund

You may give some or all of your refund to the Solutions Teams Assigned to Schools Fund. You may also give more than your entire refund. If you send in additional money with your return, include that amount on line 86. Enter the amount you want to donate on line 70.

Gifts go to the Arizona Assistance for Education Fund. The Arizona Board of Education will distribute money to the Arizona Department of Education to fund solutions teams assigned to schools.

### Line 71 - Arizona Wildlife Fund

You may give some or all of your refund to the Arizona Wildlife Fund. You may also give more than your entire refund. If you send in additional money with your return, include that amount on line 86. Enter the amount you want to donate on line 71.

Your gift to the Arizona Wildlife Fund helps protect wildlife in the state. Many species like bald eagles, Apache trout and black-footed ferrets benefit from your gifts to this fund. Gifts are also used to improve areas for watching wildlife statewide.

### **Line 72 - Child Abuse Prevention Fund**

You may give some or all of your refund to the Arizona Child Abuse Prevention Fund. You may also give more than your entire refund. If you send in additional money with your return, include that amount on line 86. Enter the amount you want to donate on line 72.

Gifts go to the Arizona Child Abuse Prevention Fund. This fund provides financial aid to community agencies for child abuse prevention programs.

### **Line 73 - Domestic Violence Shelter Fund**

You may give some or all of your refund to the Domestic Violence Shelter Fund. You may also give more than your entire refund. If you send in additional money with your return, include that amount on line 86. Enter the amount you want to donate on line 73.

Gifts go to the Domestic Violence Shelter Fund. This fund provides financial aid to shelters for victims of domestic violence.

### Line 74 - Political Gift

You may give some or all of your refund to a political party. You may also give more than your entire refund. If you send in additional money with your return, include that amount on line 86. Enter the amount you want to donate on line 74. If you donated to a political party, complete line 81.

Gifts go to one of the following political parties.

- Americans Elect
- Democratic
- Libertarian
- Republican
- Arizona Green Party

#### Line 75 - National Guard Relief Fund

You may give some or all of your refund to the National Guard Relief Fund. You may also give more than your entire refund. If you send in additional money with your return, include that amount on line 86. Enter the amount you want to donate on line 75.

Gifts go to the National Guard Relief Fund. This fund provides financial aid to families of Arizona National Guard members when the National Guard member is placed on active duty and is serving in a combat zone.

### Line 76 - Neighbors Helping Neighbors Fund

You may give some or all of your refund to the Neighbors Helping Neighbors Fund. You may also give more than your entire refund. If you send in additional money with your return, include that amount on line 86. Enter the amount you want to donate on line 76.

Gifts go to the Neighbors Helping Neighbors Fund. This fund provides eligible recipients with emergency aid in paying energy utility bills and conserving energy.

### Line 77 - Special Olympics Fund

You may give some or all of your refund to the Special Olympics Fund. You may also give more than your entire refund. If you send in additional money with your return, include that amount on line 86. Enter the amount you want to donate on line 77.

Gifts go to the Special Olympics Fund. This fund helps provide programs of the Arizona Special Olympics.

### Line 78 - Veterans' Donations Fund

You may give some or all of your refund to the Veterans' Donations Fund. You may also give more than your entire refund. If you send in additional money with your return, include that amount on line 86. Enter the amount you want to donate on line 78.

Gifts go to the Veterans' Donations Fund, which may be used for veterans in Arizona.

### Line 79 - I Didn't Pay Enough Fund

You may give some or all of your refund to the I Didn't Pay Enough Fund. You may also give more than your entire refund. If you send in additional money with your return, include that amount on line 86. Enter the amount you want to donate on line 79.

Gifts that you make to the I Didn't Pay Enough Fund will aid the state by going to the Arizona general fund.

### Line 80 - Sustainable State Parks and Roads Fund

You may give some or all of your refund to the Sustainable State Parks and Roads Fund. You may also give more than your entire refund. If you send in additional money with your return, include that amount on line 86. Enter the amount you want to donate on line 80.

Gifts that you make to the Sustainable State Parks and Roads Fund will aid the state to operate, maintain and make capital improvements to buildings, roads, parking lots, highway entrances and any related structure used to operate state parks.

### Line 81 - Political Party

If you entered an amount on line 79, check the box for the political party to which you wish to give. Select only one party. If you do not select a political party, the department will return the amount on line 74.

#### Line 82 -

- Estimated Payment Penalty
- Arizona Long-Term Health Care Savings Account Withdrawal Penalty

### **Estimated Payment Penalty**

**NOTE:** Do not complete Arizona Form 221, Underpayment of Estimated Tax by Individuals, if the amount on Form 140NR, line 61 is more than the amount on Form 140NR, line 60. If the amount on Form 140NR, line 61, is more than the amount on Form 140NR, line 60, skip line 82, unless you must report an Arizona Long-Term Health Care Savings Account penalty.

You must have made Arizona estimated income tax payments during 2014 if:

Your filing status is:	AND Your Arizona gross income for 2013 was greater than:	AND Your Arizona gross income for 2014 exceeded:
Married Filing Joint	\$150,000	\$150,000
Single	\$75,000	\$75,000
Head of Household	\$75,000	\$75,000
Married Filing Separate	\$75,000	\$75,000

If you report as a farmer or fisherman for federal purposes, you were not required to make estimated payments during 2014 if the following apply.

- 1. You are a calendar year filer. You file your Arizona return by March 1, 2015. You pay in full the amount stated on your return as owed.
- You are a fiscal year filer. You file your Arizona return by the first day of the third month after the end of your fiscal year. You pay in full the amount stated on your return as owed.

### If the above applies, check box 832 on line 83 and do not complete Form 221.

An individual who fails to make the required estimated payments is subject to penalty on any estimated tax payment that is late or underpaid.

Complete and include Form 221, *Underpayment of Estimated Tax by Individuals*, to determine if any penalty is due. Enter the total penalty from Form 221.

### Arizona Long-Term Health Care Savings Account (AZLTHSA) Withdrawal Penalty

You must pay a withdrawal penalty if you made a long-term health care savings account withdrawal during 2014 for purposes other than to pay for qualified long-term health care expenses. *Long-term health care expense* means any expense you paid for long-term health care costs, including the following:

- expenses for skilled nursing care
- expenses for home health care
- personal care or supportive services due to the loss of some capacity for self-care based on a chronic illness or condition

The penalty is equal to 10% (.10) of the withdrawal. You must remit this penalty with your income tax return filed for the year in which you made the withdrawal.

Multiply the amount of your withdrawal subject to penalty by 10% (.10). Enter the result.

### Line 83 - Box 831 through Box 834

**Box 831:** check if any of the following applies to you.

- 1. You checked the box on line 1 of Form 221.
- 2. You completed the annualized income worksheet on Form 221.
- 3. You elected to be treated as a nonresident alien on your federal income tax return. You made three estimated payment installments. Your first installment equaled 50% of the total of all of your required installments.

**Box 832:** check if you are an individual who for federal purposes reports as a farmer or fisherman.

**Box 833:** check if you completed and are including Form 221.

**Box 834:** check if you included an Arizona long-term HSA penalty on line 82.

#### Line 84 -

Add lines 70 through 80 and 82. Enter the total

### **Figuring Your Refund or Tax Due**

### Line 85 - Refund

Subtract line 84 from line 69. Enter your refund on line 85 and skip line 86. If less than zero, enter amount owed on line 86.

If you owe money to any Arizona state agency, court, county, incorporated city or town and certain federal

agencies, your refund may go to pay some of the debt. If so, the department will let you know by letter.

**Tax Tip:** If you change your address before you get your refund, let the department know. Write to: Refund Desk, Arizona Department of Revenue, PO Box 29216, Phoenix, AZ 85038-9216. Include your SSN in your letter.

### **Direct Deposit of Refund**

Complete the direct deposit line if you want us to directly deposit the amount shown on line 85 into your account at a bank or other financial institution (such as a mutual fund, brokerage firm or credit union) instead of sending you a check.

**NOTE:** Check the box on line 85A if the direct deposit will ultimately be placed in a foreign account. If you check box 85A, do not enter your routing or account numbers. If this box is checked, we will not direct deposit your refund. We will send you a check instead.

### Why Use Direct Deposit?

- You will get your refund fast even faster if you e-file!
- Payment is more secure since there is no check to get lost.
- It is more convenient. No trip to the bank to deposit your check.
- Saves tax dollars. A refund by direct deposit costs less to process than a check.

**NOTE:** We are not responsible for a lost refund if you enter the wrong account information. Check with your financial institution to get the correct routing and account numbers and to make sure your direct deposit will be accepted.

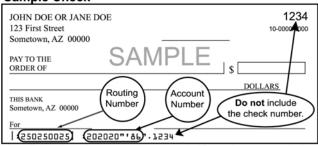
### **Routing Number**

### MAKE SURE YOU ENTER THE CORRECT ROUTING NUMBER.

The routing number must be nine digits. The first 2 digits must be 01 through 12 or 21 through 32. Otherwise, the direct deposit will be rejected and a check will be sent instead. On the sample check below, the routing number is 250250025.

Your check may state that it is payable through a financial institution different from the one at which you have your checking account. If so, **do not** use the routing number on that check. Instead, contact your financial institution for the correct routing number to enter here.

Sample Check



Note: The routing and account numbers may be in different places on your check.

#### **Account Number**

### MAKE SURE YOU ENTER THE CORRECT ACCOUNT NUMBER.

The account number can be up to 17 characters (both numbers and letters). **DO NOT** include hyphens, spaces or

special symbols. Enter the number from left to right and leave any unused boxes blank. On the sample check, the account number is 20202086. Be sure **not** to include the check number.

**NOTE**: If the direct deposit is rejected, a check will be sent instead.

#### Line 86 - Amount Owed

Add lines 66 and 84. Enter the amount you owe on line 86. If you are making voluntary donations on lines 70 through 80 in excess of your overpayment, enter the difference on line 86. You may pay only with a check, electronic check, money order, or credit card.

### Check or money order

**NOTE:** Include your check with your return. Please do not send cash.

Make your check payable to Arizona Department of Revenue. Write your SSN and tax year on the front of your check or money order.

The department cannot accept checks or money orders in foreign currency. You must make payment in U.S. dollars.

### Electronic payment from your checking or savings account

You can make an electronic payment from your checking or savings account to pay your balance due for 2014. There is no fee to use this method. To make an electronic payment, go to www.AZTaxes.gov and click on the "Make a Payment" link. The "E-Check" option in the "Payment Method" drop-down box will debit the amount from the checking or savings account that you specify. If you make an electronic payment from your checking or savings account, you will receive a confirmation number. Please keep this confirmation number as proof of payment.

**NOTE:** You may not make an electronic payment from your checking or savings account if the payment will ultimately be coming from a foreign account. In this case, you must pay by check or money order.

### Credit card payment

You can pay with your Discover, MasterCard, Visa, or American Express credit card. Go to www.AZTaxes.gov and click on the "Make a Payment" link and choose the credit card option. This will take you to a third party vendor site (provider). The provider will charge you a convenience fee based on the amount of your tax payment. The provider will tell you what the fee is during the transaction; you will have the option to continue or cancel the transaction. If you complete the credit card transaction, you will receive a confirmation number. Please keep this confirmation number as proof of payment.

### **Installment Payments**

If you cannot pay the full amount shown on line 86 when you file, you may ask to make monthly installment payments. To make this request, complete Arizona Form 140-IA and mail the completed form to the address on the Form 140-IA. **Do not mail Form 140-IA with your income tax return.** You may obtain Arizona Form 140-IA from our website.

If you cannot pay the full amount shown on line 86, you will be charged interest and may be charged a late payment penalty on the tax not paid by April 15, 2015.

To limit the interest and penalty charges, pay as much of the tax as possible when you file.

### Sign Your Return

You must sign your return. If married filing a joint return, both you and your spouse must sign even if only one had income. Form 140NR is not considered a valid return unless you sign it. The department cannot send a refund check without proper signatures on the return.

### **Instructions Before Mailing**

- DO NOT STAPLE YOUR RETURN. DO NOT STAPLE ANY DOCUMENTS, SCHEDULES OR PAYMENT TO YOUR RETURN.
- Make sure your **NAME** is on the return.
- Make sure your **SSN** is on your return.
- Be sure you enter your daytime telephone number in the space provided on the front of your return.
- Check to make sure that your math is correct. A math error can cause delays in processing your return.
- If claiming **dependent** exemptions, write the number of dependents claimed on the **front** of the return. On page 1 (and page 3, if needed) of the return, write each dependent's name, SSN, relationship, and the number of months that he or she lived in your home.
- Check the boxes to make sure you filled in all required boxes.
- If you requested a filing extension, make sure that you check box 82F on page 1 of the return.
- Sign your return and have your spouse sign, if filing jointly.
- Write your SSN and tax year on the front of your check. The Department of Revenue may charge you \$25 for a check returned unpaid by your financial institution.
- Include all required documents. Place these documents to the back of your return. Documents you must include with your return are those items listed in numbers 1 through 4 below.
- I. Include Form(s) W-2 after the last page of your return.
- 2. Include Arizona Form 301, applicable credit forms, and your own schedules after page 2 of your return. If itemizing, include these forms after your Arizona Schedule A (NR) and your federal Schedule A.
- 3. If claiming a credit for taxes paid to another state or country include a copy of the other state's or country's filed return.
- 4. If you itemize, be sure to include Arizona Schedule A (NR) and a copy of the federal Schedule A. Include the Arizona Schedule A (NR) and the federal Schedule A directly after page 2 of your return. Include other forms and schedules behind the Schedules A.
- Do not include correspondence with your return.

### Filing Your Return

Before you mail your return, make a copy of your return. Also, make a copy of any schedules that you are including with your return. Keep the copies for your records. Be sure that you mail the original and not a copy.

To avoid delays, if you are mailing more than one tax return, please use separate envelopes for each return.

### Where Should I File My Return?

If you are **sending a payment** with this return, mail the return to:

Arizona Department of Revenue PO Box 52016 Phoenix, AZ 85072-2016

If you are **expecting a refund, or owe no tax**, or owe tax but are not sending a payment, mail the return to:

Arizona Department of Revenue PO Box 52138 Phoenix, AZ 85072-2138

### Make sure you put enough postage on the envelope.

The U.S. Post Office must postmark your return or extension request by midnight April 15. A postage meter postmark will not qualify as a timely postmark. *Only a postmark from the U.S. Post Office will qualify.* You may also use certain private delivery services designated by the IRS to meet the "timely mailing as timely filed" rule.

### **How Long to Keep Your Return**

You must keep your records as long as they may be needed for the administration of any provision of Arizona tax law. Generally, this means you must keep records that support items shown on your return until the period of limitations for that return runs out.

The period of limitations is the period of time in which you can amend your return to claim a credit or refund or the department can assess additional tax. A period of limitations

is the limited time after which no legal action can be brought. Usually, this is four years from the date the return was due or filed.

In some cases, the limitation period is longer than four years. The period is six years from when you file a return if you underreport the income shown on that return by more than 25%. The department can bring an action at any time if a return is false or fraudulent, or you do not file a return. To find out more about what records you should keep, see federal Publication 552.

### Where's My Refund

You can check on your refund by visiting www.azdor.gov or www.AZTaxes.gov and clicking on "Where's my refund?" or you may call one of the numbers listed on page 1. Before you call, be sure to have a copy of your 2014 tax return on hand. You will need to know your SSN, your filing status and your 5-digit ZIP Code.

### **Contacting the Department**

Your tax information on file with the department is confidential. If you want the department to discuss your tax matters with someone other than yourself, you must authorize the department to release confidential information to that person.

You may use Arizona Form 285, to authorize the department to release confidential information to your appointee. See Form 285 for details.

Worksheet for Net Long-Term Capital Gain Subtraction for Assets Acquired *After* December 31, 2011

2014Original return 2014 Amended return

	(a)		(b)	(c)	(d)	(e)
	g-Term Capital Gain or (loss) as reported		Total net long-	Net long-term	Net long-term	Net long-term
	ral Schedule D (or other form/schedule)	term capital	capital gains or	capital gains or	capital gains or	
	ided in computation of federal adjusted g	ross	gains or	(losses) included	(losses) included	(losses) included
inco		`	(losses)	in column (b)	in column (c)	in column (c)
	er the total net long-term capital gains or (lose the following forms in each applicable columns to the following forms to the following forms in each applicable columns to the following forms to the		(for all assets)	from Arizona	from assets	from assets
	n the following forms in each applicable colupage 21 for instructions.	111111.		sources	acquired <i>before</i> 1/1/2012	acquired <i>after</i> 12/31/2011
1	Form(s) 8949 Sales and Other				1/1/2012	12/31/2011
1	Dispositions of Capital Assets; and					
	Form(s) 1099-B, Proceeds from Broker					
	and Barter Exchange Transactions, for					
	long-term transactions directly reported					
	on federal Schedule D.	1				
2	Form(s) 4797 Sales of Business Property	2				
3	Form(s) 2439 Notice to Shareholder of	_				
<u> </u>	Undistributed Long-Term Capital Gains	3				
4	Form(s) 6252 Installment Sale Income	4				
5	Form(s) 4684 Casualties and Thefts	5				
6	Form(s) 6781 Gains and Losses from					
7	Sec. 1256 Contracts and Straddles	6 7				
8	Form(s) 8824 <i>Like-Kind Exchanges</i> Partnerships, S corporations, estates, and	/				
0	trusts –from AZ Form 120S Schedule K-					
	1(NR); AZ Form 165 Schedule K-1(NR);					
	and AZ Form 141 Schedule K-1(NR)	8				
9	Form(s) 1099-DIV Dividends and					
	Distributions Distributions	9				
10	Subtotal: for each column, combine the					
	amounts and enter the total.	10				
11	Available long-term capital loss					
	carryover. Enter the amount, if any, in					
10	each applicable column.	11				
12	Subtract line 11 from line 10 and enter	10				
12	the difference in each applicable column.	12				
13	For amounts to enter on line 13, columns					
	(a) through (d), see the worksheet instructions.	13				
14	Net Long-term capital gain or (loss)	1.0				
	included in computation of your					
	federal adjusted gross income. Subtract					
	line 13 from line 12 and enter the					
	difference in each applicable column.					
	• If the amount on line 14, column (e) is a net capital (loss), you do not					
	qualify to take the subtraction.					
	• If the amount on line 14, column (e)					
	is a net capital gain, enter the result					
	on Form 140NR, page 1, line 34. Also enter the amount from line 14,					
	column (c) on Form 140NR, page 1,					
	line 33.	14				

# Instructions for completing the worksheet for the subtraction from Arizona gross income for net long-term capital gain from assets acquired *after* December 31, 2011.

### **Purpose of the Worksheet**

You may subtract a percentage of any net long-term capital gain included in your federal adjusted gross income that is from an investment in an asset acquired after December 31, 2011.

As a nonresident, you may take the allowable subtraction for only those qualified net long-term capital gains that are from Arizona sources.

To take the allowable subtraction, you must know whether the capital gain or (loss) is considered short-term or long-term. Only the net long-term capital gain from assets acquired *after* December 31, 2011, is used in the computation for the subtraction.

For more information about determining whether a gain or (loss) is short term or long term, see federal *Publication 544* at www.irs.gov.

### When Should the Worksheet be Complete?

You *must* complete this worksheet to take the allowable subtraction if you have a net capital gain included in your federal adjusted gross income and the gain includes assets purchased *after* December 31, 2011.

Do *not* complete this worksheet if either of the following applies.

- You do not have any capital gains to report for the current tax year; or
- You do not have any net capital gain from asset(s) acquired after December 31, 2011, to report for the current tax year.

#### **General Instructions**

- 1. Enter your name and social security number as shown on Form 140NR, page 1.
- Check the box if this worksheet is for an original or an amended return.
- 3. Keep this worksheet for your records.

### **Line-by-Line instructions**

### Columns (a) through (e)

- Column (a), lines 1 through 8, lists the federal forms reported on Schedule D. Line 9 identifies the total capital gain distributions reported on Form(s) 1099-DIV.
- Column (b) is the total amount of long-term capital gains or (losses) reported on Schedule D or other forms/schedules.
- **Column** (c) is the amount of long-term capital gains or (losses) included in column (b) from Arizona sources.

- Column (d) is the amount of the long-term capital gains or (losses), included in column (c) for assets acquired *before* January 1, 2012.
- Column (e) is the amount of the long-term capital gains or (losses), included in column (c) for assets acquired *after* December 31, 2011.

### Lines 1 through 8 - Capital Gains or (Losses) Reported on federal Schedule D.

Enter the long-term capital gain or (loss) from the federal form listed that was reported on your federal Schedule D and included in the computation of your federal adjusted gross income.

### **Line 9 - Long-Term Capital Gains or (Losses)**

Enter the long-term capital gain or (loss) reported on Form(s) 1099-DIV and included in your computation of federal adjusted gross income.

**Note:** Some taxpayers are not required to file Schedule D to report certain capital gains or (losses). In these cases, the long-term capital gains or (losses) are reported directly on the taxpayer's income tax return. Enter those items on line 9 of the worksheet.

### Line 10 - Subtotal

For each column, combine the amounts listed on lines 1 through 9 and enter the total.

### Line 11 - Long-Term Capital (Loss) Carryover

If you used a long-term capital loss carryover from previous tax years to reduce your long-term capital gains for the current taxable year, enter the amount used to apply to gains from assets acquired before January 1, 2012, in columns (c) and (d).

#### Line 12 -

Subtract line 11 from line 10 and enter the difference in applicable column.

#### Line 13 -

To determine the amount to enter on line 13, columns (a), (b) and (c); answer the following questions.

Did you take a subtraction for any net capital gain included in federal adjusted gross income for the taxable year derived from investment in a qualified small business on Arizona Form 140NR, page 1, line 36?

- If "No", enter zero on line 13.
- If "Yes", does that amount include any net long-term capital gain from an investment made *after* December 31, 2011?
  - If "No", enter zero on line 13.
  - If "Yes", enter the amount of any net long-term capital gain from an investment made *after* December 31, 2011, and included in the amount subtracted on Arizona Form 140NR, line 36.

## Line 14 - Current Year Net Long-Term Capital Gain or (Loss)

Subtract line 13 from line 12 and enter the difference in each applicable column.

- If the amount on line 14, column (e) is a net capital (loss), you do not qualify to take the subtraction.
- If the amount on line 14, column (e) is a net capital gain, enter the result on Form 140NR, page 1, line 34.

  Also enter the amount from line 14, column (c) on Form 140NR, page 1, line 33.

### 2014 Arizona Tax Tables X and Y For Form 140NR

Table X - Use Table X if your filing status is Single or Married Filing Separate											
	(a)	(b)		(c)		(d)			(e)		<b>(f)</b>
from Fo	ole income rm 140NR, 2, line 55 is:	Enter the amount from Form 140NR, page 2, line 55		Multiply the amount entered in		Enter the result		S	Subtract		Your tax. Round the difference and enter this amount
Over	But Not over			column (b) by							on Form 140NR, page 2, line 56
\$0	\$10,000		X	.0259	=		-		0.00	=	
\$10,000	\$25,000		X	.0288	=		_	\$	29.00	=	
\$25,000	\$50,000		X	.0336	=		_	\$	149.00	=	
\$50,000	\$150,000		X	.0424	=		-	\$	589.00	=	
\$150,000	0 and over		X	.0454	=		-	\$ 1	,039.00	=	

Table `	Table Y - Use Table Y if your filing status is Married Filing Joint or Head of Household									
(	(a)	(b)		(c)		(d)		(e)		<b>(f)</b>
If taxable income from Form 140NR, page 2, line 55 is:		Enter the amount from Form 140NR, page 2, line 55		Multiply the amount entered in		Enter the result		Subtract		Your tax. Round the difference and enter this amount
Over	But Not over			column (b) by						on Form 140NR, page 2, line 56
\$0	\$20,000		X	.0259	=		_	0.00	=	
\$20,000	\$50,000		X	.0288	=		_	\$ 58.00	=	
\$50,000	\$100,000		X	.0336	=		_	\$ 298.00	=	
\$100,000	\$300,000		X	.0424	=		-	\$ 1,178.00	=	
\$300,000	and over		X	.0454	=		-	\$ 2,078.00	=	

# **Available**

Over 100,000 eligible Arizona families failed to Tax Credits receive thousands of dollars in tax credits because they did not file a tax return. You may qualify for these special credits when you file your state and federal taxes.

Tax Year 2014 Federal Earned Income Tax Credit Eligibility Table								
Number of Qualifying Children	Earned Income (less than)	Maximum Credit						
0*	\$14,590 (\$20,020 if MFJ)	\$496						
1	\$38,511 (\$43,941 if MFJ)	\$3,305						
2	\$43,756 (\$49,186 if MFJ)	\$5,460						
3 or more	\$46,997 (\$52,427 if MFJ)	\$6,143						

\*your age 25 - 64

MFJ = Married Filed Jointly

Tax Year 2014 Federal Child Tax Credit Eligibility Table					
Qualifications	Maximum Credit Amount Per Qualifying Child				
Children under the age of 17 years at the end of the 2014 tax year	\$1,000 per child				

Parents and children must have Social Security number or ITIN (Individual Taxpayer Identification Number) to claim credit.

Arizona Family Tax Credit Eligibility Table				
Qualifications	Income			
Eligibility depends on filing status and number of dependents	\$31,000 or less per year			

Arizona Increased Excise Tax Credit Eligibility Table				
Qualifications Income				
Eligibility depends on Arizona residency and filing status	\$25,000 or less per year			

### To Qualify!

You must file your state and federal taxes

### **How To File!**

Get your taxes prepared FREE at one of the community tax assistance sites. The sites will also e-file your taxes; that means a FREE FAST REFUND.

### Where To File!

For locations call	2-1-1 within Arizona
From anywhere	(877) 211-8661
TDD/TTY AZ Relay	(800) 367-8939
Weh Site	www.cir.org

### Earn it! Keep it! Save it!

- Save for a House
- Save for a Car
- Save for a College Education

# You may qualify to file your Federal and Arizona individual income tax returns for FREE!!!

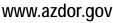


Go to our website at <a href="www.azdor.gov">www.azdor.gov</a> and click on the Free File logo.



BE SURE TO USE WWW.AZDOR.GOV TO ACCESS YOUR PREFERRED SOFTWARE VENDOR TO ENSURE FREE FILING FOR YOUR FEDERAL AND STATE RETURNS.

**Do-It-Yourself using the Internet** 





Arizona wants to reunite you with your unclaimed, lost or forgotten assets.

- · Uncashed payroll, dividend or cashier's checks
- · Stocks, mutual fund accounts, bonds
- · Bank accounts and safe deposit box contents
- Insurance proceeds
- · Court deposits, trust funds, escrow accounts

To find out if we have unclaimed property for you visit our web site www.azunclaimed.gov

State of Arizona Unclaimed Property Unit, (602) 364-0380 Toll Free 1-877-492-9957

Faster refunds when you E-File and select the Direct Deposit option!





Free Federal and State Tax
Preparation for taxpayers who are:

- Elderly
- Americans with Disabilities
- Low Income

For Locations, call 211 or go to www.cir.org



### DO YOU QUALIFY FOR AN ARIZONA TAX CREDIT?

Up to \$100

You may claim the **FAMILY TAX CREDIT** if:

- your income is \$31,000 or less for Married Filing Joint
- your income is \$26,575 or less for Head of Household
- your income is \$10,000 or less for Single

**UP TO \$240** 

You may claim the INCREASED EXCISE TAX CREDIT if:

- you are an Arizona resident
- you are not claimed as a dependent by any other taxpayer
- your federal adjusted gross income was \$ 25,000 or less (\$12,500 if single)
- you were not sentenced for at least 60 days of 2014 to a county, state or federal prison

PRESORTED STANDARD U.S. POSTAGE

### **PAID**

ARIZONA DEPARTMENT OF REVENUE

### **CONTENTS 140NR**

CREDITS	
Credits from Form 301	13
Credit for taxes paid to	13
another state or country	13
	-0
DEDUCTIONS	
Itemized deductions	12
Standard deduction	12
EXEMPTIONS	
Age 65 or over	5
Blind	5
Children and	
other dependents	5
Personal	2, 13
FILING INFORMATION	
Do you have to file	1
Estimated tax	3, 4
Filing extensions	2
Penalties and interest	3
When to file	2
Where to file	19
FILING STATUS	
All filing statuses	4, 5
INCOME	
Additions to income	7
Federal adjusted gross income	6
Subtractions from income	8, 9
TAX TABLES	
Tables X and Y	23

### QUICK AND EASY ACCESS TO TAX HELP AND FORMS

**PERSONAL COMPUTER** 

You may use a personal computer and modem to get the forms and information you need. Here is a sample of what you

will find when you visit our web site at www.azdor.gov:

- · Forms and Instructions
- Brochures
- Tax Rulings and Procedures
- Other General Tax Information

### **WALK-IN SERVICE**

You may get forms and information at any of our offices.



We have offices at the following locations:

#### Phoenix

1600 West Monroe St.

### **Easy Valley**

1840 South Mesa Drive Building 1352

#### **Tucson**

400 West Congress



Phoenix.....(602) 255-3381 Toll-free from area codes 520 and 928..... (800) 352-4090

> Reasonable accommodations for any person with a disability can be made.

### **Did You Know?**

Tax software does all the hard work for you! The software:

- Calculates Tax
- · Does the Math
- · Selects Forms and Schedules
- Makes Complex Returns Simple
- Checks for Errors Before You File
- . E-Files the IRS and AZ Returns at the same time
- · Gives Proof of E-Filing

www.azdor.gov

For details & eligiblity

FREE E-File **Available**