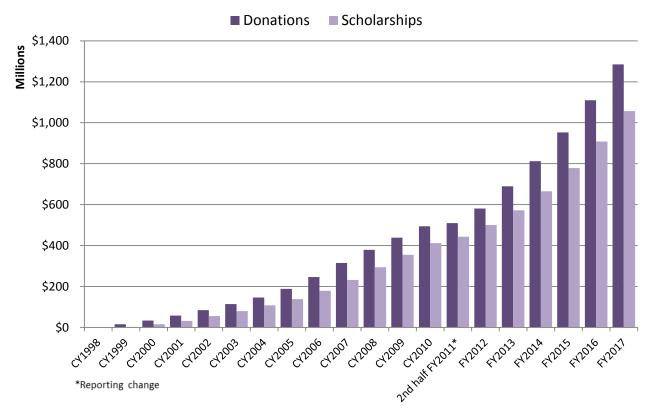
# SCHOOL TUITION ORGANIZATION INCOME TAX CREDITS IN ARIZONA SUMMARY OF ACTIVITY: FY2016/2017

Arizona provides four income tax credits for taxpayer donations to certified school tuition organizations (STOs) for the purpose of providing scholarships to students to attend Arizona private schools. Two credits are for donations made by individual taxpayers (original and switcher)<sup>1</sup> and two credits are for corporate donations (low-income and disabled/displaced)<sup>2</sup>. Corporate donations can be claimed as a tax credit against either the corporate income tax or the insurance premium tax. The tax credit programs have various start dates: the original individual tax credit program began in 1998, the low-income corporate program began in 2006, the disabled/displaced program began in 2009 and the switcher individual program began in 2012.

# **Growth of All STO Tax Credit Programs**



#### **TOTAL DONATIONS – ALL CREDIT PROGRAMS**

Bou out to a Voca	Original Individual	Switcher Individual	Low-Income Corporate	Disabled- Displaced Corporate	Tatal Danation
Reporting Year	Donations	Donations	Donations	Donations	Total Donations
CY1998	\$1,815,798				\$1,815,798
CY1999	\$13,781,341				\$13,781,341
CY2000	\$17,701,284				\$17,701,284
CY2001	\$24,897,444				\$24,897,444
CY2002	\$26,512,683				\$26,512,683
CY2003	\$29,444,972				\$29,444,972

<sup>&</sup>lt;sup>1</sup> A.R.S. §§ 43-1089 and 43-1089.03

 $<sup>^{2}</sup>$  A.R.S. §§ 20-224.06 and 20-224.07 or A.R.S. §§ 43-1089.04, 43-1183 and 43-1184

**TOTAL DONATIONS – ALL CREDIT PROGRAMS (continued)** 

	Original	Switcher	Low-Income	Disabled- Displaced	
Reporting Year	Individual Donations	Individual Donations	Corporate Donations	Corporate Donations	Total Donations
CY2004	\$31,846,494				\$31,846,494
CY2005	\$42,196,206				\$42,196,206
CY2006	\$51,012,326		\$7,260,800		\$58,273,126
CY2007	\$54,304,968		\$14,258,000		\$68,562,968
CY2008	\$55,260,728		\$9,122,121		\$64,382,849
CY2009	\$50,916,897		\$7,285,284	\$781,000	\$58,983,181
CY2010	\$43,163,214		\$11,123,657	\$956,880	\$55,243,751
2nd half FY2011 <sup>3</sup>	\$12,818,405		\$2,301,803	\$770,000	\$15,890,208
FY2012	\$51,918,033	\$23,975	\$19,135,987	\$283,000	\$71,360,995
FY2013	\$54,794,058	\$19,891,765	\$29,858,865	\$3,505,350	\$108,050,038
FY2014	\$58,129,582	\$26,060,133	\$35,831,808	\$2,925,845	\$122,947,368
FY2015	\$61,740,114	\$30,760,244	\$42,998,170	\$5,031,920 <sup>4</sup>	\$140,530,448
FY2016	\$65,436,399	\$35,522,660	\$51,597,869 <sup>5</sup>	\$5,000,000	\$157,556,928
FY2017	\$68,649,049	\$39,384,320	\$61,907,365	\$5,000,000	\$174,940,734
TOTAL	\$816,339,995	\$151,643,097	\$292,681,729	\$24,253,995	\$1,284,918,816

# **TOTAL SCHOLARSHIPS – ALL CREDIT PROGRAMS**

	Original	Switcher	Low-Income	Disabled- Displaced	
	Individual	Individual	Corporate	Corporate	Total
Reporting Year	Scholarships	Scholarships	Scholarships	Scholarships	Scholarships
CY1998	\$103,790				\$103,790
CY1999	\$2,196,734				\$2,196,734
CY2000	\$13,561,981				\$13,561,981
CY2001	\$16,484,958				\$16,484,958
CY2002	\$22,826,746				\$22,826,746
CY2003	\$24,428,197				\$24,428,197
CY2004	\$28,025,083				\$28,025,083
CY2005	\$30,863,153				\$30,863,153
CY2006	\$40,594,978		\$49,380		\$40,644,358
CY2007	\$48,561,687		\$4,597,823		\$53,159,510
CY2008	\$54,205,394		\$7,615,639		\$61,821,033
CY2009	\$52,126,882		\$7,849,824	\$625,335	\$60,602,041
CY2010	\$47,333,628		\$9,259,078	\$715,424	\$57,308,130
2 <sup>nd</sup> half of FY2011	\$27,881,253		\$3,300,990	\$66,837	\$31,249,080
FY2012	\$45,209,410		\$11,294,842	\$583,865	\$57,088,117
FY2013	\$48,873,359	\$4,681,192	\$17,556,127	\$731,231	\$71,841,909
FY2014	\$49,608,573	\$17,561,278	\$24,148,068	\$1,611,469	\$92,929,388
FY2015	\$54,655,984	\$24,261,494	\$31,006,331	\$3,581,873	\$113,505,682
FY2016	\$53,822,486	\$28,213,775	\$42,884,049	\$4,370,439	\$129,290,749
FY2017	\$58,005,669	\$32,990,297	\$51,751,384	\$5,750,839	\$148,498,189
TOTAL	\$719,369,945	\$107,708,036	\$211,313,535	\$18,037,312	\$1,056,428,828

<sup>&</sup>lt;sup>3</sup> The reporting period was changed from calendar year to fiscal year. For FY11, the first 6 months of donations was included in CY10 figures.

<sup>&</sup>lt;sup>4</sup> Total donations reported for FY15 were greater than the cap due to monies received at the end of FY14 approved under the FY14 cap that were not deposited until FY15.

<sup>&</sup>lt;sup>5</sup> Total donations reported for FY16 were greater than the cap due to a transfer of STO close-out monies from FY15.

#### **SCHOOL TUITION ORGANIZATIONS**

Arizona law requires an STO to be certified by the Arizona Department of Revenue (ADOR) before it can begin collecting donations for tax credits. Separate individual and corporate certifications are required for an STO to collect donations from individual taxpayers and from corporation taxpayers. Table 1 (pg. 5) lists all STOs which were certified to collect individual and/or corporate donations during FY2017 and their initial certification date. A total of 68 STOs were certified to accept individual and/or corporate tax credit donations during FY2017. Five STOs dissolved in FY2017.

STOs are required by statute to report the names, job titles and salaries of the three highest-paid employees. Of the STOs certified in FY2017, 43 (or 63%) were staffed by volunteers (two STOs did not submit an annual report). Table 1 (pg. 5) identifies the 25 STOs that reported salaries.

The STOs used 30 CPA firms to audit or review their FY2016<sup>6</sup> donation and scholarship activity, paying them \$352,067 in fees. The audit or review cost is listed for each STO in Table 1 (pg. 5). STOs paid as little as \$250 and as much as \$20,000 for their audit or review. These costs include audits or reviews for both individual and corporate receipts if the STO participated in both programs. If an STO did not receive donations during the fiscal year or in a prior fiscal year, an audit or review is not required.

STOs can allow individual donors to make recommendations when donating (although Arizona law prohibits STOs from awarding scholarships solely on the basis of donor recommendations). In FY2017, 33 of the 62 STOs certified to accept individual donations reported accepting donations with recommendations. This information is summarized in Table 1 (pg. 5).

#### CY1998 – FY2017 Donations and Scholarships by STO for All Credit Programs

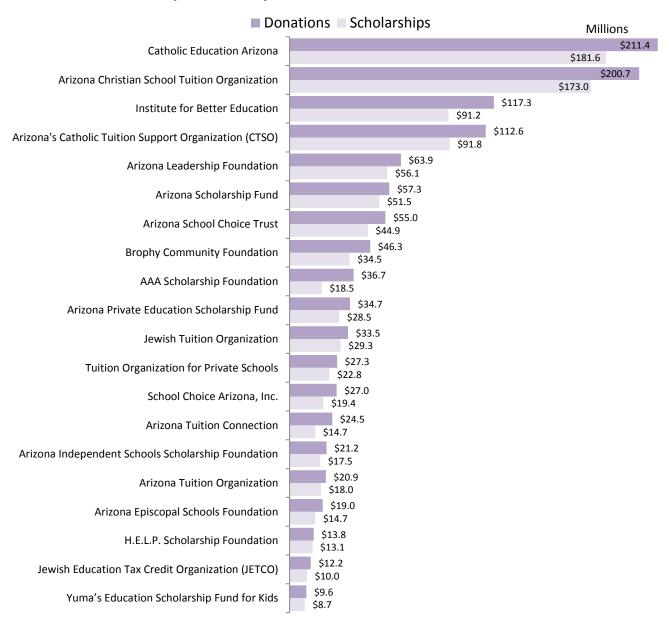
Table 2 (pg. 8) shows every organization that has received donations, with the total received by credit type, since 1998. The STOs that are highlighted are no longer operational.

- Since 1998, Catholic Education Arizona has received the largest sum of donations from all four programs totaling \$211.4 million or 16% of all donations.
- In FY2017, Arizona Christian School Tuition Organization, Inc. received the largest sum of donations from all four programs totaling \$22.0 million or 13% of all donations.
- Since 1998, Catholic Education Arizona has paid the most in individual and corporate scholarships at \$181.6 million, or 17% of all scholarships.
- In FY2017, Arizona Christian School Tuition Organization, Inc. paid the most in scholarships for all four programs at \$17.8 million or 12% of all scholarships. Note that Table 2 does not include future allocated scholarships.

The following chart shows the top 20 STOs by total donations received from CY1998 through FY2017 along with their total scholarships awarded.

<sup>&</sup>lt;sup>6</sup> STOs pay for the audit or review in the year following the fiscal year for which the audit or review was completed. FY2016 audits and reviews were paid for in FY2017, the cost of which was reported on the FY2017 annual reports.





# **Reserving Scholarships for Students in Future Years**

STOs are required to allocate at least 90% of their tax credit donations to provide scholarships in each of the four donation programs. Tax credit donations received in a fiscal year must be allocated to scholarships within the following two fiscal years. Allocate means to both award scholarships in the current year and to reserve money for an award for the following year or a future multiyear scholarship for a specific student. In FY2017, STOs reported reserving \$78.7 million in total from the four programs for specific students in future years. It should be noted that a portion of the reserved future year awards reported by STOs may be for scholarships to be awarded in the upcoming academic year. The breakdown of future reserved scholarships for each tax credit program by STO is included in the corresponding FY2017 tax credit program tables.

**Table 1**School Tuition Organizations Certified to Receive Tax Credit Donations in FY2017

	Individual	Corporate	Highest F	Paid Employ	ees FY17		Cost of FY16	Accepts Donation
School Tuition Organization	Certified	Certified	Salary 1	Salary 2	Salary 3	CPA for FY17	Audit/Review	Recommendations
123TaxCredit.com	4/25/2017	4/25/2017				not required		Yes
A Degree for Me, Inc.	5/23/2017	5/23/2017				not required		Yes
AAA Scholarship Foundation		12/10/2012	\$60,000	\$51,269	\$48,683	SGCash LLC	\$10,370	
Academic Opportunity of Arizona	12/15/2015	4/15/2014	\$23,000			Ullmann & Company	\$3,250	No
Alumnus Student Tuition Organization	1/27/2015	1/26/2016				Ullmann & Company	\$2,120	No
America's Scholarship Konnection Inc.	4/14/2016	4/14/2016	\$12,000	\$12,000		Atlas CPAs & Advisors, PLLC		Yes
Arizona Adventist Scholarships, Inc.	1/01/2011		\$7,880	\$2,081		Ullmann & Company	\$3,648	Yes
Arizona Christian School Tuition Organization, Inc.	1/01/2011		\$96,000	\$54,701	\$54,460	Romek, Sanders & Co	\$8,250	Yes
Arizona Community Foundation School Tuition Organization	4/02/2013	4/02/2013	\$20,000	\$15,000		Mayer Hoffman McCann	\$18,000	No
Arizona Education and Scholarship Opportunity Program	12/31/2013	12/31/2013				Ullmann & Company	\$5,467	Yes
Arizona Education First	10/31/2014	10/31/2014				Dorothy Reinert CPA, PLLC	\$3,250	
Arizona Education Scholarship Foundation	1/01/2011	9/29/2010	\$54,218			Ullmann & Company	\$1,707	No
Arizona Episcopal Schools Foundation	1/01/2011	7/29/2010				Regier Carr & Monroe	\$13,300	No
Arizona Independent Schools Scholarship Foundation	1/01/2011	7/29/2010				Roberts Alexonis Group	\$6,800	No
Arizona International Academy Scholarship Fund	1/01/2011	6/30/2015				Johnson Lawdahl, PLLC	\$4,400	Yes
Arizona Leadership Foundation		3/09/2011	\$40,000	\$40,000		Semple, Marchal, & Cooper LLP	\$12,499	
Arizona Lutheran Scholarship Organization	1/01/2011	6/01/2016				Ullmann & Company	\$2,988	Yes
Arizona Private Education Scholarship Fund	1/01/2011	7/29/2010	\$93,214	\$56,843	\$45,313	Monica J. Stern	\$10,810	Yes
Arizona Scholarship Fund	Not after 1/27/2017	Not after 1/27/2017	\$75,000	\$24,097	\$22,886	Schmidt Westergard	\$20,000	
Arizona School Choice Trust	1/01/2011	7/29/2010	\$126,042	\$151,398	\$74,147	Ullmann & Company	\$10,632	No
Arizona Tax Credit	8/14/2014	11/05/2015	\$21,500	\$21,500	Ψ' ',' '	Romek, Sanders & Co	\$4,385	Yes
	Not after	Not after	Ψ21,000	Ψ21,000		,	ψ 1,000	100
Arizona Tax Credit for Education	1/30/2017	1/30/2017				not required		
Arizona Tuition Assistance Program	5/10/2017	5/10/2017	A 4 = 0 4 4 =	***	A=0 =0.4	not required		No
Arizona Tuition Connection	2/01/2013	2/01/2013	\$170,417	\$96,250	\$70,534	Fester & Chapman	\$9,000	Yes
Arizona Tuition Organization	1/01/2011	7/29/2010	\$67,442	\$14,799		Monica J. Stern	\$6,625	Yes
Arizona Waldorf Scholarship Foundation	1/01/2011	7/01/2012	40= 000	<b>*</b> 4= = 00	***	Addington & Associates, PLLC	\$5,000	Yes
Arizona's Catholic Tuition Support Organization (CTSO)	1/01/2011	7/29/2010	\$95,000	\$47,500	\$38,000	Beach Fleischman PC	\$11,800	No
Best Student Fund	1/01/2011	7/01/2012			*	Eide Bailly	\$7,300	No
Brophy Community Foundation	1/01/2011	7/29/2010	\$44,377	\$33,661	\$12,736	Tull Forsberg & Olson	\$9,660	No
Catholic Education Arizona	1/01/2011	7/29/2010	\$125,000	\$88,872	\$75,000	Eide Bailly	\$14,200	No
Chabad Tuition Organization	1/01/2011	7/29/2010				Seely, Mullins & Associates	\$2,790	No
Christ Lutheran School Tuition Organization	1/01/2011	7/29/2010				Fester & Chapman	\$9,332	No
Christian Scholarship Foundation	1/01/2011	7/29/2010				Schutte & Hilgendorf	\$2,800	Yes

**Table 1**School Tuition Organizations Certified to Receive Tax Credit Donations in FY2017

	Individual	Corporate	Highest F	aid Employ	ees FY17		Cost of FY16	Accepts Donation
School Tuition Organization	Certified	Certified	Salary 1	Salary 2	Salary 3	CPA for FY17	Audit/Review	Recommendations
Christian Scholarship Fund of Arizona	1/01/2011	7/29/2010				Henry J Fortino	\$1,000	Yes
Cochise Christian School Tuition Organization	1/01/2011	2/24/2011				Scott R. Meyers, CPA inc.	\$2,550	Yes
Corporate Tax Foundation		4/14/2011				Eide Bailly	\$11,200	
Dynamite Montessori Foundation	1/01/2011	8/18/2010				Khalsa McBrearty Accountancy	\$7,372	Yes
Education Liberty Fund	5/15/2015	5/15/2015				Dorothy Reinert CPA, PLLC	\$250	Yes
Financial Assistance for Independent Schools	1/01/2011	7/29/2010				Ullmann & Company	\$3,053	No
Foundation for Corporate Tax Credit		4/15/2011				Roberts Alexonis Group	\$3,350	
Greater Arizona Inc.		6/27/2017				not required		
Independent Schools Corporate Tax Foundation		3/23/2011				Eide Bailly	\$9,300	
Institute for Better Education	1/01/2011	7/29/2010	\$129,283	\$64,035	\$51,048	Romek, Sanders & Co	\$7,717	Yes
Jewish Education Tax Credit Organization (JETCO)	1/01/2011	7/29/2010				HBL CPAs	\$11,004	No
Jewish Tuition Organization	1/01/2011	6/14/2011	\$88,000	\$60,000		Johnson Lawdahl, PLLC	\$9,200	No
Lexington Education Foundation	3/24/2016	6/2/2016				Ullmann & Company	\$2,399	
Life Development Institute Education Fund	1/01/2011	7/29/2010				Ullmann & Company	\$3,030	Yes
Lutheran Education Foundation	1/01/2011	7/29/2010				Ullmann & Company	\$2,040	No
Montessori Scholarship Organization	1/01/2011	7/01/2012	\$10,480	\$5,300	\$3,000	Grass Coffey, & Scharlau, CPAs	\$5,500	Yes
Next Generation School Tuition Organization	7/18/2016	7/18/2016				Ullmann & Company		
Northern Arizona Christian School Scholarship Fund	1/01/2011	10/07/2010	\$9,500			Schutte & Hilgendorf	\$5,530	Yes
Orme Primavera Schools Foundation	1/01/2011					Schutte & Hilgendorf	\$2,700	No
Pappas Kids Schoolhouse Foundation	1/01/2011	8/03/2010	\$58,760			W. Bridgeman, CPA	\$5,495	No
	Not after	Not after						
Pinetop Tuition Support Organization	1/30/2017	1/30/2017	r	not submitted	1	not submitted		
Private School Tuition Fund 123	4/03/2017	4/03/2017				not required		Yes
Scholarships for Educational Excellence Foundation	1/03/2011					Law & Reed CPAs	\$925	Yes
School Choice Arizona, Inc.	1/01/2011	7/29/2010	\$24,383	\$4,436	\$3,847	Romek, Sanders & Co	\$6,610	Yes
School Tuition Association of Yuma	1/01/2011	7/29/2010				R & A CPAs	\$4,450	Yes
Schools With Heart Foundation	1/01/2011					Kevin M. Allen	\$1,350	No
	Not after	Not after						
Shepherd of the Desert Education Foundation	4/30/2017	4/30/2017				Monica J. Stern	\$4,465	
Southern Arizona Foundation for Education-SAFE Lutheran	1/01/2011	4/15/2014				Addington & Associates, PLLC	\$4,000	Yes
Students First Foundation	10/02/2015	9/21/2016				not required		Yes
	Not after							
The Zisel Tovah Foundation	1/17/2017			not submitted	d	not submitted		
Tuition Organization for Private Schools	1/01/2011	7/29/2010	\$70,000	\$25,000		Romek, Sanders & Co	\$6,275	Yes
Valley Tuition Organization	6/01/2016	6/01/2016				James E. Raftery, CPA, PC	\$2,000	Yes

 Table 1

 School Tuition Organizations Certified to Receive Tax Credit Donations in FY2017

	Individual	Corporate	Highest F	Paid Employ	ees FY17		Cost of FY16	<b>Accepts Donation</b>
School Tuition Organization	Certified	Certified	Salary 1	Salary 2	Salary 3	CPA for FY17	Audit/Review	Recommendations
White Mountain Montessori Tuition Support Organization	3/03/2017	3/03/2017				Wilber & Longenbaugh, PLLC		Yes
White Mountain Tuition Support Foundation	1/01/2011	9/02/2010	\$20,715			Wilber & Longenbaugh, PLLC	\$2,500	Yes
Yuma's Education Scholarship Fund for Kids	1/01/2011	7/01/2012				Romek, Sanders & Co	\$6,419	Yes

 Table 2

 Donations and Scholarships by School Tuition Organization CY1998 - FY2017

		Original I	ndividual	Switcher I	ndividual	Low-Income	e Corporate	Disabled/Displ	aced Corporate	TOTA	LS
School Tuition Organization	1 <sup>ST</sup> Year	Donations	Scholarships	Donations	Scholarships	Donations	Scholarships	Donations	Scholarships	Donations	Scholarships
123TaxCredit.com	2017	\$0	\$0	\$0	\$0	\$0	\$0	\$0	\$0	\$0	\$0
A Degree for Me, Inc.	2017	\$0	\$0	\$0	\$0	\$0	\$0	\$0	\$0	\$0	\$0
AAA Scholarship Foundation	2012	\$0	\$0	\$0	\$0	\$33,825,754	\$17,073,698	\$2,887,000	\$1,393,250	\$36,712,754	\$18,466,948
Academic Opportunity of Arizona	2014	\$61,609	\$3,637	\$57,735	\$0	\$66,250	\$0	\$562,500	\$209,931	\$748,094	\$213,568
Alternative Schools Scholarship Fund	2003	\$114,156	\$109,686	\$0	\$0					\$114,156	\$109,686
Alumnus School Tuition Organization	2015	\$33,457	\$5,000	\$24,708	\$7,464					\$58,165	\$12,464
America's Scholarship Konnection Inc.	2016	\$17,466	\$3,022	\$16,131	\$2,200	\$37,000	\$22,400	\$288,000	\$38,863	\$358,597	\$66,485
Arizona Adventist Scholarships, Inc.	1999	\$6,329,569	\$6,111,220	\$391,676	\$317,337	\$2,500	\$2,250	\$0	\$0	\$6,723,745	\$6,430,807
Arizona Christian School Tuition Organization, Inc.	1998	\$171,789,623	\$151,725,558	\$28,913,735	\$21,230,292					\$200,703,358	\$172,955,850
Arizona Community Foundation School Tuition											
Organization	2013	\$594,783	\$306,674	\$425,521	\$190,976	\$4,100,000	\$3,176,791	\$1,280,750	\$1,058,171	\$6,401,054	\$4,732,612
Arizona Education Alliance	2012	\$0	\$0	\$0	\$0					\$0	\$0
Arizona Education and Scholarship Opportunity			·								
Program	2013	\$139,250	\$49,473	\$85,101	\$10,446	\$3,250,000	\$2,332,518	\$0	\$0	\$3,474,351	\$2,392,437
Arizona Education First	2014	\$242,198	\$177,658	\$148,117	\$80,975	\$40,000	\$32,500	\$0	\$0	\$430,315	\$291,133
Arizona Education Scholarship Foundation	2010	\$2,034,286	\$1,399,100	\$1,225,744	\$450,015	\$171,000	\$41,400	\$0	\$0	\$3,431,030	\$1,890,515
Arizona Episcopal Schools Foundation	1999	\$12,708,042	\$11,184,936	\$1,863,743	\$1,234,554	\$4,436,522	\$2,328,066	\$0	\$0	\$19,008,307	\$14,747,556
			. , ,		. , ,					. , ,	
Arizona Independent Schools Scholarship Foundation	1998	\$12,984,868	\$12,131,402	\$2,762,054	\$2,494,291	\$5,479,720	\$2,915,505	\$0	\$0	\$21,226,642	\$17,541,198
Arizona International Academy Scholarship Fund	2001	\$890,781	\$754,999	\$120,968	\$122,632	\$25,000	\$22,500	\$0	\$0	\$1,036,749	\$900,131
Arizona Leadership Foundation	2011					\$54,374,916	\$48,836,152	\$9,525,300	\$7,235,264	\$63,900,216	\$56,071,416
Arizona Lutheran Scholarship Organization	2002	\$2,579,947	\$2,281,554	\$559,289	\$414,468	\$0	\$0	\$0	\$0	\$3,139,236	\$2,696,022
Arizona Native Scholastic and Enrichment Resource											
Foundation	1999	\$402,996	\$277,287	\$0	\$0	\$0	\$0	\$0	\$0	\$402,996	\$277,287
Arizona Private Education Scholarship Fund	1999	\$23,339,499	\$19,386,187	\$7,628,810	\$5,970,303	\$2,569,500	\$2,128,130	\$1,194,200	\$977,329	\$34,732,009	\$28,461,949
Arizona Scholarship Fund	1998	\$51,256,056	\$46,117,009	\$4,922,141	\$4,436,123	\$1,055,491	\$951,320	\$16,800	\$15,746	\$57,250,488	\$51,520,198
Arizona Scholarship & Grants Organization	1999	\$6,775	\$0	\$0	\$0					\$6,775	\$0
Arizona Scholarships & Tuition	1998	\$23,075	\$26,360	\$0	\$0					\$23,075	\$26,360
Arizona School Choice Trust	1998	\$21,073,171	\$19,942,029	\$3,014,071	\$1,862,635	\$28,927,003	\$21,474,706	\$2,030,247	\$1,659,942	\$55,044,492	\$44,939,312
Arizona Tax Credit	2014	\$1,182,677	\$894,797	\$706,937	\$516,988	\$74,000	\$66,600	\$0	\$0	\$1,963,614	\$1,478,385
Arizona Tax Credit for Education	2015	\$0	\$0	\$0	\$0	\$0	\$0	\$0	\$0	\$0	\$0
Arizona Tuition Assistance Program	2017	\$0	\$0	\$0	\$0	\$0	\$0	\$0	\$0	\$0	\$0
Arizona Tuition Connection	2013	\$8,009,765	\$5,704,615	\$5,246,325	\$2,819,998	\$11,183,500	\$6,145,480	\$60,000	\$54,000	\$24,499,590	\$14,724,093
Arizona Tuition Organization	2004	\$17,178,316	\$15,136,734	\$3,673,162	\$2,867,318	\$0	\$0	\$0	\$0	\$20,851,478	\$18,004,051
Arizona Waldorf Scholarship Foundation	2001	\$2,283,911	\$1,948,201	\$447,783	\$312,221	\$150,000	\$133,515	\$0	\$0	\$2,881,694	\$2,393,937
Arizona Youth Education Scholarships	2011					\$135,800	\$122,209	\$0	\$0	\$135,800	\$122,209
Arizona's Catholic Tuition Support Organization						. ,				. ,	. ,
(CTSO)	1999	\$66,568,946	\$58,459,904	\$11,435,831	\$7,969,959	\$33,802,436	\$24,821,507	\$835,500	\$595,109	\$112,642,713	\$91,846,479
Best Student Fund	2001	\$3,122,458	\$2,943,003	\$547,681	\$475,942	\$0	\$0	\$0	\$0	\$3,670,139	\$3,418,945
Bret Reed Freesmeyer Memorial Scholarship Fund	2001	\$426,736	\$492,962	\$0	\$0					\$426,736	\$492,962
Brophy Community Foundation	1998	\$18,366,684	\$15,723,863	\$4,301,302	\$2,990,632	\$23,620,900	\$15,778,697	\$0	\$0	\$46,288,886	\$34,493,192
Carden Schools Scholarship Fund	1998	\$57,980	\$55,067	\$0	\$0	. ,,	. , .,	7-	, -	\$57,980	\$55,067
Catholic Education Arizona	1998	\$153,356,409	\$139,178,403	\$24,481,017	\$16,946,714	\$33,565,009	\$25,436,510	\$0	\$0	\$211,402,435	\$181,561,627
Chabad Tuition Organization	2000	\$2,484,038	\$2,202,523	\$552,206	\$507,084	\$500	\$450	\$0	\$0	\$3,036,744	\$2,710,057

Highlighted STOs are no longer operational.

 Table 2

 Donations and Scholarships by School Tuition Organization CY1998 - FY2017

	0.7		<u>ndividual</u>	Switcher I	ndividual	Low-Income		Disabled/Displ	aced Corporate	TOTA	
School Tuition Organization	1 <sup>ST</sup> Year	Donations	Scholarships	Donations	Scholarships	Donations	Scholarships	Donations	Scholarships	Donations	Scholarships
Chaparral Mission Scholarship Fund	2001	\$1,460,480	\$1,527,304	\$0	\$0	\$3,000	\$3,000	\$0	\$0	\$1,463,480	\$1,530,304
Children's Scholarship Network of Arizona	2008	\$164,211	\$156,647	\$0	\$0	\$330,000	\$323,438	\$0	\$0	\$494,211	\$480,085
Christ Lutheran School Tuition Organization	2000	\$3,130,364	\$2,912,974	\$518,058	\$449,648	\$0	\$0	\$0	\$0	\$3,648,422	\$3,362,622
Christian Scholarship Foundation	1999	\$3,684,086	\$3,319,747	\$350,289	\$238,180	\$196,000	\$184,265	\$0	\$0	\$4,230,375	\$3,742,192
Christian Scholarship Fund of Arizona	1998	\$5,657,654	\$5,110,486	\$325,008	\$201,552	\$60,000	\$50,107	\$0	\$0	\$6,042,662	\$5,362,145
Classical Christian Scholarship Fund	2003	\$249,968	\$207,891	\$0	\$0					\$249,968	\$207,891
Cochise Christian School Tuition Organization	2002	\$5,694,577	\$5,391,814	\$984,702	\$865,738	\$143,000	\$143,000	\$0	\$0	\$6,822,279	\$6,400,552
Corporate Tax Foundation	2011					\$5,363,333	\$1,919,181	\$0	\$0	\$5,363,333	\$1,919,181
Corporations Reducing Student Tuition	2014					\$0	\$0	\$0	\$0	\$0	\$0
Diversity Leadership Institute	2012	\$0	\$0	\$0	\$0	\$0	\$0	\$0	\$0	\$0	\$0
Dynamite Montessori Foundation	2001	\$671,940	\$610,102	\$176,000	\$167,655	\$0	\$0	\$6,920	\$6,228	\$854,860	\$783,985
Educare Scholarship Fund	1999	\$847,957	\$817,733	\$0	\$0					\$847,957	\$817,733
Education Liberty Fund	2015	\$13,458	\$2,714	\$7,654	\$1,832	\$0	\$0	\$0	\$0	\$21,112	\$4,546
Engelhardt/Pappas Foundation	1999	\$1,219,231	\$1,123,034	\$0	\$0					\$1,219,231	\$1,123,034
Financial Assistance for Independent Schools	2000	\$4,291,146	\$3,709,370	\$1,042,478	\$817,098	\$580,000	\$434,664	\$860,000	\$711,711	\$6,773,623	\$5,672,843
Flagstaff Scholarship Fund	2001	\$1,752,439	\$1,610,865	\$0	\$0	\$1,392,500	\$1,316,020	\$0	\$0	\$3,144,939	\$2,926,885
Foundation for Corporate Tax Credit	2011					\$762,000	\$750,380	\$0	\$0	\$762,000	\$750,380
Foundation for Lutherans Interested in Funding											
Education	2002	\$432,551	\$428,851	\$0	\$0					\$432,551	\$428,851
Foundation for Montessori Scholarships	1999	\$522,654	\$473,808	\$0	\$0					\$522,654	\$473,808
Funds for Kids	2013	\$537,708	\$485,461	\$284,321	\$255,588	\$65,000	\$58,500	\$0	\$0	\$887,029	\$799,549
Greater Arizona Inc.	2017					\$0	\$0	\$0	\$0	\$0	\$0
H.E.L.P. Scholarship Foundation	1998	\$13,032,282	\$12,369,660	\$806,204	\$730,432	\$10,605	\$9,480	\$0	\$0	\$13,849,091	\$13,109,572
Higher Education STO	2011	\$366,767	\$317,748	\$126,206	\$116,169	\$10,000	\$9,000	\$0	\$0	\$502,973	\$442,917
Independent Schools Corporate Tax Foundation	2011					\$6,408,334	\$2,899,794	\$0	\$0	\$6,408,334	\$2,899,794
Institute for Better Education	1998	\$87,757,800	\$70,382,472	\$22,031,308	\$13,948,907	\$6,379,364	\$5,966,342	\$1,106,398	\$944,782	\$117,274,870	\$91,242,504
Investing in Children of Arizona Scholarship Fund	2003	\$6,875	\$0	\$0	\$0					\$6,875	\$0
Jewish Education Tax Credit Organization (JETCO)	1999	\$9,296,747	\$7,680,464	\$1,962,354	\$1,381,008	\$905,000	\$963,945	\$0	\$0	\$12,164,101	\$10,025,417
Jewish Tuition Organization	1999	\$25,756,233	\$23,892,039	\$5,926,645	\$4,224,427	\$1,861,226	\$1,227,926	\$0	\$0	\$33,544,104	\$29,344,393
Just Friends of Education	2009	\$7,600	\$6,070	\$0	\$0	\$0	\$0	\$0	\$0	\$7,600	\$6,070
Lexington Education Foundation	2016	\$28,882	\$23,529	\$11,496	\$8,770	\$10,000	\$8,495	\$30,000	\$25,585	\$80,378	\$66,379
Life Development Institute Education Fund	2006	\$310,243	\$294,381	\$90,183	\$79,691	\$25,000	\$22,500	\$45,000	\$39,816	\$470,426	\$436,388
Lutheran Education Foundation	1998	\$3,042,918	\$2,866,248	\$138,906	\$102,666	\$0	\$0	\$0	\$0	\$3,181,824	\$2,968,914
Maranatha Christian Co-Op Tuition Fund	1998	\$21,630	\$3,926	\$0	\$0					\$21,630	\$3,926
Montessori Centre School Tuition Organization	2000	\$361,549	\$349,867	\$0	\$0					\$361,549	\$349,867
Montessori Scholarship Organization	2000	\$4,982,157	\$4,722,297	\$808,668	\$635,489	\$0	\$0	\$0	\$0	\$5,790,825	\$5,357,786
Montessori School Tuition Organization	1999	\$43,400	\$38,900	\$0	\$0					\$43,400	\$38,900
Next Generation School Tuition Organization	2017	\$3,470	\$0	\$5,416	\$0	\$0	\$0	\$0	\$0	\$8,886	\$0
Northern Arizona Christian School Scholarship Fund	1998	\$5,220,332	\$4,316,680	\$995,999	\$679,359	\$468,281	\$429,748	\$0	\$0	\$6,684,611	\$5,425,787
Orme Primavera Schools Foundation	1999	\$3,099,955	\$2,901,400	\$440,308	\$391,373					\$3,540,263	\$3,292,773
Pappas Kids Schoolhouse Foundation	2005	\$3,284,188	\$2,877,902	\$1,339,219	\$1,206,953	\$340,000	\$309,676	\$0	\$0	\$4,963,407	\$4,394,532
Parkside Christian Learning Center	2012	\$0	\$0	\$0	\$0					\$0	\$0
Patagonia Scholarship Fund	1999	\$76,154	\$62,713	\$0	\$0					\$76,154	\$62,713
Pinetop Tuition Support Organization	2006	\$152,954	\$132,757	\$20,160	\$14,161	\$5,000	\$5,000	\$0	\$0	\$178,114	\$151,918

Highlighted STOs are no longer operational.

 Table 2

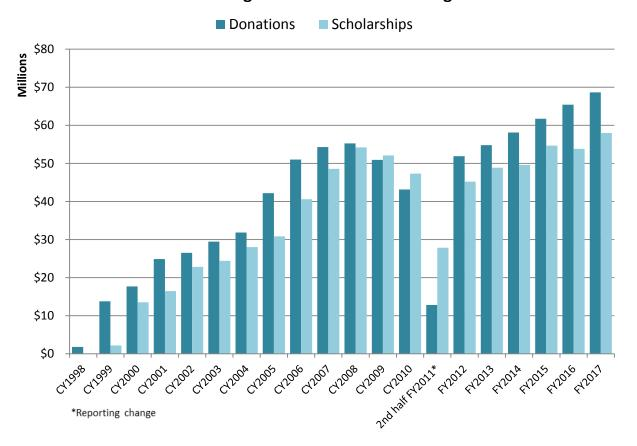
 Donations and Scholarships by School Tuition Organization CY1998 - FY2017

		Original I	<u>ndividual</u>	Switcher I	<u>ndividual</u>	Low-Income	e Corporate	Disabled/Displa	aced Corporate	TOTA	<u>LS</u>
School Tuition Organization	1 <sup>ST</sup> Year	Donations	Scholarships	Donations	Scholarships	Donations	Scholarships	Donations	Scholarships	Donations	Scholarships
Private School Tuition Fund 123	2017	\$0	\$0	\$0	\$0	\$0	\$0	\$0	\$0	\$0	\$0
Scholarships for Educational Excellence Foundation	2009	\$656,501	\$666,772	\$194,918	\$110,379					\$851,419	\$777,150
School Choice Arizona, Inc.	2006	\$3,686,318	\$2,196,374	\$952,395	\$574,812	\$21,583,765	\$16,000,787	\$820,500	\$657,549	\$27,042,978	\$19,429,521
School Tuition Association of Yuma	1999	\$4,040,281	\$3,684,513	\$483,952	\$434,182	\$1,576,600	\$1,449,982	\$0	\$1,250	\$6,100,833	\$5,569,928
Schools With Heart Foundation	1999	\$4,446,782	\$4,106,527	\$923,363	\$807,257			\$0	\$0	\$5,370,145	\$4,913,784
Shepherd of the Desert Education Foundation	2000	\$2,056,279	\$1,933,866	\$387,441	\$330,131	\$0	\$0	\$0	\$0	\$2,443,720	\$2,263,997
Southern Arizona Foundation for Education-SAFE											
Lutheran	1998	\$4,321,287	\$4,173,011	\$173,544	\$127,351	\$0	\$0	\$0	\$0	\$4,494,831	\$4,300,362
Students First Foundation	2015	\$0	\$0	\$0	\$0	\$0	\$0	\$0	\$0	\$0	\$0
Tempe Montessori Parent's Organization	2000	\$1,327,668	\$1,285,596	\$6,000	\$13,633					\$1,333,668	\$1,299,229
Tempe Montessori School Tuition Organization	2011	\$157,233	\$41,843	\$0	\$0	\$16,000	\$0	\$0	\$0	\$173,233	\$41,843
Tesseract Tuition Organization	1998	\$146,315	\$24,250	\$0	\$0					\$146,315	\$24,250
The Leadership Consortium	2011	\$0	\$0	\$0	\$0	\$0	\$0	\$0	\$0	\$0	\$0
The Zisel Tovah Foundation	2016	\$535	\$535	\$500	\$500					\$1,035	\$1,035
Tuition Organization for Private Schools	2004	\$17,784,907	\$15,240,863	\$4,197,483	\$2,776,553	\$2,732,995	\$2,541,924	\$2,544,880	\$2,272,397	\$27,260,265	\$22,831,737
Valley Lutheran Scholarship Organization	2004	\$1,148,000	\$1,149,711	\$137,641	\$124,572	\$130,000	\$116,018	\$0	\$0	\$1,415,641	\$1,390,301
Valley Tuition Organization	2016	\$5,450	\$0	\$4,513	\$0	\$57,500	\$0	\$0	\$0	\$67,463	\$0
VVBC Christian Education Fund	1999	\$324,519	\$317,182	\$0	\$0					\$324,519	\$317,182
Walter T. Beamis Scholarship Foundation	1999	\$11,371	\$4,000	\$0	\$0					\$11,371	\$4,000
White Mountain Montessori Tuition Support											
Organization	2017	\$6,938	\$800	\$0	\$0	\$0	\$0	\$0	\$0	\$6,938	\$800
White Mountain Tuition Support Foundation	2004	\$1,982,959	\$1,740,367	\$537,248	\$350,103	\$0	\$0	\$0	\$0	\$2,520,207	\$2,090,471
Yo Creo	2011	\$0	\$0	\$0	\$0	\$0	\$0	\$0	\$0	\$0	\$0
Yuma's Education Scholarship Fund for Kids	2003	\$7,394,567	\$6,943,019	\$1,700,730	\$1,310,297	\$374,425	\$327,460	\$160,000	\$140,391	\$9,629,722	\$8,721,166
TOTALS		\$816,339,994	\$719,369,944	\$151,643,097	\$107,708,035	\$292,681,729	\$211,313,535	\$24,253,995	\$18,037,314	\$1,284,918,816	\$1,056,428,827

#### ORIGINAL INDIVIDUAL INCOME TAX CREDIT PROGRAM

Arizona allows an individual income tax credit for donations made to STOs that provide scholarships to private schools. Sixty-two STOs were certified to receive individual donations in FY2017. The original individual income tax credit for contributions to school tuition organizations is governed by A.R.S. § 43-1089 and Chapter 16 in Title 43. The maximum credit amounts are adjusted each year for inflation. For tax year 2017 the original individual income tax credit was \$546 (for single, unmarried head of household and married filing separate taxpayers) and \$1,092 (for married filing joint taxpayers). The original individual scholarship is available to K-12 students and preschool students with disabilities. The scholarship amount cannot exceed the cost of tuition for an academic year.

# **Growth in Original Individual Credit Program**

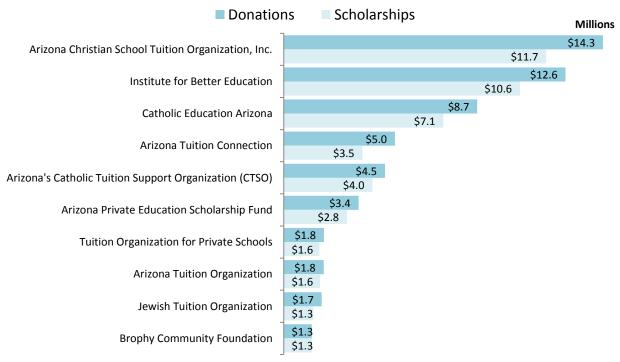


The following table shows the number of STOs collecting original individual donations in each period, the number of donations and the amount of tax credit donations. The percentage change is calculated for prior year amounts reported. No percentage change is calculated for FY2011 as this is the first fiscal year reporting period. The table also shows the number of STOs providing original individual scholarships in each period, the number of scholarships and the amount of scholarships paid. (For calendar years prior to 2003, the numbers are soft; reporting was not statutorily-required at that time.) As with the donations data, no percentage change is calculated for FY2011 as this was the first fiscal year reporting period. Please note that the number of scholarships paid does not equate to the number of students receiving scholarships. Many families seek scholarships from multiple STOs, resulting in one child being counted several times in the scholarship counts.

# ORIGINAL INDIVIDUAL INCOME TAX CREDIT PROGRAM

		Original Indiv	idual Donations		4       128       \$103,790         19       3,207       \$2,196,734         %       32       15,081       \$13,561,981         %       39       18,049       \$16,484,958         %       43       19,582       \$22,826,746         %       49       20,134       \$24,428,197         %       51       21,146       \$28,025,083         %       51       22,529       \$30,863,153         %       52       24,678       \$40,594,978         %       55       27,153       \$48,561,687         %       54       28,327       \$54,205,394         %       52       27,592       \$52,126,882				
Reporting Year	# of STOs	# donations	\$ Amount	% change	_		\$ Amount	% change	
CY1998	16	4,248	\$1,815,798		4	128	\$103,790		
CY1999	33	32,023	\$13,781,341		19	3,207	\$2,196,734		
CY2000	36	38,249	\$17,701,284	28.4%	32	15,081	\$13,561,981	517.4%	
CY2001	43	46,696	\$24,897,444	40.7%	39	18,049	\$16,484,958	21.6%	
CY2002	43	52,203	\$26,512,683	6.5%	43	19,582	\$22,826,746	38.5%	
CY2003	51	58,122	\$29,444,972	11.1%	49	20,134	\$24,428,197	7.0%	
CY2004	53	63,830	\$31,846,494	8.2%	51	21,146	\$28,025,083	14.7%	
CY2005	53	69,239	\$42,196,206	32.5%	51	22,529	\$30,863,153	10.1%	
CY2006	56	73,617	\$51,012,326	20.9%	52	24,678	\$40,594,978	31.5%	
CY2007	55	76,065	\$54,304,968	6.5%	55	27,153	\$48,561,687	19.6%	
CY2008	55	78,434	\$55,260,728	1.8%	54	28,327	\$54,205,394	11.6%	
CY2009	54	73,430	\$50,916,897	-7.9%	52	27,592	\$52,126,882	-3.8%	
CY2010	53	62,940	\$43,163,214	-15.2%	54	26,430	\$47,333,628	-9.2%	
FY2011	50	74,681	\$51,408,122		50	24,039	\$46,091,539		
FY2012	49	76,739	\$51,918,033	1.0%	50	23,828	\$45,209,410	-1.9%	
FY2013	48	76,098	\$54,794,058	5.5%	47	25,462	\$48,873,359	8.1%	
FY2014	49	80,893	\$58,129,582	6.1%	48	26,972	\$49,608,573	1.5%	
FY2015	52	80,933	\$61,740,114	6.2%	50	29,792	\$54,655,984	10.2%	
FY2016	55	86,513	\$65,436,399	6.0%	50	31,345	\$53,822,486	-1.5%	
FY2017	55	88,316	\$68,649,049	4.9%	54	32,585	\$58,005,669	7.8%	

# **Top 10 STOs by FY2017 Original Individual Donations**



## **FY2017 Original Individual Donations and Scholarships**

Table 3 (pg. 16) shows the number, amount and average<sup>7</sup> of the FY2017 original individual donations received by STO. In addition, the number and amount of scholarships paid by STO as well as the average scholarships<sup>8</sup> and number of schools receiving scholarships is included. This table also provides the number and amount of original individual future reserved scholarships reported by each STO.

- Arizona Christian School Tuition Organization, Inc. received the most original individual donations in both number and amount of 17,584 donations (20% of the total) for \$14.3 million (21% of the total).
- White Mountain Montessori Tuition Support Organization received the largest average original individual donation amount of \$1,156.
- Arizona Christian School Tuition Organization, Inc. paid the highest amount of original individual scholarships (\$11.7 million or 21% of the total) and awarded the largest number of scholarships (6,169 scholarships or 19% of the total).
- Life Development Institute Education Fund awarded the largest average original individual scholarship of \$6,104.
- Institute for Better Education awarded original individual scholarships to a total of 177 schools.
- Nine STOs provided original individual scholarships to the required minimum of two private schools.

There were two STOs that received donations but did not pay scholarships in FY2017. Both were certified during FY2016 or FY2017. STOs must allocate 90% of the tax credit donations to scholarships within two fiscal years after receipt of the donations.

There were six STOs that provided original individual scholarships to only one private school. When verifying an STO's compliance with the statutory requirement to not limit scholarships to only one school, both the original and switcher scholarship programs are reviewed together. Based on information provided by the STOs, three were considered in violation and had 90 days to correct the issue.

#### **Future Reserved Original Individual Scholarships**

STOs also reserved scholarships for specific students for future years. Twenty-one STOs reserved an additional \$20.8 million in the original individual donation program for 10,884 students. Institute for Better Education reported reserving the largest amount of original individual donations for future year scholarships of \$8.6 million for 4,524 students. Please note that a portion of the reserved future year awards reported by STOs may be for scholarships to be awarded in the upcoming academic year.

<sup>&</sup>lt;sup>7</sup> Because STOs will receive donations in a fiscal year that will include two tax years, the average donation amount may fall between the two tax year donation caps.

<sup>&</sup>lt;sup>8</sup> The STO average scholarship calculation will include double counting if a student attends two different private schools during the year and an STO awards the student scholarships to both schools.

# STOs Reporting Future Reserved Original Individual Scholarships Greater than \$500,000 in FY2017



## FY2017 Original Individual Scholarships by Income Level

STOs are required to report the percentage of scholarship dollars that go to families with income of 185% or less of poverty level and the percentage of scholarship dollars that go to families with income ranging from above 185% of poverty level to 342.25% of poverty level. For the 2016-2017 academic year, 342.25% of the federal poverty level for a household of four was \$83,167.



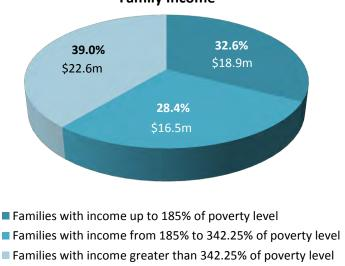


Table 4 (pg. 18) shows the income level percentages for each STO. Three organizations gave 100% of their original individual scholarships to children in families with income of 185% or less of poverty level while two STOs gave 100% of their scholarships to children in families with income between 185% and 342.25% of poverty level. There were nine STOs that gave more than 50% of their original individual scholarships to children of families with income greater than 342.25% of poverty level.

## Original Individual Credit Program 90/10 Calculation

All STOs certified to collect original individual donations in FY2017 were evaluated as to their status in relation to the requirement that 90% of all revenue must be paid out in scholarships. From an administrative viewpoint, no STO is expected to pay out 90% of donations it receives in the current year for

scholarships the same year. There will always be a lag between revenue received and revenue paid out and it does not mean that an STO with a percentage of less than 90% is in violation of the law. The 90% requirement is evaluated using two different methods: 1) a review of total donations and scholarships over the life of the STO and 2) calculating 90% of credit donations received in a particular fiscal year and tracking the amount to be awarded within the following two fiscal years. The following table shows the lifetime percentage calculated based on total donations and scholarships (method #1) for those STOs certified to receive original individual donations in FY2017.

Original Individual Credit Program Lifetime 90/10 Ratios

School Tuition Organization		School Tuition Organization	Datia.
School Tuition Organization	Ratio	School Tuition Organization	Ratio
Academic Opportunity of Arizona	5.9	Cochise Christian School Tuition Organization	98.6
Alumnus Student Tuition Organization	16.2	Dynamite Montessori Foundation	96.3
America's Scholarship Konnection Inc.	17.3	Education Liberty Fund	20.4
Arizona Adventist Scholarships, Inc.	97.2	Financial Assistance for Independent Schools	86.8
Arizona Christian School Tuition Organization, Inc.	90.8	Institute for Better Education	90.0
Arizona Community Foundation School Tuition	88.0	Jewish Education Tax Credit Organization	83.9
Organization		(JETCO)	
Arizona Education and Scholarship Opportunity	35.8	Jewish Tuition Organization	92.9
Program			
Arizona Education First	74.5	Lexington Education Foundation	86.1
Arizona Education Scholarship Foundation	76.6	Life Development Institute Education Fund	98.9
Arizona Episcopal Schools Foundation	88.3	Lutheran Education Foundation	94.6
Arizona Independent Schools Scholarship Foundation	93.6	Montessori Scholarship Organization	98.8
Arizona International Academy Scholarship Fund	86.8	<b>Next Generation School Tuition Organization</b>	0.0
Arizona Lutheran Scholarship Organization	92.3	Northern Arizona Christian School	83.1
		Scholarship Fund	
Arizona Private Education Scholarship Fund	90.0	Orme Primavera Schools Foundation	93.7
Arizona Scholarship Fund	90.1	Pappas Kids Schoolhouse Foundation	88.1
Arizona School Choice Trust	96.6	Pinetop Tuition Support Organization	93.3
Arizona Tax Credit	83.8	Scholarships for Educational Excellence	106.9
		Foundation	
Arizona Tuition Connection	71.3	School Choice Arizona, Inc.	66.3
Arizona Tuition Organization	92.4	School Tuition Association of Yuma	91.5
Arizona Waldorf Scholarship Foundation	86.6	Schools With Heart Foundation	92.4
Arizona's Catholic Tuition Support Organization	91.3	Shepherd of the Desert Education	94.9
(CTSO)		Foundation	
Best Student Fund	95.0	Southern Arizona Foundation for Education-	97.5
		SAFE Lutheran	
Brophy Community Foundation	91.3	Students First Foundation	0.0
Catholic Education Arizona	90.9	Tuition Organization for Private Schools	89.4
Chabad Tuition Organization	88.9	Valley Tuition Organization	0.0
Christ Lutheran School Tuition Organization	94.3	White Mountain Montessori Tuition Support	11.5
2	55	Organization	
Christian Scholarship Foundation	90.4	White Mountain Tuition Support Foundation	88.3
Christian Scholarship Fund of Arizona	90.4	Yuma's Education Scholarship Fund for Kids	98.0

Nine STOs have lifetime ratios below 50.0 because they are newer STOs; their scholarships should increase significantly within the next year or two. One STO has a percentage greater than 100% because scholarships were paid with revenue that was not tax credit donations or due to reserved scholarships for specific students in future years. These percentages are being monitored annually and if STOs with low percentages do not improve, ADOR will review that program to determine the reason. Based on the yearly 90% calculation (method #2), there are currently no STOs in violation of the 90% requirement.

Table 3
FY2017 Original Individual Donations and Scholarships by School Tuition Organization

		<u>Donations</u>			Scholars	hips		Future Reser	ved Scholarships
School Tuition Organization	#	\$ Amount	Average	#	\$ Amount	Average	# of Schools	#	\$ Amount
Academic Opportunity of Arizona	68	\$54,809	\$806	1	\$3,637	\$3,637	1	0	\$0
Alumnus School Tuition Organization	31	\$20,166	\$651	1	\$5,000	\$5,000	1	0	\$0
America's Scholarship Konnection Inc.	22	\$17,466	\$794	3	\$3,022	\$1,007	2	0	\$0
Arizona Adventist Scholarships, Inc.	430	\$311,626	\$725	253	\$341,040	\$1,348	12	19	\$17,083
Arizona Christian School Tuition Organization, Inc.	17,584	\$14,287,210	\$813	6,169	\$11,745,032	\$1,904	121	2,100	\$4,201,917
Arizona Community Foundation School Tuition Organization	221	\$196,090	\$887	52	\$142,176	\$2,734	30	0	\$0
Arizona Education and Scholarship Opportunity Program	104	\$78,964	\$759	25	\$22,900	\$916	7	0	\$0
Arizona Education First	93	\$85,448	\$919	26	\$100,878	\$3,880	3	0	\$0
Arizona Education Scholarship Foundation	855	\$697,705	\$816	318	\$441,245	\$1,388	39	185	\$147,142
Arizona Episcopal Schools Foundation	1,402	\$804,909	\$574	203	\$694,340	\$3,420	5	0	\$0
Arizona Independent Schools Scholarship Foundation	995	\$827,244	\$831	217	\$768,134	\$3,540	3	0	\$0
Arizona International Academy Scholarship Fund	90	\$71,765	\$797	46	\$83,116	\$1,807	7	0	\$0
Arizona Lutheran Scholarship Organization	470	\$367,205	\$781	263	\$334,029	\$1,270	7	133	\$87,090
Arizona Private Education Scholarship Fund	3,958	\$3,350,037	\$846	1,357	\$2,830,397	\$2,086	92	583	\$1,597,860
Arizona Scholarship Fund		\$784,220		2,025	\$1,876,657	\$927	158		
Arizona School Choice Trust	1,200	\$879,433	\$733	288	\$299,139	\$1,039	38	161	\$389,101
Arizona Tax Credit	679	\$596,779	\$879	244	\$465,450	\$1,908	37	25	\$91,377
Arizona Tuition Connection	6,609	\$4,975,697	\$753	1,839	\$3,524,465	\$1,917	132	0	\$0
Arizona Tuition Organization	2,164	\$1,786,263	\$825	856	\$1,621,042	\$1,894	10	390	\$714,029
Arizona Waldorf Scholarship Foundation	389	\$279,349	\$718	91	\$225,767	\$2,481	2	7	\$11,334
Arizona's Catholic Tuition Support Organization (CTSO)	6,529	\$4,529,883	\$694	2,267	\$3,965,812	\$1,749	26	1,297	\$2,281,877
Best Student Fund	236	\$204,790	\$868	59	\$191,988	\$3,254	2	0	\$0
Brophy Community Foundation	1,549	\$1,251,280	\$808	480	\$1,265,161	\$2,636	15	368	\$1,029,750
Catholic Education Arizona	12,757	\$8,657,684	\$679	5,084	\$7,141,582	\$1,405	37	0	\$0
Chabad Tuition Organization	376	\$258,290	\$687	58	\$239,800	\$4,134	4	0	\$0
Christ Lutheran School Tuition Organization	272	\$176,744	\$650	79	\$234,247	\$2,965	3	0	\$0
Christian Scholarship Foundation	239	\$167,819	\$702	166	\$159,119	\$959	2	0	\$0
Christian Scholarship Fund of Arizona	222	\$187,787	\$846	72	\$165,155	\$2,294	6	0	\$0
Cochise Christian School Tuition Organization	798	\$670,798	\$841	281	\$512,532	\$1,824	13	119	\$210,234
Dynamite Montessori Foundation	87	\$69,727	\$801	30	\$82,045	\$2,735	3	3	\$2,103
Education Liberty Fund	13	\$10,248	\$788	3	\$2,714	\$905	2	0	\$0
Financial Assistance for Independent Schools	392	\$288,552	\$736	87	\$334,703	\$3,847	2	0	\$0
Institute for Better Education	14,941	\$12,612,011	\$844	5,508	\$10,568,607	\$1,919	177	4,524	\$8,578,198
Jewish Education Tax Credit Organization (JETCO)	778	\$586,917	\$754	131	\$537,695	\$4,105	2	32	\$86,760
Jewish Tuition Organization	2,184	\$1,698,013	\$777	528	\$1,317,955	\$2,496	6	0	\$0
Lexington Education Foundation	38	\$25,065	\$660	4	\$23,529	\$5,882	1	0	\$0
Life Development Institute Education Fund	54	\$44,364	\$822	11	\$67,145	\$6,104	1	0	\$0
Lutheran Education Foundation	113	\$74,816	\$662	28	\$69,130	\$2,469	6	0	\$0
Montessori Scholarship Organization	485	\$406,980	\$839	164	\$390,756	\$2,383	10	46	\$171,764
Next Generation School Tuition Organization	4	\$3,470	\$868	0	\$0			0	\$0
Northern Arizona Christian School Scholarship Fund	770	\$555,923	\$722	208	\$415,091	\$1,996	5	0	\$0

Table 3
FY2017 Original Individual Donations and Scholarships by School Tuition Organization

		<b>Donations</b>		<u>Scholarships</u>				Future Reserved Scholarships	
School Tuition Organization	#	\$ Amount	Average	#	\$ Amount	Average	# of Schools	#	\$ Amount
Orme Primavera Schools Foundation	259	\$196,744	\$760	66	\$250,492	\$3,795	2	0	\$0
Pappas Kids Schoolhouse Foundation	699	\$563,873	\$807	430	\$534,928	\$1,244	33	0	\$0
Pinetop Tuition Support Organization		\$6,312			\$5,936				
Scholarships for Educational Excellence Foundation	119	\$91,983	\$773	66	\$106,066	\$1,607	3	16	\$27,336
School Choice Arizona, Inc.	2,605	\$1,236,007	\$474	453	\$485,578	\$1,072	68	263	\$243,512
School Tuition Association of Yuma	202	\$150,166	\$743	161	\$137,704	\$855	10	0	\$0
Schools With Heart Foundation	387	\$323,113	\$835	68	\$333,032	\$4,898	3	0	\$0
Shepherd of the Desert Education Foundation	158	\$119,259	\$755	44	\$122,197	\$2,777	3	0	\$0
Southern Arizona Foundation for Education-SAFE Lutheran	197	\$128,279	\$651	58	\$100,526	\$1,733	2	15	\$9,649
The Zisel Tovah Foundation					\$535				
Tuition Organization for Private Schools	2,161	\$1,797,260	\$832	1,149	\$1,599,130	\$1,392	112	410	\$641,670
Valley Tuition Organization	7	\$5,450	\$779	0	\$0			0	\$0
White Mountain Montessori Tuition Support Organization	6	\$6,938	\$1,156	1	\$800	\$800	1	0	\$0
White Mountain Tuition Support Foundation	355	\$259,555	\$731	97	\$232,838	\$2,400	1	0	\$0
Yuma's Education Scholarship Fund for Kids	960	\$810,565	\$844	467	\$883,675	\$1,892	14	188	\$280,914
TOTALS	88,316	\$68,649,049	\$777	32,585	\$58,005,669	\$1,780	341	10,884	\$20,820,700

Table 4
FY2017 Original Individual Scholarships by Income Level

% of Scholarships to Families with

	Original Individual	Income up to 185% of	Income from 185% to	
School Tuition Organization	Scholarships	Poverty Level	342.25% of Poverty Level	Remaining %
Academic Opportunity of Arizona	\$3,637	100.0%	0.0%	0.0%
Alumnus School Tuition Organization	\$5,000	100.0%	0.0%	0.0%
America's Scholarship Konnection Inc.	\$3,022	0.0%	100.0%	0.0%
Arizona Adventist Scholarships, Inc.	\$341,040	56.4%	29.9%	13.7%
Arizona Christian School Tuition Organization, Inc.	\$11,745,032	22.0%	30.4%	47.6%
Arizona Community Foundation School Tuition Organization	\$142,176	74.8%	18.2%	7.0%
Arizona Education and Scholarship Opportunity Program	\$22,900	13.1%	21.8%	65.0%
Arizona Education First	\$100,878	0.0%	10.2%	89.8%
Arizona Education Scholarship Foundation	\$441,245	6.8%	18.1%	75.2%
Arizona Episcopal Schools Foundation	\$694,340	40.7%	22.5%	36.8%
Arizona Independent Schools Scholarship Foundation	\$768,134	23.6%	28.9%	47.5%
Arizona International Academy Scholarship Fund	\$83,116	27.4%	47.7%	24.9%
Arizona Lutheran Scholarship Organization	\$334,029	33.0%	25.3%	41.7%
Arizona Private Education Scholarship Fund	\$2,830,397	19.7%	28.4%	51.9%
Arizona Scholarship Fund	\$1,876,657	39.4%	30.8%	29.8%
Arizona School Choice Trust	\$299,139	47.5%	52.5%	0.0%
Arizona Tax Credit	\$465,450	17.0%	29.1%	53.9%
Arizona Tuition Connection	\$3,524,465	9.4%	19.0%	71.6%
Arizona Tuition Organization	\$1,621,042	17.8%	35.8%	46.4%
Arizona Waldorf Scholarship Foundation	\$225,767	93.7%	5.5%	0.8%
Arizona's Catholic Tuition Support Organization (CTSO)	\$3,965,812	37.3%	18.6%	44.1%
BEST Student Fund	\$191,988	96.1%	3.9%	0.0%
Brophy Community Foundation	\$1,265,161	61.1%	25.9%	13.0%
Catholic Education Arizona	\$7,141,582	49.0%	28.3%	22.6%
Chabad Tuition Organization	\$239,800	61.7%	19.9%	18.4%
Christ Lutheran School Tuition Organization	\$234,247	48.5%	30.9%	20.6%
Christian Scholarship Foundation	\$159,119	65.7%	32.9%	1.4%
Christian Scholarship Fund of Arizona	\$165,155	70.9%	29.1%	0.0%
Cochise Christian School Tuition Organization	\$512,532	25.9%	38.8%	35.3%
Dynamite Montessori Foundation	\$82,045	30.2%	25.9%	43.9%
Education Liberty Fund	\$2,714	47.2%	5.6%	47.2%
Financial Assistance for Independent Schools	\$334,703	10.4%	17.7%	72.0%
nstitute for Better Education	\$10,568,607	34.8%	33.4%	31.8%
Jewish Education Tax Credit Organization (JETCO)	\$537,695	31.6%	20.3%	48.1%

Table 4
FY2017 Original Individual Scholarships by Income Level

% of Scholarships to Families with

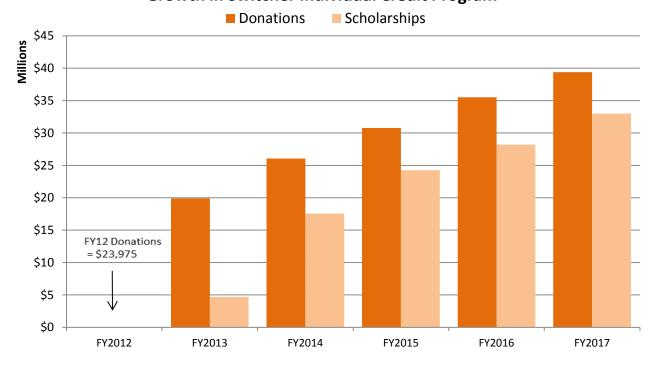
	70	· · · · · · · · · · · · · · · · · · ·	
Original Individual	Income up to 185% of	Income from 185% to	
Scholarships	Poverty Level	342.25% of Poverty Level	Remaining %
\$1,317,955	42.8%	24.6%	32.6%
\$23,529	100.0%	0.0%	0.0%
\$67,145	68.5%	31.5%	0.0%
\$69,130	37.2%	61.3%	1.5%
\$390,756	26.8%	73.2%	0.0%
\$415,091	38.3%	35.1%	26.5%
\$250,492	38.9%	22.8%	38.3%
\$534,928	99.6%	0.2%	0.2%
\$5,936		not reported	
\$106,066	36.5%	14.7%	48.8%
\$485,578	56.0%	19.4%	24.6%
\$137,704	10.8%	15.4%	73.8%
\$333,032	44.8%	23.8%	31.4%
\$122,197	17.3%	45.1%	37.6%
\$100,526	48.7%	34.8%	16.5%
\$535		transferred to another STO	
\$1,599,130	17.8%	33.1%	49.1%
\$800	0.0%	100.0%	0.0%
\$232,838	17.9%	32.3%	49.8%
\$883,675	19.1%	24.1%	56.8%
\$58,005,669	32.6%	28.4%	39.0%
	\$cholarships \$1,317,955 \$23,529 \$67,145 \$69,130 \$390,756 \$415,091 \$250,492 \$534,928 \$5,936 \$106,066 \$485,578 \$137,704 \$333,032 \$122,197 \$100,526 \$535 \$1,599,130 \$800 \$232,838 \$883,675	Original Individual Scholarships         Income up to 185% of Poverty Level           \$1,317,955         42.8%           \$23,529         100.0%           \$67,145         68.5%           \$69,130         37.2%           \$390,756         26.8%           \$415,091         38.3%           \$250,492         38.9%           \$534,928         99.6%           \$5,936         \$106,066           \$485,578         56.0%           \$137,704         10.8%           \$333,032         44.8%           \$122,197         17.3%           \$100,526         48.7%           \$535         \$1,599,130         17.8%           \$800         0.0%           \$232,838         17.9%           \$883,675         19.1%	Scholarships         Poverty Level         342.25% of Poverty Level           \$1,317,955         42.8%         24.6%           \$23,529         100.0%         0.0%           \$67,145         68.5%         31.5%           \$69,130         37.2%         61.3%           \$390,756         26.8%         73.2%           \$415,091         38.3%         35.1%           \$250,492         38.9%         22.8%           \$534,928         99.6%         0.2%           \$5,936         not reported           \$106,066         36.5%         14.7%           \$485,578         56.0%         19.4%           \$137,704         10.8%         15.4%           \$333,032         44.8%         23.8%           \$122,197         17.3%         45.1%           \$100,526         48.7%         34.8%           \$535         transferred to another STO           \$1,599,130         17.8%         33.1%           \$800         0.0%         100.0%           \$232,838         17.9%         32.3%           \$883,675         19.1%         24.1%

#### SWITCHER INDIVIDUAL INCOME TAX CREDIT PROGRAM

Arizona allows a second individual income tax credit for individuals wishing to give more than the amount allowed for an individual income tax credit under the original individual income tax credit program. Sixtytwo STOs were certified to receive individual donations in FY2017. The switcher individual income tax credit for contributions to school tuition organizations is governed by A.R.S. § 43-1089.03 and Chapter 16 in Title 43. The maximum credit amounts are adjusted each year for inflation. After donating \$546 or \$1,092 for the original individual income tax credit, individuals could donate up to an additional \$543 or \$1,085 (depending on filing status) in tax year 2017 and take this additional credit.

The switcher individual scholarship is available to K-12 students and preschool students with disabilities. Students receiving scholarships paid from the switcher individual donations must meet one of the following requirements: attended a public school as a full-time student for at least 90 days of the prior fiscal year and then transferred from a public school to a private school; OR is enrolling in a private school kindergarten; OR is enrolling in a private preschool program for students with disabilities; OR is a dependent of a member of the armed forces of the United States who is stationed in Arizona pursuant to military orders; OR received for any prior year a scholarship under one of the above criteria OR from the low-income corporate donation program or the disabled/displaced corporate donation program if the child continued to attend a private school in subsequent years. The scholarship amount cannot exceed the cost of tuition for an academic year.

# **Growth in Switcher Individual Credit Program**

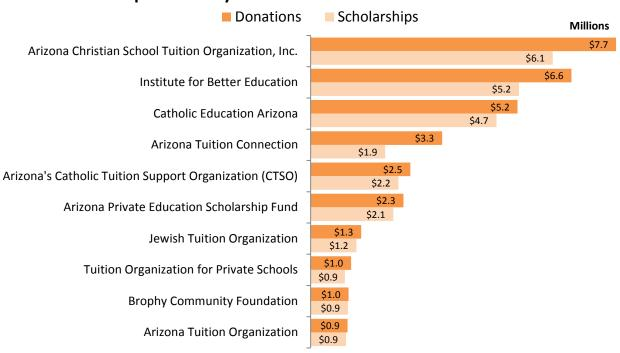


The following table shows the number of STOs collecting switcher individual donations in each period, the number of donations and the amount of tax credit donations. The percentage change is calculated for prior year amounts reported. The table also shows the number of STOs providing switcher individual scholarships in each period, the number of scholarships and the amount of scholarships paid. Please note that the number of scholarships paid does not equate to the number of students receiving scholarships. Many families seek scholarships from multiple STOs, resulting in one child being counted several times in the scholarship counts.

#### SWITCHER INDIVIDUAL INCOME TAX CREDIT PROGRAM

	Switcher Individual Donations					Switcher Individual Scholarships				
Reporting	# of	#		%	# of	#		%		
Year	STOs	donations	\$ Amount	change	STOs	scholarships	\$ Amount	change		
FY2012	7	34	\$23,975		0	0	\$0			
FY2013	48	25,713	\$19,891,765	NA	36	4,473	\$4,681,192			
FY2014	49	32,460	\$26,060,133	31.0%	46	13,258	\$17,561,278	275.1%		
FY2015	52	37,686	\$30,760,244	18.0%	52	16,284	\$24,261,494	38.2%		
FY2016	55	42,345	\$35,522,660	15.5%	50	20,777	\$28,213,775	16.3%		
FY2017	54	46,583	\$39,384,320	10.9%	51	22,348	\$32,990,297	16.9%		





# FY2017 Switcher Individual Donations and Scholarships

Table 5 (pg. 25) shows the number, amount and average<sup>9</sup> of the FY2017 switcher individual donations received by STO. In addition, the number and amount of scholarships paid by STO as well as the average<sup>10</sup> scholarships and number of schools receiving scholarships is included. This table also provides the number and amount of switcher individual future reserved scholarships reported by each STO.

- Arizona Christian School Tuition Organization, Inc. received the most switcher individual donations in both number and amount of 9,010 donations (19% of the total) for \$7.7 million (20% of the total).
- Dynamite Montessori Foundation received the largest average switcher individual donation amount of \$924.

<sup>&</sup>lt;sup>9</sup> Because STOs will receive donations in a fiscal year that will include two tax years, the average donation amount may fall between the two tax year donation caps.

<sup>&</sup>lt;sup>10</sup> The STO average scholarship calculation will include double counting if a student attends two different private schools during the year and an STO awards the student scholarships to both schools.

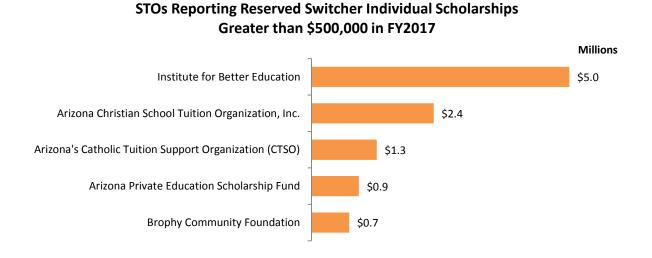
- Arizona Christian School Tuition Organization, Inc. paid the highest amount of switcher individual scholarships (\$6.1 million or 18% of the total) and awarded the largest number of scholarships (4,319 scholarships or 19% of total).
- Life Development Institute Education Fund awarded the largest average switcher individual scholarship of \$5,997.
- Institute for Better Education awarded switcher individual scholarships to a total of 176 schools.
- 14 STOs provided switcher individual scholarships to the required minimum of two private schools.

There were three STOs that received donations but did not pay scholarships in FY2017. All three were certified during FY2016 or FY2017. STOs must allocate 90% of the tax credit donations to scholarships within two fiscal years after receipt of the donations.

There were four STOs that provided switcher individual scholarships to only one private school. When verifying an STO's compliance with the statutory requirement to not limit scholarships to only one school, both the original and switcher scholarship programs are reviewed together. Based on information provided by the STOs, three were considered in violation and had 90 days to correct the issue.

## **Future Reserved Switcher Individual Scholarships**

STOs also reserved scholarships for specific students for future years. Twenty STOs reserved an additional \$12.2 million in the switcher individual donation program for 7,950 students. Institute for Better Education reported in FY2017 reserving the largest amount of switcher individual donations for future year scholarships of \$5.0 million for 3,582 students. It should be noted that a portion of the reserved future year awards reported by STOs may be for scholarships to be awarded in the upcoming academic year.



#### **FY2017 Switcher Individual Scholarships by Income Level**

STOs are required to report the percentage of scholarship dollars that go to families with income of 185% or less of poverty level and the percentage of scholarship dollars that go to families with income ranging from above 185% of poverty level to 342.25% of poverty level. For the 2016-2017 academic year 342.25% of the federal poverty level for a household of four was \$83,167.

# Overall Share of FY2017 Switcher Individual Scholarships by Family Income

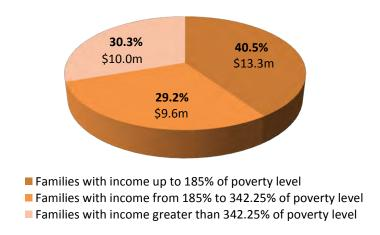


Table 6 (pg. 27) shows the income level percentages for each STO. Three organizations gave 100% of their switcher individual scholarships to children in families with income of 185% or less of poverty level while one STO gave 100% of their scholarships to children in families with income between 185% and 342.25% of poverty level. There were 10 STOs that gave more than 50% of their switcher individual scholarships to children of families with income greater than 342.25% of poverty level.

# Switcher Individual Credit Program 90/10 Calculation

All STOs certified to collect switcher individual donations in FY2017 were evaluated as to their status in relation to the requirement that 90% of all revenue must be paid out in scholarships. From an administrative viewpoint, no STO is expected to pay out 90% of donations it receives in the current year for scholarships the same year. There will always be a lag between revenue received and revenue paid out and it does not mean that an STO with a percentage of less than 90% is in violation of the law. The 90% requirement is evaluated using two different methods: 1) a review of total donations and scholarships over the life of the STO and 2) calculating 90% of credit donations received in a particular fiscal year and tracking the amount to be awarded within the following two fiscal years. The following table shows the lifetime percentage calculated based on total donations and scholarships (method #1) for those STOs certified to receive switcher individual donations in FY2017.

#### Switcher Individual Credit Program Lifetime 90/10 Ratios

School Tuition Organization	Ratio	School Tuition Organization	Ratio
Academic Opportunity of Arizona	0.0	Cochise Christian School Tuition Organization	95.3
Alumnus Student Tuition Organization	33.0	Dynamite Montessori Foundation	101.2
America's Scholarship Konnection Inc.	13.6	Education Liberty Fund	24.3
Arizona Adventist Scholarships, Inc.	81.5	Financial Assistance for Independent Schools	79.0
Arizona Christian School Tuition Organization, Inc.	81.6	Institute for Better Education	86.0
Arizona Community Foundation School Tuition	88.6	Jewish Education Tax Credit Organization	79.1
Organization		(JETCO)	
Arizona Education and Scholarship Opportunity	12.4	Jewish Tuition Organization	71.5
Program			
Arizona Education First	55.6	Lexington Education Foundation	82.5
Arizona Education Scholarship Foundation	44.8	Life Development Institute Education Fund	90.9
Arizona Episcopal Schools Foundation	66.6	Lutheran Education Foundation	75.1
Arizona Independent Schools Scholarship	90.6	Montessori Scholarship Organization	83.2
Foundation			

School Tuition Organization	Ratio	School Tuition Organization	Ratio
Arizona International Academy Scholarship Fund	104.9	Next Generation School Tuition Organization	0.0
Arizona Lutheran Scholarship Organization	84.6	Northern Arizona Christian School Scholarship Fund	68.6
Arizona Private Education Scholarship Fund	90.4	Orme Primavera Schools Foundation	89.5
Arizona Scholarship Fund	90.5	Pappas Kids Schoolhouse Foundation	90.6
Arizona School Choice Trust	75.4	Pinetop Tuition Support Organization	90.9
Arizona Tax Credit	79.5	Scholarships for Educational Excellence Foundation	71.0
Arizona Tuition Connection	53.8	School Choice Arizona, Inc.	64.3
Arizona Tuition Organization	88.5	School Tuition Association of Yuma	90.3
Arizona Waldorf Scholarship Foundation	70.6	Schools With Heart Foundation	87.6
Arizona's Catholic Tuition Support Organization (CTSO)	80.8	Shepherd of the Desert Education Foundation	90.9
Best Student Fund	88.4	Southern Arizona Foundation for Education- SAFE Lutheran	76.5
Brophy Community Foundation	86.7	Students First Foundation	0.0
Catholic Education Arizona	69.7	Tuition Organization for Private Schools	76.2
Chabad Tuition Organization	92.3	Valley Tuition Organization	0.0
Christ Lutheran School Tuition Organization	89.0	White Mountain Tuition Support Foundation	65.6
Christian Scholarship Foundation	68.4	Yuma's Education Scholarship Fund for Kids	88.9
Christian Scholarship Fund of Arizona	62.2		

Nine STOs have lifetime ratios below 50.0 because they are newer STOs; their scholarships should increase significantly within the next year or two. Two STOs have a percentage greater than 100% because scholarships were paid with revenue that was not tax credit donations or due to reserved scholarships for specific students in future years. These percentages are being monitored annually and if STOs with low percentages do not improve, ADOR will review that program to determine the reason. Based on the yearly 90% calculation (method #2), there was one STO that was found in violation which corrected the issue within the statutorily allowed 90-day period.

Table 5
FY2017 Switcher Individual Donations and Scholarships by School Tuition Organization

	<u>Donations</u> <u>Scholarships</u>								served Scholarships
School Tuition Organization	#	\$ Amount	Average	#	\$ Amount	Average	# of Schools	#	\$ Amount
Academic Opportunity of Arizona	61	\$52,415	\$859	0	\$0			0	\$0
Alumnus School Tuition Organization	19	\$13,899	\$732	2	\$7,464	\$3,732	2	0	\$0
America's Scholarship Konnection Inc.	20	\$16,131	\$807	3	\$2,200	\$733	2	0	\$0
Arizona Adventist Scholarships, Inc.	150	\$109,181	\$728	112	\$116,847	\$1,043	12	0	\$0
Arizona Christian School Tuition Organization, Inc.	9,010	\$7,694,082	\$854	4,319	\$6,097,992	\$1,412	117	1,669	\$2,362,691
Arizona Community Foundation School Tuition Organization	181	\$160,929	\$889	42	\$102,628	\$2,444	15	0	\$0
Arizona Education and Scholarship Opportunity Program	49	\$42,791	\$873	3	\$4,060	\$1,353	2	0	\$0
Arizona Education First	46	\$39,414	\$857	12	\$41,735	\$3,478	2	0	\$0
Arizona Education Scholarship Foundation	534	\$439,949	\$824	201	\$148,736	\$740	47	109	\$97,295
Arizona Episcopal Schools Foundation	657	\$430,145	\$655	131	\$381,958	\$2,916	5	0	\$0
Arizona Independent Schools Scholarship Foundation	685	\$612,461	\$894	158	\$574,843	\$3,638	3	0	\$0
Arizona International Academy Scholarship Fund	33	\$25,244	\$765	9	\$27,720	\$3,080	4	0	\$0
Arizona Lutheran Scholarship Organization	213	\$195,626	\$918	160	\$171,968	\$1,075	7	94	\$56,205
Arizona Private Education Scholarship Fund	2,630	\$2,336,483	\$888	1,131	\$2,082,553	\$1,841	96	440	\$917,145
Arizona Scholarship Fund	0	\$442,050		1,005	\$1,205,327	\$1,199	136	0	\$0
Arizona School Choice Trust	649	\$558,264	\$860	233	\$327,762	\$1,407	34	148	\$403,740
Arizona Tax Credit	403	\$369,336	\$916	167	\$269,332	\$1,613	26	10	\$42,597
Arizona Tuition Connection	3,978	\$3,311,493	\$832	1,380	\$1,879,141	\$1,362	127	0	\$0
Arizona Tuition Organization	1,101	\$930,179	\$845	515	\$889,200	\$1,727	10	279	\$375,123
Arizona Waldorf Scholarship Foundation	182	\$137,449	\$755	58	\$111,217	\$1,918	1	1	\$46
Arizona's Catholic Tuition Support Organization (CTSO)	3,203	\$2,508,417	\$783	1,526	\$2,213,032	\$1,450	26	805	\$1,264,323
Best Student Fund	134	\$120,538	\$900	34	\$121,600	\$3,576	2	0	\$0
Brophy Community Foundation	1,075	\$952,485	\$886	313	\$939,150	\$3,000	11	257	\$731,175
Catholic Education Arizona	6,596	\$5,211,851	\$790	3,967	\$4,681,849	\$1,180	37	0	\$0
Chabad Tuition Organization	205	\$166,468	\$812	39	\$153,200	\$3,928	2	0	\$0
Christ Lutheran School Tuition Organization	127	\$108,585	\$855	46	\$128,902	\$2,802	3	0	\$0
Christian Scholarship Foundation	101	\$79,214	\$784	148	\$58,181	\$393	2	0	\$0
Christian Scholarship Fund of Arizona	110	\$83,969	\$763	28	\$73,225	\$2,615	5	0	\$0
Cochise Christian School Tuition Organization	377	\$282,649	\$750	158	\$201,065	\$1,273	10	59	\$70,491
Dynamite Montessori Foundation	45	\$41,581	\$924	21	\$41,166	\$1,960	2	2	\$1,206
Education Liberty Fund	8	\$5,396	\$675	2	\$1,832	\$916	2	0	\$0
Financial Assistance for Independent Schools	239	\$205,910	\$862	73	\$275,219	\$3,770	2	0	\$0
Institute for Better Education	7,668	\$6,569,305	\$857	3,724	\$5,248,701	\$1,409	176	3,582	\$4,987,339
Jewish Education Tax Credit Organization (JETCO)	491	\$410,284	\$836	86	\$396,484	\$4,610	2	23	\$160,064
Jewish Tuition Organization	1,431	\$1,274,766	\$891	444	\$1,150,393	\$2,591	6	0	\$0
Lexington Education Foundation	14	\$9,368	\$669	2	\$8,770	\$4,385	1	0	\$0
Life Development Institute Education Fund	30	\$27,510	\$917	5	\$29,984	\$5,997	2	0	\$0
Lutheran Education Foundation	55	\$41,604	\$756	11	\$20,035	\$1,821	4	0	\$0
Montessori Scholarship Organization	238	\$214,516	\$901	106	\$170,346	\$1,607	11	19	\$32,358

Table 5
FY2017 Switcher Individual Donations and Scholarships by School Tuition Organization

	<u>Donations</u> <u>Scholarships</u>						Future Reserved Scholarships		
School Tuition Organization	#	\$ Amount	Average	#	\$ Amount	Average	# of Schools	#	\$ Amount
Next Generation School Tuition Organization	6	\$5,416	\$903	0	\$0			0	\$0
Northern Arizona Christian School Scholarship Fund	359	\$258,826	\$721	175	\$204,668	\$1,170	5	0	\$0
Orme Primavera Schools Foundation	130	\$113,213	\$871	28	\$117,267	\$4,188	2	0	\$0
Pappas Kids Schoolhouse Foundation	460	\$400,222	\$870	201	\$365,814	\$1,820	10	0	\$0
Pinetop Tuition Support Organization		\$1,064			\$1,064			0	\$0
Scholarships for Educational Excellence Foundation	63	\$49,101	\$779	17	\$27,608	\$1,624	1	10	\$27,139
School Choice Arizona, Inc.	401	\$287,389	\$717	88	\$157,841	\$1,794	33	59	\$36,205
School Tuition Association of Yuma	128	\$88,027	\$688	120	\$83,074	\$692	10	0	\$0
Schools With Heart Foundation	254	\$227,086	\$894	47	\$227,867	\$4,848	3	0	\$0
Shepherd of the Desert Education Foundation	87	\$72,875	\$838	13	\$62,873	\$4,836	3	0	\$0
Southern Arizona Foundation for Education-SAFE Lutheran	62	\$37,848	\$610	40	\$23,820	\$596	2	4	\$3,763
The Zisel Tovah Foundation					\$500				
Tuition Organization for Private Schools	1,196	\$1,019,277	\$852	896	\$861,166	\$961	93	239	\$415,790
Valley Tuition Organization	6	\$4,513	\$752	0	\$0			0	\$0
White Mountain Tuition Support Foundation	177	\$140,553	\$794	42	\$75,000	\$1,786	1	0	\$0
Yuma's Education Scholarship Fund for Kids	506	\$446,973	\$883	307	\$425,918	\$1,387	13	141	\$195,264
TOTALS	46,583	\$39,384,320	\$845	22,348	\$32,990,297	\$1,476	331	7,950	\$12,179,960

Table 6
FY2017 Switcher Individual Scholarships by Income Level

% of Scholarships to Families with

	-	70 Of Scholarships to Families with			
	Switcher Individual	Income up to 185% of	Income from 185% to		
School Tuition Organization	Scholarships	Poverty Level	342.25% of Poverty Level	Remaining %	
Alumnus School Tuition Organization	\$7,464	100.0%	0.0%	0.0%	
America's Scholarship Konnection Inc.	\$2,200	0.0%	100.0%	0.0%	
Arizona Adventist Scholarships, Inc.	\$116,847	71.1%	20.2%	8.7%	
Arizona Christian School Tuition Organization, Inc.	\$6,097,992	29.7%	32.2%	38.0%	
Arizona Community Foundation School Tuition Organization	\$102,628	89.8%	6.8%	3.4%	
Arizona Education and Scholarship Opportunity Program	\$4,060	0.0%	0.0%	100.0%	
Arizona Education First	\$41,735	0.0%	0.0%	100.0%	
Arizona Education Scholarship Foundation	\$148,736	7.8%	36.6%	55.6%	
Arizona Episcopal Schools Foundation	\$381,958	42.0%	16.1%	41.9%	
Arizona Independent Schools Scholarship Foundation	\$574,843	25.6%	34.6%	39.7%	
Arizona International Academy Scholarship Fund	\$27,720	71.3%	6.8%	21.9%	
Arizona Lutheran Scholarship Organization	\$171,968	43.9%	21.1%	35.0%	
Arizona Private Education Scholarship Fund	\$2,082,553	26.8%	34.9%	38.3%	
Arizona Scholarship Fund	\$1,205,327	54.5%	25.2%	20.3%	
Arizona School Choice Trust	\$327,762	59.6%	40.4%	0.0%	
Arizona Tax Credit	\$269,332	23.1%	23.7%	53.2%	
Arizona Tuition Connection	\$1,879,141	11.5%	17.6%	70.9%	
Arizona Tuition Organization	\$889,200	23.6%	34.9%	41.5%	
Arizona Waldorf Scholarship Foundation	\$111,217	92.2%	3.4%	4.4%	
Arizona's Catholic Tuition Support Organization (CTSO)	\$2,213,032	55.5%	28.0%	16.5%	
Best Student Fund	\$121,600	100.0%	0.0%	0.0%	
Brophy Community Foundation	\$939,150	87.7%	11.5%	0.7%	
Catholic Education Arizona	\$4,681,849	50.4%	33.5%	16.1%	
Chabad Tuition Organization	\$153,200	51.6%	23.2%	25.2%	
Christ Lutheran School Tuition Organization	\$128,902	67.1%	24.3%	8.6%	
Christian Scholarship Foundation	\$58,181	41.3%	57.3%	1.4%	
Christian Scholarship Fund of Arizona	\$73,225	78.5%	21.5%	0.0%	
Cochise Christian School Tuition Organization	\$201,065	26.6%	48.2%	25.2%	
Dynamite Montessori Foundation	\$41,166	13.9%	27.4%	58.7%	
Education Liberty Fund	\$1,832	0.0%	30.1%	69.9%	
Financial Assistance for Independent Schools	\$275,219	13.8%	12.2%	73.9%	
Institute for Better Education	\$5,248,701	42.0%	29.8%	28.2%	
Jewish Education Tax Credit Organization (JETCO)	\$396,484	24.0%	27.2%	48.7%	
Jewish Tuition Organization	\$1,150,393	43.9%	33.9%	22.3%	

Table 6
FY2017 Switcher Individual Scholarships by Income Level

% of Scholarships to Families with

	_	70 of Control on po to 1 annied with			
School Tuition Organization	Switcher Individual Scholarships	Income up to 185% of Poverty Level	Income from 185% to 342.25% of Poverty Level	Remaining %	
Lexington Education Foundation	\$8,770	100.0%	0.0%	0.0%	
Life Development Institute Education Fund	\$29,984	6.6%	93.4%	0.0%	
Lutheran Education Foundation	\$20,035	68.2%	31.8%	0.0%	
Montessori Scholarship Organization	\$170,346	36.4%	63.6%	0.0%	
Northern Arizona Christian School Scholarship Fund	\$204,668	36.5%	43.5%	20.0%	
Orme Primavera Schools Foundation	\$117,267	62.3%	16.6%	21.1%	
Pappas Kids Schoolhouse Foundation	\$365,814	98.9%	1.1%	0.0%	
Pinetop Tuition Support Organization	\$1,064		no reported		
Scholarships for Educational Excellence Foundation	\$27,608	76.3%	13.1%	10.6%	
School Choice Arizona, Inc.	\$157,841	59.0%	23.1%	17.9%	
School Tuition Association of Yuma	\$83,074	6.8%	20.1%	73.0%	
Schools With Heart Foundation	\$227,867	56.5%	21.0%	22.5%	
Shepherd of the Desert Education Foundation	\$62,873	50.2%	31.2%	18.6%	
Southern Arizona Foundation for Education-SAFE Lutheran	\$23,820	40.3%	33.6%	26.0%	
The Zisel Tovah Foundation	\$500		transferred to another STO		
Tuition Organization for Private Schools	\$861,166	29.2%	33.5%	37.3%	
White Mountain Tuition Support Foundation	\$75,000	31.8%	37.0%	31.2%	
Yuma's Education Scholarship Fund for Kids	\$425,918	21.4%	24.6%	54.0%	
TOTALS	\$32,990,297	40.5%	29.2%	30.3%	

#### LOW-INCOME CORPORATE INCOME TAX OR INSURANCE PREMIUM TAX CREDIT PROGRAM

The low-income corporate income tax credit and insurance premium tax credit (low-income corporate) for contributions to school tuition organizations are governed by A.R.S. \$\\$ 20-224.06, 43-1089.04, 43-1183, and Chapter 15 in Title 43. Sixty-two STOs were certified to receive corporate donations in FY2017. Statute limits the total amount of low-income corporate tax credit donations that may be made to STOs in a fiscal year, but there is no cap on the tax credit donation amount that can be made by a single corporation. Scorporations may make a donation to claim a tax credit on their corporate income taxes or the Scorporation may pass the credit through to its individual shareholders. In order for the S-corporation to pass the tax credit through to its individual shareholders, the sum of their corporate tax credit donations must be at least \$5,000.

The low-income corporate scholarship is available to K-12 students and preschool students with disabilities. To qualify for a low-income corporate scholarship the family income cannot exceed 342.25% of the poverty level AND one of the following requirements must be met: attended a public school as a full-time student for at least 90 days of the prior fiscal year or one full semester of the current or prior academic year and then transferred from the public school to a private school; OR is enrolling in a private school kindergarten; OR is enrolling in a private preschool program for students with disabilities; OR is a dependent of a member of the armed forces of the United States who is stationed in Arizona pursuant to military orders; OR received for any prior year a scholarship under one of the above criteria OR from the original individual donation program or the switcher individual donation program if the child continued to attend a private school in subsequent years. Additionally, the amount of a scholarship that can be awarded by an STO to a student is limited. For the 2016-2017 academic year no more than \$5,200 could be awarded by an STO to a student in kindergarten through grade 8 and preschool students with disabilities and no more than \$6,500 could be awarded to a student in grades 9 through 12.

## **Low-Income Corporate Donation Approval**

Donations to STOs for the purpose of receiving the low-income student corporate income tax credit or insurance premium tax credit are limited by statute for each fiscal year and the donations for the tax credit must be preapproved. The statutory donation limitation increases by 20% each fiscal year. In FY2017, the limitation was \$61,917,365. The following table shows the statutory limitation compared to the donations approved and donations received by the STOs. The donations made by type of taxpayer are also included.

Low-Income C	Corporate Donation	ons
--------------	--------------------	-----

Fiscal	Statutory			# non-insurance	# insurance	# of S
Year	Limitation	\$ Approved	\$ Received	corporations	companies	corporations
2007	\$10,000,000	\$9,740,800	\$9,535,800	108		
2008	\$12,000,000	\$12,116,000	\$11,996,000	73		
2009	\$14,400,000	\$10,816,006	\$10,495,506	98		
2010	\$17,280,000	\$8,121,508	\$8,100,008	56	4	
2011	\$20,736,000	\$11,376,351	\$11,324,351	60	8	
2012	\$24,883,200	\$19,587,037	\$19,035,987	72	11	
2013	\$29,859,840	\$30,041,114	\$29,858,865	87	27	
2014	\$35,831,808	\$36,571,808	\$35,831,808	65	34	
2015	\$42,998,170	\$43,983,170	\$42,998,170	59	36	
2016	\$51,597,804	\$51,847,804	\$51,597,804	55	49	99
2017	\$61,917,365	\$63,925,164	\$61,907,365	79	44	248

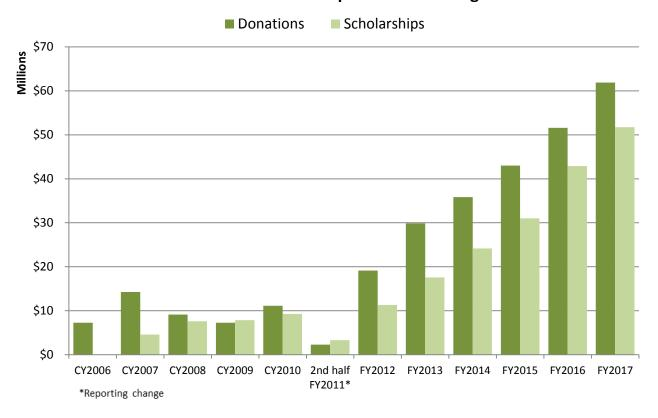
There were 451 donations approved and 445 donations received by STOs in FY2017 for the low-income corporate tax credit. The 445 donations received came from 371 corporations. Forty-four of the 371 corporations were insurance companies donating \$23.7 million and 248 were S-corporations donating \$7.0 million. For FY2017 the average low-income corporate donation was \$139,118.

The size of the 445 donations made to the STOs is shown in the following table. Note that there are companies that make donations to multiple STOs and this data summarizes the donations made and are not aggregated by corporation.

# **Low-Income Corporate Donations by Size**

Donation Size	# of donations	Donation Size	# of donations
\$5,000 or less	95	\$50,001 to \$100,000	51
\$5,001 to \$10,000	86	\$100,001 to \$250,000	38
\$10,001 to \$20,000	49	\$250,001 to \$500,000	32
\$20,001 to \$25,000	29	\$500,001 to \$1,000,000	13
\$25,001 to \$50,000	45	\$1,000,001 and over	7

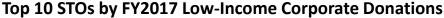
# **Growth in Low Income Corporate Credit Program**

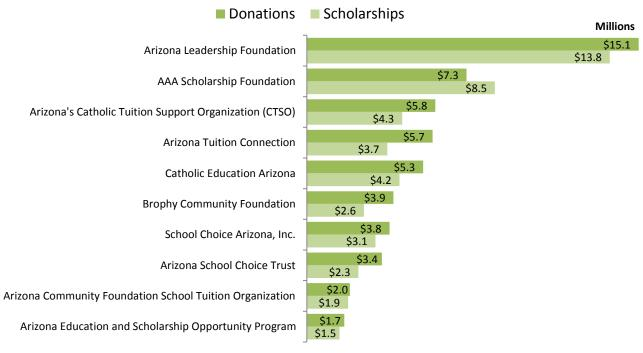


The following table shows the number of STOs collecting low-income corporate donations in each reporting period, the number of donations and the amount of tax credit donations. The percentage change is calculated for prior year amounts reported. No percentage change is calculated for FY2011 as this is the first fiscal year reporting period. The table also shows the number of STOs providing low-income corporate scholarships in each period, the number of scholarships and the amount of scholarships paid. As with the donations data, no percentage change is calculated for FY2011 as this was the first fiscal year reporting period. Please note that the number of scholarships paid does not equate to the number of students receiving scholarships. Many families seek scholarships from multiple STOs, resulting in one child being counted several times in the scholarship counts.

LOW-INCOME CORPORATE INCOME TAX CREDIT PROGRAM

	Low-Income Corporate Donations					Low-Income Corporate Scholarships				
Reporting	# of	#		%	# of	#		%		
Year	STOs	donations	\$ Amount	change	STOs	scholarships	\$ Amount	change		
CY2006	16	86	\$7,260,800		3	35	\$49,380			
CY2007	17	84	\$14,258,000	96.4%	18	1,940	\$4,597,823	NA		
CY2008	15	96	\$9,122,121	-36.0%	19	2,979	\$7,615,639	65.6%		
CY2009	17	93	\$7,285,284	-20.1%	19	3,640	\$7,849,824	3.1%		
CY2010	11	90	\$11,123,657	52.7%	18	4,226	\$9,259,078	18.0%		
FY2011	14	105	\$11,227,351		20	4,569	\$9,111,210			
FY2012	23	133	\$19,135,987	70.4%	21	5,828	\$11,294,842	24.0%		
FY2013	25	179	\$29,858,865	56.0%	26	11,096	\$17,556,127	55.4%		
FY2014	23	156	\$35,831,808	20.0%	25	12,968	\$24,148,068	37.5%		
FY2015	27	154	\$42,998,170	20.0%	27	16,485	\$31,006,331	28.4%		
FY2016	32	276	\$51,597,869 <sup>11</sup>	20.0%	32	19,940	\$42,884,049	38.3%		
FY2017	36	445	\$61,907,365	20.0%	36	20,951	\$51,751,384	20.7%		





# **FY2017 Low-Income Corporate Donations and Scholarships**

Table 7 (pg. 35) shows the number, amount and average of the FY2017 low-income corporate donations received by STO. In addition, the number and amount of scholarships paid by STO as well as the average scholarships<sup>12</sup> and number of schools receiving scholarships is included. This table also provides the number and amount of low-income corporate future reserved scholarships reported by each STO.

 $<sup>^{11}</sup>$  Total donations reported for FY16 were greater than the cap due to a transfer of STO close-out monies from FY15.

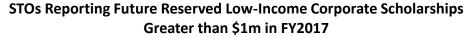
<sup>&</sup>lt;sup>12</sup> The STO average scholarship calculation will include double counting if a student attends two different private schools during the year and an STO awards the student scholarships to both schools.

- Arizona Leadership Foundation received the most low-income corporate donations totaling \$15.1 million or 24% of total donations. Catholic Education Arizona received the largest number of donations at 65 or 15% of the total.
- Corporate Tax Foundation received the largest average low-income corporate donation amount of \$933,333.
- Arizona Leadership Foundation paid the highest amount of low-income corporate scholarships (\$13.8 million or 27% of the total) and awarded the largest number of scholarships (3,932 scholarships or 19% of the total).
- Foundation for Corporate Tax Credit awarded the largest average low-income corporate scholarship of \$5,873.
- Arizona Leadership Foundation awarded low-income corporate scholarships to a total of 134 schools.
- Five STOs provided low-income corporate scholarships to the required minimum of two private schools.

There were five STOs that provided low-income corporate scholarships to only one private school. When verifying an STO's compliance with the statutory requirement to not limit scholarships to only one school, both the low-income and disabled/displaced corporate scholarship programs are reviewed together. Based on information provided by the STOs, two were considered in violation and had 90 days to correct the issue.

# **Future Reserved Low-Income Corporate Scholarships**

STOs also reserved scholarships for specific students for future years. Sixteen STOs reserved an additional \$43.5 million in the low-income corporate donation program for 7,235 students. AAA Scholarship Foundation reported in FY2017 reserving the largest amount of low-income corporate donations for future year scholarships of \$18.3 million for 1,879 students. It should be noted that a portion of the reserved future year awards reported by STOs are for scholarships to be awarded in the upcoming academic year.

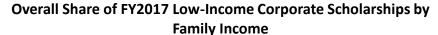


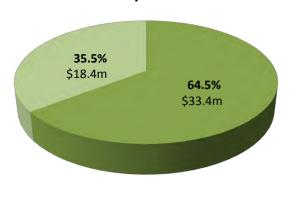


## FY2017 Low-Income Corporate Scholarships by Income Level

Low-income corporate scholarships are to be awarded to families with income less than 342.25% of poverty level. For the 2016-2017 academic year, 342.25% of the federal poverty level for a household of four was

\$83,167. STOs are required to report the percentage of scholarship dollars that go to families with income of 185% or less of poverty level and the percentage of scholarship dollars that go to families with income ranging from above 185% of poverty level to 342.25% of poverty level.





- Families with income up to 185% of poverty level
- Families with income from 185% to 342.25% of poverty level

Table 8 (pg. 36) shows the income level percentages for each STO. Five organizations gave 100% of their scholarships to children in families with income of 185% or less of poverty level.

#### Low-Income Corporate Credit Program 90/10 Calculation

All STOs certified to collect low-income corporate donations in FY2017 were evaluated as to their status in relation to the requirement that 90% of all revenue must be paid out in scholarships. From an administrative viewpoint, no STO is expected to pay out 90% of donations it receives in the current year for scholarships the same year. There will always be a lag between revenue received and revenue paid out and it does not mean that an STO with a percentage of less than 90% is in violation of the law. The 90% requirement is evaluated using two different methods: 1) a review of total donations and scholarships over the life of the STO and 2) calculating 90% of credit donations received in a particular fiscal year and tracking the amount to be awarded within the following two fiscal years. The following table shows the lifetime percentage calculated based on total donations and scholarships (method #1) for those STOs certified to receive low-income corporate donations in FY2017.

# **Low-Income Corporate Credit Program Lifetime 90/10 Ratios**

2011 moonie Corporate Great 1108 am Enclinie 50, 20 maios								
School Tuition Organization		School Tuition Organization	Ratio					
AAA Scholarship Foundation	104.6	Christian Scholarship Foundation	94.5					
Academic Opportunity of Arizona	0.0	Christian Scholarship Fund of Arizona	0.0					
America's Scholarship Konnection Inc.	86.5	Cochise Christian School Tuition Organization	100.0					
Arizona Community Foundation School Tuition	90.1	Corporate Tax Foundation	88.4					
Organization								
Arizona Education and Scholarship Opportunity	71.9	Dynamite Montessori Foundation	90.0					
Program								
Arizona Education First	81.7	Financial Assistance for Independent Schools	103.4					
Arizona Education Scholarship Foundation	24.2	Foundation for Corporate Tax Credit	89.2					
Arizona Episcopal Schools Foundation	86.8	Independent Schools Corporate Tax	87.3					
		Foundation						
Arizona Independent Schools Scholarship Foundation	77.4	Institute for Better Education	98.7					

School Tuition Organization	Ratio	School Tuition Organization	Ratio
Arizona International Academy Scholarship Fund	90.0	Jewish Education Tax Credit Organization (JETCO)	107.1
Arizona Leadership Foundation	89.9	Jewish Tuition Organization	64.2
Arizona Private Education Scholarship Fund	92.1	Lexington Education Foundation	85.0
Arizona Scholarship Fund	90.7	Life Development Institute Education Fund	92.9
Arizona School Choice Trust	84.7	Northern Arizona Christian School Scholarship Fund	92.3
Arizona Tax Credit	90.0	Pinetop Tuition Support Organization	100.0
Arizona Tuition Connection	55.0	School Choice Arizona, Inc.	89.4
Arizona Waldorf Scholarship Foundation	90.9	School Tuition Association of Yuma	92.4
Arizona's Catholic Tuition Support Organization (CTSO)	81.8	Tuition Organization for Private Schools	93.2
Brophy Community Foundation	95.8	Valley Tuition Organization	0.0
Catholic Education Arizona	77.6	Yuma's Education Scholarship Fund for Kids	87.6
Chabad Tuition Organization	90.0		

Four STOs have lifetime ratios below 50.0 because they are newer to the low-income corporate program; their scholarships should increase significantly within the next year or two. Three STOs have a percentage greater than 100% because scholarships reported were paid with revenue that was not tax credit donations or due to reserved scholarships for specific students in future years. These percentages are being monitored annually and if STOs with low percentages do not improve, ADOR will review that program to determine the reason. Based on the yearly 90% calculation (method #2), there are currently no STOs in violation of the 90% requirement.

Table 7

FY2017 Low-Income Corporate Donations and Scholarships by School Tuition Organization

		Donations		Scholarships Fut			Future Rese	Future Reserved Scholarships	
School Tuition Organization	#	\$ Amount	Average	#	\$ Amount	Average	# of Schools	#	\$ Amount
AAA Scholarship Foundation	9	\$7,260,092	\$806,677	1,777	\$8,542,844	\$4,807	104	1,879	\$18,256,500
Academic Opportunity of Arizona	4	\$66,250	\$16,563	0	\$0	. ,		0	\$0
America's Scholarship Konnection Inc.	2	\$37,000	\$18,500	4	\$22,400	\$5,600	3	2	\$9,600
Arizona Community Foundation School Tuition Organization	5	\$1,955,000	\$391,000	644	\$1,873,220	\$2,909	74	0	\$0
Arizona Education and Scholarship Opportunity Program	2	\$1,700,000	\$850,000	576	\$1,481,780	\$2,573	18	0	\$0
Arizona Education First	1	\$25,000	\$25,000	5	\$22,500	\$4,500	1	0	\$0
Arizona Education Scholarship Foundation	16	\$107,000	\$6,688	16	\$25,545	\$1,597	4	0	\$0
Arizona Episcopal Schools Foundation	5	\$891,667	\$178,333	102	\$483,828	\$4,743	6	55	\$1,505,100
Arizona Independent Schools Scholarship Foundation	9	\$835,667	\$92,852	107	\$560,500	\$5,238	3	51	\$1,083,100
Arizona International Academy Scholarship Fund	1	\$25,000	\$25,000	9	\$22,500	\$2,500	2	0	\$0
Arizona Leadership Foundation	31	\$15,080,000	\$486,452	3,932	\$13,768,580	\$3,502	134	0	\$0
Arizona Private Education Scholarship Fund	11	\$512,500	\$46,591	243	\$366,398	\$1,508	57	129	\$235,080
Arizona Scholarship Fund	17	\$229,000	\$13,471	124	\$247,906	\$1,999	18	0	\$0
Arizona School Choice Trust	18	\$3,412,750	\$189,597	1,549	\$2,344,875	\$1,514	78	1,059	\$2,974,734
Arizona Tax Credit	3	\$74,000	\$24,667	79	\$66,600	\$843	15	0	\$0
Arizona Tuition Connection	33	\$5,718,500	\$173,288	1,510	\$3,657,519	\$2,422	108	0	\$0
Arizona Waldorf Scholarship Foundation	0	\$0		14	\$23,419	\$1,673	1	1	\$981
Arizona's Catholic Tuition Support Organization (CTSO)	57	\$5,839,545	\$102,448	1,884	\$4,332,536	\$2,300	28	1,119	\$2,823,426
Brophy Community Foundation	51	\$3,937,500	\$77,206	1,292	\$2,596,467	\$2,010	34	1,537	\$6,816,750
Catholic Education Arizona	65	\$5,285,046	\$81,308	3,598	\$4,208,352	\$1,170	36	47	\$457,249
Christian Scholarship Foundation	0	\$0		150	\$21,785	\$145	2	0	\$0
Christian Scholarship Fund of Arizona	1	\$10,000	\$10,000	0	\$0			0	\$0
Cochise Christian School Tuition Organization	2	\$8,000	\$4,000	9	\$8,000	\$889	2	0	\$0
Corporate Tax Foundation	1	\$933,333	\$933,333	102	\$484,423	\$4,749	5	102	\$2,866,900
Financial Assistance for Independent Schools	3	\$260,000	\$86,667	51	\$276,301	\$5,418	1	27	\$162,700
Foundation for Corporate Tax Credit	4	\$85,000	\$21,250	11	\$64,600	\$5,873	2	0	\$0
Independent Schools Corporate Tax Foundation	3	\$1,183,334	\$394,445	132	\$710,213	\$5,380	6	111	\$2,744,500
Institute for Better Education	16	\$470,000	\$29,375	554	\$588,668	\$1,063	63	698	\$328,224
Jewish Education Tax Credit Organization (JETCO)	3	\$155,000	\$51,667	56	\$138,050	\$2,465	2	18	\$4,500
Jewish Tuition Organization	10	\$888,126	\$88,813	389	\$667,865	\$1,717	6	0	\$0
Lexington Education Foundation	1	\$10,000	\$10,000	2	\$8,495	\$4,248	1	0	\$0
Life Development Institute Education Fund	0	\$0		2	\$3,300	\$1,650	1	0	\$0
Northern Arizona Christian School Scholarship Fund	2	\$88,055	\$44,028	87	\$76,301	\$877	4	0	\$0
Pinetop Tuition Support Organization	1	\$5,000	\$5,000		\$5,000			0	\$0
School Choice Arizona, Inc.	22	\$3,757,500	\$170,795	1,030	\$3,118,335	\$3,028	51	400	\$3,268,485
School Tuition Association of Yuma	25	\$648,000	\$25,920	345	\$602,321	\$1,746	12	0	\$0
Tuition Organization for Private Schools	6	\$152,000	\$25,333	367	\$154,570	\$421	36	0	\$0
Valley Tuition Organization	3	\$57,500	\$19,167	0	\$0			0	\$0
Yuma's Education Scholarship Fund for Kids	2	\$205,000	\$102,500	199	\$175,388	\$881	8	0	\$0
TOTALS	445	\$61,907,365	\$139,118	20,951	\$51,751,384	\$2,470	248	7,235	\$43,537,829

Table 8

FY2017 Low-Income Corporate Scholarships by Income Level

% of Scholarships to Families with

**Low-Income Corporate** Income up to 185% of Income from 185% to 342.25% of Poverty Level **School Tuition Organization Scholarships Poverty Level** AAA Scholarship Foundation \$8,542,844 90.3% 9.7% 0.0% 100.0% America's Scholarship Konnection Inc. \$22,400 72.8% Arizona Community Foundation School Tuition Organization \$1,873,220 27.2% 57.0% \$1,481,780 43.0% Arizona Education and Scholarship Opportunity Program Arizona Education First \$22,500 84.4% 15.6% \$25.545 34.8% 65.2% Arizona Education Scholarship Foundation Arizona Episcopal Schools Foundation \$483,828 70.3% 29.7% Arizona Independent Schools Scholarship Foundation \$560,500 50.1% 49.9% Arizona International Academy Scholarship Fund \$22,500 100.0% 0.0% Arizona Leadership Foundation \$13,768,580 56.2% 43.8% Arizona Private Education Scholarship Fund \$366,398 65.8% 34.2% Arizona Scholarship Fund \$247,906 79.0% 21.0% \$2,344,875 66.9% 33.1% Arizona School Choice Trust Arizona Tax Credit \$66,600 46.2% 53.8% \$3.657.519 60.2% 39.8% Arizona Tuition Connection Arizona Waldorf Scholarship Foundation \$23.419 100.0% 0.0% Arizona's Catholic Tuition Support Organization (CTSO) \$4,332,536 57.9% 42.1% 75.1% 24.9% Brophy Community Foundation \$2,596,467 Catholic Education Arizona \$4,208,352 62.4% 37.6% 42.0% 58.0% \$21,785 Christian Scholarship Foundation Cochise Christian School Tuition Organization \$8.000 100.0% 0.0% \$484.423 56.8% 43.2% Corporate Tax Foundation \$276.301 35.5% 64.5% Financial Assistance for Independent Schools Foundation for Corporate Tax Credit \$64,600 57.0% 43.0% Independent Schools Corporate Tax Foundation \$710,213 50.8% 49.2% Institute for Better Education \$588,668 100.0% 0.0% Jewish Education Tax Credit Organization (JETCO) \$138,050 55.3% 44.7% Jewish Tuition Organization \$667,865 64.3% 35.7% \$8.495 100.0% 0.0% Lexington Education Foundation \$3.300 11.8% 88.2% Life Development Institute Education Fund 52.2% 47.8% Northern Arizona Christian School Scholarship Fund \$76,301 Pinetop Tuition Support Organization \$5.000 did not report School Choice Arizona, Inc. \$3,118,335 42.6% 57.4% School Tuition Association of Yuma \$602.321 45.8% 54.2% **Tuition Organization for Private Schools** \$154,570 53.3% 46.7% Yuma's Education Scholarship Fund for Kids \$175,388 56.1% 43.9% **TOTALS** \$51,751,384 64.5% 35.5%

#### DISABLED/DISPLACED CORPORATE INCOME TAX OR INSURANCE PREMIUM TAX CREDIT PROGRAM

The corporate income tax credit and insurance premium tax credit for contributions to school tuition organizations for scholarships for disabled/displaced students (disabled/displaced corporate) are governed by A.R.S. §§ 20-224.7, 43-1089.04, 43-1184 and Chapter 15 in Title 43. Sixty-two STOs were certified to receive corporate donations in FY2017. Statute limits the total amount of disabled/displaced corporate tax credit donations that may be made to STOs in a fiscal year, but there is no cap on the tax credit donation amount that can be made by a single corporation. S-corporations may make a donation to claim a tax credit on their corporate income taxes or the S-corporation may pass the credit through to its individual shareholders, the sum of their corporate tax credit donations must be at least \$5,000.

The disabled/displaced corporate scholarship is available to K-12 students and preschool students with disabilities. Students receiving scholarships from the disabled/displaced corporate donations must meet one of the following requirements: student has a current or expired Multidisciplinary Evaluation Team (MET) report or Individual Education Plan (IEP) from an Arizona public school (for preschool and K-12); *OR* student has a current or expired 504 plan from an Arizona public school (for K-12 only); *OR* student was placed at one time in the Arizona foster care system (for K-12 only and must be verified by the Arizona Department of Child Safety). Additionally, the total amount of scholarships that a student can be awarded by all STOs is limited to 90% of state aid or the cost of tuition, whichever is less. For the 2016-2017 academic year the amount of 90% of state aid ranged from \$2,058 to \$30,152 depending on the student's grade and additional state aid for a special education category.

#### **Disabled/Displaced Corporate Donation Approval**

Donations to STOs for the purpose of receiving the disabled/displaced student corporate income tax credit or insurance premium tax credit are limited by statute to \$5 million in a fiscal year and the donations for the tax credit must be preapproved. The following table shows the statutory limitation compared to the donations approved and donations received by the STOs. The donations made by type of taxpayer are also included.

Disabled	/Displaced Cor	porate Donations
----------	----------------	------------------

Fiscal	Statutory			#	# insurance	# of S
Year	Limitation	\$ Approved	\$ Received	corporations	companies	corporations
2010	\$5,000,000	\$1,478,880	\$1,478,880	2	4	
2011	\$5,000,000	\$1,079,000	\$1,029,000	3	5	
2012	\$5,000,000	\$283,000	\$283,000	1	5	
2013	\$5,000,000	\$3,580,350	\$3,505,350	6	8	
2014	\$5,000,000	\$3,112,745	\$2,957,765	19	8	
2015	\$5,000,000	\$5,025,000	\$5,000,000	11	17	
2016	\$5,000,000	\$5,325,000	\$5,000,000	13	12	13
2017	\$5,000,000	\$5,147,000	\$5,000,000	9	15	10

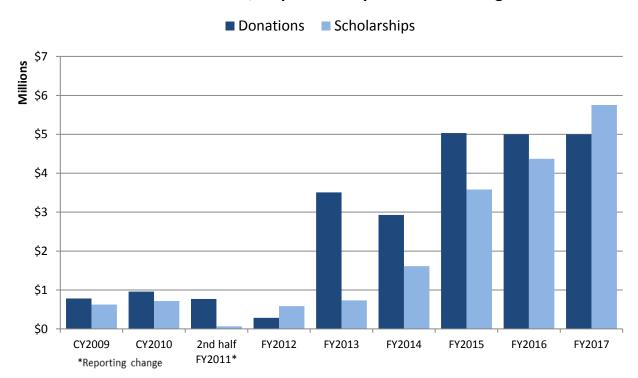
There were 40 donations approved and 40 donations received in FY2017 for the disabled/displaced corporate tax credit. The 40 donations received came from 34 corporations. Fifteen of the 34 corporations were insurance companies donating \$3.7 million and 10 were S-corporations donating \$0.2 million. For FY2017 the average disabled/displaced corporate donation received by STOs was \$125,000.

The range of the 40 donations made to the STOs is shown in the following table. Note that there are companies that make donations to multiple STOs and this data summarizes the donations made and are not aggregated by corporation.

### **Disabled/Displaced Corporate Donations by Size**

Donation Size	# donations	Donation Size	# donations
\$5,000 or less	6	\$50,001 to \$100,000	6
\$5,001 to \$10,000	3	\$100,001 to \$250,000	4
\$10,001 to \$20,000	4	\$250,001 and over	6
\$20,001 to \$50,000	11		

## **Growth in Disabled/Displaced Corporate Credit Program**



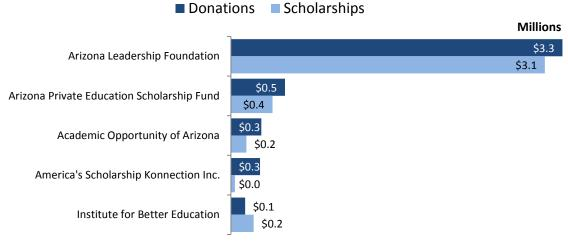
The following table shows the number of STOs collecting disabled/displaced corporate donations in each reporting period, the number of donations and the amount of tax credit donations. The percentage change is calculated for prior year amounts reported. No percentage change is calculated for FY2011 as this is the first fiscal year reporting period. The table also shows the number of STOs providing disabled/displaced corporate scholarships in each period, the number of scholarships and the amount of scholarships paid. As with the donations data, no percentage change is calculated for FY2011 as this was the first fiscal year reporting period. Please note that the number of scholarships paid does not equate to the number of students receiving scholarships. Many families seek scholarships from multiple STOs, resulting in one child being counted several times in the scholarship counts.

## DISABLED/DISPLACED CORPORATE INCOME TAX CREDIT PROGRAM

	Disa	bled/Displaced	d Corporate Dona	tions	Disabled/Displaced Corporate Scholarships					
Reporting	# of	#		%	# of	#		%		
Year	STOs	donations	\$ Amount	change	STOs	scholarships	\$ Amount	change		
CY2009	4	6	\$781,000		5	114	\$625,335			
CY2010	5	8	\$956,880	22.5%	6	166	\$715,424	14.4%		
FY2011	5	13	\$1,204,000	25.8%	5	114	\$559,333	-21.8%		
FY2012	3	6	\$283,000	-76.5%	5	119	\$583,865	4.4%		
FY2013	8	17	\$3,505,350	1138.6%	6	217	\$731,231	25.2%		

	Disa	bled/Displaced	d Corporate Dona	tions	Disabled/Displaced Corporate Scholarships					
Reporting	# of	#		%	# of	#		%		
Year	STOs	donations	\$ Amount	change	STOs	scholarships	\$ Amount	change		
FY2014	11	29	\$2,925,845	-16.5%	8	346	\$1,611,469	120.4%		
FY2015	12	35	\$5,031,920 <sup>13</sup>	72.0%	12	806	\$3,581,873	122.3%		
FY2016	12	40	\$5,000,000	-0.6%	14	934	\$4,370,439	22.0%		
FY2017	12	40	\$5,000,000	0.0%	18	1,103	\$5,750,839	31.6%		





### **FY2017** Disabled/Displaced Corporate Donations and Scholarships

Table 9 (pg. 43) shows the number, amount and average of the FY2017 disabled/displaced corporate donations received by STO. In addition, the number and amount of scholarships paid by STO as well as the average scholarships<sup>14</sup> and number of schools receiving scholarships is included. This table also provides the number and amount of disabled/displaced corporate future reserved scholarships reported by each STO.

- Arizona Leadership Foundation received the most disabled/displaced corporate donations in both number and amount of 12 donations (30% of the total) for \$3.3 million (65% of the total).
- America's Scholarship Konnection Inc. received the largest average disabled/displaced corporate donation amount of \$288,000.
- Arizona Leadership Foundation paid the highest amount of disabled/displaced corporate scholarships (\$3.1 million or 54% of the total) and awarded the largest number of scholarships (361 scholarships or 33% of the total).
- AAA Scholarships Foundation awarded the largest average disabled/displaced corporate scholarship of \$10,009.
- Arizona Leadership Foundation awarded disabled/displaced corporate scholarships to a total of 67 schools.
- 3 STOs provided disabled/displaced corporate scholarships to the required minimum of two private schools.

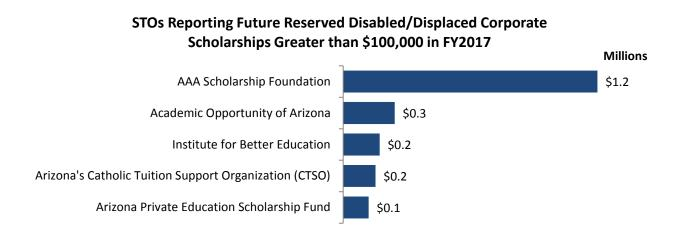
<sup>&</sup>lt;sup>13</sup> Total donations reported for FY15 were greater than the cap due to monies received at the end of FY14 approved under the FY14 cap that were not deposited until FY15.

<sup>&</sup>lt;sup>14</sup> The STO average scholarship calculation will include double counting if a student attends two different private schools during the year and an STO awards the student scholarships to both schools.

There were four STOs that provided disabled/displaced corporate scholarships to only one private school. When verifying an STO's compliance with the statutory requirement to not limit scholarships to only one school, both the low-income and disabled/displaced corporate scholarship programs are reviewed together. Based on information provided by the STOs, three were considered in violation and had 90 days to correct the issue.

### **Future Reserved Disabled/Displaced Corporate Scholarships**

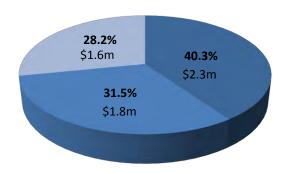
STOs also reserved scholarships for specific students for future years. Nine STOs reserved an additional \$2.1 million in the disabled/displaced corporate donation program for 349 students. AAA Scholarship Foundation reported in FY2017 reserving the largest amount of disabled/displaced corporate donations for future year scholarships of \$1.2 million for 68 students. It should be noted that a portion of the reserved future year awards reported by STOs may be for scholarships to be awarded in the upcoming academic year.



#### FY2017 Disabled/Displaced Corporate Scholarships by Income Level

STOs are required to report the percentage of scholarship dollars that go to families with income of 185% or less of poverty level and the percentage of scholarship dollars that go to families with income ranging from above 185% of poverty level to 342.25% of poverty level. For the 2016-2017 academic year 342.25% of the federal poverty level for a household of four was \$83,167.

# Overall Share of FY2017 Disabled/Displaced Corporate Scholarships by Family Income



- Families with income up to 185% of poverty level
- Families with income from 185% to 342.25% of poverty level
- Families with income greater than 342.25% of poverty level

Table 10 (pg. 44) shows the percentages for each STO. One organization gave 100% of their disabled/displaced corporate scholarships to children in families with income of 185% or less of poverty level while two STOs gave 100% of their scholarships to children in families with income between 185% and 342.25% of poverty level. There were three STOs that gave more than 50% of their disabled/displaced corporate scholarships to children of families with income greater than 342.25% of poverty level.

## Disabled/Displaced Corporate Credit Program 90/10 Calculation

All STOs certified to collect disabled/displaced corporate donations in FY2017 were evaluated as to their status in relation to the requirement that 90% of all revenue must be paid out in scholarships. From an administrative viewpoint, no STO is expected to pay out 90% of donations it receives in the current year for scholarships the same year. There will always be a lag between revenue received and revenue paid out and it does not mean that an STO with a percentage of less than 90% is in violation of the law. The 90% requirement is evaluated using two different methods: 1) a review of total donations and scholarships over the life of the STO and 2) calculating 90% of credit donations received in a particular fiscal year and tracking the amount to be awarded within the following two fiscal years. The following table shows the lifetime percentage calculated based on total donations and scholarships (method #1) for those STOs certified to receive disabled/displaced corporate donations in FY2017.

#### Disabled/Displaced Corporate Credit Program Lifetime 90/10 Ratios

School Tuition Organization	Ratio	School Tuition Organization	Ratio
AAA Scholarship Foundation	91.2	Arizona's Catholic Tuition Support Organization (CTSO)	74.7
Academic Opportunity of Arizona	82.6	Dynamite Montessori Foundation	96.4
America's Scholarship Konnection Inc.	43.3	Financial Assistance for Independent Schools	87.3
Arizona Community Foundation School Tuition	90.5	Institute for Better Education	101.5
Organization			
Arizona Leadership Foundation	76.0	Lexington Education Foundation	85.3
Arizona Private Education Scholarship Fund	92.3	Life Development Institute Education Fund	92.3
Arizona Scholarship Fund	90.0	School Choice Arizona, Inc.	80.2
Arizona School Choice Trust	84.9	Tuition Organization for Private Schools	89.4
Arizona Tuition Connection	90.1	Yuma's Education Scholarship Fund for Kids	88.2

One STO has a lifetime ratio below 50.0 because they are relatively new to the disabled/displaced program; their scholarships should increase significantly within the next year or two. One STO has a percentage greater than 100% because scholarships were with from revenue that was not tax credit donations or due to reserved scholarships for specific students in future years. These percentages are being monitored annually and if STOs with low percentages do not improve, ADOR will review that program to determine the reason. Based on the yearly 90% calculation (method #2), there are currently no STOs in violation of the 90% requirement.

**Table 9 FY2017** Disabled/Displaced Corporate Donations and Scholarships by School Tuition Organization

		<b>Donations</b>			<u>Schola</u>		<b>Future Reserved Scholarships</b>		
School Tuition Organization	#	\$ Amount	Average	#	\$ Amount	Average	# of Schools	#	\$ Amount
AAA Scholarship Foundation	1	\$132,000	\$132,000	80	\$800,723	\$10,009	44	68	\$1,236,860
Academic Opportunity of Arizona	2	\$300,000	\$150,000	24	\$152,841	\$6,368	7	22	\$250,666
America's Scholarship Konnection Inc.	1	\$288,000	\$288,000	12	\$38,863	\$3,239	2	11	\$85,970
Arizona Community Foundation School Tuition Organization	1	\$5,000	\$5,000	105	\$381,201	\$3,630	53	0	\$0
Arizona Leadership Foundation	12	\$3,270,900	\$272,575	361	\$3,097,435	\$8,580	67	0	\$0
Arizona Private Education Scholarship Fund	8	\$533,600	\$66,700	134	\$410,241	\$3,061	38	32	\$124,000
Arizona Scholarship Fund	0	\$0	\$0	2	\$2,002	\$1,001	1	0	\$0
Arizona School Choice Trust	0	\$0	\$0	20	\$77,263	\$3,863	5	16	\$60,778
Arizona Tuition Connection	0	\$0	\$0	25	\$54,000	\$2,160	15	0	\$0
Arizona's Catholic Tuition Support Organization (CTSO)	2	\$55,000	\$27,500	54	\$182,993	\$3,389	25	31	\$157,382
Dynamite Montessori Foundation	0	\$0	\$0	1	\$1,500	\$1,500	1	0	\$0
Financial Assistance for Independent Schools	1	\$75,000	\$75,000	25	\$93,283	\$3,731	2	4	\$37,365
Institute for Better Education	5	\$140,000	\$28,000	154	\$224,120	\$1,455	65	164	\$177,250
Lexington Education Foundation	1	\$30,000	\$30,000	4	\$25,585	\$6,396	1	0	\$0
Life Development Institute Education Fund	0	\$0	\$0	2	\$4,406	\$2,203	1	0	\$0
School Choice Arizona, Inc.	4	\$80,500	\$20,125	24	\$46,059	\$1,919	8	1	\$20
Tuition Organization for Private Schools	2	\$90,000	\$45,000	62	\$138,431	\$2,233	22	0	\$0
Yuma's Education Scholarship Fund for Kids	0	\$0	\$0	14	\$19,893	\$1,421	2	0	\$0
TOTALS	40	\$5,000,000	\$125,000	1,103	\$5,750,839	\$5,214	164	349	\$2,130,291

Table 10
FY2017 Disabled/Displaced Corporate Scholarships by Income Level

% of Scholarships to Families with

		70 of ocholarships to rainines with					
	Disabled/Displaced	Income up to 185% of	Income from 185% to	Remaining %			
School Tuition Organization	Corporate Scholarships	Poverty Level	342.25% of Poverty Level				
AAA Scholarship Foundation	\$800,723	32.9%	23.0%	44.1%			
Academic Opportunity of Arizona	\$152,841	29.1%	42.4%	28.5%			
America's Scholarship Konnection Inc.	\$38,863	83.9%	16.1%	0.0%			
Arizona Community Foundation School Tuition Organization	\$381,201	35.3%	39.8%	24.9%			
Arizona Leadership Foundation	\$3,097,435	45.1%	31.2%	23.7%			
Arizona Private Education Scholarship Fund	\$410,241	28.8%	36.7%	34.5%			
Arizona Scholarship Fund	\$2,002	0.0%	26.3%	73.7%			
Arizona School Choice Trust	\$77,263	0.0%	100.0%	0.0%			
Arizona Tuition Connection	\$54,000	5.6%	43.3%	51.1%			
Arizona's Catholic Tuition Support Organization (CTSO)	\$182,993	50.4%	15.6%	33.9%			
Dynamite Montessori Foundation	\$1,500	0.0%	100.0%	0.0%			
Financial Assistance for Independent Schools	\$93,283	12.6%	28.6%	58.9%			
Institute for Better Education	\$224,120	53.2%	28.3%	18.5%			
Lexington Education Foundation	\$25,585	100.0%	0.0%	0.0%			
Life Development Institute Education Fund	\$4,406	90.4%	9.6%	0.0%			
School Choice Arizona, Inc.	\$46,059	29.4%	44.1%	26.5%			
Tuition Organization for Private Schools	\$138,431	42.4%	23.1%	34.5%			
Yuma's Education Scholarship Fund for Kids	\$19,893	0.0%	73.4%	26.6%			
TOTALS	\$5,750,839	40.3%	31.5%	28.2%			

#### SCHOLARSHIPS BY PRIVATE SCHOOL

STOs provide scholarships from the tax credit donations to students attending qualified Arizona private schools. A qualified school is a preschool that offers services to students with disabilities, and a nongovernmental primary or secondary school (K-12) that is located in this state and that does not discriminate based on race, color, disability, familial status or national origin. All teaching staff and personnel who have unsupervised contact with students are required to be fingerprinted. A qualified school does not include a charter school or any program operated by a charter school.

In terms of where the scholarship money went within Arizona, 63.3% of the scholarships and 63.8% of the scholarship money went to schools located in Maricopa County. The following map shows the number of scholarships, the amount of scholarships and the average scholarship paid out by county in FY2017.

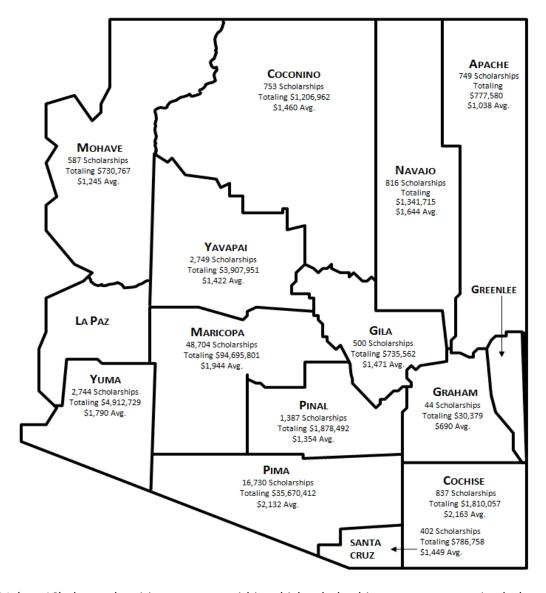


Table 11 (pg. 46) shows the cities or towns within which scholarship money was received, the number of scholarships, total scholarships and the average scholarship amount. The majority of scholarship money and number of scholarships went to students attending private schools within the City of Phoenix. Private schools located in Phoenix received \$49.7 million or 33.5% of the total scholarship amount from all credit programs. The largest average scholarship for a city or town was \$19,151 for a school located in Rimrock.

Table 11
FY2017 Total Scholarships - All Credit Programs by Location of Private School

City/Town	#	\$ Amount	Average		
Ajo	2	\$1,352	\$676		
Anthem	149	\$230,934	\$1,550		
Anthem/Peoria	41	\$63,661	\$1,553		
Avondale	607	\$783,235	\$1,290		
Bapchule	697	\$552,611	\$793		
Benson	20	\$12,909	\$645		
Bisbee	29	\$84,757	\$2,923		
Buckeye	213	\$287,334	\$1,349		
Bullhead City	5	\$13,689	\$2,738		
Bylas	38	\$24,038	\$633		
Camp Verde	242	\$365,734	\$1,511		
Casa Grande	377	\$899,235	\$2,385		
Cave Creek	390	\$829,664	\$2,127		
Chandler	3,848	\$8,040,088	\$2,089		
Chino Valley	43	\$59,786	\$1,390		
Cottonwood	643	\$1,062,726	\$1,653		
Douglas	232	\$874,980	\$3,771		
El Mirage	12	\$6,102	\$509		
Flagstaff	713	\$1,106,473	\$1,552		
Florence	15	\$8,373	\$558		
Gilbert	2,265	\$5,428,029	\$2,396		
Gilbert, Glendale, Phoenix, Scottsdale	102	\$203,036	\$1,991		
Gilbert/Goodyear	115	\$485,477	\$4,222		
Gilbert/Tempe	97	\$580,420	\$5,984		
Glendale	3,513	\$5,177,286	\$1,474		
Globe	16	\$5,619	\$351		
Goodyear	1,547	\$2,323,285	\$1,502		
Holbrook	40	\$41,916	\$1,048		
Kingman	289	\$230,943	\$799		
Kykotsmovi	95	\$99,069	\$1,043		
Lake Havasu City	293	\$486,135	\$1,659		
Laveen	30	\$41,140	\$1,371		
Litchfield Park	394	\$603,840	\$1,533		
Maricopa	4	\$6,055	\$1,514		
Mayer	42	\$214,381	\$5,104		
Mesa	2,240	\$4,207,804	\$1,878		
Mesa/Gilbert	65	\$202,518	\$3,116		
Nogales	402	\$786,758	\$1,957		
Oro Valley	386	\$931,567	\$2,413		
Page	12	\$10,370	\$864		
Paradise Valley	874	\$2,706,639	\$3,097		
Payson	180	\$278,112	\$1,545		
Peoria	180	\$434,975	\$2,417		
Peridot	62	\$23,831	\$384		
Phoenix	26,250	\$49,737,739	\$1,895		
I HOUTIN	20,200	Ψ-5,1 51,1 55	ψ1,033		

Table 11

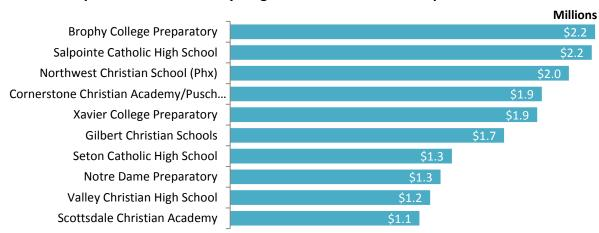
FY2017 Total Scholarships - All Credit Programs by Location of Private School

City/Town	#	\$ Amount	Average
Picacho	4	\$7,361	\$1,840
Pinetop	8	\$17,687	\$2,211
Prescott	1,777	\$2,167,022	\$1,219
Queen Creek	81	\$128,647	\$1,588
Rimrock	2	\$38,302	\$19,151
Rock Point	84	\$212,159	\$2,526
Safford	6	\$6,341	\$1,057
San Carlos	242	\$428,000	\$1,769
San Tan Valley	209	\$276,210	\$1,322
Scottsdale	3,453	\$8,500,383	\$2,462
Sedona	28	\$90,119	\$3,219
Show Low	462	\$962,190	\$2,083
Sierra Vista	475	\$704,967	\$1,484
St. Michael	665	\$565,421	\$850
Sun Valley	31	\$38,325	\$1,236
Surprise	76	\$57,075	\$751
Tempe	1,920	\$3,290,880	\$1,714
Tucson	16,342	\$34,737,493	\$2,126
Waddell	12	\$41,800	\$3,483
Whiteriver	102	\$39,622	\$388
Wickenburg	288	\$401,407	\$1,394
Willcox	81	\$132,444	\$1,635
Winslow	78	\$142,906	\$1,832
Youngtown	23	\$31,050	\$1,350
Yuma	2,744	\$4,912,729	\$1,790
TOTAL	77,002	\$148,485,165	\$1,928

Total will not match data in other tables due to missing school information.

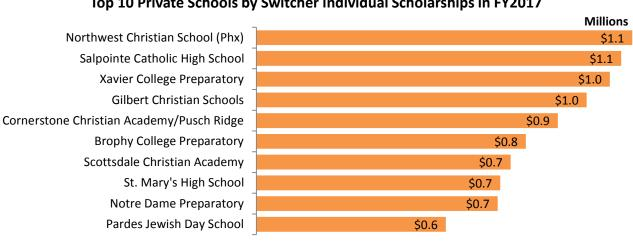
#### **FY2017 Scholarships by Private School**

STOs provided scholarships from all four credit programs to 357 private schools in FY2017. There were 52 private schools that received scholarship money from 11 or more STOs. Two private schools, Northwest Christian School and Xavier College Preparatory, received scholarships from 20 STOs. Of the 357 private schools, 78 received scholarship money from only one STO. Table 12 (pg. 51) lists the 357 private schools with students that received scholarship money from one or more of the four credit programs in FY2017. In addition, the total average scholarship for all credit programs and the sum of future reserved scholarships for all credit programs are provided.



Top 10 Private Schools by Original Individual Scholarships in FY2017

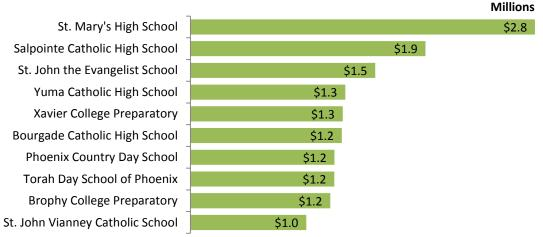
Original Individual Scholarships – Ten private schools received more than \$1.0 million in original individual scholarships in FY2017. Northwest Christian School (Phx) received the largest number of original individual scholarships totaling 1,156 while Sedona Sky Academy had the largest average original individual scholarship of \$25,194.



Top 10 Private Schools by Switcher Individual Scholarships in FY2017

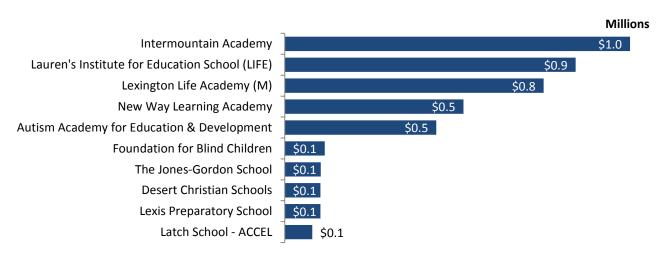
Switcher Individual Scholarships - Three private schools received more than \$1.0 million in switcher individual scholarships in FY2017. Northwest Christian School (Phx) received the largest number of switcher individual scholarships totaling 757 while Foundation for Blind Children had the largest average switcher individual scholarship of \$20,209.

Top 10 Private Schools by Low-Income Corporate Scholarships in FY2017



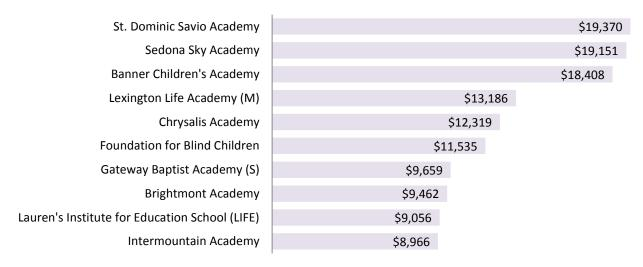
**Low-Income Corporate Scholarships** – Nine private schools received more than \$1.0 million in low-income corporate scholarships in FY2017. St. Mary's High School received the largest number of low-income corporate scholarships totaling 969 while Intermountain Academy had the largest average low-income corporate scholarship of \$6,020.

Top 10 Private Schools by Disabled/Displaced Corporate Scholarships in FY2017



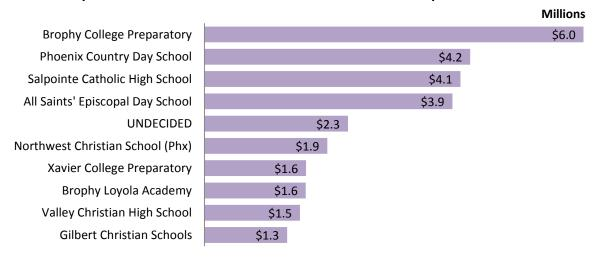
**Disabled/Displaced Corporate Scholarships** – One private school received more than \$1.0 million in disabled/displaced corporate scholarships in FY2017. New Way Learning Academy received the largest number of disabled/displaced corporate scholarships totaling 101 while St. Dominic Savio Academy had the largest average disabled/displaced corporate scholarship of \$23,202.

Top 10 Private Schools by Total Average Scholarship in FY2017



**Total Average Scholarships** – The FY2017 total overall average scholarship for all credit programs was \$1,928. Six private schools received scholarships from one or more of the credit programs that provided an overall average scholarship greater than \$10,000.

Top 10 Private Schools with Future Reserved Scholarships in FY2017



**Future Reserved Scholarships for All Credit Programs** – In FY2017 STOs reported future reserved scholarships for students attending 372 private schools. Those students who have not identified a private school to the STO at the time of the report (scholarships for new applicants reserved for following academic year or students that will be transitioning to a different school) are included in the "Undecided" category. Sixteen private schools were reported by STOs to have students with future reserved scholarships greater than \$1 million from one or more of the credit programs. Salpointe Catholic High School has the largest number of students with future reserved scholarships at 1,468. It should be noted that a portion of the reserved future year awards reported by STOs may be for scholarships to be awarded in the upcoming academic year.

Table 12
FY2017 Scholarships by Private School

Private School   Number   SAmourt									d/Displaced			Sum of All Future	
2nd Street Children's School 13 S38,894 13 S4,431 3 \$4,700 0 9 S2,222 26 S54,757 19 S18 Psath Christian Chool 9 9 S61,848 94 \$137,700 0 90 S865 79 S180,064 A Child's View 0 30 0 50 0 50 0 90 S86 79 S180,064 A Child's View 0 30 0 50 0 50 0 90 S86 79 S180,064 A Child's View 0 30 0 50 0 50 0 90 S86 79 S180,064 A Child's View 0 30 0 50 0 90 0 90 S86,063 31,186 9 S32,023 A Child's View 0 50 0 50 0 90 0 90 S86,063 59 S180,064 A Child's View 0 50 0 50 0 90 0 90 S86,063 59 S180,064 A Child's View 0 50 0 50 0 90 0 90 S86,066 6 S36,488 A Chee Short View 1 50 S86,063 50 S86,064 50 S86,06										Total Average			
918 Psenia Christian School 92 S89,194 92 S1,848 94 \$137,704 0 \$0 \$90 \$905 79 \$160,004 ADRIGO View 0 0 \$0,00 \$0 \$0 \$0 \$0 \$0 \$0 \$0 \$0 \$0 \$90 \$30,000 ADRIGO View 1 6 \$30,004 12 \$47,511 16 \$65,570 13 \$38,633 \$3,166 9 \$30,233 Ace Academy 4 \$73,61 0 \$50 0 \$50 0 \$50 0 \$0 \$3,166 9 \$30,233 Ace Academy 4 \$73,61 0 \$50 0 \$50 0 \$0 \$0 \$1,840 3 \$3,584 Acton Academy 4 \$71,63 3 \$52,333 0 \$0 0 \$0 0 \$0 \$1,769 0 \$30,440 Acton Academy 4 \$71,63 3 \$52,333 0 \$0 0 \$0 0 \$0 \$1,769 0 \$30,440 Acton Academy 4 \$71,63 3 \$52,333 0 \$0 0 \$0 0 \$0 \$1,769 0 \$30,440 Acton Academy 4 \$71,63 3 \$52,333 0 \$0 0 \$0 0 \$0 \$1,769 0 \$30,440 Acton Academy 4 \$71,63 3 \$52,333 0 \$0 0 \$0 0 \$0 \$1,769 0 \$30,440 Acton Academy 4 \$71,63 3 \$52,333 0 \$0 0 \$0 0 \$0 \$1,769 0 \$30,440 Acton Academy 4 \$71,63 3 \$52,333 0 \$0 0 \$0 0 \$0 \$1,769 0 \$30,440 Acton Academy 4 \$71,63 3 \$52,333 0 \$0 0 \$0 0 \$0 \$1,769 0 \$30,440 Acton Academy 4 \$71,63 3 \$52,333 0 \$0 0 \$0 0 \$0 \$1,769 0 \$30,440 Acton Academy 2 \$71,63 5 \$1,610 11 \$90,000 7 \$33,000 0 \$0 \$40,800 12 \$44,805 12 \$44,873 Alaca Montessori 1 0 \$16,110 11 \$90,000 7 \$33,000 0 \$0 \$20,000 \$0 \$44,805 12 \$44,873 Alaca Montessori 1 0 \$16,110 11 \$90,000 7 \$33,000 0 \$0 \$44,377 3 \$90,000 Ala Saints Cathoric School (Our Lady of the Mountains) 1 5 \$66,83 9 \$44,000 0 \$0 0 \$0 \$44,377 3 \$90,000 Ala Saints Cathoric School (Our Lady of the Mountains) 2 7 \$72,22 31 \$89,479 46 \$90,286 0 \$0 \$17,76 67 \$155,337 Anhabassador Christian Academy 3 3 \$20,000 1 \$0 \$20,000 \$30					•					•			
A Child's Vew													
Abbie Loveland Tuller					· · · · ·							' '	
Ace Academy 4 \$7,361 0 \$50 0 \$50 0 \$50 \$1,840 3 \$3,544 ACES (Austin Centers for Exceptional Students) 0 \$0 \$1 \$1,550 0 \$0 \$0 \$0 \$3,516 6 \$35,468 ACES (Austin Centers for Exceptional Students) 0 \$1 \$1,550 0 \$0 \$0 \$0 \$1,576 0 \$50 \$80 Adobs Advantist Christian School 12 \$12,396 5 \$3,446 0 \$0 \$0 \$0 \$0 \$51,769 0 \$50 Adobs Advantist Christian School 12 \$12,396 5 \$3,446 0 \$0 \$0 \$0 \$0 \$50 \$4,807 1 \$48,867 Aces (Austin Centers for Exceptional Students) 12 \$12,396 5 \$3,446 0 \$0 \$0 \$0 \$0 \$0 \$50 \$4,807 1 \$48,867 Aces (Austin Centers for Exceptional Students) 12 \$12,396 5 \$3,446 0 \$0 \$0 \$0 \$0 \$0 \$50 \$4,807 1 \$48,867 Aces (Austin Centers for Exceptional Students) 12 \$12,396 5 \$3,446 0 \$0 \$0 \$0 \$0 \$0 \$40 \$40 \$48,867 Aces (Austin Centers for Exceptional Students) 13 \$13,300 \$1 \$1,776 \$10 \$10 \$10 \$10 \$10 \$10 \$10 \$10 \$10 \$10		-		-		-						·	
ACES (Austin Centers for Exceptional Students) ACES (Austin Centers for													
Actor Academy         4         \$7,153         3         \$5,233         0         \$0         \$0         \$1,769         0         \$30           Adobe Adventist Christian School         12         \$12,396         5         \$3,146         0         \$0         \$0         \$30         \$141         1         \$326           Arwantukee Foothills Montessori         6         \$33,461         6         \$24,212         0         \$0         \$0         \$4,806         12         \$41,873           Ajo Calvary Christian Academy         2         \$13,532         0         \$0         \$0         \$0         \$50         \$52,283         0         \$0         \$0         \$0         \$50         \$52,283         0         \$0         \$0         \$0         \$50         \$56,503         3         \$2,744         \$10         \$0         \$0         \$0         \$0         \$44,377         \$3         \$59,000         \$0         \$0         \$0         \$44,377         \$3         \$59,000         \$0         \$0         \$0         \$44,377         \$3         \$59,000         \$0         \$0         \$43,377         \$3         \$59,000         \$0         \$0         \$1,776         \$67         \$55,5337         \$41 <t< td=""><td>,</td><td></td><td></td><td></td><td></td><td></td><td></td><td></td><td></td><td></td><td></td><td></td></t<>	,												
Adobe Advented Christian School 12 \$12,396 \$ \$ \$3,446 \$ 0 \$ \$0 \$ 0 \$ \$0 \$ \$30 \$ \$4,006 \$12 \$41,873 \$Anwatukee Forthills Mortessori 6 6 \$33,461 6 8 \$24,212 0 0 \$0 0 0 \$0 \$50 \$506 12 \$41,873 \$Ago Calvary Christian Academy 2 \$1,552 0 \$0 0 \$0 0 \$0 \$0 \$506 3 \$2,754 \$Aldea Montessori 10 \$161,110 \$11 \$93,009 7 \$33,200 0 \$0 \$0 \$0 \$20,835 0 \$0 \$0 \$0 \$0 \$0 \$0 \$0 \$0 \$0 \$0 \$0 \$0 \$				•			·						
Almatriake Foothills Montessori 6 \$33.461 6 \$24.212 0 \$0 \$0 \$0 \$0 \$50 \$4.806 12 \$41.873 Ajo Calavary Christian Academy 2 \$1.352 0 \$0 \$0 0 \$0 \$0 \$0 \$0 \$50 \$0 \$0 \$0 \$0 \$0 \$0 \$0 \$0 \$0 \$0 \$0 \$0 \$0				3		0	· · · · · · · · · · · · · · · · · · ·	0			0		
Ajo Calvary Christian Academy 2 \$1,352 0 \$0 \$0 0 \$0 0 \$0 \$676 3 \$2,754 Aldea Montessori 10 \$16,110 11 \$9,000 7 \$33,200 0 \$0 \$0 \$2,083 0 \$0 \$0 \$0 \$0 \$0 \$0 \$0 \$0 \$0 \$0 \$0 \$0 \$				5		0		,				·	
Aldea Montessori         10         \$16,110         11         \$9,000         7         \$33,200         0         \$0         \$2,083         0         \$0           Aleph Bet Kindergarten         17         \$100,000         26         \$85,210         0         \$0         \$0         \$4,377         3         \$9,000           All Saints Catholic School (Our Lady of the Mountains)         57         \$78,232         31         \$89,479         46         \$90,296         0         \$0         \$1,776         67         \$155,337           All Saints Catholic School (Our Lady of the Mountains)         174         \$442,812         105         \$262,450         179         \$628,420         0         \$0         \$3,349         193         \$3,927,833           All Saints Episcopal Day School         174         \$442,812         105         \$262,450         179         \$628,420         0         \$0         \$3,349         193         \$3,927,833           All Saints Episcopal Day School         174         \$442,812         105         \$26,260         179         \$628,401         3         33,369         \$3,3927,833           All Saints Catholic School         383         \$382,108         18         \$36,436         \$26,202         \$600				6									
Aleph Bet Kindergarten		2	\$1,352	0		0	\$0	0	\$0	\$676	3	\$2,754	
Al-Huda School   15   \$56,638   9   \$41,400   0   \$0   \$0   \$0   \$4,085   0   \$0   \$0   \$1,776   \$78,232   31   \$59,479   46   \$90,296   0   \$0   \$1,776   \$67   \$155,337   \$13   \$1,200   \$1,200   \$1,776   \$1,200   \$1,776   \$1,200   \$1,200   \$1,776   \$1,200   \$1,200   \$1,776   \$1,200   \$1,20	Aldea Montessori	10	\$16,110	11	\$9,009	7	\$33,200	0	\$0	\$2,083	0	\$0	
All Saints Catholic School (Our Lady of the Mountains) 57 \$78,232 \$31 \$89,479 \$46 \$90,296 \$0 \$50 \$3,1776 67 \$155,337 All Saints' Episcopal Day School \$174 \$442,812 \$105 \$262,450 179 \$282,8420 \$0 \$0 \$0 \$3,349 \$13 \$3,927,833 Ambassador Christian Academy \$53 \$82,08 \$18 \$37,198 \$6 \$8,041 \$3 \$300 \$1,596 \$45 \$43,812 \$44,847 \$157,475 \$99 \$100,824 \$40 \$100,824	Aleph Bet Kindergarten	17	\$103,000	26	\$85,210	0	\$0	0	\$0	\$4,377	3	\$9,000	
All Saints' Episcopal Day School 174 \$442,812 105 \$262,450 179 \$828,420 0 \$50 \$3,349 193 \$3,927,833 Ambassador Christian Academy 53 \$82,108 18 \$37,198 6 \$8,041 3 \$300 \$1,596 45 \$43,851 American Family Education 43 \$32,865 36 \$20,882 2 \$600 2 \$5,000 \$714 4 \$18,204 American Indian Christian School 27 \$67,005 6 \$24,699 0 \$0 0 \$0 \$52,779 4 \$7,255 Annunciation Catholic School 83 \$127,039 82 \$106,924 46 \$173,430 10 \$22,375 \$1,945 32 \$42,847 Apache Baptist Academy 22 \$13,943 16 \$10,095 0 \$0 0 \$0 \$50 \$533 4 \$914 Apache Baptist Academy 22 \$13,943 16 \$10,095 0 \$0 0 \$0 \$533 4 \$914 Apache Baptist Academy 1 \$1,350 1 \$1,350 1 \$1,350 21 \$28,350 0 \$0 \$0 \$5,518 0 \$0 \$0 \$4,700 \$1,350 11 \$27,300 \$1,700 \$1	Al-Huda School	15	\$56,638	9	\$41,400	0	\$0	0	\$0	\$4,085	0	\$0	
Ambassador Christian Academy         53         \$82,108         18         \$37,198         6         \$8,041         3         \$300         \$1,596         45         \$43,851           American Family Education         43         \$32,865         36         \$20,822         2         \$600         2         \$5,000         \$714         4         \$18,204           American Indian Christian School         27         \$67,005         6         \$24,699         0         \$0         \$0         \$2,779         4         \$7,255           Annunciation Catholic School         83         \$127,039         82         \$106,924         46         \$173,430         10         \$22,375         \$1,945         32         \$42,847           Apache Baptist Academy         22         \$13,943         16         \$10,095         0         \$0         \$0         \$633         4         \$914           Apostolic Faith Center Christian Academy         1         \$1,350         1         \$1,350         21         \$28,350         0         \$0         \$0         \$5,350         11         \$27,350         11         \$27,301         11         \$27,301         11         \$27,301         11         \$27,301         11         \$27,301 <td< td=""><td>All Saints Catholic School (Our Lady of the Mountains)</td><td>57</td><td>\$78,232</td><td>31</td><td>\$69,479</td><td>46</td><td>\$90,296</td><td>0</td><td>\$0</td><td>\$1,776</td><td>67</td><td>\$155,337</td></td<>	All Saints Catholic School (Our Lady of the Mountains)	57	\$78,232	31	\$69,479	46	\$90,296	0	\$0	\$1,776	67	\$155,337	
American Family Education 43 \$32,865 36 \$20,822 2 \$600 2 \$5,000 \$714 4 \$16,204 American Indian Christian School 27 \$67,005 6 \$24,699 0 \$0 \$0 \$0 \$0 \$2,779 4 \$7,255 Annunciation Catholic School 83 \$127,039 82 \$106,924 46 \$173,430 10 \$22,375 \$1,945 32 \$42,847 Apache Baptist Academy 22 \$13,943 16 \$10,095 0 \$0 \$0 \$0 \$0 \$633 4 \$914 Apache Baptist Academy 1 \$1,350 1 \$1,350 21 \$28,350 0 \$0 \$0 \$1,350 11 \$27,300 Arcadia Montessori 7 \$46,128 6 \$20,928 0 \$0 \$0 \$0 \$5,158 0 \$0 \$0 \$0 \$0 \$0 \$0 \$0 \$0 \$0 \$0 \$0 \$0 \$	All Saints' Episcopal Day School	174	\$442,812	105	\$262,450	179	\$828,420	0	\$0	\$3,349	193	\$3,927,833	
American Indian Christian School         27         \$67,005         6         \$24,699         0         \$0         0         \$0         \$2,779         4         \$7,255           Annunciation Catholic School         83         \$127,039         82         \$106,924         46         \$173,430         10         \$22,375         \$1,945         32         \$42,847           Apache Baptist Academy         22         \$13,943         16         \$10,995         0         \$0         \$0         \$633         4         \$914           Apostolic Faith Center Christian Academy         1         \$1,350         1         \$1,350         21         \$28,350         0         \$0         \$5,158         0         \$27,300           Arcadia Montessori         7         \$46,128         6         \$20,928         0         \$0         \$0         \$5,158         0         \$0           Arizona Christian Academy (was Joyful Beginnings         4         \$16         \$16,880         0         \$0         \$0         \$0         \$2,095         20         \$28,046           Arizona Cultural Academy         18         \$54,361         16         \$16,880         0         \$0         \$0         \$0         \$2,095         20 <td< td=""><td>Ambassador Christian Academy</td><td>53</td><td>\$82,108</td><td>18</td><td>\$37,198</td><td>6</td><td>\$8,041</td><td>3</td><td>\$300</td><td>\$1,596</td><td>45</td><td>\$43,851</td></td<>	Ambassador Christian Academy	53	\$82,108	18	\$37,198	6	\$8,041	3	\$300	\$1,596	45	\$43,851	
Annunciation Catholic School   83   \$127,039   82   \$106,924   46   \$173,430   10   \$22,375   \$1,945   32   \$42,847   Apache Baptist Academy   22   \$13,943   16   \$10,095   0   \$0   0   \$0   \$633   4   \$914   Apostolic Faith Center Christian Academy   1   \$1,350   1   \$1,350   21   \$28,350   0   \$0   \$0   \$1,350   11   \$27,300   Aracadia Montessori   7   \$46,128   6   \$20,928   0   \$0   0   \$0   \$5,158   0   \$0   Arizona Christian Academy (was Joyful Beginnings Academy)   18   \$54,361   16   \$16,880   0   \$0   \$0   \$0   \$2,095   20   \$28,046   Arizona Cultural Academy   156   \$279,321   118   \$214,564   209   \$368,841   0   \$0   \$31,786   159   \$598,235   Arizona Lutheran Academy   8   \$28,131   5   \$19,769   5   \$14,500   0   \$0   \$0   \$3,467   2   \$22,500   Arizona Lutheran Academy   164   \$364,388   91   \$140,915   78   \$151,041   0   \$0   \$1,777   102   \$176,046   Arrowhead Christian Academy   144   \$157,475   99   \$92,294   35   \$77,909   2   \$1,750   \$1,177   102   \$176,046   Arrowhead Montessori School   7   \$19,003   6   \$11,499   0   \$0   \$0   \$0   \$1,350   \$3,500   \$0   \$0   Ascension Lutheran School   47   \$54,143   34   \$13,363   0   \$0   \$0   \$0   \$1,371   74   \$89,180   Autism Academy   6   \$13,300   5   \$5,822   2   \$4,000   11   \$42,2875   \$18,408   1   \$46,350   Banner Children's Academy   1   \$13,940   0   \$0   \$0   1   \$22,875   \$18,408   1   \$46,350   Banner Children's Academy   1   \$13,940   0   \$0   \$0   \$0   1   \$22,875   \$18,408   1   \$46,350   Banner Children's Academy   1   \$46,350   \$0   \$0   \$0   \$0   \$0   \$0   \$0	American Family Education	43	\$32,865	36	\$20,822	2	\$600	2	\$5,000	\$714	4	\$18,204	
Apache Baptist Academy 22 \$13,943 16 \$10,095 0 \$0 0 \$0 \$633 4 \$914 Apostolic Faith Center Christian Academy 1 \$1,350 1 \$1,350 21 \$28,350 0 \$0 \$0 \$1,350 11 \$27,300 Arcadia Montessori 7 \$46,128 6 \$20,928 0 \$0 \$0 0 \$0 \$5,158 0 \$0 \$0 \$0 \$472,000 Arcademy (was Joyful Beginnings Academy) 18 \$54,861 16 \$16,880 0 \$0 \$0 \$0 \$2,095 20 \$28,046 Arizona Cultural Academy (\$85,095 20 \$28,046 Arizona Cultural Academy (\$85,095 20 \$28,046 Arizona Cultural Academy (\$85,095 20 \$28,046 Arizona Language Preparatory \$8 \$28,131 5 \$19,769 5 \$14,500 0 \$0 \$0 \$3,467 2 \$22,500 Arizona Language Preparatory \$0 \$0 \$0 \$0 \$0 \$0 \$0 \$0 \$1,786 \$159 \$598,235 Arizona Lutheran Academy \$164 \$364,388 91 \$140,915 78 \$151,041 0 \$0 \$0 \$1,971 62 \$224,996 Arrowhead Christian Academy \$144 \$157,475 99 \$92,294 35 \$77,909 2 \$1,750 \$1,177 102 \$176,046 Arrowhead Montessori School \$7 \$19,003 6 \$11,499 0 \$0 \$0 \$0 \$2,346 6 \$7,530 ASCEND \$0 \$0 \$0 \$0 \$1,324 16 \$14,689 Atlians Academy Arokhead Christian Academy \$17 \$54,143 34 \$13,363 0 \$0 \$0 \$0 \$13,324 16 \$14,689 Atlians Academy \$17 \$54,143 34 \$13,363 0 \$0 \$0 \$0 \$13,324 16 \$14,689 Atlians Academy \$17 \$54,143 34 \$13,363 0 \$0 \$0 \$0 \$13,324 16 \$14,689 Atlians Academy \$17 \$54,143 34 \$13,363 0 \$0 \$0 \$0 \$13,324 16 \$14,689 Atlians Academy \$17 \$54,143 34 \$13,363 0 \$0 \$0 \$0 \$0 \$1,324 16 \$14,689 Atlians Academy \$17 \$54,143 34 \$13,363 0 \$0 \$0 \$0 \$13,324 16 \$14,689 Atlians Academy \$17 \$54,143 34 \$13,363 0 \$0 \$0 \$0 \$13,324 16 \$14,689 Atlians Academy \$17 \$54,143 34 \$13,363 0 \$0 \$0 \$0 \$0 \$13,324 16 \$14,689 Atlians Academy \$17 \$54,143 34 \$13,363 0 \$0 \$0 \$0 \$0 \$13,324 16 \$14,689 Atlians Academy \$18,000 \$10 \$13,300 \$1 \$2,372 \$3,483 3 \$1,961 AZ Aspire Academy \$1 \$14,090 \$0 \$0 \$0 \$0 \$1,324 \$14 \$15,000 \$1,000 \$10 \$1,000 \$10 \$1,000 \$10 \$1,000 \$10 \$1,000 \$10 \$1,000 \$10 \$1,000 \$10 \$1,000 \$10 \$1,000 \$10 \$1,000	American Indian Christian School	27	\$67,005	6	\$24,699	0	\$0	0	\$0	\$2,779	4	\$7,255	
Apostolic Faith Center Christian Academy	Annunciation Catholic School	83	\$127,039	82	\$106,924	46	\$173,430	10	\$22,375	\$1,945	32	\$42,847	
Aradia Montessori 7 \$46,128 6 \$20,928 0 \$0 \$0 \$0 \$0 \$5,158 0 \$5 Arizona Christian Academy (was Joyful Beginnings Academy) 18 \$54,361 16 \$16,880 0 \$0 \$0 \$0 \$0 \$2,095 20 \$28,046 Arizona Cultural Academy 166 \$279,321 118 \$214,564 209 \$366,841 0 \$0 \$0 \$1,786 159 \$598,235 Arizona International Academy 8 \$28,131 5 \$19,769 5 \$14,500 0 \$0 \$0 \$3,467 2 \$2,200 Arizona Language Preparatory 0 \$0 \$0 \$0 \$0 \$0 \$0 \$1,786 159 \$598,235 Arizona Lutheran Academy 164 \$364,388 91 \$140,915 78 \$151,041 0 \$0 \$0 \$1,971 62 \$224,896 Arrowhead Christian Academy 144 \$157,475 99 \$92,294 35 \$77,909 2 \$1,750 \$1,177 102 \$176,046 Arrowhead Montessori School 7 \$19,003 6 \$11,499 0 \$0 \$0 \$0 \$3,500 \$0 \$0 Ascension Lutheran School 17 \$54,143 34 \$13,363 0 \$0 \$0 \$0 \$1,324 16 \$14,689 Attonement Lutheran School 47 \$65,667 40 \$52,330 9 \$13,424 0 \$0 \$1,371 74 \$89,180 Autism Academy 6 Education & Development 29 \$59,862 25 \$39,781 8 \$29,100 35 \$451,677 \$5,984 13 \$225,422 Awakening Seed School 32 \$114,098 23 \$83,910 7 \$19,030 1 \$22,875 \$18,408 1 \$46,350	Apache Baptist Academy	22	\$13,943	16	\$10,095	0	\$0	0	\$0	\$633	4	\$914	
Arizona Christian Academy (was Joyful Beginnings         18         \$54,361         16         \$16,880         0         \$0         \$0         \$2,095         20         \$28,046           Arizona Cultural Academy         156         \$279,321         118         \$214,564         209         \$368,841         0         \$0         \$1,786         159         \$598,235           Arizona International Academy         8         \$28,131         5         \$19,769         5         \$14,500         0         \$0         \$3,467         2         \$22,500           Arizona Language Preparatory         0         \$0         0         \$0         \$0         \$0         \$0         \$1,971         62         \$224,896           Arizona Lutheran Academy         164         \$364,388         91         \$140,915         78         \$151,041         0         \$0         \$1,971         62         \$224,896           Arrowhead Christian Academy         144         \$157,475         99         \$92,294         35         \$77,909         2         \$1,750         \$1,177         102         \$176,046           Arrowhead Montessori School         7         \$19,003         6         \$11,499         0         \$0         \$0         \$0	Apostolic Faith Center Christian Academy	1	\$1,350	1	\$1,350	21	\$28,350	0	\$0	\$1,350	11	\$27,300	
Academy)         18         \$54,361         16         \$16,880         0         \$0         0         \$2,095         20         \$28,046           Arizona Cultural Academy         156         \$279,321         118         \$214,564         209         \$368,841         0         \$0         \$1,786         159         \$598,235           Arizona International Academy         8         \$28,131         5         \$19,769         5         \$14,500         0         \$0         \$3,467         2         \$22,500           Arizona Language Preparatory         0         \$0         \$0         \$0         \$0         \$0         \$0         \$0         \$1         \$473           Arizona Lutheran Academy         164         \$364,388         91         \$140,915         78         \$15,041         0         \$0         \$1,971         62         \$224,896           Arrowhead Christian Academy         144         \$157,475         99         \$92,294         35         \$77,909         2         \$1,750         \$1,177         102         \$176,046           Arrowhead Montessori School         7         \$19,003         6         \$11,499         0         \$0         \$0         \$0         \$2,346         6	Arcadia Montessori	7	\$46,128	6	\$20,928	0	\$0	0	\$0	\$5,158	0	\$0	
Arizona Cultural Academy         156         \$279,321         118         \$214,564         209         \$368,841         0         \$0         \$1,786         159         \$598,235           Arizona International Academy         8         \$28,131         5         \$19,769         5         \$14,500         0         \$0         \$3,467         2         \$22,500           Arizona Language Preparatory         0         \$0         \$0         0         \$0         \$0         \$0         \$1,971         62         \$224,896           Arizona Lutheran Academy         164         \$364,388         91         \$140,915         78         \$151,041         0         \$0         \$1,971         62         \$224,896           Arrowhead Christian Academy         144         \$157,475         99         \$92,294         35         \$77,909         2         \$1,750         \$1,177         102         \$176,046           Arrowhead Montessori School         7         \$19,003         6         \$11,499         0         \$0         \$0         \$2,346         6         \$7,530           ASCEND         0         \$0         \$0         \$0         \$0         \$0         \$0         \$0         \$1,324         16         \$14,	Arizona Christian Academy (was Joyful Beginnings												
Arizona International Academy         8         \$28,131         5         \$19,769         5         \$14,500         0         \$0         \$3,467         2         \$22,500           Arizona Language Preparatory         0         \$0         0         \$0         0         \$0         \$0         \$0         \$1         \$473           Arizona Lutheran Academy         164         \$364,388         91         \$140,915         78         \$151,041         0         \$0         \$1,971         62         \$224,896           Arrowhead Christian Academy         144         \$157,475         99         \$92,294         35         \$77,909         2         \$1,750         \$1,177         102         \$176,046           Arrowhead Montessori School         7         \$19,003         6         \$11,499         0         \$0         \$0         \$2,346         6         \$7,530           ASCEND         0         \$0	Academy)	18	\$54,361	16	\$16,880	0	\$0	0	\$0	\$2,095	20	\$28,046	
Arizona Language Preparatory         0         \$0         0         \$0         0         \$0         \$0         \$0         \$0         \$0         \$1         \$473           Arizona Lutheran Academy         164         \$364,388         91         \$140,915         78         \$151,041         0         \$0         \$1,971         62         \$224,896           Arrowhead Christian Academy         144         \$157,475         99         \$92,294         35         \$77,909         2         \$1,750         \$1,177         102         \$176,046           Arrowhead Montessori School         7         \$19,003         6         \$11,499         0         \$0         0         \$0         \$2,346         6         \$7,530           ASCEND         0         \$0         \$0         \$0         \$0         \$0         \$1         \$3,500         \$3,500         \$0         \$0           Ascension Lutheran School         17         \$54,143         34         \$13,363         0         \$0         \$0         \$1,324         16         \$14,689           Atonement Lutheran School         47         \$65,867         40         \$52,330         9         \$13,424         0         \$0         \$1,371         74	Arizona Cultural Academy	156	\$279,321	118	\$214,564	209	\$368,841	0	\$0	\$1,786	159	\$598,235	
Arizona Lutheran Academy         164         \$364,388         91         \$140,915         78         \$151,041         0         \$0         \$1,971         62         \$224,896           Arrowhead Christian Academy         144         \$157,475         99         \$92,294         35         \$77,909         2         \$1,750         \$1,177         102         \$176,046           Arrowhead Montessori School         7         \$19,003         6         \$11,499         0         \$0         0         \$2,346         6         \$7,530           ASCEND         0         \$0         \$0         \$0         \$0         \$0         \$3,500         \$3,500         \$3,500         \$0           Ascension Lutheran School         17         \$54,143         34         \$13,363         0         \$0         \$0         \$1,324         16         \$14,689           Atonement Lutheran School         47         \$65,867         40         \$52,330         9         \$13,424         0         \$0         \$1,371         74         \$89,180           Autism Academy for Education & Development         29         \$59,862         25         \$39,781         8         \$29,100         35         \$451,677         \$5,984         13	Arizona International Academy	8	\$28,131	5	\$19,769	5	\$14,500	0	\$0	\$3,467	2	\$22,500	
Arrowhead Christian Academy         144         \$157,475         99         \$92,294         35         \$77,909         2         \$1,750         \$1,177         102         \$176,046           Arrowhead Montessori School         7         \$19,003         6         \$11,499         0         \$0         0         \$0         \$2,346         6         \$7,530           ASCEND         0         \$0         0         \$0         \$0         \$0         \$3,500         \$3,500         0         \$0           Ascension Lutheran School         17         \$54,143         34         \$13,363         0         \$0         \$0         \$1,324         16         \$14,689           Atonement Lutheran School         47         \$65,867         40         \$52,330         9         \$13,424         0         \$0         \$1,371         74         \$89,180           Autism Academy for Education & Development         29         \$59,862         25         \$39,781         8         \$29,100         35         \$451,677         \$5,984         13         \$235,422           Awakening Seed School         32         \$114,098         23         \$83,910         7         \$19,030         1         \$2,372         \$3,483         3	Arizona Language Preparatory	0	\$0	0	\$0	0	\$0	0	\$0	\$0	1	\$473	
Arrowhead Montessori School         7         \$19,003         6         \$11,499         0         \$0         0         \$2,346         6         \$7,530           ASCEND         0         \$0         0         \$0         0         \$0         1         \$3,500         \$3,500         0         \$0           Ascension Lutheran School         17         \$54,143         34         \$13,363         0         \$0         0         \$1,324         16         \$14,689           Atonement Lutheran School         47         \$65,867         40         \$52,330         9         \$13,424         0         \$0         \$1,371         74         \$89,180           Autism Academy for Education & Development         29         \$59,862         25         \$39,781         8         \$29,100         35         \$451,677         \$5,984         13         \$235,422           Awakening Seed School         32         \$114,098         23         \$83,910         7         \$19,030         1         \$2,372         \$3,483         3         \$1,961           AZ Aspire Academy         6         \$13,308         5         \$5,822         2         \$4,000         11         \$45,292         \$2,851         0         \$0	Arizona Lutheran Academy	164	\$364,388	91	\$140,915	78	\$151,041	0	\$0	\$1,971	62	\$224,896	
ASCEND  ASCEND  0 \$0 0 \$0 0 \$0 1 \$3,500 \$3,500 0 \$0  Ascension Lutheran School  17 \$54,143 34 \$13,363 0 \$0 0 \$0 0 \$1,324 16 \$14,689  Atonement Lutheran School  47 \$65,867 40 \$52,330 9 \$13,424 0 \$0 \$0 \$1,371 74 \$89,180  Autism Academy for Education & Development  29 \$59,862 25 \$39,781 8 \$29,100 35 \$451,677 \$5,984 13 \$235,422  Awakening Seed School  32 \$114,098 23 \$83,910 7 \$19,030 1 \$2,372 \$3,483 3 \$1,961  AZ Aspire Academy  6 \$13,308 5 \$5,822 2 \$4,000 11 \$45,292 \$2,851 0 \$0  Banner Children's Academy  1 \$13,940 0 \$0 0 \$0 1 \$22,875 \$18,408 1 \$46,350	Arrowhead Christian Academy	144	\$157,475	99	\$92,294	35	\$77,909	2	\$1,750	\$1,177	102	\$176,046	
ASCEND  Ascension Lutheran School  Ascension Lutheran School  Atonement Lutheran School  Autism Academy for Education & Development  29 \$59,862 25 \$39,781 8 \$29,100 35 \$451,677 \$5,984 13 \$235,422 \$400 \$47 \$47,098 \$	Arrowhead Montessori School	7	\$19,003	6	\$11,499	0	\$0	0	\$0	\$2,346	6	\$7,530	
Ascension Lutheran School         17         \$54,143         34         \$13,363         0         \$0         0         \$0         \$1,324         16         \$14,689           Atonement Lutheran School         47         \$65,867         40         \$52,330         9         \$13,424         0         \$0         \$1,371         74         \$89,180           Autism Academy for Education & Development         29         \$59,862         25         \$39,781         8         \$29,100         35         \$451,677         \$5,984         13         \$235,422           Awakening Seed School         32         \$114,098         23         \$83,910         7         \$19,030         1         \$2,372         \$3,483         3         \$1,961           AZ Aspire Academy         6         \$13,308         5         \$5,822         2         \$4,000         11         \$45,292         \$2,851         0         \$0           Banner Children's Academy         1         \$13,940         0         \$0         0         \$0         1         \$22,875         \$18,408         1         \$46,350	ASCEND	0	\$0	0	\$0	0	\$0	1	\$3,500		0		
Atonement Lutheran School         47         \$65,867         40         \$52,330         9         \$13,424         0         \$0         \$1,371         74         \$89,180           Autism Academy for Education & Development         29         \$59,862         25         \$39,781         8         \$29,100         35         \$451,677         \$5,984         13         \$235,422           Awakening Seed School         32         \$114,098         23         \$83,910         7         \$19,030         1         \$2,372         \$3,483         3         \$1,961           AZ Aspire Academy         6         \$13,308         5         \$5,822         2         \$4,000         11         \$45,292         \$2,851         0         \$0           Banner Children's Academy         1         \$13,940         0         \$0         \$0         1         \$22,875         \$18,408         1         \$46,350	Ascension Lutheran School	17		34		0		0			16		
Autism Academy for Education & Development       29       \$59,862       25       \$39,781       8       \$29,100       35       \$451,677       \$5,984       13       \$235,422         Awakening Seed School       32       \$114,098       23       \$83,910       7       \$19,030       1       \$2,372       \$3,483       3       \$1,961         AZ Aspire Academy       6       \$13,308       5       \$5,822       2       \$4,000       11       \$45,292       \$2,851       0       \$0         Banner Children's Academy       1       \$13,940       0       \$0       \$0       1       \$22,875       \$18,408       1       \$46,350	Atonement Lutheran School						· ·						
Awakening Seed School         32         \$114,098         23         \$83,910         7         \$19,030         1         \$2,372         \$3,483         3         \$1,961           AZ Aspire Academy         6         \$13,308         5         \$5,822         2         \$4,000         11         \$45,292         \$2,851         0         \$0           Banner Children's Academy         1         \$13,940         0         \$0         0         \$0         1         \$22,875         \$18,408         1         \$46,350	Autism Academy for Education & Development					8		35					
AZ Aspire Academy 6 \$13,308 5 \$5,822 2 \$4,000 11 \$45,292 \$2,851 0 \$0  Banner Children's Academy 1 \$13,940 0 \$0 0 \$0 1 \$22,875 \$18,408 1 \$46,350	·						, .,		· · · · · ·				
Banner Children's Academy 1 \$13,940 0 \$0 1 \$22,875 \$18,408 1 \$46,350	<u> </u>							·					
	· ·												
	Bayer Private School	23	\$42,647	19	\$38,392	5	\$11,000	0	\$0	\$1,958	18	\$26,355	

Table 12
FY2017 Scholarships by Private School

Private School   Number   SAmount				0 11 1		<u>Disabled/Displaced</u>			Sum of All		_	
Beaufild Savior Academy	Driveta Cabaal				,					Total Average		
Belle Minissori School										•		
Bella Victo Collego Preparatory School   11   337,500   8   \$44,900   18   \$98,930   1   \$37,998   \$4,780   10   \$72,438   Belehary Christian School   196   \$353,067   149   \$242,677   1   \$22,000   0   \$5   \$5,000   \$1,705   115   \$224,247   1   \$22,000   0   \$0   \$22,102   0   \$80   \$22,102   0   \$80   \$1,000   \$									-			
Bethary Christian School         196         \$33,000 for 1440         \$220,070 go         \$151,528 for 5,000 go         \$1,705 for 115 go         \$228,2427 for 30 go           Blessed Sacramer Kindergarten         1         \$2,325 for 2 go         2         \$324,257 for 1 go         \$0 g									· ·			
Black Mountain Science Academy	• • •			-								
Bessed Sacrament Kindergarten	•						, ,		' '			
Bourgade Catholic High School   522   \$667,991   361   \$528,940   492   \$1,246,099   12   \$55,000   314   \$654,725     Breakthrough Academy   5   \$13,982   1   \$6,338   1   \$5,000   4   \$23,549   \$44,43   2   \$45,000     Bridges Preschool & Kindergarten (M)   0   \$0   50   5   \$3,776   0   \$0   \$0   \$1,003   0   \$0     Bridges Preschool & Kindergarten (M)   0   \$0   5   \$3,776   5   \$7,750   0   \$0   \$1,003   0   \$0     Bridges Preschool & Kindergarten (M)   2   \$2,660   0   \$0   0   \$0   \$1,003   0   \$0     Bridges Preschool & Kindergarten (T)   2   \$2,660   0   \$0   0   \$0   \$0   \$1,003   0   \$0     Bridges Preschool & Kindergarten (T)   2   \$2,660   0   \$0   0   \$0   \$0   \$1,003   0   \$0     Bridges Preschool & Kindergarten (T)   2   \$2,660   0   \$0   0   \$0   \$0   \$1,003   0   \$0     Bridges Preschool & Kindergarten (T)   2   \$2,660   0   \$0   0   \$0   \$0   \$1,003   0   \$0     Bridges Preschool & Kindergarten (T)   2   \$2,660   0   \$0   0   \$0   \$0   \$1,003   0   \$0     Bridges Preschool & Kindergarten (T)   2   \$2,660   0   \$0   0   \$0   \$0   \$1,003   0   \$0     Bridges Preschool & Kindergarten (T)   2   \$2,660   0   \$0   \$0   \$0   \$0   \$0   \$1,003   0   \$0     Bridges Preschool & Kindergarten (T)   2   \$2,660   0   \$0   \$0   \$0   \$0   \$0   \$0	· · · · · · · · · · · · · · · · · · ·					·			· ·			
Breakthrough Academy	· ·					-						•
Bridges Preschool & Kindergarten (G)         0         \$0         \$0         \$0         \$100         \$0         \$0           Bridges Preschool & Kindergarten (M)         0         \$0         \$5         \$3,778         5         \$57,750         0         \$0         \$1,938         0         \$0         \$0         \$0         \$0         \$0         \$0         \$0         \$0         \$1,330         0         \$0         \$0         \$0         \$1,330         0         \$0         \$0         \$0         \$0         \$1,330         0         \$0         \$0         \$1,330         0         \$0         \$0         \$1,330         0         \$0         \$1,330         0         \$0         \$1,330         0         \$0         \$0         \$1,330         0         \$1,071         \$0         \$0 <t< td=""><td><u> </u></td><td></td><td></td><td></td><td></td><td></td><td></td><td></td><td></td><td></td><td></td><td></td></t<>	<u> </u>											
Bridges Preschool & Kindergarten (M)	•			•				-				
Bridges Preschool & Kindergarten (T)						-						
Brightmont Academy	=											
Brophy College Preparatory   633   \$2,207,258   254   \$788,510   222   \$1,151,239   4   \$7,000   \$3,732   845   \$6,004,217	• • • • • • • • • • • • • • • • • • • •			-				_	· ·			
Brophy Loyala Academy	,			•								
Calvary Baptist School         16         \$18,948         8         \$3,934         41         \$72,999         0         \$0         \$1,475         2         \$1,017           Calvary Chapel Christian School         187         \$320,833         132         \$153,086         61         \$77,045         3         \$3,000         \$1,446         190         \$184,837           Calvary Christian Academy (G)         0         \$0         6         \$3,000         0         \$0         \$50         0         \$0         \$50         \$0         \$0         \$50         \$0         \$0         \$0         \$50         \$0								-				
Calvary Chapel Christian School         187         \$320,833         132         \$153,086         61         \$77,045         3         \$3,000         \$1,446         190         \$184,837           Calvary Christian Academry (CH)         0         \$0         6         \$3,009         0         \$0         \$50         0         \$0												
Calvary Christian Academy (G)         0         \$0         6         \$3,009         0         \$0         \$50         \$50           Calvary Christian Academy (LH)         137         \$244,484         89         \$126,288         9         \$18,080         0         \$0         \$1,655         147         \$2284,337           Calvary Christian School         0         \$0 <t< td=""><td>• •</td><td></td><td></td><td></td><td></td><td></td><td></td><td></td><td></td><td></td><td></td><td></td></t<>	• •											
Calvary Christian Academy (LH)         137         \$244,484         89         \$126,288         9         \$18,080         0         \$0         \$1,655         147         \$284,337           Calvary Christian School         0         \$0         \$0         \$0         \$1         \$1,000         0         \$0         \$1,000         0         \$0	,	187	\$320,833	132		61	\$77,045				190	
Calvary Christian School         0         \$0         \$0         \$0         \$0         \$0         \$1,000         0         \$1,000         0         \$0	, ,	-	\$0	-	\$3,009	0	\$0	0	\$0	\$502		•
Calvary Shadows Assembly of God         10         \$2,610         0         \$0         \$0         \$0         \$0         \$0         \$0         \$0         \$0         \$0         \$0         \$0         \$0         \$0         \$0         \$0         \$0         \$0         \$1,361         \$11         \$6,343           Camelback Desert School         1         \$2,981         1         \$7,379         0         \$0         \$0         \$5,180         2         \$1,420           Camp Verde United Christian School         27         \$14,688         8         \$7,782         43         \$132,328         1         \$500         \$1,966         10         \$2,295           Carden Christian Academy Central         29         \$25,823         30         \$18,517         9         \$15,660         4         \$8,122         \$946         48         \$45,860           Casa del Nino Bilingual Montessori School         17         \$26,389         12         \$17,530         4         \$18,560         0         \$0         \$1,893         0         \$0           Casa Alinos School of Montessori         1         \$3,055         1         \$1,958         0         \$0         \$0         \$2,507         3         \$8,280	• • • • • • • • • • • • • • • • • • • •	137	\$244,484	89	\$126,288	9	\$18,080	0	\$0	\$1,655	147	\$284,337
Camelback Christian School         10         \$16,295         9         \$9,563         0         \$0         \$0         \$1,361         11         \$6,343           Camelback Desert School         1         \$2,981         1         \$7,379         0         \$0         0         \$5,180         2         \$1,420           Camp Verde United Christian Academy Central         27         \$14,688         8         \$7,782         43         \$132,328         1         \$500         \$1,966         10         \$2,295           Carden Christian Academy Central         29         \$25,823         30         \$18,517         9         \$15,650         4         \$8,122         \$946         48         \$45,860           Casa Gel Nino Bilingual Montessori School         17         \$26,389         12         \$17,530         4         \$18,560         0         \$0         \$1,993         0         \$0           Casa Ninos School of Montessori         1         \$3,055         1         \$1,958         0         \$0         \$0         \$2,507         3         \$8,280           Casas Christian School         296         \$506,636         239         \$260,914         152         \$282,191         29         \$46,184         \$1,531	•	0	\$0	0		1	\$1,000				0	· ·
Camelback Desert School         1         \$2,981         1         \$7,379         0         \$0         \$5,180         2         \$1,420           Camp Verde United Christian School         27         \$14,688         8         \$7,782         43         \$132,328         1         \$500         \$1,966         10         \$2,295           Carden Christian Academy Central         29         \$25,823         30         \$18,517         9         \$15,650         4         \$8,122         \$946         48         \$45,860           Casa Christian Academy Central         29         \$25,823         30         \$18,517         9         \$15,650         4         \$8,122         \$946         48         \$45,860           Casa Christian Academy Central         1         \$26,389         12         \$17,530         4         \$18,560         0         \$0         \$1,893         0         \$0           Casa Christian Academy Central         1         \$3,055         1         \$1,958         0         \$0         \$0         \$2,507         3         \$8,280           Casa Christian Academy         10         \$3,055         1         \$1,958         0         \$0         \$0         \$2,155         \$25,000         \$41	Calvary Shadows Assembly of God	10	\$2,610	0	\$0	0	\$0	0	\$0	\$261	0	\$0
Camp Verde United Christian School         27         \$14,688         8         \$7,782         43         \$132,328         1         \$500         \$1,966         10         \$2,295           Carden Christian Academy Central         29         \$25,823         30         \$18,517         9         \$15,650         4         \$8,122         \$946         48         \$45,860           Casa del Nino Bilingual Montessori School         17         \$26,389         12         \$17,530         4         \$18,560         0         \$0         \$1,893         0         \$0           Casa Ninos School of Montessori         1         \$3,055         1         \$1,958         0         \$0         \$0         \$2,507         3         \$8,280           Casa Schristian School         296         \$506,636         239         \$260,914         152         \$282,191         29         \$46,184         \$1,531         205         \$463,640           Casa Echristian School         296         \$506,636         239         \$260,914         152         \$282,191         29         \$46,184         \$1,531         205         \$463,640           Caster School         46         \$90,552         24         \$50,903         3         \$7,700         2		10	\$16,295	9	\$9,563	0	\$0	0	\$0	\$1,361	11	\$6,343
Carden Christian Academy Central         29         \$25,823         30         \$18,517         9         \$15,650         4         \$8,122         \$946         48         \$45,860           Casa del Nino Bilingual Montessori School         17         \$26,389         12         \$17,530         4         \$18,560         0         \$0         \$1,893         0         \$0           Casa Ninos School of Montessori         1         \$3,055         1         \$1,958         0         \$0         \$0         \$2,507         3         \$8,280           Casas Christian School         296         \$506,636         239         \$260,914         152         \$282,191         29         \$46,184         \$1,531         205         \$463,640           Castehiill Country Day School         46         \$90,552         24         \$50,903         3         \$7,700         2         \$1,500         \$2,009         41         \$72,880           Cave Creek Montessori         13         \$34,193         20         \$43,496         0         \$0         \$0         \$2,354         0         \$0           Cedar Tree Montessori         2         \$5,020         2         \$1,382         0         \$0         \$0         \$1,601         0	Camelback Desert School	1	\$2,981	1	\$7,379	0	\$0	0	\$0	\$5,180	2	\$1,420
Casa del Nino Bilingual Montessori School         17         \$26,389         12         \$17,530         4         \$18,560         0         \$0         \$1,893         0         \$0           Casa Ninos School of Montessori         1         \$3,055         1         \$1,958         0         \$0         \$0         \$2,507         3         \$8,280           Casa Christian School         296         \$506,636         239         \$260,914         152         \$282,191         29         \$46,184         \$1,531         205         \$463,640           Castlehill Country Day School         46         \$90,552         24         \$50,903         3         \$7,700         2         \$1,500         \$2,009         41         \$72,880           Cave Creek Montessori         13         \$34,193         20         \$43,496         0         \$0         \$0         \$2,354         0         \$0           Cedar Tree Montessori         2         \$5,020         2         \$1,382         0         \$0         \$0         \$1,601         0         \$0           Chandler Christian Academy         105         \$258,400         81         \$132,268         12         \$47,900         0         \$0         \$2,215         105         \$	Camp Verde United Christian School	27	\$14,688	8	\$7,782	43	\$132,328	1	\$500	\$1,966	10	\$2,295
Casa Ninos School of Montessori         1         \$3,055         1         \$1,958         0         \$0         \$0         \$2,507         3         \$8,280           Casas Christian School         296         \$506,636         239         \$260,914         152         \$282,191         29         \$46,184         \$1,531         205         \$463,640           Castlehill Country Day School         46         \$90,552         24         \$50,903         3         \$7,700         2         \$1,500         \$2,009         41         \$72,880           Cave Creek Montessori         13         \$34,193         20         \$43,496         0         \$0         0         \$0         \$2,354         0         \$0           Cedar Tree Montessori         2         \$5,020         2         \$1,382         0         \$0<	Carden Christian Academy Central	29	\$25,823	30	\$18,517	9	\$15,650	4	\$8,122	\$946	48	\$45,860
Casas Christian School         296         \$506,636         239         \$260,914         152         \$282,191         29         \$46,184         \$1,531         205         \$463,640           Castlehill Country Day School         46         \$90,552         24         \$50,903         3         \$7,700         2         \$1,500         \$2,009         41         \$72,880           Cave Creek Montessori         13         \$34,193         20         \$43,496         0         \$0         \$0         \$2,354         0         \$0           Cedar Tree Montessori         2         \$5,020         2         \$1,382         0         \$0         \$0         \$1,601         0         \$0           Chandler Christian Academy         105         \$258,400         81         \$132,268         12         \$47,900         0         \$0         \$1,961         0         \$0           Chaparral Christian Preschool & Kindergarten         10         \$28,712         9         \$8,270         0         \$0         \$0         \$1,946         14         \$10,376           Cheder Lubavitch         31         \$85,070         26         \$73,230         26         \$81,000         0         \$0         \$2,883         13         \$39,000<	Casa del Nino Bilingual Montessori School	17	\$26,389	12	\$17,530	4	\$18,560	0	\$0	\$1,893	0	\$0
Castlehill Country Day School         46         \$90,552         24         \$50,903         3         \$7,700         2         \$1,500         \$2,009         41         \$72,880           Cave Creek Montessori         13         \$34,193         20         \$43,496         0         \$0         \$0         \$0         \$2,354         0         \$0           Cedar Tree Montessori         2         \$5,020         2         \$1,382         0         \$0         \$0         \$1,601         0         \$0           Chandler Christian Academy         105         \$258,400         81         \$132,268         12         \$47,900         0         \$0         \$1,946         14         \$196,284           Chaparral Christian Preschool & Kindergarten         10         \$28,712         9         \$8,270         0         \$0         \$0         \$1,946         14         \$10,376           Cheder Lubavitch         31         \$85,070         26         \$73,230         26         \$81,000         0         \$0         \$2,883         13         \$39,000           Christ Church School         31         \$54,092         19         \$31,113         5         \$25,000         0         \$0         \$0         \$42,919	Casa Ninos School of Montessori	1	\$3,055	1	\$1,958	0	\$0	0	\$0	\$2,507	3	\$8,280
Cave Creek Montessori         13         \$34,193         20         \$43,496         0         \$0         \$0         \$2,354         0         \$0           Cedar Tree Montessori         2         \$5,020         2         \$1,382         0         \$0         \$0         \$1,601         0         \$0           Chandler Christian Academy         105         \$258,400         81         \$132,268         12         \$47,900         0         \$0         \$2,215         105         \$196,284           Chaparral Christian Preschool & Kindergarten         10         \$28,712         9         \$8,270         0         \$0         \$0         \$1,946         14         \$10,376           Cheder Lubavitch         31         \$85,070         26         \$73,230         26         \$81,000         0         \$0         \$2,883         13         \$39,000           Christ Church School         31         \$54,092         19         \$31,113         5         \$25,000         0         \$0         \$2,004         29         \$42,919           Christ Lutheran School         311         \$577,664         187         \$329,755         12         \$22,678         0         \$0         \$1,824         186         \$315,660 <td>Casas Christian School</td> <td>296</td> <td>\$506,636</td> <td>239</td> <td>\$260,914</td> <td>152</td> <td>\$282,191</td> <td>29</td> <td>\$46,184</td> <td>\$1,531</td> <td>205</td> <td>\$463,640</td>	Casas Christian School	296	\$506,636	239	\$260,914	152	\$282,191	29	\$46,184	\$1,531	205	\$463,640
Cedar Tree Montessori         2         \$5,020         2         \$1,382         0         \$0         \$0         \$1,601         0         \$0           Chandler Christian Academy         105         \$258,400         81         \$132,268         12         \$47,900         0         \$0         \$2,215         105         \$196,284           Chaparral Christian Preschool & Kindergarten         10         \$28,712         9         \$8,270         0         \$0         \$0         \$1,946         14         \$10,376           Cheder Lubavitch         31         \$85,070         26         \$73,230         26         \$81,000         0         \$0         \$2,883         13         \$39,000           Christ Church School         31         \$54,092         19         \$31,113         5         \$25,000         0         \$0         \$2,2883         13         \$39,000           Christ Lutheran School         31         \$54,092         19         \$31,113         5         \$25,000         0         \$0         \$2,004         29         \$42,919           Christ Lutheran School         311         \$577,664         187         \$329,755         12         \$22,678         0         \$0         \$0         \$1,824	Castlehill Country Day School	46	\$90,552	24	\$50,903	3	\$7,700	2	\$1,500	\$2,009	41	\$72,880
Chandler Christian Academy         105         \$258,400         81         \$132,268         12         \$47,900         0         \$0         \$2,215         105         \$196,284           Chaparral Christian Preschool & Kindergarten         10         \$28,712         9         \$8,270         0         \$0         \$0         \$1,946         14         \$10,376           Cheder Lubavitch         31         \$85,070         26         \$73,230         26         \$81,000         0         \$0         \$2,883         13         \$39,000           Christ Church School         31         \$54,092         19         \$31,113         5         \$25,000         0         \$0         \$2,004         29         \$42,919           Christ Lutheran School         311         \$577,664         187         \$329,755         12         \$22,678         0         \$0         \$1,824         186         \$315,660           Christ the King Academy         0         \$0         \$0         \$0         \$0         \$0         \$0         \$1         \$931           Christ the King Catholic School         214         \$256,415         132         \$110,777         110         \$188,419         3         \$3,877         \$1,219         195	Cave Creek Montessori	13	\$34,193	20	\$43,496	0	\$0	0	\$0	\$2,354	0	
Chaparral Christian Preschool & Kindergarten         10         \$28,712         9         \$8,270         0         \$0         \$0         \$1,946         14         \$10,376           Cheder Lubavitch         31         \$85,070         26         \$73,230         26         \$81,000         0         \$0         \$2,883         13         \$39,000           Christ Church School         31         \$54,092         19         \$31,113         5         \$25,000         0         \$0         \$2,004         29         \$42,919           Christ Lutheran School         311         \$577,664         187         \$329,755         12         \$22,678         0         \$0         \$1,824         186         \$315,660           Christ the King Academy         0         \$0         \$0         \$0         \$0         \$0         \$0         \$0         \$0         \$1,824         186         \$315,660           Christ the King Academy         0         \$0         \$0         \$0         \$0         \$0         \$0         \$0         \$0         \$1         \$931           Christ the King Catholic School         214         \$256,415         132         \$110,777         110         \$188,419         3         \$3,877 <td< td=""><td>Cedar Tree Montessori</td><td>2</td><td>\$5,020</td><td>2</td><td>\$1,382</td><td>0</td><td>\$0</td><td>0</td><td>\$0</td><td>\$1,601</td><td>0</td><td>\$0</td></td<>	Cedar Tree Montessori	2	\$5,020	2	\$1,382	0	\$0	0	\$0	\$1,601	0	\$0
Chaparral Christian Preschool & Kindergarten         10         \$28,712         9         \$8,270         0         \$0         \$0         \$1,946         14         \$10,376           Cheder Lubavitch         31         \$85,070         26         \$73,230         26         \$81,000         0         \$0         \$2,883         13         \$39,000           Christ Church School         31         \$54,092         19         \$31,113         5         \$25,000         0         \$0         \$2,004         29         \$42,919           Christ Lutheran School         311         \$577,664         187         \$329,755         12         \$22,678         0         \$0         \$1,824         186         \$315,660           Christ the King Academy         0         \$0         \$0         \$0         \$0         \$0         \$0         \$0         \$1         \$931           Christ the King Catholic School         214         \$256,415         132         \$110,777         110         \$188,419         3         \$3,877         \$1,219         195         \$532,066	Chandler Christian Academy	105	\$258,400	81	\$132,268	12	\$47,900	0	\$0	\$2,215	105	\$196,284
Cheder Lubavitch         31         \$85,070         26         \$73,230         26         \$81,000         0         \$0         \$2,883         13         \$39,000           Christ Church School         31         \$54,092         19         \$31,113         5         \$25,000         0         \$0         \$2,004         29         \$42,919           Christ Lutheran School         311         \$577,664         187         \$329,755         12         \$22,678         0         \$0         \$1,824         186         \$315,660           Christ the King Academy         0         \$0         \$0         \$0         \$0         \$0         \$0         \$1         \$931           Christ the King Catholic School         214         \$256,415         132         \$110,777         110         \$188,419         3         \$3,877         \$1,219         195         \$532,066	Chaparral Christian Preschool & Kindergarten							0	· ·			
Christ Church School         31         \$54,092         19         \$31,113         5         \$25,000         0         \$0         \$2,004         29         \$42,919           Christ Lutheran School         311         \$577,664         187         \$329,755         12         \$22,678         0         \$0         \$1,824         186         \$315,660           Christ the King Academy         0         \$0         \$0         \$0         \$0         \$0         \$0         \$1         \$931           Christ the King Catholic School         214         \$256,415         132         \$110,777         110         \$188,419         3         \$3,877         \$1,219         195         \$532,066												
Christ Lutheran School         311         \$577,664         187         \$329,755         12         \$22,678         0         \$0         \$1,824         186         \$315,660           Christ the King Academy         0         \$0         0         \$0         0         \$0         \$0         \$0         1         \$931           Christ the King Catholic School         214         \$256,415         132         \$110,777         110         \$188,419         3         \$3,877         \$1,219         195         \$532,066	Christ Church School							0				
Christ the King Academy         0         \$0         0         \$0         0         \$0         0         \$0         1         \$931           Christ the King Catholic School         214         \$256,415         132         \$110,777         110         \$188,419         3         \$3,877         \$1,219         195         \$532,066	Christ Lutheran School							-				
Christ the King Catholic School         214         \$256,415         132         \$110,777         110         \$188,419         3         \$3,877         \$1,219         195         \$532,066									· ·			
	• •	-	· · · · · · · · · · · · · · · · · · ·									
	Christian Academy of Prescott	126	\$118,937	104	\$69,438	63	\$52,979		\$0	\$824	50	\$30,972

Table 12
FY2017 Scholarships by Private School

	•		0 11 1			•		d/Displaced	T		All Future
Private School	<u>Origin</u> Number	<u>al Individual</u> \$ Amount	Switch Number	er Individual \$ Amount	Low-Inco	ome Corporate	Number	rporate \$ Amount	Total Average Scholarship	Number	served \$ Amount
Christ's Greenfield Lutheran School	309	\$495.067	236	\$ Amount \$331,911	69	\$ Amount \$117,111	Number 1	\$ Amount \$500	\$1,536	139	\$283,696
Chrysalis Academy	2	\$18,949	1	\$2,651	09	\$117,111	3	\$52,311	\$1,330	7	\$38,965
Cochise SDA Christian School	6	\$3,990	7	\$2,878	15	\$74,100	1	\$3,789	\$2,923	11	\$96,700
Community Montessori	6	\$22,351	6	\$12,035	0	\$74,100	0	\$0,769	\$2,866	11	\$33,612
Congregation Anshei Israel Preschool & Kindergarten	4	\$1,137	4	\$15,688	1	\$500	0	\$0 \$0	\$1,925	0	\$33,012
Cornerstone Christian Academy/Pusch Ridge	801	\$1,885,016	488	\$881,936	266	\$670.249	11	\$25,096	\$2,211	686	\$1,120,902
Covenant Child Care Center	2	\$3,174	2	\$2,410	0	\$070,249	0	\$0	\$1,396	000	\$0
Creative Castle Preschool & Kindergarten	20	\$40,611	21	\$23,050	0	\$0	0	\$0	\$1,553	1	\$975
Creo School	39	\$101,976	39	\$73,105	17	\$78,350	3	\$8,333	\$2,671	4	\$20,482
Cross of Glory Lutheran Elementary School	44	\$51,708	30	\$26,977	4	\$7,948	2	\$3,800	\$1,130	39	\$42,661
Cross Roads Preschool & Kindergarten	1	\$225	0	\$0,977	0	\$0	0	\$0,000	\$1,130	0	\$0
Cross roads Prescribor & Kindergarteri  Crossroads Community School (Hope Christian		<b>Φ</b> ΖΖΌ	U	Φυ	U	φυ	U	Φυ	\$225	U	Φυ
Academy)	105	\$256.870	72	\$164,291	6	\$10,000	1	\$3.799	\$2,364	89	\$188,370
Cupertino Power Learning Center	103	\$5,490	0	\$104,291	0	\$10,000	3	\$22,000	\$6,873	2	\$60,000
Darkaynu (Tucson Jewish Montessori)	2	\$3,938	2	\$4,937	0	\$0 \$0	0	\$22,000	\$2,219	0	\$00,000
Dayspring Kindergarten	22	\$95,345	26	\$79,729	0	\$0	0	\$0	\$3,647	8	\$11,407
Desert Christian Schools	377	\$895,867	250	\$373,545	214	\$439,680	30	\$106,398	\$2,084	579	\$1,287,208
Desert Garden Montessori	105	\$221,768	95	\$196,492	46	\$186,698	5	\$100,398	\$2,064	2	\$501
Desert Jewish Academy	28	\$74,361	22	\$37,272	16	\$30,667	4	\$9,078	\$2,450	0	\$0
Desert Shadows Montessori	9	\$30,227	9	\$18,585	0	\$0,007	0	\$9,078	\$2,712	0	\$0
Desert Sun Child Development Center	22	\$99,765	21	\$31,896	2	\$9,000	0	\$0	\$3,126	39	\$37,686
Desert Valley Christian School	12	\$8,474	11	\$7,390	11	\$41,472	0	\$0 \$0	\$1,686	19	\$150,682
Desert View Learning Center	31	\$107,125	21	\$64,375	2	\$6,000	0	\$0 \$0	\$3,287	0	\$150,082
Desert Voices Oral Learning Center	7	\$50,752	5	\$38,135	0	\$0,000	2	\$2,400	\$6,521	1	\$975
Dobson Montessori School	75	\$108,398	29	\$33,472	17	\$35,948	0	\$0	\$1,470	39	\$72,141
Dynamite Montessori School	24	\$78,774	20	\$40,797	0	\$0	1	\$1,500	\$2,690	4	\$2,194
East Fork Lutheran School	69	\$27,088	33	\$12,534	0	\$0	0	\$0	\$388	39	\$11,863
El Dorado Private School	34	\$69,292	16	\$29,303	0	\$0	2	\$15,431	\$2,193	21	\$64,188
Emmanuel Christian Academy	137	\$111,201	97	\$56,653	47	\$59,939	8	\$3,150	\$799	139	\$200,000
Emmanuel Lutheran School	81	\$136,735	54	\$65,065	26	\$46,712	2	\$5,148	\$1,556	53	\$83,677
Emmaus Lutheran School	47	\$70,028	26	\$28,066	7	\$5,096	6	\$1,575	\$1,218	13	\$19,924
Esther B Feldman Kindergarten	1	\$1,770	2	\$4,278	0	ψ3,030 \$0	0	\$0	\$2,016	0	\$0
Faith Christian Academy (T)	25	\$36,272	6	\$3,197	7	\$9,500	0	\$0	\$1,289	20	\$19,747
Faith Christian School	78	\$123,764	44	\$42,473	21	\$27,763	3	\$9,983	\$1,209	24	\$56,080
Faith Community Academy	94	\$139,578	66	\$61,231	48	\$134,874	2	\$2,813	\$1,612	137	\$265,291
Faith Lutheran School (T)	72	\$65,871	33	\$14,948	54	\$158,657	0	\$0	\$1,506	50	\$56,273
Family Life Academy	99	\$151,126	67	\$70,966	40	\$99,250	6	\$2,867	\$1,500	57	\$80,806
Family of Christ Learning Center	9	\$21,126	8	\$10,443	0	\$0	0	\$0	\$1,857	5	\$4,494
	3	ΨΖ1,120	U	ψ10,++3	U	Ψυ	U	ΨU	Ψ1,007	J	ΨΤ,Τ∪Τ

Table 12
FY2017 Scholarships by Private School

							Disable	d/Displaced		Sum of	All Future
	<u>Origin</u>	al Individual	Switch	er Individual	Low-Inco	me Corporate	Co	rporate	Total Average	Re	served
Private School	Number	\$ Amount	Number	\$ Amount	Number	\$ Amount	Number	\$ Amount	Scholarship	Number	\$ Amount
First Baptist Christian Academy (SV)	74	\$88,502	44	\$31,341	3	\$14,000	0	\$0	\$1,106	92	\$154,498
First Baptist Christian Academy (T)	0	\$0	0	\$0	0	\$0	1	\$5	\$5	0	\$0
First Southern Christian School	61	\$98,185	33	\$39,906	12	\$14,400	4	\$8,174	\$1,461	49	\$84,612
Flagstaff Community Christian School	88	\$137,206	87	\$88,780	63	\$175,204	5	\$17,998	\$1,725	112	\$268,790
Florence Baptist Academy	7	\$3,625	7	\$3,748	1	\$1,000	0	\$0	\$558	1	\$481
Foundation for Blind Children	6	\$111,610	4	\$80,837	0	\$0	17	\$118,998	\$11,535	1	\$537
Fourteen Six Christian Academy	16	\$11,236	8	\$4,069	0	\$0	0	\$0	\$638	23	\$10,117
Freedom Baptist Academy	21	\$20,125	28	\$9,350	33	\$41,575	0	\$0	\$866	6	\$5,024
Freedom Christian Academy	53	\$41,269	41	\$35,053	113	\$197,330	2	\$2,558	\$1,322	39	\$138,032
French American School of Arizona	0	\$0	7	\$12,223	0	\$0	0	\$0	\$1,746	0	\$0
Gary K. Herberger Young Scholar's Academy	28	\$68,741	18	\$34,173	16	\$65,620	7	\$15,798	\$2,671	13	\$21,900
Gateway Academy	3	\$8,015	3	\$3,776	0	\$0	2	\$1,050	\$1,605	1	\$23,175
Gateway Baptist Academy (G)	68	\$47,071	45	\$28,718	18	\$26,490	1	\$800	\$781	19	\$11,113
Gateway Baptist Academy (S)	0	\$0	0	\$0	0	\$0	3	\$28,978	\$9,659	0	\$0
Gethsemane Lutheran School	116	\$222,497	88	\$152,719	3	\$7,000	0	\$0	\$1,846	73	\$79,988
Gilbert Christian Schools	663	\$1,656,859	465	\$966,037	149	\$423,103	13	\$20,129	\$2,377	471	\$1,309,981
Glendale Christian Academy	103	\$78,561	57	\$38,686	82	\$91,858	0	\$0	\$864	79	\$111,444
Glenview Adventist Academy	49	\$44,375	22	\$14,325	66	\$285,163	0	\$0	\$2,510	83	\$787,150
Good Earth Montessori	5	\$1,771	2	\$479	0	\$0	0	\$0	\$321	1	\$1,115
Gospel Outreach Christian School	9	\$1,011	4	\$827	2	\$3,500	0	\$0	\$356	3	\$31,800
Grace Christian Academy (B)	15	\$9,724	5	\$3,185	0	\$0	0	\$0	\$645	2	\$800
Grace Christian Academy (T)	121	\$203,791	97	\$149,517	56	\$164,062	7	\$5,250	\$1,860	94	\$356,566
Grace Fellowship Academy	76	\$112,111	64	\$59,909	72	\$115,294	1	\$20	\$1,349	49	\$48,581
Grace Lutheran School	110	\$135,677	68	\$59,813	10	\$21,600	0	\$0	\$1,155	19	\$23,248
GracePointe Christian Academy (Chapel in the Hills)	19	\$19,362	14	\$6,829	17	\$54,090	1	\$500	\$1,584	42	\$138,949
Graysmark Academy	3	\$5,055	1	\$1,000	0	\$0	0	\$0	\$1,514	0	\$0
Green Fields Country Day School	81	\$232,394	47	\$122,025	71	\$245,700	4	\$16,850	\$3,039	52	\$67,257
Greenhouse Montessori School	4	\$4,630	5	\$16,080	0	\$0	0	\$0	\$2,301	0	\$0
Guiding Light Christian Educational Center (GLCP)	17	\$30,169	20	\$14,789	2	\$5,325	0	\$0	\$1,289	13	\$9,414
Hand in Hand Christian School	2	\$2,028	6	\$4,572	6	\$7,006	0	\$0	\$972	3	\$4,008
Harvest Kidz School	3	\$3,678	3	\$3,127	0	\$0	0	\$0	\$1,134	0	\$0
Herencia Guadalupana Lab Schools	0	\$0	0	\$0	4	\$10,444	0	\$0	\$2,611	3	\$31,800
Heritage Montessori	9	\$16,631	8	\$8,950	0	\$0	0	\$0	\$1,505	0	\$0
Hermosa Montessori	0	\$0	0	\$0	0	\$0	0	\$0	\$0	1	\$92
Holbrook Adventist Indian School	37	\$28,516	2	\$9,400	0	\$0	1	\$4,000	\$1,048	0	\$0
Holy Cross Evangelical Lutheran School	4	\$5,038	2	\$2,848	1	\$100	0	\$0	\$1,141	3	\$1,021
Holy Trinity Academy	8	\$13,705	9	\$12,291	2	\$3,491	2	\$4,679	\$1,627	6	\$6,115
Hope Academy for Autism	0	\$0	0	\$0	0	\$0	0	\$0	\$0	1	\$23,539

Table 12
FY2017 Scholarships by Private School

	Outstan	ar 1. ag 2 a a	0	and a decident	1 1	0		d/Displaced	Total Access		All Future
Private School	<u>Origina</u> Number	a <u>l Individual</u> \$ Amount	<u>Switch</u> Number	er Individual \$ Amount	Low-Inco	ome Corporate \$ Amount	<u>Co</u> Number	rporate \$ Amount	Total Average Scholarship	Number	served \$ Amount
Hopi Mission School	57	\$62.870	38	\$36,199	0	\$ Amount	0	\$ Amount	\$1,043	0	\$ Amount
Imago Dei Middle School	75	\$312,498	55	\$205,040	147	\$815,400	0	\$0	\$4,812	0	\$0 \$0
Immaculate Conception School	175	\$151,269	117	\$72,066	263	\$411,256	6	\$13,293	\$1,155	214	\$156,397
Immaculate Heart Academy	64	\$104,186	78	\$98,259	82	\$300,665	4	\$9,800	\$2,250	138	\$534,647
Immaculate Heart High School	103	\$219,506	18	\$47,161	20	\$102,990	1	\$1,000	\$2,610	89	\$238,769
Inspire Kids Montessori	5	\$16,535	6	\$11,486	1	\$1,842	0	\$0	\$2,489	1	\$7,950
Intermountain Academy	37	\$50,947	28	\$30,033	30	\$180,600	49	\$1,029,571	\$8,966	46	\$40,175
International School for Peace	2	\$3,866	1	\$2,724	0	\$0	0	\$0	\$2,197	0	\$0
International School of Arizona	99	\$217,945	68	\$175,711	36	\$169,580	0	\$0	\$2,775	5	\$2,648
International School of Tucson	97	\$172,242	74	\$95,256	92	\$273,811	4	\$2,570	\$2,037	122	\$190,423
Joanne Todd Christian School	51	\$84,184	29	\$46,260	1	\$2,000	0	\$0	\$1,635	32	\$30,924
Joy Christian School	402	\$537,392	264	\$275,100	258	\$848,529	16	\$37,305	\$1,807	246	\$665,567
KASL Academy for Deaf and Hard of Hearing	2	\$200	4	\$1,420	7	\$32,600	0	\$0	\$2,632	0	\$0
Kingdom Preparatory Academy	6	\$806	6	\$120	0	\$0	0	\$0	\$77	5	\$1,311
Kino Learning Center	57	\$76,986	42	\$59,366	39	\$86,050	13	\$28,892	\$1,664	37	\$67,241
Lamb's Gate Christian School	12	\$24,800	12	\$14,701	1	\$4,815	0	\$0	\$1,773	11	\$14,474
Latch School - ACCEL	8	\$25,319	7	\$20,488	10	\$38,970	10	\$81,687	\$4,756	0	\$0
Lauren's Institute for Education School (LIFE)	17	\$67,752	13	\$51,915	7	\$36,400	76	\$867,312	\$9,056	26	\$204,541
Legacy Academy	4	\$3,397	0	\$0	0	\$0	0	\$0	\$849	0	\$0
Lexington Life Academy (M)	4	\$23,529	2	\$8,770	8	\$39,695	50	\$771,919	\$13,186	1	\$23,539
Lexington Life Academy (S)	0	\$0	0	\$0	0	\$0	0	\$0	\$0	2	\$93,362
Lexis Preparatory School	44	\$113,102	31	\$95,328	12	\$30,225	34	\$106,091	\$2,849	45	\$263,053
Liberty Youth Academy	0	\$0	0	\$0	0	\$0	0	\$0	\$0	9	\$14,619
Life Christian Academy	24	\$56,863	25	\$31,044	1	\$900	0	\$0	\$1,776	17	\$11,607
Life Development Institute	13	\$70,145	4	\$29,022	4	\$10,582	16	\$55,322	\$4,461	12	\$44,720
Little Angels Montessori School	0	\$0	0	\$0	0	\$0	0	\$0	\$0	1	\$2,505
Logos Christian Academy	31	\$23,763	16	\$13,073	81	\$207,846	0	\$0	\$1,912	64	\$380,993
Loretto Catholic School	46	\$112,208	23	\$50,328	163	\$712,444	0	\$0	\$3,771	153	\$1,293,628
Lourdes Catholic School	111	\$146,252	32	\$43,474	121	\$332,886	0	\$0	\$1,980	198	\$508,849
Lumos Arts Academy	0	\$0	0	\$0	0	\$0	0	\$0	\$0	2	\$1,000
Magical Journey Learning Center	28	\$95,517	26	\$66,259	5	\$11,450	1	\$2,000	\$2,920	37	\$66,434
Maranatha Christian Academy	19	\$12,436	1	\$262	3	\$4,499	0	\$0	\$748	40	\$109,638
Maricopa Village Christian School	23	\$28,640	6	\$9,500	1	\$3,000	0	\$0	\$1,371	0	\$0
Mesa Christian Academy	18	\$12,462	9	\$7,999	9	\$17,370	0	\$0	\$1,051	8	\$16,022
Mesa Montessori	2	\$9,899	7	\$24,833	0	\$0	0	\$0	\$3,859	0	\$0
Mis Manos Montessori School	2	\$7,842	2	\$2,358	0	\$0	1	\$1,000	\$2,240	2	\$2,362
Montessori Center School	10	\$29,250	11	\$15,760	0	\$0	0	\$0	\$2,143	0	\$0
Montessori Children's Home	10	\$38,431	8	\$20,693	0	\$0	0	\$0	\$3,285	0	\$0

Table 12
FY2017 Scholarships by Private School

	0.1.1	-1.1. at 2.1. at	0.26.6	and a distributed	1 1			d/Displaced	Total Accessor		All Future
Private School	<u>Origina</u> Number	<u>al Individual</u> \$ Amount	<u>Switch</u> Number	e <u>r Individual</u> \$ Amount	Low-inco	ome Corporate \$ Amount	Number	rporate \$ Amount	Total Average Scholarship	Number	served \$ Amount
Montessori Educare Academy	Number 11	\$29,910	11	\$ Amount \$18,242	Number 0	\$ Amount	Number 0	\$ Amount	\$2,189	Number 2	\$ Amount \$1,999
Montessori in the Park	104	\$84,693	62	\$10,242	9	\$23,600	0	\$0	\$934	0	\$0
Montessori International School	74	\$134,227	47	\$60,277	39	\$158,915	1	\$2,000	\$2,208	7	\$7,635
Montessori Kingdom of Learning	31	\$185,974	14	\$31,398	0	\$130,913	0	\$0	\$4,830	40	\$138,500
Montessori Learning Center	4	\$5,716	3	\$3,524	0	\$0	0	\$0	\$1,320	0	\$130,300
Montessori Matters	0	\$0,710	0	\$0,524	0	\$0 \$0	1	\$6,250	\$6,250	0	\$0
Montessori of Surprise	1	\$3,008	0	\$0	0	\$0	0	\$0,230	\$3,008	0	\$0
Montessori Preparatory Academy	4	\$9,890	0	\$0	0	\$0	1	\$3,799	\$2,738	8	\$22,000
Most Holy Trinity Catholic School	73	\$149,378	46	\$59,828	167	\$621,179	1	\$274	\$2,730	139	\$863,953
Mount Calvary Lutheran School	73	\$19,470	7	\$5,444	107	\$5,200	0	\$0	\$2,008	6	\$18,298
Mountain Christian School	84	\$138,634	62	\$62,506	25	\$106,880	1	\$3,799	\$1,813	65	\$236,311
Native American Christian Academy	18	\$130,034	13	\$13,868	0	\$100,000	0	\$0,799	\$1,013	8	\$6,250
Navajo Evangelical Lutheran Mission School	52	\$145,933	32	\$13,000	0	\$0	0	\$0	\$2,526	10	\$14,693
Neurologic Music Therapy Services of Arizona	2	\$145,933	2	\$8,675	0	\$0 \$0	2	\$11,200	\$5,190	0	\$14,093
New Covenant Lutheran Preschool & Kindergarten	17	\$35,889	20	\$19,783	1	\$5,200	1	\$11,200	\$1,563	4	\$2,118
New Vistas Center for Education	70	\$216,209	50	\$19,703	2	\$1,000	0	\$00	\$2,700	130	\$379,729
New Way Learning Academy	165	\$571,218	145	\$502,392	103	\$495,301	101	\$532,790	\$4,089	120	\$637,125
Noah's Ark Preschool & Kindergarten	13	\$14,351	10	\$7,320	0	\$0	0	\$0	\$942	0	\$037,123
Noor Academy of Arizona	92	\$161,815	47	\$140,316	7	\$32,529	0	\$0	\$2,292	13	\$147,425
North Phoenix Baptist Kindergarten	11	\$16,340	11	\$140,310	0	\$02,529	0	\$0	\$1,385	3	\$1,431
North Valley Christian Academy (Cross of Christ)	83	\$10,340	45	\$61,918	21	\$52,000	0	\$0	\$1,550	77	\$1,431
Northland Christian School	93	\$52,556	83	\$44,680	2	\$52,000	1	\$2,063	\$558	36	\$21,112
Northminster Christian School	19	\$40,789	14	\$16,819	15	\$47,823	2	\$8,999	\$2,289	31	\$96,085
Northwest Christian School (Phx)	1,156	\$2,048,510	757	\$1,099,694	173	\$562,940	10	\$40,647	\$1,790	952	\$1,946,386
Notre Dame Preparatory	443	\$1,272,761	294	\$705,756	110	\$348,010	10	\$1,000	\$2,745	272	\$616,270
Our Lady of Mt. Carmel School	254	\$334,694	176	\$162,762	92	\$94,963	1	\$1,000	\$1,133	208	\$451,083
Our Lady of Perpetual Help Catholic School (G)	330	\$280,527	257	\$162,762	401	\$583,680	4	\$8,049	\$1,133	200	\$369,005
Our Lady of Perpetual Help Catholic School (S)	246	\$346.754	131	\$212,736	91	\$54,769	1	\$3,799	\$1,043	95	\$129,996
Our Lady of Sorrows Academy	106	\$67,825	0	\$212,730	10	\$7,250	0	φ3,799 \$0	\$647	39	\$74,480
Our Lady of the Lake	9	\$21,600	7	\$24,500	3	\$900	0	\$0	\$2,474	0	\$0
Our Lady of the Sun Academy	12	\$6,102	0	\$24,500	0		0	\$0	\$509	0	\$0 \$0
Our Mother of Sorrows Catholic School	265	\$257,525	165	\$149,057	289	\$556,000	11	\$11,048	\$1,334	413	\$513,173
Our Savior's Lutheran School	0	\$257,525	0	\$149,037	0	\$550,000	0	\$11,040	\$1,334	2	\$150
Page Christian School	8	\$7,496	4	\$2,874	0	\$0 \$0	0	\$0	\$864	3	\$1,787
Palm Valley Montessori	34	\$45,101	26	\$14,960	49	\$256,200	0	\$0	\$2,901	0	\$0
Palms Christian School	31	\$18,319	16	\$7,521	49	\$250,200	0	\$0	\$2,901	22	\$28,685
Paradise for Tots Christian Kindergarten	1	\$3,689	10	\$961	0	\$12,922	0	\$0	\$2,325	1	\$20,000
Paradise Valley Christian Preparatory	276		162	\$234,995	51		3	\$4,100		113	
r aradise valley Christian Pleparatory	2/0	\$514,989	102	<b>Φ</b> 234,995	וכ	\$80,750	3	\$ <del>4</del> ,100	\$1,697	113	\$178,459

Table 12
FY2017 Scholarships by Private School

								d/Displaced			All Future
Did acts Oaks at		al Individual		er Individual		ome Corporate	_	rporate	Total Average	_	served .
Private School Pardes Jewish Day School	Number	\$ Amount	Number	\$ Amount	Number	\$ Amount	Number	\$ Amount	Scholarship	Number	\$ Amount
Parkway Children's School of Excellence	153	\$497,196	111	\$554,172	67	\$132,500	3	\$1,704	\$3,550	13	\$34,672
Pathways School (M)	1	\$4,611	2	\$1,738	0	\$0	0	\$0	\$2,116	4	\$4,517
Pathways School (T)	12	\$26,070	14	\$16,407	9	\$24,000	14	\$19,666	\$1,758	1	\$3,431
• , ,	1	\$2,190	3	\$5,486	0	\$0	3	\$5,250	\$1,847	8	\$7,709
Payson Community Christian School	95	\$160,433	62	\$71,216	21	\$44,963	2	\$1,500	\$1,545	84	\$89,116
Peridot Lutheran Elementary	38	\$13,947	14	\$4,276	10	\$5,608	0	\$0	\$384	5	\$7,543
Phoenix Christian Academy	0	\$0	0	\$0	0	\$0	0	\$0	\$0	1	\$25
Phoenix Christian Preparatory Schools	280	\$277,145	149	\$137,479	234	\$892,017	10	\$13,090	\$1,961	259	\$913,886
Phoenix Christian School K-8	65	\$112,425	48	\$65,363	13	\$53,500	1	\$3,789	\$1,851	118	\$281,408
Phoenix Country Day School	238	\$610,608	179	\$434,998	252	\$1,186,439	0	\$0	\$3,336	239	\$4,210,443
Phoenix Hebrew Academy	155	\$352,945	116	\$148,361	116	\$188,760	0	\$0	\$1,783	14	\$42,000
Pieceful Solutions	25	\$44,882	16	\$53,743	6	\$27,250	18	\$76,643	\$3,116	7	\$23,426
Pilgrim Lutheran School	34	\$36,745	21	\$17,873	4	\$5,719	0	\$0	\$1,023	22	\$16,603
Pleasantview Christian Elementary	3	\$5,400	0	\$0	25	\$47,250	1	\$1,836	\$1,879	5	\$17,300
Prescott Adventist Christian School	12	\$12,374	4	\$3,250	7	\$23,000	0	\$0	\$1,679	3	\$27,800
Primavera School	57	\$136,391	28	\$64,975	8	\$27,500	0	\$0	\$2,461	11	\$12,558
Quality Interactive Montessori	37	\$76,034	34	\$53,870	19	\$67,732	1	\$3,500	\$2,210	6	\$8,335
Queen of Peace Catholic School	100	\$173,402	48	\$69,641	248	\$624,837	1	\$3,799	\$2,196	129	\$970,622
Rancho Solano Schools	61	\$117,332	33	\$70,804	6	\$10,200	2	\$4,700	\$1,991	35	\$92,342
Red Mountain Montessori Academy	1	\$2,889	1	\$1,915	0	\$0	0	\$0	\$2,402	0	\$0
Red Sands Christian School	15	\$8,578	8	\$2,848	47	\$124,980	8	\$6,500	\$1,832	60	\$129,597
Redeemer Christian School (Stapley)	45	\$55,837	30	\$33,619	7	\$8,200	0	\$0	\$1,191	27	\$73,156
Redeemer Lutheran School	108	\$194,749	58	\$75,131	43	\$90,070	1	\$500	\$1,716	69	\$129,090
Resurrection Lutheran Child Development Center	8	\$39,007	8	\$8,993	0	\$0	0	\$0	\$3,000	2	\$9,800
Risen Savior Lutheran School	23	\$77,554	39	\$35,964	0	\$0	0	\$0	\$1,831	8	\$24,862
River of Life Christian School	20	\$22,505	21	\$18,280	17	\$54,750	1	\$50	\$1,620	21	\$55,237
Running River School	15	\$43,611	2	\$3,197	5	\$9,311	0	\$0	\$2,551	3	\$9,160
S A R R C Community School	3	\$16,542	0	\$0	0	\$0	2	\$3,700	\$4,048	5	\$12,598
Sacred Heart Catholic School (N)	54	\$75,483	30	\$31,016	29	\$126,216	0	\$0	\$2,059	144	\$357,649
Sacred Heart Catholic School (P)	125	\$294,787	79	\$197,215	146	\$133,296	0	\$0	\$1,787	1	\$5,300
Saguaro Hills Adventist Christian School	15	\$18,605	9	\$5,322	27	\$126,042	2	\$7,588	\$2,973	35	\$182,817
Salpointe Catholic High School	845	\$2,186,370	435	\$1,067,334	595	\$1,935,434	16	\$27,069	\$2,758	1,468	\$4,055,116
San Francisco de Asis Catholic School	81	\$151,843	106	\$168,522	89	\$236,907	0	\$0	\$2,019	108	\$86,418
San Miguel High School	536	\$360,678	372	\$228,531	323	\$760,778	0	\$0	\$1,097	418	\$531,066
San Xavier Mission School	114	\$161,505	92	\$105,832	103	\$177,350	0	\$0	\$1,439	160	\$197,574
Santa Cruz Catholic School	103	\$165,186	48	\$84,401	134	\$450,099	3	\$2,250	\$2,437	93	\$249,373
Satori	22	\$59,816	15	\$25,708	1	\$5,200	0	\$0	\$2,387	11	\$17,925
Scottsdale Christian Academy	575	\$1,144,830	431	\$743,832	271	\$918,065	8	\$14,894	\$2,196	385	\$925,444
	0/0	ψ1,177,000	701	ψ1 70,002	211	ψυ 10,000	U	Ψ17,007	Ψ2,130	000	ΨυΖυ, Τ-Τ-Τ

Table 12
FY2017 Scholarships by Private School

			• " !					d/Displaced			All Future
District Orbital		l Individual		er Individual		ome Corporate		rporate	Total Average		served .
Private School Sedona Sky Academy	Number	\$ Amount	Number	\$ Amount	Number	\$ Amount	Number	\$ Amount	Scholarship	Number	\$ Amount
Seton Catholic High School	1	\$25,194	1	\$13,108 \$440,736	0	\$0	0 2	\$0	\$19,151	306	\$1,506
Shearim Torah High School	555	\$1,340,981	246	' '	141	\$287,304		\$4,899	\$2,197		\$729,271
Sheila's Christian Academy "Minds in Motion"	40	\$91,487	30	\$83,950	74	\$135,250	0	\$0	\$2,158	17	\$49,350
Shepherd of the Desert Lutheran School	6	\$13,266	5	\$7,870	0	\$0	0	\$0	\$1,921	1	\$1,993
Sino International Montessori	140	\$266,366	87	\$164,898	26	\$62,941	0	\$0	\$1,953	73	\$85,937
	0	\$0	0	\$0	0	\$0	0	\$0	\$0	4	\$4,999
Sonshine Christian School	13	\$6,658	6	\$2,123	6	\$22,650	0	\$0	\$1,257	23	\$117,611
Sonshine Preschool	0	\$0	0	\$0	0	\$0	2	\$6,498	\$3,249	0	\$0
Southwestern Christian School	96	\$144,550	72	\$61,258	98	\$157,641	13	\$13,093	\$1,350	68	\$121,179
Spirit of Hope Montessori	7	\$13,247	8	\$18,087	0	\$0	0	\$0	\$2,089	0	\$0
Spondeo Montessori	1	\$490	1	\$490	0	\$0	0	\$0	\$490	0	\$0
Ss. Peter and Paul Catholic School	239	\$289,413	154	\$156,596	191	\$345,305	6	\$9,539	\$1,357	385	\$467,499
Ss. Simon and Jude School	410	\$503,740	364	\$312,231	379	\$478,581	10	\$18,425	\$1,129	282	\$449,446
St. Agnes Catholic School	169	\$169,652	124	\$93,556	207	\$411,314	2	\$4,750	\$1,353	120	\$488,401
St. Alban's Pre-School & Kindergarten	0	\$0	0	\$0	0	\$0	0	\$0	\$0	2	\$1,999
St. Ambrose School	83	\$132,588	56	\$70,466	284	\$898,171	3	\$11,199	\$2,611	294	\$1,125,600
St. Andrew's Kindergarten	38	\$89,998	36	\$34,418	0	\$0	0	\$0	\$1,681	56	\$79,600
St. Anthony Catholic School	97	\$232,838	42	\$75,000	118	\$250,829	0	\$0	\$2,174	43	\$42,600
St. Anthony of Padua Catholic School	59	\$158,357	59	\$73,349	129	\$414,922	2	\$7,925	\$2,629	166	\$541,965
St. Augustine Catholic High School	215	\$350,820	181	\$200,501	318	\$761,863	31	\$50,148	\$1,830	376	\$643,633
St. Catherine of Sienna Catholic School	181	\$196,495	142	\$98,640	227	\$334,411	3	\$5,299	\$1,148	37	\$85,599
St. Charles Apache School	96	\$233,265	80	\$155,235	66	\$39,500	0	\$0	\$1,769	103	\$191,255
St. Cyril Catholic School	180	\$302,620	153	\$215,136	135	\$368,667	6	\$11,578	\$1,895	314	\$667,089
St. Dominic Savio Academy	1	\$15,538	0	\$0	0	\$0	1	\$23,202	\$19,370	0	\$0
St. Elizabeth Ann Seton Catholic School	211	\$322,119	148	\$172,389	118	\$295,630	3	\$4,175	\$1,655	304	\$532,097
St. Francis of Assisi School	133	\$169,617	117	\$113,276	185	\$479,024	1	\$750	\$1,749	139	\$439,357
St. Francis Xavier Elementary School	383	\$539,670	284	\$377,564	251	\$378,451	3	\$5,602	\$1,413	341	\$1,162,343
St. Gregory Catholic School	320	\$327,664	258	\$178,561	320	\$276,160	0	\$0	\$871	287	\$445,678
St. Jerome K-8 School	161	\$159,630	157	\$107,288	162	\$263,070	3	\$2,750	\$1,103	110	\$253,528
St. John Bosco Catholic School	313	\$513,467	221	\$257,244	79	\$55,992	2	\$4,000	\$1,351	236	\$444,590
St. John the Evangelist School	66	\$181,505	90	\$78,849	424	\$1,521,696	3	\$2,500	\$3,061	170	\$560,870
St. John Vianney Catholic School	297	\$246,713	224	\$144,991	452	\$954,074	5	\$13,035	\$1,389	174	\$211,289
St. John XXIII Catholic School	181	\$358,610	106	\$252,555	27	\$85,912	0	\$0	\$2,220	104	\$202,967
St. Joseph Catholic School	105	\$152,210	167	\$206,629	167	\$562,890	5	\$12,800	\$2,105	279	\$641,847
St. Joseph's Catholic Montessori School	132	\$226,346	19	\$10,359	185	\$258,639	0	\$0	\$1,474	106	\$474,979
St. Louis the King Catholic School	141	\$154,465	97	\$62,196	273	\$750,437	2	\$7,925	\$1,901	227	\$1,130,841
St. Maria Goretti School	12	\$47,173	11	\$56,127	2	\$1,080	0	\$0	\$4,175	0	\$0
St. Mark's Early Childhood Center	9	\$11,725	12	\$12,677	0	\$0	0	\$0	\$1,162	4	\$3,512

Table 12
FY2017 Scholarships by Private School

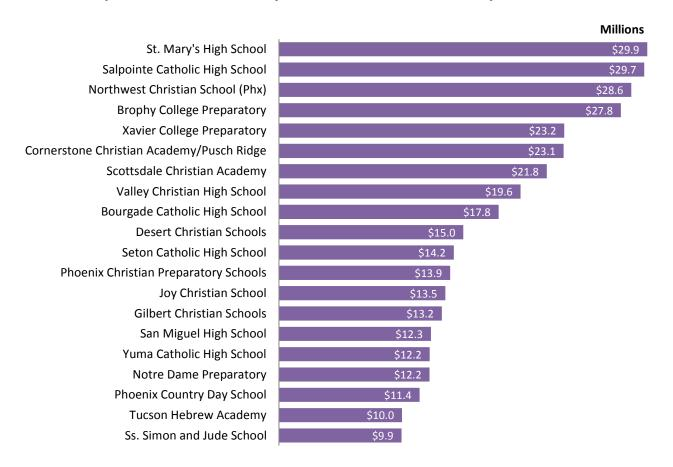
								d/Displaced			All Future
		<u>Il Individual</u>		er Individual		ome Corporate		rporate	Total Average		served
Private School	Number	\$ Amount	Number	\$ Amount	Number	\$ Amount	Number	\$ Amount	Scholarship	Number	\$ Amount
St. Mark's Preschool & Kindergarten	15	\$45,795	15	\$15,832	0	\$0	1	\$2,058	\$2,054	21	\$25,371
St. Mary Basha Catholic Elementary School	319	\$388,278	186	\$201,157	150	\$108,214	1	\$2,000	\$1,067	214	\$236,715
St. Mary's High School	717	\$749,433	582	\$713,263	969	\$2,836,232	4	\$8,259	\$1,896	229	\$479,184
St. Matthew School	193	\$325,933	120	\$165,350	311	\$718,406	0	\$0	\$1,939	200	\$1,307,575
St. Maximilian Mary Kolbe School	0	\$0	0	\$0	0	\$0	0	\$0	\$0	5	\$3,378
St. Michael Indian School	312	\$240,049	141	\$115,290	211	\$208,582	1	\$1,500	\$850	152	\$173,060
St. Michael's Parish Day School	189	\$384,303	135	\$247,204	40	\$137,650	3	\$4,500	\$2,108	84	\$209,709
St. Peter Mission School	303	\$295,427	193	\$126,884	201	\$130,300	0	\$0	\$793	136	\$108,800
St. Peter's Montessori	31	\$76,168	22	\$34,681	10	\$33,499	0	\$0	\$2,291	4	\$640
St. Theresa Elementary School	196	\$293,788	133	\$200,608	74	\$69,730	1	\$3,000	\$1,404	96	\$148,398
St. Thomas Aquinas School	287	\$434,683	188	\$220,607	132	\$127,945	0	\$0	\$1,290	197	\$321,708
St. Thomas the Apostle Catholic Pre-School &											
Kindergarten	1	\$984	2	\$4,775	1	\$1,975	0	\$0	\$1,934	4	\$5,967
St. Thomas the Apostle Catholic School	382	\$456,437	220	\$244,875	152	\$237,570	4	\$5,750	\$1,246	113	\$217,083
St. Timothy Catholic Academy (Alma School)	0	\$0	2	\$1,470	31	\$30,600	0	\$0	\$972	1	\$972
St. Timothy Catholic School	144	\$196,687	105	\$134,909	98	\$196,120	2	\$4,539	\$1,525	113	\$158,674
St. Vincent de Paul School	502	\$309,138	325	\$150,689	398	\$307,628	1	\$4,126	\$629	201	\$241,997
Summit School of Ahwatukee	142	\$402,573	93	\$240,058	18	\$41,840	2	\$4,500	\$2,702	221	\$626,173
Sunrise Montessori School	26	\$49,710	14	\$25,135	4	\$2,000	0	\$0	\$1,746	2	\$2,694
Tanque Verde Lutheran Preschool/Kindergarten	24	\$43,105	23	\$17,874	0	\$0	0	\$0	\$1,297	20	\$29,632
Tempe Montessori	27	\$31,476	23	\$18,434	14	\$50,215	0	\$0	\$1,564	0	\$0
Tesseract School	35	\$59,088	28	\$43,543	13	\$54,400	1	\$4,000	\$2,091	0	\$0
The Beginning School	5	\$20,236	7	\$14,620	0	\$0	0	\$0	\$2,905	13	\$21,345
The Family School	19	\$145,337	19	\$105,717	0	\$0	1	\$2,063	\$6,490	0	\$0
The French American School of Arizona	15	\$34,281	3	\$3,438	0	\$0	0	\$0	\$2,096	0	\$0
The Goddard School	112	\$482,208	3	\$3,269	0	\$0	0	\$0	\$4,222	0	\$0
The Gregory School/St. Gregory College Preparatory	5	\$14,452	64	\$308,084	80	\$405,100	2	\$2,500	\$4,835	89	\$345,404
The IDEA School	38	\$23,438	28	\$20,733	27	\$89,897	5	\$8,049	\$1,450	46	\$137,363
The Jones-Gordon School	36	\$181,132	30	\$149,146	10	\$37,900	35	\$106,937	\$4,280	36	\$154,927
The Learning Lab	0	\$0	0	\$0	0	\$0	0	\$0	\$0	2	\$1,987
The Learning Pad	0	\$0	0	\$0	1	\$1,900	0	\$0	\$1,900	3	\$1,218
The Orme School	27	\$140,567	14	\$69,814	1	\$4,000	0	\$0	\$5,104	0	\$0
The Vine Preparatory Academy	2	\$4,620	4	\$14,180	6	\$23,000	0	\$0	\$3,483	0	\$0
Thunderbird Adventist Academy	81	\$195,526	11	\$51,854	30	\$165,608	2	\$13,349	\$3,438	54	\$361,763
Thunderbird Christian Elementary School	77	\$75,104	55	\$26,142	18	\$80,239	0	\$0	\$1,210	82	\$307,102
Torah Day School of Phoenix	238	\$387,767	297	\$381,102	776	\$1,184,260	22	\$42,348	\$1,497	220	\$712,415
Tri-City Christian Academy	266	\$408,012	236	\$213,924	203	\$331,490	4	\$4,500	\$1,351	211	\$537,407
Trinity Christian School (CV)	0	\$0	0	\$0	43	\$59,786	0	\$0	\$1,390	54	\$157,100

Table 12
FY2017 Scholarships by Private School

	Origin	al Individual	Switch	er Individual	l ow-lnc	ome Corporate		d/Displaced rporate	Total Average		All Future served
Private School	Number	\$ Amount	Number	\$ Amount	Number	\$ Amount	Number	\$ Amount	Scholarship	Number	\$ Amount
Trinity Christian School (M)	14	\$19,269	13	\$12,661	0	\$0	0	\$0	\$1,183	7	\$15,382
Trinity Christian School (P)	457	\$505,519	332	\$279,764	221	\$229,172	3	\$8,523	\$1,010	231	\$224,939
Trinity Lutheran School	184	\$286,864	119	\$131,209	28	\$41,419	0	\$0	\$1,388	106	\$101,874
Trinity United Methodist Kindergarten	4	\$16,663	3	\$1,027	3	\$11,603	1	\$2,058	\$2,850	5	\$56,975
Truly Free School	4	\$13,856	1	\$2,319	0	\$0	0	\$0	\$3,235	3	\$3,018
Truthful Beginnings	4	\$2,992	2	\$3,349	0	\$0	0	\$0	\$1,057	1	\$735
Tucson Baptist Academy	78	\$63,220	67	\$42,216	69	\$76,728	9	\$6,000	\$844	28	\$13,616
Tucson Community School	8	\$19,248	7	\$9,453	0	\$0	0	\$0	\$1,913	16	\$37,815
Tucson Hebrew Academy	160	\$581,353	101	\$404,708	96	\$347,700	0	\$0	\$3,736	105	\$278,485
Tucson Waldorf School	137	\$270,570	93	\$156,662	71	\$289,519	4	\$7,289	\$2,374	117	\$90,150
UNDECIDED	0	\$0	0	\$0	0	\$0	0	\$0	\$0	163	\$2,272,507
United Christian School	78	\$132,798	62	\$62,047	23	\$15,591	0	\$0	\$1,291	0	\$0
Valley Baptist School	9	\$4,937	4	\$1,557	0	\$0	0	\$0	\$500	6	\$2,836
Valley Christian High School	379	\$1,209,128	239	\$523,870	135	\$721,500	9	\$34,437	\$3,266	350	\$1,512,549
Valley Lutheran High School	224	\$365,610	119	\$155,056	37	\$108,033	1	\$750	\$1,652	81	\$152,157
Verde Christian Academy (was Verde Valley Christian											
School)	119	\$268,851	102	\$148,093	61	\$55,710	1	\$1,000	\$1,674	35	\$17,921
Verde Valley Adventist School	4	\$9,113	3	\$7,687	12	\$45,639	1	\$3,799	\$3,312	5	\$44,797
Verde Valley School	6	\$34,000	0	\$0	0	\$0	0	\$0	\$5,667	0	\$0
Veritas Academy of Tucson	91	\$118,112	79	\$65,077	32	\$81,450	3	\$2,250	\$1,302	135	\$221,496
Veritas Christian Community School	118	\$216,541	89	\$101,576	13	\$15,000	0	\$0	\$1,514	58	\$80,091
Ville de Marie Academy	140	\$209,007	97	\$130,799	67	\$77,100	2	\$6,149	\$1,383	108	\$211,403
Vision Christian Academy	27	\$21,248	14	\$9,074	0	\$0	0	\$0	\$740	14	\$11,644
West Valley Christian School	110	\$148,052	86	\$85,945	83	\$236,841	6	\$13,930	\$1,701	77	\$369,387
Western Hills Baptist School	1	\$945	0	\$0	0	\$0	0	\$0	\$945	0	\$0
White Mountain Montessori School	3	\$1,100	2	\$3,987	3	\$12,600	0	\$0	\$2,211	3	\$25,175
Wickenburg Christian Academy (Legacy High)	127	\$126,503	90	\$124,566	56	\$145,000	0	\$0	\$1,451	64	\$92,977
Wings on Words	5	\$5,334	3	\$874	3	\$7,620	3	\$3,350	\$1,227	0	\$0
Woodbridge Private School	7	\$11,301	7	\$6,280	0	\$0	1	\$500	\$1,205	2	\$11,524
Xavier College Preparatory	798	\$1,856,963	587	\$1,033,840	422	\$1,253,965	7	\$21,553	\$2,297	551	\$1,609,726
Yeshiva High School of Arizona	12	\$43,283	11	\$64,300	23	\$45,636	0	\$0	\$3,331	12	\$36,000
Young Disciples Christian Academy	9	\$4,081	5	\$2,855	11	\$43,945	0	\$0	\$2,035	12	\$78,557
Yuma Adventist School	33	\$16,959	13	\$5,183	23	\$44,137	1	\$3,350	\$995	5	\$44,570
Yuma Catholic High School	215	\$449,704	144	\$191,190	307	\$1,275,133	2	\$4,850	\$2,876	182	\$640,124
Yuma Lutheran School	220	\$367,093	158	\$213,229	176	\$344,362	14	\$28,009	\$1,677	118	\$162,399
TOTALS	32,585	\$57,999,206	22,348	\$32,988,741	20,964	\$51,746,382	1,105	\$5,750,836	\$1,928	26,419	\$78,668,774

Totals will not match data in other tables due to missing school information.

Top 20 Private Schools by Estimated Total Scholarships Since 1998



#### **Estimated Total Scholarships Received by Private Schools Since 1998**

Table 13 (pg. 62), lists every private school that has received scholarship revenue from the private school tuition organization income tax credit programs and the estimated amounts received from all four programs since 1998. Over 640 private schools are on this list which does include schools that are no longer in operation. School name changes and merging of schools has been incorporated when the information has been provided by the STOs. These scholarship amounts are estimated for two reasons. For the first several years of the private school tuition organization tax credit program (original individual only), there was no requirement for the STOs to report. Although some did report at ADOR request, some did not or only reported partially. Therefore, the early year figures are incomplete. Secondly, the reporting period changed from calendar year to fiscal year, beginning with FY2011. The amount of scholarships by school that were duplicated in the CY2010 and FY2011 numbers was estimated.

For additional information or questions, contact Karen Jacobs or Steven Tran at the Arizona Department of Revenue at 602-716-6923 or 602-716-6459.

Table 13
Estimated Total Scholarships by Private School CY1998 - FY2017

			Low-Income	Disabled/Displaced	
Private School	Original Individual	Switcher Individual	Corporate	Corporate	Total Scholarships
2nd Street Children's School	\$352,326	\$63,641	\$34,070	\$0	\$450,038
91st Psalm Christian School	\$1,149,317	\$176,599	\$1,055,309	\$19,959	\$2,401,184
A Child's View	\$5,676	\$0	\$0	\$0	\$5,676
Abbie Loveland Tuller	\$916,339	\$84,291	\$519,901	\$181,170	\$1,701,700
Abiding Savior School	\$140,275	\$0	\$0	\$0	\$140,275
Academy of Destiny	\$17,881	\$0	\$0	\$0	\$17,881
Ace Academy	\$27,836	\$3,336	\$14,835	\$1,500	\$47,507
ACES (Austin Centers for Exceptional Students)	\$31,449	\$10,241	\$0	\$0	\$41,690
Acton Academy	\$7,153	\$5,233	\$0	\$0	\$12,386
Adobe Adventist Christian School	\$196,717	\$11,846	\$0	\$0	\$208,563
Adobe Montessori	\$14,172	\$0	\$0	\$0	\$14,172
Agape Youth Ranch Academy	\$4,794	\$0	\$0	\$0	\$4,794
Ahwatukee Foothills Montessori	\$295,438	\$94,726	\$550	\$0	\$390,713
Ajo Calvary Christian Academy	\$12,643	\$1,489	\$0	\$0	\$14,132
Aldea Montessori	\$467,859	\$51,731	\$40,400	\$0	\$559,990
Aleph Bet Kindergarten	\$408,838	\$347,111	\$52,200	\$0	\$808,149
Alethia Academy	\$174,678	\$0	\$0	\$0	\$174,678
Al-Huda School	\$719,064	\$150,067	\$0	\$0	\$869,131
All Saints Catholic School (Our Lady of the Mountains)	\$2,251,032	\$295,016	\$499,210	\$0	\$3,045,258
All Saints' Episcopal Day School	\$4,921,612	\$726,481	\$3,331,504	\$0	\$8,979,597
Alpha Omega Academy	\$20,043	\$0	\$0	\$0	\$20,043
Ambassador Christian Academy	\$198,963	\$83,903	\$15,041	\$400	\$298,308
American Christian Academy	\$3,420	\$0	\$0	\$0	\$3,420
American Family Education	\$56,992	\$34,813	\$600	\$5,000	\$97,405
American Indian Christian School	\$1,663,927	\$134,278	\$3,700	\$0	\$1,801,905
Anderson Adventist Elementary School	\$4,593	\$0	\$0	\$0	\$4,593
Angels in Autism (AZ Behavior & Autism)	\$24,257	\$13,717	\$630	\$54,080	\$92,684
Annunciation Catholic School	\$1,110,149	\$436,722	\$251,675	\$34,525	\$1,833,071
Apache Baptist Academy	\$75,993	\$21,555	\$7,467	\$58	\$105,074
Apache Kids Academy	\$9,503	\$874	\$0	\$0	\$10,377
Apostolic Faith Center Christian Academy	\$102,518	\$12,450	\$190,676	\$0	\$305,644
Arcadia Christian School	\$126,164	\$0	\$0	\$0	\$126,164
Arcadia Montessori	\$205,863	\$90,779	\$0	\$0	\$296,642
Arizona Center for Autism	\$0	\$0	\$20,000	\$0	\$20,000

Table 13
Estimated Total Scholarships by Private School CY1998 - FY2017

			Low-Income	Disabled/Displaced	
Private School	Original Individual	Switcher Individual	Corporate	Corporate	Total Scholarships
Arizona Christian Academy (was Joyful Beginnings Academy)	\$420,637	\$79,314	\$900	\$0	\$500,851
Arizona Community Childhood Academy	\$14,203	\$0	\$0	\$0	\$14,203
Arizona Cultural Academy	\$3,124,096	\$791,997	\$1,230,036	\$0	\$5,146,129
Arizona International Academy	\$454,543	\$77,593	\$14,500	\$0	\$546,636
Arizona Language Preparatory	\$40,310	\$12,941	\$11,260	\$0	\$64,511
Arizona Lutheran Academy	\$4,801,251	\$459,056	\$349,915	\$8,132	\$5,618,354
Armstrong Academy	\$214,067	\$0	\$0	\$0	\$214,067
Arrowhead Christian Academy	\$2,180,910	\$290,389	\$551,462	\$44,881	\$3,067,642
Arrowhead Montessori School	\$67,883	\$30,832	\$5,580	\$5,226	\$109,521
ASCEND	\$18,500	\$0	\$3,500	\$21,500	\$43,500
Ascension Lutheran School	\$1,335,434	\$58,059	\$3,510	\$6,130	\$1,403,133
Atonement Lutheran School	\$1,646,787	\$228,715	\$142,449	\$0	\$2,017,950
Augustana Academy	\$7,043	\$4,900	\$0	\$0	\$11,943
Autism Academy for Education & Development	\$120,590	\$74,046	\$90,310	\$1,268,180	\$1,553,126
Avondale Montessori	\$3,668	\$0	\$0	\$0	\$3,668
Awakening Seed School	\$1,119,610	\$205,229	\$32,430	\$15,327	\$1,372,596
AZ Aspire Academy	\$16,663	\$8,606	\$4,900	\$61,194	\$91,363
AZ Assist Academy	\$1,892	\$0	\$0	\$3,859	\$5,750
Back to Basics Christian School	\$892	\$0	\$0	\$0	\$892
Banner Children's Academy	\$42,913	\$6,995	\$0	\$35,648	\$85,556
Barness Family Jewish Community Center Day School	\$465,164	\$0	\$0	\$0	\$465,164
Bayer Private School	\$100,276	\$76,486	\$17,305	\$0	\$194,067
Beautiful Savior Academy	\$364,560	\$22,591	\$1,600	\$0	\$388,750
Begin to Dream Christian Academy	\$450	\$0	\$0	\$0	\$450
Bella Montessori School	\$4,280	\$2,920	\$0	\$0	\$7,200
Bella Vista College Preparatory School	\$393,520	\$123,742	\$225,230	\$18,364	\$760,856
Berean Christian Academy	\$141,146	\$0	\$0	\$0	\$141,146
Beth El Center for Early Childhood Education Kindergarten	\$119,138	\$0	\$0	\$0	\$119,138
Bethany Christian School	\$6,182,598	\$905,737	\$528,999	\$21,933	\$7,639,267
Beyond Autism	\$1,289	\$0	\$0	\$42,780	\$44,069
Big Dreams Preschool & Kindergarten	\$2,177	\$1,571	\$0	\$0	\$3,748
Bios Christian Academy	\$1,317,879	\$90,191	\$131,354	\$45,737	\$1,585,161
Black Mountain Science Academy	\$112,366	\$56,439	\$2,000	\$0	\$170,805
Blessed Sacrament Kindergarten	\$547,452	\$49,168	\$11,390	\$1,854	\$609,864

Table 13
Estimated Total Scholarships by Private School CY1998 - FY2017

Private School	Original Individual	Switcher Individual	Low-Income Corporate	Disabled/Displaced Corporate	Total Scholarships
Bourgade Catholic High School	\$11,425,893	\$1,670,451	\$4,556,980	\$191,561	\$17,844,885
Boys Hope/Girls Hope	\$13,551	\$0	\$0	\$0	\$13,551
Breakthrough Academy	\$48,363	\$33,378	\$5,000	\$53,871	\$140,612
Bridges Preschool & Kindergarten (G)	\$5,609	\$1,990	\$500	\$0	\$8,099
Bridges Preschool & Kindergarten (M)	\$8,430	\$3,178	\$7,750	\$0	\$19,358
Bridges Preschool & Kindergarten (T)	\$2,660	\$0	\$0	\$0	\$2,660
Brightmont Academy	\$71,783	\$20,173	\$6,500	\$34,844	\$133,299
Brophy College Preparatory	\$19,878,786	\$1,677,881	\$6,191,288	\$28,203	\$27,776,158
Brophy Loyola Academy	\$103,350	\$1,954,774	\$1,871,050	\$0	\$3,929,174
Brown Road Christian Academy	\$7,322	\$0	\$0	\$0	\$7,322
Calvary Baptist School	\$306,464	\$33,777	\$179,059	\$5,270	\$524,570
Calvary Central Christian Academy	\$19,884	\$4,823	\$0	\$0	\$24,707
Calvary Chapel Christian School	\$2,482,639	\$537,096	\$528,730	\$6,505	\$3,554,970
Calvary Christian Academy (G)	\$0	\$3,009	\$0	\$0	\$3,009
Calvary Christian Academy (LH)	\$2,603,459	\$435,425	\$295,364	\$0	\$3,334,248
Calvary Christian Academy (T)	\$364,367	\$0	\$0	\$0	\$364,367
Calvary Christian School	\$370,064	\$16,733	\$91,540	\$0	\$478,337
Calvary Shadows Assembly of God	\$9,746	\$6,125	\$3,550	\$3,525	\$22,946
Camelback Christian School	\$161,107	\$41,239	\$0	\$5	\$202,351
Camelback Desert School	\$247,869	\$29,890	\$1,850	\$3,500	\$283,109
Camp Verde United Christian School	\$1,589,849	\$198,377	\$214,268	\$11,015	\$2,013,509
Canyon State Academy	\$13,523	\$0	\$0	\$0	\$13,523
Carden Christian Academy Central	\$428,456	\$53,194	\$127,692	\$29,393	\$638,735
Carden of the Peaks	\$51,510	\$0	\$0	\$0	\$51,510
Casa del Nino Bilingual Montessori School	\$54,504	\$44,135	\$34,510	\$0	\$133,149
Casa Ninos School of Montessori	\$39,326	\$10,356	\$6,250	\$0	\$55,933
Casas Adobe Christian School	\$36,103	\$0	\$0	\$0	\$36,103
Casas Christian School	\$7,232,560	\$822,987	\$712,402	\$107,530	\$8,875,480
Castlehill Country Day School	\$1,308,723	\$212,804	\$21,280	\$2,200	\$1,545,007
Cathedral Christian Academy	\$723,275	\$0	\$0	\$0	\$723,275
Cathedral of Praise Christian School	\$36,270	\$0	\$10,780	\$0	\$47,050
Cave Creek Montessori	\$292,514	\$180,465	\$0	\$0	\$472,979
Cedar Tree Montessori	\$5,020	\$1,432	\$11,524	\$1,975	\$19,951
Central Christian Academy	\$128,978	\$0	\$0	\$0	\$128,978

Table 13
Estimated Total Scholarships by Private School CY1998 - FY2017

Private School	Original Individual	Switcher Individual	Low-Income	Disabled/Displaced	Tatal Cabalanahina
Chandler Christian Academy	Original Individual		Corporate	Corporate	Total Scholarships
Chandler Christian Academy  Chandler Christian School	\$2,497,323	\$479,218	\$138,352	\$0	\$3,114,893
Chaparral Christian Preschool & Kindergarten	\$0	\$0	\$187,822	\$3,515	\$191,337
,	\$228,692	\$39,347	\$2,035	\$0	\$270,074
Chapel Haven West	\$57,257	\$2,880	\$0	\$26,997	\$87,134
Cheder Lubavitch	\$270,152	\$181,673	\$98,656	\$0	\$550,481
Chinle Adventist Elementary	\$7,415	\$0	\$0	\$0	\$7,415
Christ Church School	\$539,110	\$145,993	\$41,177	\$0	\$726,280
Christ Lutheran School	\$6,049,817	\$1,220,303	\$158,655	\$4,979	\$7,433,755
Christ the King Academy	\$94,099	\$9,248	\$1,763	\$0	\$105,110
Christ the King Catholic School	\$3,528,532	\$395,068	\$518,522	\$16,020	\$4,458,143
Christ the Redeemer Lutheran School	\$722,786	\$0	\$18,880	\$0	\$741,666
Christian Academy of Prescott	\$2,177,121	\$353,222	\$306,805	\$84,072	\$2,921,220
Christian Challenge Academy	\$2,314	\$0	\$0	\$0	\$2,314
Christ's Community Christian Academy	\$165,828	\$0	\$0	\$0	\$165,828
Christ's Greenfield Lutheran School	\$4,833,534	\$842,982	\$303,931	\$505	\$5,980,952
Chrysalis Academy	\$146,669	\$39,669	\$411	\$239,055	\$425,804
Clear View Academy	\$26,895	\$14,879	\$6,546	\$0	\$48,320
Cochise SDA Christian School	\$4,999	\$6,878	\$93,225	\$25,594	\$130,697
Colossal Cave Learning Center	\$600	\$0	\$0	\$0	\$600
Community Christian School	\$10,335	\$0	\$0	\$0	\$10,335
Community Montessori	\$226,361	\$43,383	\$0	\$0	\$269,744
Concordia Lutheran Schools	\$156,346	\$0	\$0	\$0	\$156,346
Congregation Anshei Israel Preschool & Kindergarten	\$115,273	\$78,077	\$31,588	\$0	\$224,938
Copper Canyon Academy	\$2,257	\$0	\$0	\$0	\$2,257
Copper Canyon Christian School	\$42,452	\$0	\$0	\$0	\$42,452
Cornerstone Christian Academy (Ch)	\$720	\$0	\$0	\$0	\$720
Cornerstone Christian Academy (Co)	\$139,565	\$0	\$0	\$0	\$139,565
Cornerstone Christian Academy (G)	\$1,000	\$0	\$0	\$0	\$1,000
Cornerstone Christian Academy/Pusch Ridge	\$18,536,662	\$2,846,337	\$1,684,616	\$53,865	\$23,121,480
Cornerstone Christian School	\$144,033	\$0	\$0	\$0	\$144,033
Cornerstone Kidz	\$106,926	\$8,324	\$1,500	\$0	\$116,750
Covenant Child Care Center	\$8,608	\$6,479	\$0	\$0	\$15,087
Covenant Christian School	\$20,714	\$0	\$0	\$0	\$20,714
Covenant of Faith School	\$3,055	\$0	\$0	\$0	\$3,055

Table 13
Estimated Total Scholarships by Private School CY1998 - FY2017

			Low-Income	Disabled/Displaced	
Private School	Original Individual	Switcher Individual	Corporate	Corporate	Total Scholarships
Creative Bridges Cooperative Preschool	\$0	\$0	\$0	\$1,710	\$1,710
Creative Castle Preschool & Kindergarten	\$142,415	\$62,736	\$3,500	\$0	\$208,651
Creo School	\$226,650	\$146,716	\$139,181	\$8,333	\$520,880
Cross of Glory Lutheran Elementary School	\$549,160	\$126,925	\$53,570	\$20,832	\$750,487
Cross Roads Preschool & Kindergarten	\$19,067	\$0	\$0	\$0	\$19,067
Crossroads Christians Academy	\$5,146	\$0	\$0	\$0	\$5,146
Crossroads Community School (Hope Christian Academy)	\$2,475,375	\$472,755	\$37,421	\$9,186	\$2,994,738
Cupertino Power Learning Center	\$5,490	\$0	\$0	\$22,000	\$27,490
Darkaynu (Tucson Jewish Montessori)	\$3,938	\$4,937	\$0	\$0	\$8,875
David Ricardo School	\$11,060	\$0	\$0	\$0	\$11,060
Dayspring Kindergarten	\$1,040,671	\$151,033	\$4,895	\$500	\$1,197,099
Desert Christian Schools	\$11,034,992	\$1,201,283	\$2,317,566	\$421,317	\$14,975,158
Desert Garden Montessori	\$1,763,659	\$519,930	\$397,634	\$40,989	\$2,722,211
Desert Hills Christian Academy	\$6,703	\$0	\$0	\$0	\$6,703
Desert Jewish Academy	\$360,587	\$190,179	\$54,908	\$20,275	\$625,950
Desert Life Academy	\$1,463	\$0	\$0	\$0	\$1,463
Desert Marigold School	\$44,611	\$0	\$0	\$0	\$44,611
Desert Montessori	\$17,652	\$0	\$0	\$0	\$17,652
Desert Quest Private School	\$13,895	\$0	\$1,505	\$2,000	\$17,400
Desert Shadows Montessori	\$131,563	\$34,185	\$3,284	\$0	\$169,032
Desert Sky Montessori	\$21,643	\$5,371	\$9,900	\$6,550	\$43,464
Desert Springs Christian Kindergarten	\$238,640	\$0	\$0	\$0	\$238,640
Desert Sun Child Development Center	\$638,791	\$97,591	\$19,900	\$505	\$756,787
Desert Valley Christian School	\$335,002	\$22,735	\$63,840	\$0	\$421,578
Desert View Learning Center	\$1,551,564	\$307,532	\$13,460	\$0	\$1,872,556
Desert Voices Oral Learning Center	\$638,496	\$139,545	\$0	\$27,900	\$805,941
Desert Willow Educational Services	\$11,746	\$0	\$0	\$0	\$11,746
Dobson Montessori School	\$1,230,682	\$126,595	\$132,714	\$19,892	\$1,509,882
Dove Christian School	\$285,598	\$0	\$875	\$0	\$286,473
Downtown Community School	\$3,085	\$2,183	\$0	\$0	\$5,268
Dynamite Montessori School	\$589,904	\$161,865	\$0	\$6,228	\$757,997
Early Light Academy	\$4,900	\$0	\$0	\$0	\$4,900
East Fork Lutheran School	\$546,040	\$65,874	\$0	\$0	\$611,914
East Valley Adventist Education Program	\$225	\$0	\$2,653	\$0	\$2,878

Table 13
Estimated Total Scholarships by Private School CY1998 - FY2017

Private School	Original Individual	Switcher Individual	Low-Income Corporate	Disabled/Displaced Corporate	Total Scholarships
East Valley Christian Academy	Original Individual \$23,610	\$0	\$0	Corporate \$0	•
East Valley Jewish Day School		•	·	·	\$23,610
Eastside Christian School	\$346,214	\$670	\$54,803	\$5,266	\$406,953
Educational Special Needs Services	\$1,665	\$0	\$0	\$0	\$1,665
El Dorado Private School	\$1,560	\$0	\$0	\$0	\$1,560
	\$370,026	\$86,579	\$22,844	\$27,696	\$507,145
Emmanuel Christian Academy	\$602,335	\$150,142	\$154,893	\$6,987	\$914,358
Emmanuel Lutheran School	\$1,779,086	\$195,828	\$78,564	\$5,148	\$2,058,626
Emmaus Lutheran School	\$925,267	\$81,169	\$17,242	\$1,625	\$1,025,303
Enchanted Desert School	\$591,497	\$0	\$0	\$0	\$591,497
Enrichment Academy	\$1,301	\$0	\$150	\$0	\$1,451
Esther B Feldman Kindergarten	\$3,726	\$4,278	\$0	\$0	\$8,004
Ethos School	\$101,172	\$0	\$0	\$20,570	\$121,742
Experimental Schools Corp of AZ	\$7,794	\$0	\$0	\$0	\$7,794
Faith Baptist School	\$1,078	\$0	\$0	\$0	\$1,078
Faith Christian Academy (FH)	\$40,876	\$5,950	\$47,162	\$0	\$93,988
Faith Christian Academy (T)	\$112,458	\$12,307	\$42,035	\$0	\$166,800
Faith Christian Academy (W)	\$4,388	\$0	\$0	\$0	\$4,388
Faith Christian School	\$1,199,219	\$183,880	\$93,354	\$43,284	\$1,519,737
Faith Community Academy	\$1,187,524	\$174,635	\$379,274	\$12,949	\$1,754,382
Faith Life Christian Academy	\$450	\$0	\$0	\$0	\$450
Faith Lutheran School (M)	\$29,436	\$0	\$0	\$0	\$29,436
Faith Lutheran School (T)	\$1,185,715	\$90,866	\$234,811	\$2,500	\$1,513,892
Family Life Academy	\$1,650,713	\$180,214	\$248,915	\$6,117	\$2,085,959
Family of Christ Learning Center	\$162,938	\$48,698	\$0	\$0	\$211,636
Family of God Lutheran School	\$70,557	\$0	\$9,009	\$0	\$79,566
Father's Heart Christian School	\$1,000	\$0	\$0	\$0	\$1,000
Fellowship Child Development Center	\$63,080	\$0	\$0	\$0	\$63,080
Fenster School	\$900	\$0	\$0	\$21,260	\$22,160
Firm Foundation Christian School	\$189,254	\$0	\$11,789	\$0	\$201,043
First Baptist Christian Academy (SV)	\$1,177,054	\$175,243	\$36,802	\$0	\$1,389,098
First Baptist Christian Academy (T)	\$5,093	\$0	\$0	\$5	\$5,098
First Baptist Christian School	\$47,980	\$0	\$0	\$0	\$47,980
First Baptist of Mesa Christian Academy	\$12,367	\$0	\$0	\$0	\$12,367
First Southern Christian School	\$1,241,902	\$90,257	\$111,127	\$12,845	\$1,456,131

Table 13
Estimated Total Scholarships by Private School CY1998 - FY2017

	The second secon	,	Low-Income	Disabled/Displaced	
Private School	Original Individual	Switcher Individual	Corporate	Corporate	Total Scholarships
Flagstaff Adventist School	\$462,015	\$0	\$0	\$0	\$462,015
Flagstaff Community Christian School	\$1,042,723	\$322,978	\$2,139,393	\$39,155	\$3,544,249
Florence Baptist Academy	\$29,598	\$7,088	\$5,000	\$0	\$41,685
Foundation for Blind Children	\$789,556	\$258,571	\$5,000	\$560,156	\$1,613,283
Founders Classical Academy	\$3,000	\$0	\$0	\$0	\$3,000
Fountain of Life Lutheran School	\$1,702,094	\$18,798	\$9,175	\$0	\$1,730,067
Fourteen Six Christian Academy	\$19,395	\$5,661	\$0	\$0	\$25,056
Freedom Baptist Academy	\$20,125	\$9,350	\$41,575	\$0	\$71,050
Freedom Christian Academy	\$661,219	\$143,985	\$1,092,451	\$70,830	\$1,968,485
Freedom Christian School	\$35,600	\$1,647	\$0	\$0	\$37,247
French American School of Arizona	\$0	\$12,223	\$0	\$0	\$12,223
Friendship Christian School	\$15,848	\$0	\$0	\$0	\$15,848
Full Gospel Christian Academy	\$4,474	\$0	\$0	\$0	\$4,474
Gan Yeladim	\$13,000	\$0	\$0	\$0	\$13,000
Gary K. Herberger Young Scholar's Academy	\$265,851	\$99,721	\$129,822	\$19,771	\$515,164
Gateway Academy	\$71,888	\$8,038	\$300	\$69,179	\$149,404
Gateway Baptist Academy (G)	\$405,170	\$81,620	\$103,814	\$800	\$591,405
Gateway Baptist Academy (S)	\$18,460	\$0	\$0	\$28,978	\$47,438
Gateway Bible Church Christian Training Center	\$6,703	\$0	\$0	\$0	\$6,703
Gateway Fellowship Preschool & Kindergarten	\$11,225	\$0	\$0	\$0	\$11,225
Gateway Independent School	\$110,885	\$0	\$0	\$0	\$110,885
Gateways School	\$16,063	\$0	\$0	\$0	\$16,063
Gethsemane Lutheran School	\$2,774,503	\$483,153	\$45,195	\$500	\$3,303,351
Gila Mountain Christian Academy	\$8,680	\$0	\$0	\$0	\$8,680
Gilbert Christian Schools	\$9,145,063	\$2,772,484	\$1,251,265	\$59,157	\$13,227,969
Gilson Wash Baptist Academy	\$44,388	\$0	\$0	\$0	\$44,388
Glendale Christian Academy	\$1,147,531	\$89,098	\$402,938	\$0	\$1,639,567
Glenview Adventist Academy	\$728,830	\$61,366	\$458,941	\$0	\$1,249,137
God's Garden Child Development Center	\$3,446	\$0	\$0	\$0	\$3,446
God's World	\$870	\$0	\$0	\$0	\$870
Golf Links Christian School	\$25,564	\$0	\$0	\$0	\$25,564
Good Earth Montessori	\$9,119	\$1,700	\$0	\$0	\$10,819
Good Shepherd Lutheran School	\$120,574	\$0	\$0	\$0	\$120,574
Good Steps Christian Academy	\$5,303	\$0	\$0	\$0	\$5,303

Table 13
Estimated Total Scholarships by Private School CY1998 - FY2017

Private School	Original Individual	Switcher Individual	Low-Income Corporate	Disabled/Displaced Corporate	Total Scholarships
Gospel Light Christian Academy	\$5,235	\$0	\$1,325	\$0	\$6,560
Gospel Outreach Christian School	\$5,082	\$3,029	\$3,500	\$0	\$11,610
Grace Christian Academy (B)	\$75,328	\$10,889	\$0	\$0	\$86,218
Grace Christian Academy (T)	\$8,487,419	\$554,877	\$370,314	\$9,078	\$9,421,688
Grace Christian School	\$63,527	\$0	\$0	\$0	\$63,527
Grace Fellowship Academy	\$902,730	\$179,993	\$496,268	\$586	\$1,579,577
Grace Garden Christian Preschool	\$0	\$20	\$0	\$0	\$20
Grace Lutheran School	\$1,616,937	\$180,831	\$46,156	\$14,811	\$1,858,735
GracePointe Christian Academy (Chapel in the Hills)	\$383,908	\$34,935	\$146,427	\$1,005	\$566,275
Graysmark Academy	\$29,422	\$1,117	\$6,000	\$41,152	\$77,691
Green Fields Country Day School	\$3,618,405	\$559,459	\$1,041,405	\$33,550	\$5,252,819
Greenhouse Montessori School	\$4,630	\$16,080	\$0	\$0	\$20,710
Guiding Light Christian Educational Center (GLCP)	\$122,375	\$41,893	\$128,194	\$500	\$292,962
Guiding Light Christian School	\$339,702	\$0	\$0	\$0	\$339,702
Hand in Hand Christian School	\$77,880	\$17,208	\$22,478	\$0	\$117,566
Happy Trails	\$40,133	\$0	\$5,234	\$0	\$45,367
Harvest Christian Academy	\$91,237	\$0	\$0	\$0	\$91,237
Harvest Kidz School	\$17,629	\$7,328	\$0	\$0	\$24,958
Herencia Guadalupana Lab Schools	\$0	\$0	\$10,444	\$0	\$10,444
Heritage Christian Academy	\$1,463,449	\$5,563	\$16,485	\$0	\$1,485,497
Heritage Montessori	\$107,963	\$41,337	\$0	\$0	\$149,300
Hermosa Montessori	\$88,619	\$0	\$0	\$0	\$88,619
Highland Free School	\$70,908	\$0	\$0	\$0	\$70,908
Holbrook Adventist Indian School	\$200,425	\$12,704	\$0	\$4,000	\$217,129
Holy Angels School	\$984,962	\$0	\$100,000	\$0	\$1,084,962
Holy Cross Evangelical Lutheran School	\$73,393	\$5,307	\$600	\$0	\$79,300
Holy Trinity Academy	\$308,893	\$41,957	\$4,491	\$4,679	\$360,019
Hopi Mission School	\$2,451,858	\$231,656	\$116,216	\$0	\$2,799,730
Howard S. Gray Education Program	\$85,527	\$3,611	\$100	\$100	\$89,338
Imago Dei Middle School	\$2,389,979	\$587,955	\$2,789,420	\$0	\$5,767,354
Immaculate Conception School	\$1,481,689	\$222,572	\$1,263,340	\$33,698	\$3,001,299
Immaculate Heart Academy	\$825,365	\$345,350	\$654,644	\$29,425	\$1,854,784
Immaculate Heart High School	\$3,375,872	\$192,950	\$642,207	\$35,856	\$4,246,884
Inspire International Preschool	\$0	\$0	\$2,700	\$0	\$2,700

Table 13
Estimated Total Scholarships by Private School CY1998 - FY2017

			Low-Income	Disabled/Displaced	
Private School	Original Individual	Switcher Individual	Corporate	Corporate	Total Scholarships
Inspire Kids Montessori	\$58,776	\$24,683	\$1,842	\$0	\$85,301
Intermountain Academy	\$76,047	\$46,733	\$584,100	\$2,118,438	\$2,825,318
International Christian Academy Online	\$8,044	\$0	\$0	\$0	\$8,044
International School for Peace	\$17,961	\$3,901	\$0	\$0	\$21,862
International School of Arizona	\$885,336	\$296,483	\$251,681	\$0	\$1,433,500
International School of Tucson	\$951,822	\$273,425	\$820,872	\$17,668	\$2,063,787
Ironwood Hill School	\$1,781	\$0	\$0	\$10,271	\$12,052
Jess Schwartz College Preparatory	\$2,984,869	\$0	\$19,000	\$0	\$3,003,869
Joanne Todd Christian School	\$494,793	\$117,248	\$4,740	\$0	\$616,781
Journeys Academy	\$9,900	\$0	\$10,000	\$0	\$19,900
Joy Christian School	\$8,188,049	\$1,053,456	\$4,132,458	\$136,545	\$13,510,508
Kachina Country Day School	\$6,725	\$0	\$9,500	\$7,050	\$23,275
KASL Academy for Deaf and Hard of Hearing	\$4,890	\$7,510	\$49,400	\$51,000	\$112,800
Keystone Montessori Kingdom	\$268,868	\$0	\$0	\$0	\$268,868
Khalsa Montessori (P)	\$20,544	\$0	\$0	\$0	\$20,544
Khalsa Montessori (T)	\$99,487	\$0	\$0	\$0	\$99,487
Kids' Discovery Club Christian Kindergarten	\$17,076	\$0	\$0	\$0	\$17,076
Kimber Academy	\$136,576	\$74,984	\$6,000	\$1,500	\$219,060
King David School	\$2,994,954	\$0	\$22,319	\$0	\$3,017,273
Kingdom Preparatory Academy	\$806	\$280	\$180,340	\$0	\$181,426
Kingman Adventist Christian School	\$96,992	\$0	\$0	\$0	\$96,992
King's Academy	\$4,000	\$0	\$0	\$0	\$4,000
Kino Learning Center	\$922,140	\$155,447	\$265,416	\$114,656	\$1,457,660
Kyrene del Norte	\$540	\$0	\$0	\$0	\$540
La Paz Montessori	\$540	\$535	\$0	\$0	\$1,075
La Tierra Community School	\$25,445	\$0	\$0	\$0	\$25,445
Lamad Preparatory Academy	\$2,955	\$0	\$0	\$0	\$2,955
Lamb's Gate Christian School	\$561,651	\$40,661	\$22,313	\$6,665	\$631,290
Lambs of God School	\$10,213	\$0	\$0	\$0	\$10,213
Latch School - ACCEL	\$600,393	\$75,331	\$71,570	\$195,910	\$943,205
Lauren's Institute for Education School (LIFE)	\$408,311	\$123,962	\$663,410	\$4,094,542	\$5,290,225
Learning Unlimited	\$0	\$0	\$4,000	\$6,000	\$10,000
Legacy Academy	\$3,397	\$0	\$0	\$0	\$3,397
Legacy Classical Christian Academy	\$350,352	\$0	\$0	\$0	\$350,352

Table 13
Estimated Total Scholarships by Private School CY1998 - FY2017

Private School	Original Individual	Switcher Individual	Low-Income Corporate	Disabled/Displaced Corporate	Total Scholarships
Lestonnac School	\$88,461	\$0	\$0	\$0	\$88,461
Lexington Academy	\$73,609	\$0	\$0	\$0	\$73,609
Lexington Life Academy (M)	\$23,529	\$8,770	\$117,695	\$826,755	\$976,749
Lexis Preparatory School	\$528,650	\$303,327	\$109,726	\$279,380	\$1,221,083
Liberty Christian Academy (formerly Bethany)	\$99,564	\$0	\$16,601	\$2,000	\$118,165
Life Academy	\$5,899	\$0	\$4,600	\$0	\$10,499
Life Christian Academy	\$128,830	\$59,446	\$6,320	\$0	\$194,596
Life Development Institute	\$288,381	\$78,729	\$29,782	\$90,732	\$487,624
Light and Life Elementary School	\$345,718	\$0	\$0	\$0	\$345,718
Lighthouse Academy	\$49,140	\$0	\$0	\$0	\$49,140
Little Angels Montessori School	\$930	\$0	\$0	\$0	\$930
Little Palms School	\$12,576	\$174	\$0	\$0	\$12,750
Logos Christian Academy	\$212,429	\$51,834	\$580,773	\$0	\$845,035
Loretto Catholic School	\$1,562,580	\$230,730	\$2,225,565	\$0	\$4,018,875
Lourdes Catholic School	\$1,685,460	\$170,790	\$874,847	\$1,020	\$2,732,117
Magical Journey Learning Center	\$240,393	\$164,651	\$11,455	\$2,750	\$419,249
Maranatha Christian Academy	\$27,305	\$355	\$7,898	\$0	\$35,558
Maricopa Village Christian School	\$80,888	\$13,894	\$3,000	\$0	\$97,782
Marina Montessori	\$465	\$0	\$0	\$0	\$465
Martin Luther Lutheran School	\$1,233,008	\$0	\$0	\$0	\$1,233,008
Mesa Christian Academy	\$96,599	\$25,660	\$40,495	\$0	\$162,754
Mesa Montessori	\$92,763	\$53,245	\$80	\$0	\$146,088
Messiah Lutheran Open Arms	\$88,363	\$0	\$0	\$0	\$88,363
Millennium Worldwide Academy	\$133,605	\$0	\$187,236	\$0	\$320,841
Mis Manos Montessori School	\$11,058	\$2,358	\$0	\$1,000	\$14,416
Mission Christian School	\$494,561	\$0	\$221,699	\$0	\$716,260
Mission Montessori	\$164,546	\$0	\$0	\$0	\$164,546
Mission View Academy	\$1,367	\$0	\$0	\$0	\$1,367
Montessori 2000	\$7,173	\$0	\$0	\$0	\$7,173
Montessori Center School	\$579,863	\$92,990	\$10,500	\$0	\$683,353
Montessori Centre Main	\$139,381	\$0	\$0	\$0	\$139,381
Montessori Centre North	\$78,438	\$0	\$0	\$0	\$78,438
Montessori Children's Home	\$328,776	\$20,693	\$0	\$0	\$349,469
Montessori Christian Academy	\$186,337	\$31,810	\$0	\$5,582	\$223,729

Table 13
Estimated Total Scholarships by Private School CY1998 - FY2017

		0 % 1 1 1 1 1 1	Low-Income	Disabled/Displaced	T / 10 1 1 1:
Private School	Original Individual	Switcher Individual	Corporate	Corporate	Total Scholarships
Montessori Day School	\$147,040	\$0	\$0	\$0	\$147,040
Montessori Educare Academy	\$170,084	\$23,112	\$0	\$0	\$193,196
Montessori Education Center	\$14,885	\$0	\$0	\$0	\$14,885
Montessori in the Park	\$612,653	\$72,160	\$23,600	\$5	\$708,418
Montessori International School	\$1,132,732	\$190,975	\$662,797	\$41,716	\$2,028,220
Montessori Kingdom of Learning	\$1,693,505	\$51,761	\$11,331	\$0	\$1,756,597
Montessori Learning Center	\$77,336	\$13,264	\$0	\$0	\$90,600
Montessori Matters	\$70,715	\$41,910	\$0	\$6,250	\$118,875
Montessori of Surprise	\$37,068	\$14,252	\$3,544	\$0	\$54,864
Montessori Preparatory Academy	\$40,517	\$3,100	\$0	\$4,049	\$47,666
Montessori Schoolhouse Charter	\$38,633	\$0	\$0	\$0	\$38,633
Montessori West Preparatory	\$259,970	\$31,771	\$0	\$0	\$291,741
Montezuma Indian School	\$6,333	\$0	\$0	\$0	\$6,333
Morning Glory Montessori	\$31,535	\$0	\$0	\$0	\$31,535
Most Holy Trinity Catholic School	\$2,677,069	\$264,996	\$1,850,936	\$4,902	\$4,797,903
Mount Calvary Lutheran School	\$570,981	\$37,603	\$75,659	\$0	\$684,243
Mountain Christian School	\$1,423,550	\$251,734	\$370,142	\$12,864	\$2,058,290
Mountain View Lutheran School	\$61,105	\$0	\$1,750	\$0	\$62,855
Native American Christian Academy	\$24,457	\$13,868	\$0	\$0	\$38,325
Navajo Evangelical Lutheran Mission School	\$2,420,215	\$267,813	\$132,453	\$0	\$2,820,482
Navajo Trails	\$1,725	\$0	\$0	\$0	\$1,725
Nehemiah Ministries	\$2,484	\$0	\$0	\$0	\$2,484
Nellie P. Covert School	\$296,042	\$0	\$0	\$0	\$296,042
Neurologic Music Therapy Services of Arizona	\$191,510	\$46,455	\$500	\$55,004	\$293,469
New Covenant Lutheran Preschool & Kindergarten	\$326,683	\$72,870	\$5,200	\$1,601	\$406,354
New Hope Christian Academy	\$172,644	\$0	\$0	\$0	\$172,644
New Horizons Christian Academy	\$137,409	\$0	\$0	\$0	\$137,409
New Life Christian Academy	\$3,200	\$0	\$9,325	\$0	\$12,525
New Life Wesleyan Academy	\$3,240	\$0	\$0	\$0	\$3,240
New School for the Arts	\$563	\$0	\$0	\$0	\$563
New Vistas Center for Education	\$1,268,693	\$232,805	\$34,319	\$0	\$1,535,816
New Way Learning Academy	\$3,220,457	\$1,386,790	\$1,011,598	\$1,927,180	\$7,546,024
Noah's Ark Preschool & Kindergarten	\$178,873	\$24,058	\$0	\$0	\$202,931
Nogales Christian Academy	\$33,118	\$0	\$7,500	\$0	\$40,618

Table 13
Estimated Total Scholarships by Private School CY1998 - FY2017

			Low-Income	Disabled/Displaced	
Private School	Original Individual	Switcher Individual	Corporate	Corporate	Total Scholarships
Noor Academy of Arizona	\$3,262,843	\$452,168	\$940,902	\$0	\$4,655,913
North Phoenix Baptist Kindergarten	\$179,249	\$47,085	\$0	\$0	\$226,334
North Phoenix Christian Montessori School	\$5,907	\$0	\$0	\$0	\$5,907
North Valley Christian Academy (Cross of Christ)	\$1,531,447	\$309,140	\$140,107	\$0	\$1,980,694
Northland Christian School	\$98,935	\$64,025	\$35,350	\$2,063	\$200,373
Northminster Christian School	\$497,603	\$82,615	\$119,939	\$16,070	\$716,227
Northwest Christian School (P)	\$134,705	\$0	\$94,395	\$0	\$229,100
Northwest Christian School (Phx)	\$22,998,426	\$3,381,438	\$2,071,121	\$172,780	\$28,623,765
Notre Dame Preparatory	\$8,484,061	\$1,987,777	\$1,756,546	\$3,250	\$12,231,634
Oak Creek Ranch School	\$14,912	\$1,533	\$0	\$0	\$16,445
Oasis Christian School	\$900	\$0	\$0	\$0	\$900
Olga and Bob Strauss Center for Early Childhood Development	\$1,380	\$0	\$14,382	\$0	\$15,762
On-Track Academy	\$194,161	\$101,437	\$34,750	\$201,713	\$532,061
Opincar Study Center	\$1,425	\$0	\$0	\$0	\$1,425
Our Lady of Guadalupe	\$157,428	\$18,430	\$19,197	\$0	\$195,055
Our Lady of Joy School	\$281,754	\$0	\$14,273	\$0	\$296,027
Our Lady of Mt. Carmel School	\$5,250,930	\$627,745	\$615,109	\$955	\$6,494,739
Our Lady of Perpetual Help Catholic School (G)	\$4,383,646	\$527,075	\$2,340,419	\$33,600	\$7,284,740
Our Lady of Perpetual Help Catholic School (S)	\$5,860,880	\$711,319	\$371,303	\$5,713	\$6,949,215
Our Lady of Sorrows Academy	\$422,680	\$42,868	\$245,911	\$0	\$711,459
Our Lady of the Lake	\$241,095	\$64,268	\$10,332	\$0	\$315,695
Our Lady of the Sun Academy	\$6,102	\$0	\$0	\$0	\$6,102
Our Mother of Sorrows Catholic School	\$3,080,278	\$368,764	\$2,018,708	\$52,525	\$5,520,274
Our Savior's Lutheran School	\$95,069	\$10,766	\$2,550	\$0	\$108,385
Our Saviour Lutheran School	\$305,961	\$6,777	\$4,985	\$0	\$317,723
Outer Limits School	\$781	\$0	\$0	\$0	\$781
Page Christian School	\$105,833	\$13,858	\$17,697	\$0	\$137,388
Palm Valley Montessori	\$290,539	\$122,250	\$501,000	\$0	\$913,788
Palms Christian School	\$266,392	\$36,396	\$56,397	\$8,337	\$367,522
Palo Verde Christian School	\$363,368	\$0	\$3,640	\$0	\$367,008
Paradise for Tots Christian Kindergarten	\$72,801	\$7,128	\$2,500	\$0	\$82,429
Paradise Mountain Christian Academy	\$139,332	\$0	\$0	\$0	\$139,332
Paradise Valley Christian Preparatory	\$7,203,221	\$868,079	\$499,163	\$27,808	\$8,598,271
Pardes Jewish Day School	\$6,976,992	\$1,309,268	\$354,078	\$7,704	\$8,648,042

Table 13
Estimated Total Scholarships by Private School CY1998 - FY2017

	·	,	Low-Income	Disabled/Displaced	
Private School	Original Individual	Switcher Individual	Corporate	Corporate	Total Scholarships
Parker Apostolic Christian School	\$15,551	\$0	\$8,326	\$0	\$23,877
Parkside Christian Learning Center	\$3,324	\$1,296	\$0	\$0	\$4,620
Parkway Children's School of Excellence	\$57,434	\$10,108	\$0	\$0	\$67,542
Patagonia Montessori	\$67,069	\$0	\$0	\$0	\$67,069
Pathways School (M)	\$66,279	\$35,900	\$24,000	\$29,117	\$155,296
Pathways School (T)	\$2,190	\$5,486	\$0	\$5,250	\$12,926
Pax Academy	\$14,830	\$0	\$7,000	\$0	\$21,830
Payson Community Christian School	\$1,528,421	\$212,005	\$295,683	\$1,500	\$2,037,609
Peace Lutheran Church School	\$63,095	\$0	\$0	\$0	\$63,095
Pentecostal of Phoenix Christian Academy	\$21,399	\$0	\$0	\$0	\$21,399
Peridot Lutheran Elementary	\$112,505	\$14,298	\$23,782	\$0	\$150,586
Phillips Christian School	\$26,921	\$0	\$0	\$0	\$26,921
Phoenix Christian Academy	\$70,257	\$0	\$121,935	\$0	\$192,192
Phoenix Christian Preparatory Schools	\$8,995,691	\$624,263	\$4,171,038	\$115,177	\$13,906,169
Phoenix Christian School K-8	\$1,885,655	\$305,657	\$165,137	\$19,117	\$2,375,566
Phoenix Country Day School	\$4,891,081	\$1,444,769	\$5,088,797	\$0	\$11,424,647
Phoenix Hebrew Academy	\$7,994,004	\$1,052,231	\$471,457	\$500	\$9,518,192
Phoenix Preparatory High School for Boys	\$70,900	\$0	\$0	\$0	\$70,900
Phoenix Preparatory High School for Girls	\$88,850	\$0	\$0	\$0	\$88,850
Phoenix Rising Free School	\$8,079	\$0	\$0	\$0	\$8,079
Phoenix, Special Programs and Academies	\$4,669	\$0	\$0	\$0	\$4,669
Pieceful Solutions	\$130,920	\$75,555	\$56,150	\$557,216	\$819,841
Pilgrim Lutheran School	\$738,358	\$70,406	\$5,779	\$0	\$814,543
Pleasantview Christian Elementary	\$40,663	\$6,958	\$144,455	\$5,473	\$197,549
Potter's House	\$13,826	\$0	\$0	\$0	\$13,826
Precious Lamb Christian School	\$89,613	\$0	\$8,925	\$0	\$98,538
Prescott Adventist Christian School	\$229,397	\$12,043	\$30,000	\$0	\$271,440
Primavera School	\$1,318,399	\$217,193	\$95,085	\$0	\$1,630,677
Primrose School at Palm Valley	\$27,973	\$0	\$0	\$0	\$27,973
Primrose School of Fletcher Heights	\$4,770	\$0	\$0	\$0	\$4,770
Promiseland Christian Preschool	\$0	\$0	\$0	\$750	\$750
Providence Classical School	\$641,359	\$0	\$4,534	\$0	\$645,893
Quality Interactive Montessori	\$273,855	\$168,066	\$102,792	\$3,500	\$548,213
Queen of Peace Catholic School	\$2,250,503	\$256,784	\$1,276,741	\$9,924	\$3,793,953

Table 13
Estimated Total Scholarships by Private School CY1998 - FY2017

Private School	Oniminal Individual	Switcher Individual	Low-Income	Disabled/Displaced	Total Cabalarahina
Rainbow Academy	Original Individual		Corporate	Corporate	Total Scholarships
Rainbow Montessori	\$191,766	\$0	\$0	\$0	\$191,766
Rancho Solano Schools	\$17,051	\$0	\$0	\$0	\$17,051
	\$3,546,220	\$395,100	\$27,790	\$8,682	\$3,977,792
Red Mountain Montessori Academy	\$39,010	\$10,500	\$0	\$1,000	\$50,510
Red Rock Christian School	\$83,621	\$0	\$0	\$0	\$83,621
Red Sands Christian School	\$28,411	\$23,451	\$259,411	\$6,500	\$317,773
Redeemer Christian Academy (Southern)	\$84,922	\$0	\$17,058	\$0	\$101,980
Redeemer Christian School (Stapley)	\$1,533,391	\$142,245	\$43,963	\$4,152	\$1,723,751
Redeemer Lutheran School	\$2,460,434	\$304,891	\$206,326	\$6,100	\$2,977,751
Resurrection Lutheran Child Development Center	\$844,216	\$73,654	\$6,772	\$0	\$924,642
Rise & Shine Exceptional Services	\$11,640	\$4,060	\$500	\$2,500	\$18,700
Risen Savior Lutheran School	\$1,783,774	\$125,065	\$3,650	\$0	\$1,912,489
Rising Sun Montessori	\$1,615	\$0	\$0	\$0	\$1,615
River of Life Christian School	\$491,417	\$32,054	\$378,155	\$12,153	\$913,779
Rose Garden School	\$540	\$0	\$0	\$0	\$540
Running River School	\$63,156	\$3,197	\$10,561	\$0	\$76,914
S A R R C Community School	\$255,720	\$38,570	\$0	\$28,205	\$322,495
Sacred Heart Catholic School (N)	\$798,347	\$168,739	\$711,596	\$0	\$1,678,682
Sacred Heart Catholic School (P)	\$5,440,038	\$675,765	\$537,986	\$0	\$6,653,789
Safford Adventist Christian School	\$61,008	\$0	\$0	\$0	\$61,008
Safford Christian Academy	\$238,031	\$1,243	\$0	\$0	\$239,274
Saguaro Hills Adventist Christian School	\$408,277	\$14,686	\$247,639	\$18,312	\$688,914
Saguaro Hills Christian School	\$326,468	\$0	\$10,625	\$0	\$337,093
Sahuarita Christian Academy	\$313,479	\$0	\$384,878	\$0	\$698,357
Salpointe Catholic High School	\$18,824,908	\$2,987,522	\$7,769,882	\$96,700	\$29,679,012
San Francisco de Asis Catholic School	\$2,389,939	\$544,347	\$739,455	\$0	\$3,673,741
San Miguel High School	\$3,029,804	\$777,011	\$8,531,808	\$2,100	\$12,340,723
San Tan Christian Academy	\$49,958	\$0	\$9,400	\$0	\$59,358
San Xavier Mission School	\$3,701,132	\$439,077	\$1,246,918	\$14,319	\$5,401,446
Santa Cruz Catholic School	\$2,311,013	\$265,919	\$3,922,602	\$90,272	\$6,589,805
Satori	\$984,561	\$97,552	\$12,031	\$5	\$1,094,149
Scottsdale Christian Academy	\$15,441,416	\$2,618,752	\$3,684,134	\$17,244	\$21,761,546
Scottsdale Country Day School	\$44,572	\$2,115	\$9,600	\$0	\$56,287
Scottsdale United Methodist Co-Op	\$16,876	\$1,960	\$1,725	\$0	\$20,561

Table 13
Estimated Total Scholarships by Private School CY1998 - FY2017

Private School	Original Individual	Switcher Individual	Low-Income Corporate	Disabled/Displaced Corporate	Total Scholarships
Sedona Christian School	\$86,615	\$0	\$0	\$0	\$86,615
Sedona Montessori	\$4,378	\$0	\$0	\$0	\$4,378
Sedona Sky Academy	\$25,194	\$13,108	\$0	\$0	\$38,302
Seton Catholic High School	\$11,653,537	\$1,419,660	\$1,108,592	\$15,234	\$14,197,023
Shalom Montessori School	\$363,452	\$26,294	\$104,461	\$13,234	\$494,207
Shearim Torah High School	\$936,242	\$250,500	\$260,104	\$0	\$1,446,846
Sheila's Christian Academy "Minds in Motion"	\$77,503	\$22,934	\$0	\$0	\$100,438
Shepherd of the Desert Lutheran School	\$2,478,763	\$629,712	\$148,398	\$1,971	\$3,258,843
Shepherd's Christian Academy	\$6,388	\$0	\$0	\$0	\$6,388
Sherwood Village	\$25,802	\$0	\$0	\$0	\$25,802
Shiloh Christian School	\$359,760	\$0	\$2,821	\$0	\$362,581
Show Low Adventist Christian School	\$4,699	\$0	\$0	\$0	\$4,699
Sierra Academy of Scottsdale	\$58,163	\$12,428	\$0	\$5	\$70,596
Skyway Christian School	\$11,680	\$0	\$0	\$0	\$11,680
Son Life Christian School	\$2,205	\$0	\$0	\$0	\$2,205
Sonoran International School	\$11,781	\$0	\$0	\$0	\$11,781
SonRise Christian School	\$79,037	\$0	\$0	\$0	\$79,037
Sonshine Christian School	\$81,160	\$9,688	\$25,200	\$0	\$116,048
Sonshine Preschool	\$0	\$0	\$0	\$8,769	\$8,769
Southwest Christian School	\$307,989	\$0	\$54,899	\$0	\$362,888
Southwest Indian School	\$230	\$0	\$0	\$15,248	\$15,478
Southwestern Christian School	\$2,584,365	\$263,176	\$454,307	\$21,166	\$3,323,014
Spectrum Private School	\$11,768	\$0	\$0	\$0	\$11,768
Spirit of Hope Montessori	\$174,759	\$25,441	\$0	\$0	\$200,200
Spondeo Montessori	\$9,875	\$4,574	\$0	\$0	\$14,449
Ss. Peter and Paul Catholic School	\$3,727,785	\$499,161	\$1,306,524	\$19,557	\$5,553,027
Ss. Simon and Jude School	\$6,648,093	\$886,060	\$2,330,953	\$82,899	\$9,948,005
St. Agnes Catholic School	\$3,736,835	\$355,678	\$1,822,695	\$4,750	\$5,919,957
St. Alban's Pre-School & Kindergarten	\$32,968	\$0	\$3,550	\$0	\$36,518
St. Ambrose School	\$2,602,714	\$336,601	\$3,991,340	\$51,681	\$6,982,337
St. Andrew's Kindergarten	\$810,413	\$145,100	\$19,724	\$1,113	\$976,350
St. Anne's Little Flower Montessori	\$769,870	\$0	\$33,010	\$0	\$802,880
St. Anthony Catholic School	\$1,849,251	\$351,603	\$879,104	\$0	\$3,079,958
St. Anthony of Padua Catholic School	\$2,143,784	\$318,691	\$1,348,951	\$23,225	\$3,834,652

Table 13
Estimated Total Scholarships by Private School CY1998 - FY2017

			Low-Income	Disabled/Displaced	
Private School	Original Individual	Switcher Individual	Corporate	Corporate	Total Scholarships
St. Augustine Catholic High School	\$2,933,842	\$541,672	\$3,223,141	\$121,795	\$6,820,450
St. Catherine of Sienna Catholic School	\$3,706,299	\$329,844	\$1,707,084	\$13,078	\$5,756,304
St. Charles Apache School	\$3,539,418	\$507,026	\$430,893	\$0	\$4,477,337
St. Cyril Catholic School	\$4,068,259	\$662,213	\$1,142,821	\$26,045	\$5,899,338
St. Daniel the Prophet School	\$1,617,520	\$0	\$84,044	\$0	\$1,701,564
St. Dominic Savio Academy	\$192,072	\$16,183	\$0	\$120,232	\$328,487
St. Elizabeth Ann Seton Catholic School	\$3,964,844	\$546,943	\$1,240,759	\$18,388	\$5,770,933
St. Francis Kindergarten	\$2,740	\$0	\$0	\$0	\$2,740
St. Francis of Assisi School	\$1,723,639	\$321,321	\$1,553,102	\$14,876	\$3,612,938
St. Francis Xavier Elementary School	\$5,909,663	\$1,035,109	\$1,866,560	\$11,453	\$8,822,785
St. Gregory Catholic School	\$4,492,158	\$535,789	\$2,097,344	\$3,524	\$7,128,815
St. James Preschool & Kindergarten	\$52,997	\$0	\$0	\$0	\$52,997
St. Jerome K-8 School	\$2,851,907	\$408,236	\$1,512,712	\$3,049	\$4,775,904
St. Joan of Arc Kindergarten	\$168,407	\$0	\$0	\$0	\$168,407
St. John Bosco Catholic School	\$5,343,194	\$826,857	\$494,006	\$5,883	\$6,669,940
St. John the Evangelist School	\$3,026,700	\$295,876	\$6,275,339	\$36,577	\$9,634,492
St. John Vianney Catholic School	\$4,863,948	\$519,676	\$2,367,811	\$71,387	\$7,822,822
St. John XXIII Catholic School	\$4,663,307	\$732,098	\$294,282	\$1,240	\$5,690,927
St. Joseph Catholic School	\$2,355,170	\$408,946	\$1,685,577	\$45,078	\$4,494,771
St. Joseph's Catholic Montessori School	\$2,255,969	\$358,945	\$910,276	\$7,500	\$3,532,690
St. Louis the King Catholic School	\$3,707,897	\$340,110	\$3,041,377	\$28,595	\$7,117,979
St. Luke's Lutheran School	\$9,951	\$0	\$0	\$0	\$9,951
St. Luke's School	\$192,955	\$0	\$0	\$0	\$192,955
St. Maria Goretti School	\$933,217	\$137,661	\$35,731	\$5,500	\$1,112,109
St. Mark's Early Childhood Center	\$188,755	\$40,314	\$10,668	\$500	\$240,237
St. Mark's Preschool & Kindergarten	\$370,695	\$40,249	\$40,223	\$2,058	\$453,225
St. Mary Basha Catholic Elementary School	\$7,266,741	\$819,408	\$605,713	\$2,750	\$8,694,612
St. Mary's Catholic High School	\$1,208,808	\$0	\$2,008,963	\$0	\$3,217,771
St. Mary's High School	\$15,998,411	\$2,437,127	\$11,457,932	\$29,779	\$29,923,249
St. Matthew School	\$4,662,223	\$606,791	\$2,458,868	\$0	\$7,727,882
St. Maximilian Mary Kolbe School	\$587,634	\$10,206	\$44,688	\$0	\$642,528
St. Michael Indian School	\$3,086,875	\$416,761	\$616,472	\$1,500	\$4,121,608
St. Michael's Parish Day School	\$5,166,014	\$856,711	\$587,699	\$14,779	\$6,625,203
St. Odilia	\$187,405	\$0	\$0	\$0	\$187,405

Table 13
Estimated Total Scholarships by Private School CY1998 - FY2017

	·	-	Low-Income	Disabled/Displaced	
Private School	Original Individual	Switcher Individual	Corporate	Corporate	Total Scholarships
St. Paul Lutheran School	\$39,087	\$0	\$0	\$0	\$39,087
St. Paul's Preparatory Academy	\$1,197,014	\$0	\$0	\$0	\$1,197,014
St. Peter Mission School	\$3,103,480	\$430,106	\$996,661	\$0	\$4,530,247
St. Peter's Montessori	\$447,764	\$122,392	\$41,514	\$0	\$611,670
St. Theresa Elementary School	\$4,696,760	\$679,106	\$381,659	\$3,015	\$5,760,540
St. Thomas Aquinas School	\$4,662,371	\$734,374	\$373,007	\$0	\$5,769,752
St. Thomas Lutheran School	\$101,149	\$0	\$0	\$0	\$101,149
St. Thomas the Apostle Catholic Pre-School & Kindergarten	\$43,174	\$9,321	\$29,167	\$0	\$81,662
St. Thomas the Apostle Catholic School	\$5,277,790	\$731,079	\$514,116	\$7,485	\$6,530,470
St. Timothy Catholic Academy (Alma School)	\$2,885,701	\$102,868	\$236,739	\$0	\$3,225,308
St. Timothy Catholic School	\$794,226	\$433,679	\$231,457	\$4,539	\$1,463,901
St. Vincent de Paul School	\$4,643,812	\$437,954	\$1,688,870	\$15,251	\$6,785,887
Stone Creek Christian Kindergarten	\$1,598	\$0	\$0	\$0	\$1,598
Summit School of Ahwatukee	\$3,396,805	\$815,149	\$72,902	\$10,500	\$4,295,356
Sun and Shield Christian Academy	\$364,324	\$1,174	\$39,833	\$2,250	\$407,581
Sun Valley Indian School	\$166,536	\$25,275	\$95,260	\$0	\$287,071
Sun Valley Learning Center (was Bethany Learning Center)	\$596,505	\$22,154	\$59,477	\$0	\$678,136
Sunrise Montessori School	\$486,749	\$65,424	\$3,360	\$0	\$555,533
Suriya Montesori	\$563	\$0	\$0	\$0	\$563
Surrey Garden Christian School	\$3,718,332	\$0	\$60,985	\$0	\$3,779,317
Sylvan Learning Center	\$1,440	\$0	\$0	\$0	\$1,440
Tanque Verde Lutheran Preschool/Kindergarten	\$555,534	\$49,543	\$12,790	\$0	\$617,867
Tatum Ranchette Montessori	\$22,135	\$0	\$0	\$0	\$22,135
Tempe Adventist Christian School	\$154,464	\$0	\$0	\$0	\$154,464
Tempe Christian School	\$197,715	\$0	\$0	\$0	\$197,715
Tempe Montessori	\$649,934	\$73,648	\$114,375	\$800	\$838,757
Tesseract School	\$2,068,924	\$299,424	\$283,041	\$18,928	\$2,670,317
The Angel's Academy	\$4,357	\$0	\$76	\$0	\$4,433
The Beginning School	\$162,313	\$35,661	\$550	\$0	\$198,524
The Caepe School	\$195,541	\$36,485	\$152,125	\$3,821	\$387,972
The Family School	\$1,552,025	\$338,085	\$0	\$2,063	\$1,892,173
The French American School of Arizona	\$89,685	\$23,021	\$0	\$0	\$112,705
The Goddard School	\$514,196	\$18,976	\$0	\$0	\$533,171
The Gregory School/St. Gregory College Preparatory	\$5,899,103	\$1,174,377	\$2,485,579	\$24,378	\$9,583,436

Table 13
Estimated Total Scholarships by Private School CY1998 - FY2017

			Low-Income	Disabled/Displaced	
Private School	Original Individual	Switcher Individual	Corporate	Corporate	Total Scholarships
The IDEA School	\$59,211	\$38,984	\$99,482	\$16,840	\$214,517
The Jones-Gordon School	\$301,528	\$255,666	\$56,150	\$228,680	\$842,024
The Learning Lab	\$26,336	\$4,315	\$2,200	\$7,700	\$40,551
The Learning Pad	\$47,991	\$16,775	\$19,190	\$2,221	\$86,177
The Orme School	\$1,714,111	\$207,622	\$4,010	\$4,184	\$1,929,927
The Scottsdale School	\$0	\$950	\$0	\$0	\$950
The Vine Preparatory Academy	\$10,750	\$20,850	\$58,400	\$0	\$90,000
The Weekday School	\$11,318	\$0	\$0	\$0	\$11,318
The Wiser Choice	\$3,897	\$0	\$3,365	\$0	\$7,262
Thunderbird Adventist Academy	\$2,667,361	\$154,296	\$233,712	\$17,161	\$3,072,529
Thunderbird Christian Elementary School	\$855,022	\$79,298	\$93,199	\$6,950	\$1,034,469
Torah Day School of Phoenix	\$1,570,694	\$1,717,642	\$2,686,231	\$64,733	\$6,039,300
Tree of Life Christian School	\$33,423	\$0	\$0	\$0	\$33,423
Tri-City Christian Academy	\$4,597,448	\$575,410	\$912,719	\$22,767	\$6,108,344
Tri-City Jewish Community Center Day School	\$300,794	\$0	\$0	\$0	\$300,794
Trinity Christian School (CV)	\$1,172,924	\$0	\$174,854	\$0	\$1,347,778
Trinity Christian School (M)	\$254,540	\$45,470	\$87,072	\$0	\$387,082
Trinity Christian School (P)	\$2,467,989	\$713,168	\$777,387	\$13,915	\$3,972,459
Trinity Classical Academy	\$563	\$0	\$0	\$0	\$563
Trinity Classical and Christian Academy	\$151,899	\$0	\$0	\$0	\$151,899
Trinity Kindergarten	\$178,602	\$3,840	\$0	\$0	\$182,442
Trinity Lutheran School	\$3,612,200	\$426,656	\$163,789	\$3,628	\$4,206,272
Trinity United Methodist Kindergarten	\$237,354	\$22,681	\$82,828	\$4,329	\$347,193
Truly Free School	\$20,001	\$4,329	\$0	\$0	\$24,330
Truthful Beginnings	\$9,098	\$3,349	\$0	\$0	\$12,447
Tucson Baptist Academy	\$229,146	\$101,268	\$144,315	\$6,000	\$480,729
Tucson Community School	\$586,010	\$40,606	\$64,606	\$0	\$691,222
Tucson Hebrew Academy	\$7,109,281	\$1,356,997	\$1,529,839	\$500	\$9,996,618
Tucson Jewish Community Center	\$120,821	\$0	\$53,073	\$0	\$173,894
Tucson Waldorf School	\$1,515,142	\$433,203	\$1,154,644	\$40,061	\$3,143,051
Turning Point School	\$382,031	\$0	\$10,100	\$0	\$392,131
Tutor Time PreSchool & Kindergarten	\$3,500	\$0	\$3,500	\$0	\$7,000
United Christian School	\$132,798	\$62,047	\$15,591	\$0	\$210,436
Valley Baptist School	\$43,678	\$6,133	\$0	\$0	\$49,811

Table 13
Estimated Total Scholarships by Private School CY1998 - FY2017

			Low-Income	Disabled/Displaced	
Private School	Original Individual	Switcher Individual	Corporate	Corporate	Total Scholarships
Valley Cathedral Christian School	\$334,046	\$0	\$0	\$0	\$334,046
Valley Child Care & Learning Center	\$6,638	\$0	\$0	\$0	\$6,638
Valley Christian High School	\$14,734,096	\$1,789,538	\$3,028,183	\$75,278	\$19,627,094
Valley Classical Christian Academy	\$1,006,816	\$0	\$17,592	\$0	\$1,024,408
Valley Lutheran High School	\$4,205,841	\$581,680	\$326,776	\$7,165	\$5,121,462
Valley of the Sun Jewish Community Center School	\$106,600	\$0	\$0	\$0	\$106,600
Verde Christian Academy (was Verde Valley Christian School)	\$2,307,737	\$442,064	\$375,374	\$43,711	\$3,168,886
Verde Valley Adventist School	\$169,926	\$8,487	\$45,639	\$3,799	\$227,851
Verde Valley School	\$641,356	\$16,680	\$29,000	\$0	\$687,036
Veritas Academy of Tucson	\$628,632	\$251,107	\$339,161	\$2,250	\$1,221,149
Veritas Christian Community School	\$2,250,636	\$432,460	\$236,670	\$0	\$2,919,766
Victorious Preschool & Kindergarten	\$45,880	\$1,423	\$6,105	\$0	\$53,408
Village Christian School	\$19,911	\$4,089	\$0	\$0	\$24,000
Ville de Marie Academy	\$1,757,969	\$366,984	\$192,115	\$9,049	\$2,326,117
Vision Christian Academy	\$243,124	\$33,018	\$42,727	\$0	\$318,869
Wellspring Education Center	\$12,610	\$0	\$0	\$0	\$12,610
West Side Private School	\$16,101	\$0	\$0	\$0	\$16,101
West Valley Adventist School	\$35,403	\$0	\$0	\$0	\$35,403
West Valley Christian School	\$1,376,041	\$273,933	\$676,201	\$62,583	\$2,388,759
Western Hills Baptist School	\$10,045	\$0	\$0	\$0	\$10,045
Westminster Academy	\$4,984	\$0	\$0	\$0	\$4,984
White Mountain Christian School	\$3,426	\$0	\$0	\$0	\$3,426
White Mountain Montessori School	\$151,042	\$18,794	\$12,600	\$0	\$182,436
Wickenburg Christian Academy (Legacy High)	\$1,202,997	\$344,695	\$550,040	\$7,256	\$2,104,988
Wings on Words	\$87,624	\$18,888	\$13,435	\$27,989	\$147,936
Woodbridge Private School	\$29,553	\$12,585	\$0	\$500	\$42,638
Word International Christian School	\$15,824	\$2,090	\$6,829	\$0	\$24,743
Word of Grace School for Young Children	\$18,503	\$0	\$0	\$0	\$18,503
Word of Life Christian School	\$40,829	\$3,165	\$0	\$0	\$43,994
Xavier College Preparatory	\$15,818,648	\$2,966,172	\$4,355,299	\$38,764	\$23,178,882
Yeshiva High School	\$355,834	\$1,025	\$50,160	\$0	\$407,019
Yeshiva High School of Arizona	\$345,068	\$183,641	\$107,882	\$0	\$636,591
Young Disciples Christian Academy	\$18,590	\$8,080	\$53,445	\$0	\$80,115
Yuma Adventist School	\$227,910	\$24,484	\$72,126	\$3,350	\$327,870

Table 13
Estimated Total Scholarships by Private School CY1998 - FY2017

			Low-Income	Disabled/Displaced	
Private School	Original Individual	Switcher Individual	Corporate	Corporate	Total Scholarships
Yuma Catholic High School	\$5,075,504	\$664,479	\$6,475,410	\$22,686	\$12,238,079
Yuma Lutheran School	\$3,729,261	\$701,794	\$1,090,254	\$94,853	\$5,616,163
TOTALS	\$714,897,729	\$107,705,618	\$211,245,407	\$18,037,310	\$1,051,886,063

Totals will not match data in other tables due to missing school information.