

PUBLIC SCHOOL REPORT

2018

ARIZONA DEPARTMENT OF REVENUE

 $\label{eq:prepared} \begin{array}{c} \mathsf{PREPARED} & \mathsf{BY} \end{array}$ The office of economic research and analysis

CONTENTS

PUBLIC SCHOOL REPORT YEAR 2018

Fast Facts	03
Historical Contributions	04
Year Over Year Comparison	05
Totals for District and Charter Holders	06
District and Charter Holders: Data Ranges, Top 15	07
Top Five Counties	08
Expenditures by Category	09
Top 20 Schools within a District	10
Top 20 Schools within a Charter Holder	11
Schools with no Reports	12
Report Information	13
Policy	14
Tables	15
Data Totals by District and Charter Holders	19

2018 FAST FACTS

1.6 %

Decrease in overall contributions. \$56.0 million in school contributions were received in 2018 and \$57.0 million were received in 2017.

10.9 %

Increase in the amount spent over last year. \$65.1 million was spent in 2018 and \$58.7 million was spent in 2017. Charter holder schools spent more than received but district schools spent less than received.

\$192

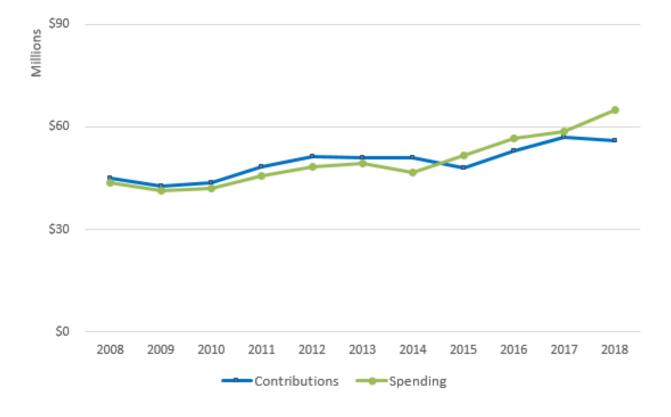
Average contributions per donor. Average donors contributions were \$179 for district schools and \$286 for charter schools.

292,429

Total donors contributed in 2018. 257,737 donors at district schools and 34,692 at charter schools.



Historical Contributions: Charter and District Totals Historical contributions have increased at a rate of 2.3% over 10 years. With spending on programs increasing over contributions received since 2015 56.0 MIn Contributions 565.1 MIn Spending

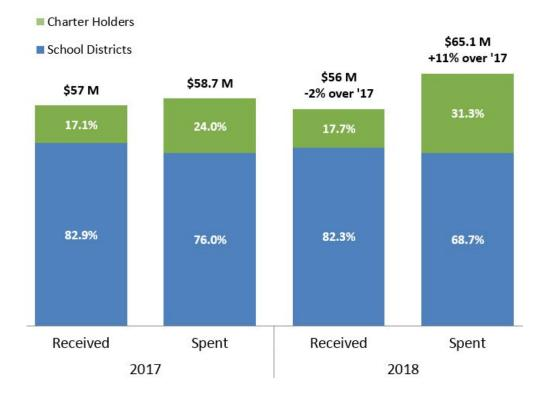


Over the last 10 years there has been an average growth rate of 2.3 %. In 2015 contributions fell for the first time after remaining flat in the three years prior. Contributions dropped slightly in 2018 down by 1.6% but remain higher than the average of \$50.2 million over the last 10 years. In calendar years 2015 to 2018 spending has been higher than the amount of contributions received, through the use of unspent monies from prior years. Both charter schools and district schools from 2015 to 2016 spent more than received. In years 2017 and 2018 only charter schools have spent more than received.

Reference: Table 1 "Historical Contributions"

TOTALS YEAR OVER YEAR

11% HIGHER SPENDING IN 2018, CHARTER SCHOOLS SPENT MORE THAN THEY RECEIVED



In the last five years spending has been higher than the amount received reaching a new high in 2018 as charter holders out spent the amounts of contribution they received by 2:1, by using unspent monies from prior years.

- \$56,048,449 was reported received in fees or contributions from districts and charter schools ; this is 1.6% less than in 2017 or \$920,499 less than in 2017
- \$65,127,953 was reported as spent.; this is 11% higher or \$6,397,413 more than in 2017
- Schools within districts received 82.9% of the total contribution reported in 2017 and 82.3% of all contributions in 2018.
- Schools within a district spent 76.0% of total spending in 2017 and 68.7% of all spending in 2018
- Schools within charter holders received 17.1% of all contributions in 2017 and 17.7% of all contributions in 2018
- Schools within a charter holder spent 24.0% of total spending in 2017 and 31.3% of all spending in 2018

TOTALS BY CHARTER HOLDER AND BY DISTRICT

RECEIVED CONTRIBUTIONS

Charter schools	\$ 9,928,869
District Schools	\$46,119,581
Total	\$ 56,048,449

SPENT CONTRIBUTIONS

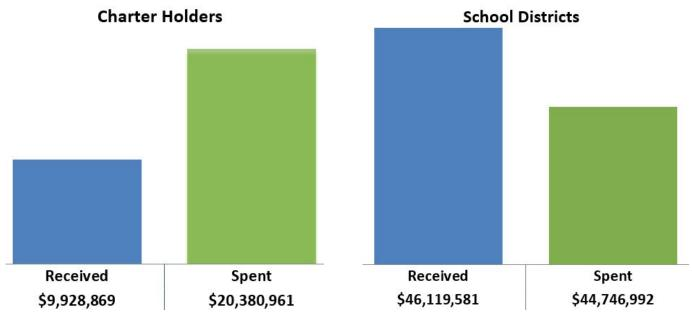
Charter schools	\$ 20,380,961
District Schools	\$44,746,992
Totals	\$ 65,127,953

CHARTER

Charter schools reported receiving \$9,928,869 from 34,692 donors and spending \$20,380,961 in 2018. This is an increase of \$162,479 (or 1.7%) over the \$9,766,389 in fees or cash contributions received in 2017. Spending increased by \$6,257,278 (or 44.3%) over 2017. The amount spent to dollars received was 205.3%. Through the use of unspent monies from prior years.

DISTRICT

District schools reported receiving \$46,119,581 from 257,737 donors and spending \$44,746,992 in 2018. This is a decrease of \$1,082,978 (or 2.3%) over the \$47,202,559 in fees or cash contributions received in 2017. Spending increased slightly by \$140,135 (or 0.3%) over 2017. The amount spent to dollars received was 97.0%.

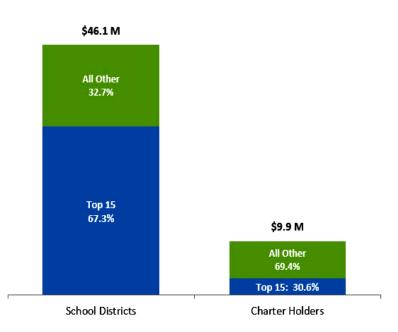


DATA BY DISTRICT AND CHARTER HOLDERS



NUMBER OF DISTRICTS OR HOLDERS WITHIN A RANGE

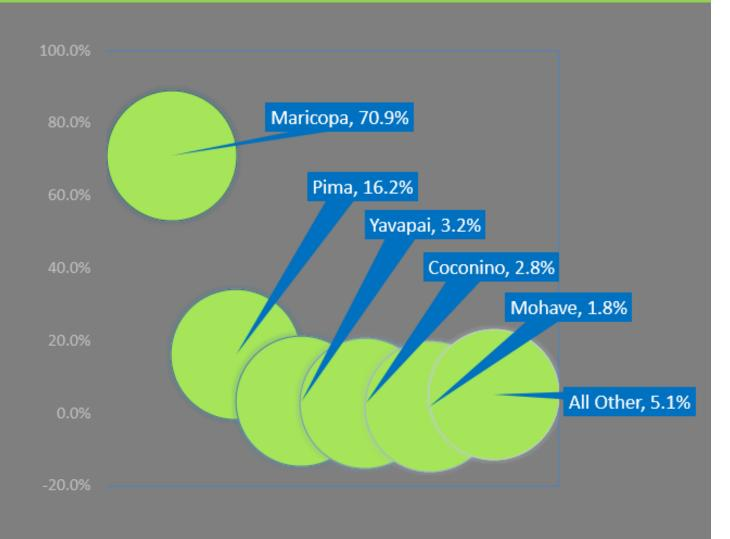
The chart above shows school districts or charter holders that are grouped within a particular dollar range. Twelve districts reported receiving over \$1 million for a total of \$28,372,546 or 50.6% of all contributions. Likewise, 409 of the 650 districts or charter holders (or 57%) that received at least some contributions in 2018 reported receiving \$50,000 or less. 105 districts or charter holders reported receiving zero dollars. *Reference: Table 2"Range of Dollars Received"*



THE TOP 15

The top 15 districts out of 225 reported districts accounted for 67.3% of all district contributions received. The top 15 charter holders out of 425 reported charter holders received 30.4% of all charter contributions. Chandler USD (a district) received the highest amount of contributions in 2018 reporting \$5,278,159 in 2018 (or 11.4%). Paragon Management (a charter holder) received the highest amount of contributions \$614,941 (or 6.2%) *Reference: Tables 3 and 4 "Top 15 District or Charter Holder"*

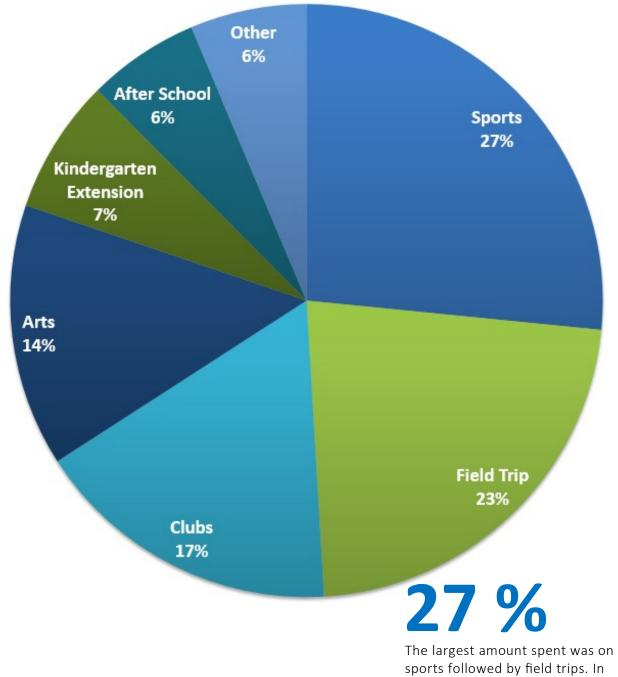
TOP FIVE COUNTIES



Maricopa County received \$39,750,265 (or 71%) from 212,999 donors in 2018; this is a 0.1% increase over 2017 contributions received. Maricopa County received an average of \$187 per donor. Pima County was the second highest receiving \$9,057,169 from 47,040 donors; this is a decrease of 5.8% over 2017. Pima received an average of \$193 per donor. All other counties not listed received a combined total of 5% of all contributions received.

Reference: Table 5 "County Data"

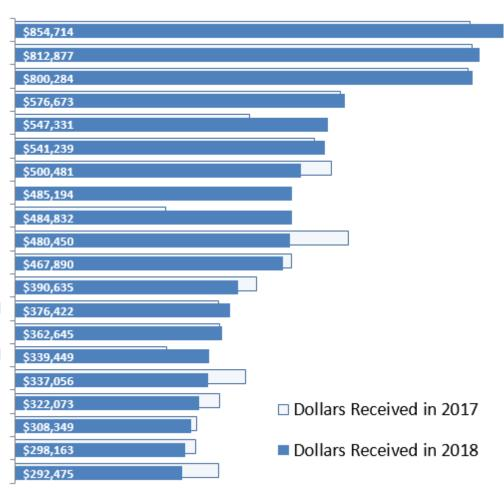
2018 EXPENDITURES BY CATEGORY



sports followed by field trips. In 2018, the spending on categories was virtually unchanged from 2017. (A public school is required to report how tax credit money was spent by specific categories each year.) *Reference: Table 6 Spending by Categories*

TOP 20 SCHOOLS WITHIN A DISTRICT

Catalina Foothills High School Hamilton High School Perry High School Mountain View High School Desert Mountain High School Chandler High School Red Mountain High School University High School Dr. Camile Casteel High School Basha High School Lake Havasu High School Horizon High School Flagstaff High School Highland High School Tucson Magnet High School Chaparral High School Cienega High School Cactus Shadows High School Corona Del Sol High School Desert Vista High School



The top 20 schools within a district received 20.8% of the total contributions received by district schools. The school with the highest contributions received was Catalina Foothills High School in the Catalina Foothills District located in Tucson receiving \$854,714 in contributions. Hamilton High School located in Chandler, was the second highest receiving \$812,877 in contributions.

Reference: Table 7 "Top 20 District Schools"

20.8 %

TOP 20 SCHOOLS WITHIN A CHARTER HOLDER

	7
Paradise Honors Elementary School	\$460,007
Heritage Academy	\$255,234
Keystone Montessori Charter School	\$254,463
Horizon Community Learning Center Secondary	\$241,218
Great Heart Academies - Scottsdale Preparatory Academy	\$182,284
Hermosa Montessori Charter School	\$174,457
Great Hearts Academies - Archway Scottsdale	\$169,128
Great Hearts Academies - Chandler Preparatory	\$167,282
Paradise Honors High School	\$154,934
Horizon Community Learning Center Elementary	\$139,258
Villa Montessori - Phoenix Campus	\$134,038
Heritage Academy Queen Creek	\$133,932
Great Hearts Academy - Veritas Preparatory Academy	\$128,872
Tempe Preparatory Academy	\$125,620
San Tan Learning Center	\$115,135
Great Hearts Academies - Anthem Preparatory Academy	\$114,892
Great Hearts Academies - Glendale Preparatory Academy	\$113,131
Arizona School For The Arts	\$112,064 Dollars Received in 2017
Basis School - Tucson Primary	\$110,054 Dollars Received in 2018
Great Heart Academies - Trivium Preparatory Academy	\$108,429

34.2 %

The top 20 schools within a charter holder received 34.2% of the total contributions received by charter holders. The school with the highest contributions was Paradise Honors Elementary School, a Paragon Management charter holder located in Surprise receiving \$460,007. The second highest was Heritage Academy located in Mesa receiving \$255,234.

Reference: Table 8. "Top 20 Charter Schools"

SCHOOLS WITH NO REPORT SUBMITTED

A report is required by A.R.S 43-1089.01(F) to be submitted once per year to the Department of Revenue

71 schools failed to submit a report (35 charter schools and 36 district schools)

Charter Schools

Academy Adventures Primary School Adventure School Arizona Collegiate High School Bella Vista Academy Carden of Tucson **Copper Point High School Desert Pointe Academy Desert Star Community School EAGLE College Prep** Genesis Academy Holsteiner Agricultural School La Tierra Community School Leading Edge Academy San Tan Montessori Academy Painted Desert Montessori, LLC Park View Middle School Phoenix Collegiate Academy Charter School Phoenix Collegiate Academy High school Phoenix Collegiate Academy School Elementary Pima Partnership Academy Pima Partnership High School Pima Performing Arts High School PLC Arts Academy at Scottsdale **RCB Medical Arts Academy** Self Development Charter School- Mesa Self Development Charter School - Phoenix Shonto Preparatory Technology High School Sonoran Desert School **STAR Charter School** StarShine Academy Student Choice High School - Peoria Student Choice High School - Tatum Campus Synergy Public School **Tucson Preparatory School** Vision Charter School

District Schools

Alchesay High School Arizona City Elementary **Biyaagozhoo Center** Canyon Day Junior High School **CAPE School - Detention CAPE School - Jail** Coolidge Unified School District Cradleboard Elementary School **Dzil Libei Elementary School** Elfrida Elementary School Fort Thomas Elementary School Fort Thomas High School Gila Bend Elementary School **Gila Bend High School** Joseph City Elementary School Joseph City High School Joseph City Junior High School Morristown Elementary School Mount Turnbull Academy Nizhoni Accelerated Academy **Pinon Elementary School Pinon High School** Pinon Middle School Seven Mile School **Toltec Elementary School** Tsehootsooi Intermediate Learning Center Tsehootsooi Primary Learning Center **Tsinaabaas Habitiin Elementary Tuba City High School Tuba City Junior High School Tuba City Primary** Valentine Elementary School Wenden Elementary School Westar Elementary School Whiteriver Elementary Window Rock High School

REPORT INFORMATION

POLICY BACKGROUND

Information on Arizona Revised Statute § 43-1089.01.

TABLES:

Reports reference tables 1 to 8

APPENDIX I

The first appendix lists by school district the total number of donors, the average fee or cash contribution per donor, the total amount of fees or cash contributions received in 2018 and in 2017. The percentage change from the amount received last year, the ranking of the total amount received for 2018 and for 2017, the total amount spent in 2017 and for 2018, and the percentage of dollars spent to the total amount received for 2018.

APPENDIX II

The second appendix lists the same information as noted above for charter school holders.

DATA

The data source is from the Public School Report(s) filed by the school(s) or school district or charter holder. Seventy-one schools in districts or charter holders failed to submit a report for 2018 (reference Page 12 for a list of these schools).

For additional information or questions

Contact Elizabeth St. Clair at the Arizona Department of Revenue est.clair@azdor.gov

POLICY BACKGROUND

STATUTE

Arizona Revised Statute § 43-1089.01 provides a nonrefundable individual income tax credit for fees and cash contributions paid to public schools in Arizona for the support of extracurricular activities, character education programs. The addition of standardized testing fees for college credit or readiness, preparation courses and material for standardized testing or career and technical education industry certification assessment was added in 2015. The addition of cardiopulmonary resuscitations (CPR) training was added in 2016. This credit is only available to individuals.¹ Beginning in 2016, the taxpayer has the option to claim contributions made after December 31 but on or before April 15 on their 2017 return or 2018 return.

CONTRIBUTION LIMITS

The credit is equal to the amount of fees paid, or the amount contributed up to \$200 for single or heads of household taxpayers and up to \$400 for married taxpayers that file a joint return.² The maximum allowable credit of \$200 was increased to \$250 for married taxpayers filing a joint return for taxable year 2001; to \$300 for tax year 2005; and to \$400 for taxable year 2006 and thereafter.

QUALIFYING EXPENDITURES

The school must provide instruction in grades kindergarten through 12. Contributions made or fees paid to a nongovernmental school, a pre-school, a community college, a university, or a public school located outside of Arizona does not qualify for this credit. Types of expenditures:

Extracurricular activities

School-sponsored activities that require enrolled students to pay a fee to participate. The activities must supplement the school's education program. Extracurricular activities may include the use of band uniforms, use of equipment or uniforms for varsity athletics, use of scientific laboratory equipment or materials, or in-state or out-of-state trips that are solely for competitive events. Extracurricular activities do not include any senior trips or events that are recreational, amusement or tourist activities.

Character education programs

A program defined in Arizona Revised Statute § 15-719. At a minimum, the character education program must include 1) instruction in the definition and application of at least six of the character traits (truthfulness, responsibility, compassion, diligence, sincerity, trustworthiness, respect, attentiveness, obedience, orderliness, forgiveness, virtue, fairness, caring, citizenship and integrity), 2) use activities, discussions and presentations to illustrate and reinforce the application of the character traits and 3) presentations by teachers or mentors who demonstrate the character traits.

Standardized testing fees

Testing for college credit or readiness are fees paid to a school for the use of a widely recognized and accepted educational organization such as SAT, PSAT, ACT, advanced placement, international baccalaureate diploma test and other similar tests that are recognized and accepted by colleges and universities in the United States. The fees include preparation courses and materials used for standardized testing.

Career and technical education (CTE) industry certification

CTE assessment are fees paid to a school for career and technical education industry certification assessment. This is an assessment for preparation programs (CTE) that provide students with a pathway to postsecondary education and careers.

Cardiopulmonary resuscitation (CPR) training

The program must be based on the current national emergency CPR guidelines. If this instruction results in a CPR certification, it must be provided by an authorized CPR trainer.

REPORTING REQUIREMENTS

Public Schools must report on a calendar year basis to the Arizona Department of Revenue by February 28 of each year, indicating the total number of donors, the total dollar amount of fees and contributions received and the amount spent by the school. Beginning in 2016, the taxpayer has the option to claim contributions made after December 31 but on or before April 15 in either the previous tax year or in the year the contribution was made. For example, a taxpayer may claim a credit made between January 1 to April 15, 2018, on their 2017 return or 2018 return. However, the public school continues to report contributions on a calendar year basis. The school must also report the amount spent categorized by specific activity or program.

¹ Corporations may not claim this credit. A partnership may not pass the credit through to its partners. An S corporation may not pass the credit through to its shareholders.

² If married taxpayers file separate returns, each spouse may claim only half of the credit that would have been allowed on a joint return.

TABLES

Table 1: Historical Data

Year	Number of Donors	Contributions Received	% Change	Average per Donor	Contributions Spent	% Change in Spent	% Spent to Dollars Received
1998	74,242	\$8,990,042		\$121			
1999	109,748	\$14,775,353	64.4%	\$135			
2000	130,730	\$17,544,784	18.7%	\$134			
2001	135,656	\$20,004,715	14.0%	\$147			
2002	143,697	\$22,455,129	12.2%	\$156			
2003	201,407	\$27,753,764	23.6%	\$138	\$23,411,749		84.4%
2004	213,987	\$30,958,872	11.5%	\$145	\$25,839,148	10.4%	83.5%
2005	215,369	\$35,416,279	14.4%	\$164	\$28,609,146	10.7%	80.8%
2006	218,664	\$43,230,433	22.1%	\$198	\$35,077,283	22.6%	81.19
2007	214,356	\$44,069,896	1.9%	\$206	\$40,423,706	15.2%	91.7%
2008	233,450	\$45,164,366	2.5%	\$193	\$43,725,052	8.2%	96.8%
2009	239,031	\$42,657,087	-5.6%	\$178	\$41,472,666	-5.2%	97.2%
2010	250,004	\$43,718,717	2.5%	\$175	\$41,875,730	1.0%	95.8%
2011	250,216	\$48,442,987	10.8%	\$194	\$45,636,837	9.0%	94.2%
2012	253,134	\$51,287,359	5.9%	\$203	\$48,455,762	6.2%	94.5%
2013	253,842	\$50,972,856	-0.6%	\$201	\$49,479,227	2.1%	97.1%
2014	266,087	\$50,991,999	0.0%	\$192	\$46,801,468	-5.4%	91.8%
2015	262,879	\$48,062,286	-5.7%	\$183	\$51,512,419	10.1%	107.29
2016	314,683	\$53,051,329	10.4%	\$169	\$56,658,066	10.0%	106.8%
2017	336,676	\$56,969,478	7.4%	\$169	\$58,743,513	3.7%	103.1%
2018	292,429	\$56,048,449	-1.6%	\$192	\$65,127,953	10.9%	116.2%

Table 2: Range of Dollars Received

	District/	# .{ D	Total Dollars	% of	Average per
Range of Dollars Received	Charter	# of Donors	Received	Total	Donor
Over \$1,000,000	12	163,485	\$28,372,546	50.6%	\$174
\$500,001 up to \$1,000,000	12	41,599	\$8,573,156	15.3%	\$206
\$200,001 up to \$500,000	18	23,746	\$5,088,753	9.1%	\$214
\$100,001 up to \$200,000	38	20,704	\$5,241,706	9.4%	\$253
\$50,001 up to \$100,000	56	21,142	\$4,026,939	7.2%	\$190
\$10,001 up to \$50,000	145	18,014	\$3,865,807	6.9%	\$215
\$5,001 up to \$10,000	64	2,194	\$484,226	0.9%	\$221
\$1,001 up to \$5,000	142	1,421	\$364,929	0.7%	\$257
\$1 up to \$1,000	58	124	\$30,388	0.1%	\$245
\$0	105	0	\$0	0.0%	0
No Report	71	0	0	0.0%	0
Total	650	292,429	56,048,449	100.0%	\$192

Table 3: Top 15 Districts

School District	County	Number of Donors	Dollars Received in 2018	% of 2018 Total	Dollars Received in 2017	% of 2017 Total
Chandler USD	Maricopa	39,242	\$5,278,159	11.4%	\$5,116,632	10.8%
Mesa USD	Maricopa	21,024	\$4,085,158	8.9%	\$4,014,611	8.5%
Scottsdale USD	Maricopa	18,992	\$2,810,020	6.1%	\$2,672,609	5.7%
Gilbert USD	Maricopa	11,496	\$2,764,785	6.0%	\$2,669,166	5.7%
Tucson USD	Pima	19,391	\$2,523,074	5.5%	\$2,886,287	6.1%
Paradise Valley USD	Maricopa	11,642	\$2,374,823	5.1%	\$2,742,062	5.8%
Kyrene ESD	Maricopa	14,397	\$2,115,011	4.6%	\$2,142,195	4.5%
Deer Valley USD	Maricopa	6,413	\$1,749,389	3.8%	\$1,879,558	4.0%
Peoria USD	Maricopa	8,691	\$1,431,976	3.1%	\$1,533,683	3.2%
Flagstaff USD	Coconino	5,726	\$1,101,908	2.4%	\$1,208,278	2.6%
Catalina Foothills USD	Pima	3,049	\$1,070,135	2.3%	\$932,167	2.0%
Amphitheater USD	Pima	3,422	\$1,068,108	2.3%	\$1,207,508	2.6%
Vail USD	Pima	5,016	\$948,687	2.1%	\$894,419	1.9%
Tempe UHSD	Maricopa	2,498	\$919,227	2.0%	\$1,053,125	2.2%
Madison ESD	Maricopa	5,448	\$816,086	1.8%	\$683,121	1.4%
Total of top 15		176,447	\$31,056,546	67.3%	\$31,635,420	67.0%

Table 4: Top 15 Charters Holders

		Number of	Dollars Received	% of 2018	Dollars Received	% of 2017
Charter Holder	County	Donors	in 2018	Total	in 2017	Total
Paragon Management	Maricopa	1,299	\$614,941	6.2%	\$484,033	5.0%
Heritage Academy	Maricopa	650	\$255,234	2.6%	\$218,061	2.2%
Keystone Montessori Charter School	Maricopa	186	\$254,463	2.6%	\$273,811	2.8%
Horizon Community Learning Center						
Secondary	Maricopa	1,767	\$241,218	2.4%	\$190,159	1.9%
Scottsdale Preparatory Academy	Maricopa	445	\$182,284	1.8%	\$210,193	2.2%
Hermosa Montessori Charter School	Pima	241	\$174,457	1.8%	\$166,089	1.7%
Archway Classical Academy Scottsdale	Maricopa	432	\$169,128	1.7%	\$99,272	1.0%
Chandler Preparatory Academy	Maricopa	377	\$167,282	1.7%	\$170,068	1.7%
American Leadership Academy	Maricopa	564	\$167,076	1.7%	\$76,191	0.8%
Horizon Community Learning Center						
Elementary	Maricopa	1,750	\$139,258	1.4%	\$83,078	0.9%
Villa Montessori Charter School	Maricopa	422	\$134,038	1.4%	\$104,481	1.1%
Heritage Academy Queen Creek	Maricopa	405	\$133,932	1.3%	\$97,842	1.0%
Leman Academy of Excellence Inc	Multiple	422	\$131,974	1.3%	\$87,256	0.9%
Veritas Preparatory Academy	Maricopa	338	\$128,872	1.3%	\$136,219	1.4%
Tempe Preparatory Academy	Maricopa	382	\$125,620	1.3%	\$125,154	1.3%
Total of top 15		9,680	\$3,019,777	30.4%	\$2,521,907	25.8%

Table 5: County Data

County	# of Donors	Dollars Received in 2018	Percent of Total Received	Percent change	Average per Donor	Dollars Spent	Percent Spent to Received
Maricopa	212,999	\$39,750,265	71%	0.1%	\$187	\$47,128,734	118.6%
Pima	47,040	\$9,057,169	16.2%	-5.8%	\$193	\$10,382,413	114.6%
Yavapai	7,483	\$1,808,203	3.2%	-11.4%	\$242	\$2,015,073	111.4%
Coconino	7,409	\$1,586,477	2.8%	-5.5%	\$214	\$1,749,593	110.3%
Mohave	3,609	\$989,692	1.8%	-2.6%	\$274	\$878,599	88.8%
Pinal	3,892	\$974,839	1.7%	10.2%	\$250	\$1,147,730	117.7%
Cochise	1,673	\$460,581	0.8%	-6.6%	\$275	\$480,337	104.3%
Yuma	1,300	\$329,903	0.6%	-2.8%	\$254	\$275,154	83.4%
Navajo	3,601	\$367,501	0.7%	1.5%	\$102	\$324,508	88.3%
Gila	1,245	\$280,196	0.5%	-21.5%	\$225	\$356,171	127.1%
Santa Cruz	855	\$139,867	0.2%	-7.5%	\$164	\$150,218	107.4%
Apache	556	\$128,777	0.2%	12.6%	\$232	\$83,141	64.6%
Graham	608	\$127,121	0.2%	-0.2%	\$209	\$111,495	87.7%
La Paz	71	\$21,125	0.0%	-15.2%	\$298	\$10,876	51.5%
Greenlee	88	\$26,732	0.0%	-30.1%	\$304	\$33,908	126.8%
Total	292,429	\$56,048,449	100.0%	1.6%	\$192	\$65,127,953	116.2%

Table 6: Spent dollars by programs or activity

Program	Amount Spent	% of Total
Athletics or Sports	\$17,309,840	26.6%
Field Trip	\$14,637,605	22.5%
Clubs, Academic Competitions or Other Comparable ECA	\$10,963,528	16.8%
Music, Band, Choir Orchestra, Fine Arts or Performing Arts	\$9,327,554	14.3%
Extended Kindergarten Programs	\$4,778,975	7.3%
After School Enrichment or Tutoring	\$3,974,748	6.1%
Standardized Testing for College Credit or Readiness	\$1,820,668	2.8%
Character Education Programs	\$1,280,913	2.0%
Non-Credit Summer Programs	\$487,303	0.7%
Other	\$346,031	0.5%
Career and Technical Preparation	\$100,669	0.2%
Drivers Education Programs	\$97,985	0.2%
CPR Training	\$2,135	0.0%
Total	\$65,127,953	100.0%

Table 7: Top 20 District Schools (within a district)

		Number	Dollars Received in	Average	% of 2018	Dollars	Dollars Received in
District Schools	District Name	of Donors	2018	per Donor	total	Spent	2017
Catalina Foothills High School	Catalina Foothills USD	2,326	\$854,714	\$367	1.9%	\$918 <i>,</i> 547	\$796 <i>,</i> 698
Hamilton High School	Chandler USD	3,333	\$812,877	\$244	1.8%	\$859 <i>,</i> 360	\$798,982
Perry High School	Chandler USD	2,964	\$800,284	\$270	1.8%	\$767,952	\$792,087
Mountain View High School	Mesa USD	2,856	\$576,673	\$202	1.3%	\$449,389	\$568 <i>,</i> 434
Desert Mountain High School	Scottsdale USD	1,949	\$547,331	\$281	1.2%	\$543,676	\$410,705
Chandler High School	Chandler USD	2,431	\$541,239	\$223	1.2%	\$557 <i>,</i> 886	\$524,107
Red Mountain High School	Mesa USD	2,318	\$500,481	\$216	1.1%	\$455,134	\$552 <i>,</i> 680
University High School	Tolleson UHSD	1,501	\$485,194	\$323	1.1%	\$423,679	\$0
Dr. Camile Casteel High School	Chandler USD	2,548	\$484,832	\$190	1.1%	\$396 <i>,</i> 385	\$263 <i>,</i> 636
Basha High School	Chandler USD	2,600	\$480,450	\$185	1.1%	\$437,894	\$582 <i>,</i> 990
Lake Havasu High School	Lake Havasu USD	1,592	\$467,890	\$294	1.1%	\$312,774	\$482,831
Horizon High School	Paradise Valley USD	1,953	\$390,635	\$200	0.9%	\$291,391	\$421,493
Flagstaff High School	Flagstaff USD	2,508	\$376,422	\$150	0.9%	\$396,724	\$355 <i>,</i> 620
Highland High School	Gilbert USD	1,152	\$362,645	\$315	0.8%	\$351,302	\$357 <i>,</i> 693
Tucson Magnet High School	Tucson USD	2,255	\$339,449	\$151	0.8%	\$267,298	\$265,487
Chaparral High School	Scottsdale USD	1,928	\$337,056	\$175	0.8%	\$388,458	\$403 <i>,</i> 896
Cienega High School	Vail USD	1,828	\$322,073	\$176	0.7%	\$364,573	\$358,300
Cactus Shadows High School	Cave Creek USD	863	\$308,349	\$357	0.7%	\$262,679	\$317 <i>,</i> 866
Corona Del Sol High School	Tempe UHSD	781	\$298,163	\$382	0.7%	\$282 <i>,</i> 653	\$315,348
Desert Vista High School	Tempe UHSD	819	\$292,475	\$357	0.7%	\$256,953	\$355,863
Total of top 20		40,505	\$9,579,230	\$236	21.8%	\$8,984,706	\$8,924,716

Table 8: Top 20 Charter Schools (within a holder)

				Dollars			Dollars
			Number	Received in	Average	Dollars Spent	Received in
Charter School	Charter Holder	City/Town	of Donors	2018	per Donor	in 2018	2017
Paradise Honors Elementary School	Paragon Management	Surprise	927	\$460,007	\$496	\$584,535	\$343,221
Heritage Academy	Heritage Academy	Mesa	650	\$255,234	\$393	\$255,234	\$218,061
Keystone Montessori Charter School	Keystone Montessori Charter School	Phoenix	186	\$254,463	\$1,368	\$254,463	\$273,811
Horizon Community Learning Center Secondary	Horizon Community Learning Center Secondary	Phoenix	1,767	\$241,218	\$137	\$338,664	\$190,159
Great Heart Academies - Scottsdale Preparatory Academy	Scottsdale Preparatory Academy	Scottsdale	445	\$182,284	\$410	\$495,397	\$210,193
Hermosa Montessori Charter School	Hermosa Montessori Charter School	Tucson	241	\$174,457	\$724	\$174,457	\$166,089
Great Hearts Academies - Archway	Archway Classical Academy						
Scottsdale	Scottsdale	Scottsdale	432	\$169,128	\$392	\$180,298	\$99,272
Great Hearts Academies - Chandler Preparatory	Chandler Preparatory Academy	Chandler	377	\$167,282	\$444	\$476,242	\$170,068
Paradise Honors High School	Paragon Management	Surprise	372	\$154,934	\$416	\$224,307	\$140,812
Horizon Community Learning Center Elementary	Horizon Community Learning Center Elementary	Phoenix	1,750	\$139,258	\$80	\$132,436	\$83,078
Villa Montessori - Phoenix Campus	Villa Montessori Charter School	Phoenix	422	\$134,038	\$318	\$134,038	\$104,481
Heritage Academy Queen Creek	Heritage Academy Queen Creek	Queen Creek	405	\$133,932	\$331	\$133,932	\$97,842
Great Hearts Academy - Veritas Preparatory Academy	Veritas Preparatory Academy	Phoenix	338	\$128,872	\$381	\$353,868	\$136,219
Tempe Preparatory Academy	Tempe Preparatory Academy	Tempe	382	\$125,620	\$329	\$125,620	\$125,154
San Tan Learning Center	San Tan Montessori School	Gilbert	288	\$115,135	\$400	\$115,135	\$99,098
Great Hearts Academies - Anthem Preparatory Academy	Anthem Preparatory Academy	Phoenix	237	\$114,892	\$485	\$280,754	\$128,607
Great Hearts Academies - Glendale Preparatory Academy	Glendale Preparatory Academy	Peoria	265	\$113,131	\$427	\$315,670	\$121,271
Arizona School For The Arts	Arizona School For The Arts	Phoenix	440	\$112,064	\$255	\$112,068	\$154,413
Basis School - Tucson Primary	Basis School - Tucson Primary	Tucson	428	\$110,054	\$257	\$715,486	\$103,665
Great Heart Academies - Trivium Preparatory Academy	Trivium Preparatory Academy	Goodyear	253	\$108,429	\$429	\$403,267	\$108,220
Total of top 20			10,605	\$3,394,432	\$320	\$5,805,871	\$3,073,734

BY SCHOOL DISTRICT

		Number		2018	2017		2018	2017			
		of	Average per	Dollars	Dollars		Dollars	Dollars	% of \$	2018	2017
District Name	County	Donors	Donors	Recieved	Recieved	% Change	Spent	Spent	Spent	Rank	Rank
Chandler USD	Maricopa	39,242	\$135	\$5,278,159	\$5,116,632	3.2%	\$5,311,399	\$4,795,253	100.6%	1	1
Mesa USD	Maricopa	21,024	\$194	\$4,085,158	\$4,014,611	1.8%	\$4,182,138	\$4,125,693	102.4%	2	2
Scottsdale USD	Maricopa	18,992	\$148	\$2,810,020	\$2,672,609	5.1%	\$2,801,741	\$2,719,708	99.7%	3	5
Gilbert USD	Maricopa	11,496	\$240	\$2,764,785	\$2,668,636	3.6%	\$2,201,073	\$2,371,923	79.6%	4	6
Tucson USD	Pima	19,391	\$130	\$2,523,074	\$2,886,287	-12.6%	\$2,448,197	\$2,740,238	97.0%	5	3
Paradise Valley USD	Maricopa	11,642	\$204	\$2,374,823	\$2,742,062	-13.4%	\$1,574,813	\$1,540,451	66.3%	6	4
Kyrene ESD	Maricopa	14,397	\$147	\$2,115,011	\$2,142,195	-1.3%	\$2,229,440	\$2,281,636	105.4%	7	7
Deer Valley USD	Maricopa	6,413	\$273	\$1,749,389	\$1,879,558	-6.9%	\$2,096,847	\$1,885,331	119.9%	8	8
Peoria USD	Maricopa	8,691	\$165	\$1,431,976	\$1,533,683	-6.6%	\$1,271,896	\$1,355,806	88.8%	9	9
	•								92.7%	10	10
Flagstaff USD	Coconino	5,726	\$192	\$1,101,908	\$1,208,278	-8.8%	\$1,020,964	\$1,116,437		-	
Catalina Foothills USD	Pima	3,049	\$351	\$1,070,135	\$932,167	14.8%	\$1,087,555	\$1,106,202	101.6%	11	14
Amphitheater USD	Pima	3,422	\$312	\$1,068,108	\$1,207,508	-11.5%	\$1,028,263	\$1,118,787	96.3%	12	11
Vail USD	Pima	5,016	\$189	\$948,687	\$894,419	6.1%	\$1,082,417	\$1,100,164	114.1%	13	15
Tempe UHSD	Maricopa	2,498	\$368	\$919,227	\$1,053,125	-12.7%	\$883,249	\$908,503	96.1%	14	12
Madison ESD	Maricopa	5,448	\$150	\$816,086	\$683,121	19.5%	\$745,189	\$587,225	91.3%	15	19
Marana USD	Pima	4,109	\$188	\$771,643	\$680,486	13.4%	\$665,467	\$673,788	86.2%	16	20
Glendale UHSD	Maricopa	2,853	\$266	\$758,671	\$827,939	-8.4%	\$755,639	\$839,263	99.6%	17	16
Higley USD	Maricopa	3,621	\$204	\$740,119	\$938,067	-21.1%	\$538,304	\$447,090	72.7%	18	13
Dysart USD	Maricopa	7,324	\$101	\$737,829	\$739,576	-0.2%	\$935,507	\$827,784	126.8%	19	18
Lake Havasu USD	Mohave	2,284	\$280	\$640,380	\$658,700	-2.8%	\$446,654	\$531,209	69.7%	20	21
Tolleson UHSD	Maricopa	1,835	\$304	\$557,584	\$68,489	714.1%	\$503,362	\$60,590	90.3%	21	65
Agua Fria UHSD	Maricopa	3,524	\$156	\$550,022	\$502,080	9.5%	\$348,394	\$429,591	63.3%	22	23
Cave Creek USD	Maricopa	1,788	\$290	\$517,967	\$634,594	-18.4%	\$479,881	\$570,556	92.6%	23	22
Prescott USD	Yavapai	1,522	\$283	\$431,391	\$757,079	-43.0%	\$408,934	\$558,140	94.8%	24	17
Phoenix UHSD	Maricopa	2,885	\$142	\$408,949	\$367,149	11.4%	\$732,168	\$396,453	179.0%	25	26
Fountain Hills USD	Maricopa	1,217	\$315	\$383,036	\$359,482	6.6%	\$387,396	\$405,855	101.1%	26	27
Washington ESD	Maricopa	1,674	\$196	\$327,955	\$408,346	-19.7%	\$361,128	\$321,486	110.1%	27	24
Tempe ESD	Maricopa	910	\$358	\$326,132	\$307,914	5.9%	\$347,167	\$386,644	106.4%	28	28
Tanque Verde USD		1,097	\$294	\$322,004	\$401,567	-19.8%	\$391,178	\$472,333	121.5%	29	25
Flowing Wells USD	Pima	1,206	\$230	\$277,574	\$306,676	-9.5%	\$293,916	\$292,847	105.9%	30	29
Sunnyside USD	Pima	2,758	\$95	\$263,090	\$284,516	-7.5%	\$237,969	\$183,218	90.5%	31	30
Sahuarita USD	Pima	1,022	\$239	\$244,731	\$240,499	1.8%	\$186,612	\$199,516	76.3%	32	34
Humboldt USD	Yavapai	1,592	\$154	\$244,706	\$251,496	-2.7%	\$329,112	\$292,738	134.5%	33	33
Payson USD	Gila	1,047	\$226	\$236,125	\$278,452	-15.2%	\$309,019	\$299,011	130.9%	34	31
Queen Creek USD	Maricopa	1,646	\$143	\$235,945	\$237,790	-0.8%	\$272,846	\$263,754	115.6%	35	35
Sedona-Oak Creek Joint USD	Yavapai	846	\$252	\$213,228	\$200,988	6.1%	\$142,169	\$114,390	66.7%	36	40
Sierra Vista USD	Cochise	739	\$287	\$212,380	\$254,522	-16.6%	\$200,553	\$325,969	94.4%	37	32

BY SCHOOL DISTRICT

		Number		2018	2017		2018	2017			
		of	Average per	Dollars	Dollars		Dollars	Dollars	% of \$	2018	2017
District Name	County	Donors	Donors	Recieved	Recieved	% Change	Spent	Spent	Spent	Rank	Rank
Chino Valley USD	Yavapai	982	\$214	\$210,592	\$219,347	-4.0%	\$150,103	\$202,937	71.3%	38	37
J.O. Combs USD	Maricopa	1,448	\$137	\$198,328	\$180,337	10.0%	\$127,038	\$195,646	64.1%	39	41
Phoenix ESD	Maricopa	771	\$252	\$193,968	\$205,216	-5.5%	\$145,016	\$189,142	74.8%	40	38
Florence USD	Pinal	897	\$209	\$187,537	\$169,310	10.8%	\$205,437	\$235,954	109.5%	41	43
Oracle ESD	Pinal	690	\$271	\$186,977	\$153,698	21.7%	\$189,706	\$186,048	101.5%	42	46
Apache Junction USD	Pinal	668	\$261	\$174,273	\$168,587	3.4%	\$155,431	\$174,136	89.2%	43	44
Litchfield ESD	Maricopa	621	\$255	\$158,653	\$202,920	-21.8%	\$233,336	\$160,849	147.1%	44	39
Buckeye UHSD	Maricopa	1,684	\$92	\$154,402	\$235,190	-34.4%	\$159,946	\$156,791	103.6%	45	36
Nadaburg USD	Maricopa	673	\$229	\$153,921	\$169,623	-9.3%	\$165,284	\$206,069	107.4%	46	42
Yuma UHSD	Yuma	675	\$228	\$153,845	\$159,269	-3.4%	\$135,373	\$107,213	88.0%	47	45
Creighton ESD	Maricopa	784	\$182	\$142,379	\$143,826	-1.0%	\$183,044	\$144,452	128.6%	48	47
Cottonwood-Oak Creek ESD	Yavapai	399	\$327	\$130,668	\$127,064	2.8%	\$150,148	\$160,014	114.9%	49	49
Continental ESD	Pima	508	\$255	\$129,699	\$119,456	8.6%	\$102,115	\$168,832	78.7%	50	50
Wickenburg USD	Maricopa	411	\$274	\$112,419	\$115,105	-2.3%	\$111,689	\$92,650	99.4%	51	51
Alhambra ESD	Maricopa	385	\$289	\$111,336	\$114,359	-2.6%	\$44,541	\$57,797	40.0%	52	52
Mingus UHSD	Yavapai	344	\$309	\$106,453	\$86,093	23.6%	\$81,815	\$43,638	76.9%	53	58
Roosevelt ESD	Maricopa	384	\$258	\$99,182	\$128,613	-22.9%	\$92,761	\$246,068	93.5%	54	48
Kingman USD	Mohave	375	\$240	\$89,822	\$82,477	8.9%	\$82,497	\$100,423	91.8%	55	60
Laveen ESD	Maricopa	462	\$191	\$88,289	\$75,724	16.6%	\$85,319	\$81,141	96.6%	56	63
Show Low USD	Navajo	371	\$226	\$83,876	\$94,249	-11.0%	\$70,495	\$69,074	84.0%	57	54
Balsz ESD	Maricopa	274	\$302	\$82,709	\$93,753	-11.8%	\$106,969	\$149,082	129.3%	58	55
Cartwright ESD	Maricopa	345	\$237	\$81,913	\$92,673	-11.6%	\$90,957	\$66,629	111.0%	59	56
Blue Ridge USD	Navajo	461	\$174	\$80,179	\$94,938	-15.5%	\$85,017	\$83,772	106.0%	60	53
Winslow USD	Navajo	1,356	\$54	\$73,843	\$53,644	37.7%	\$37,408	\$44,867	50.7%	61	71
Crane ESD	Yuma	231	\$318	\$73,493	\$57,919	26.9%	\$64,673	\$48,644	88.0%	62	69
Pendergast ESD	Maricopa	5,587	\$13	\$71,351	\$80,822	-11.7%	\$114,251	\$115,029	160.1%	63	62
Liberty ESD	Maricopa	293	\$243	\$71,111	\$86,694	-18.0%	\$57,785	\$67,669	81.3%	64	57
Maricopa USD	Pinal	291	\$226	\$65,821	\$83,912	-21.6%	\$71,383	\$55,291	108.5%	65	59
Casa Grande ESD	Pinal	251	\$258	\$64,791	\$60,774	6.6%	\$46,483	\$79,240	71.7%	66	66
Colorado River UHSD	Mohave	251	\$250	\$62,766	\$70,228	-10.6%	\$73,358	\$77,258	116.9%	67	64
Glendale ESD	Maricopa	219	\$271	\$59,450	\$55,326	7.5%	\$47,601	\$45,951	80.1%	68	70
Osborn ESD	Maricopa	191	\$284	\$54,331	\$81,530	-33.4%	\$187,737	\$116,770	345.5%	69	61
Yuma ESD	Yuma	208	\$256	\$53,307	\$59,743	-10.8%	\$38,179	\$44,260	71.6%	70	67
Wilson ESD	Maricopa	168	\$311	\$52,173	\$59,363	-12.1%	\$92,319	\$73,525	176.9%	71	68
Round Valley USD	Apache	239	\$216	\$51,571	\$40,524	27.3%	\$29,051	\$34,164	56.3%	72	82
St. Johns USD	Apache	215	\$237	\$50,861	\$44,785	13.6%	\$28,787	\$44,277	56.6%	73	77
Williams USD	Coconino	136	\$373	\$50,722	\$44,185	14.8%	\$21,928	\$26,314	43.2%	74	78
Safford USD	Graham	305	\$159	\$48,419	\$49,291	-1.8%	\$52,182	\$52,090	107.8%	75	74
Benson USD	Cochise	213	\$224	\$47,679	\$49,062	-2.8%	\$46,823	\$36,188	98.2%	76	75
Littleton ESD	Maricopa	1,408	\$34	\$47,675	\$43,778	8.9%	\$43,460	\$57,047	91.2%	77	79

BY SCHOOL DISTRICT

		Number		2018	2017		2018	2017			
		of	Average per	Dollars	Dollars		Dollars	Dollars	% of \$	2018	2017
District Name	County	Donors	Donors	Recieved	Recieved	% Change	Spent	Spent	Spent	Rank	Rank
Casa Grande UHSD	Pinal	137	\$343	\$47,035	\$36,895	27.5%	\$41,572	\$35,361	88.4%	78	85
Fowler ESD	Maricopa	149	\$315	\$46,893	\$25,059	87.1%	\$46,314	\$21,414	98.8%	79	100
Arizona State School for the Deaf & Blind		218	\$210	\$45,699	\$40,417	13.1%	\$39,982	\$32,463	87.5%	80	83
East Valley Institute of Technology	Maricopa	177	\$247	\$43,765		100.0%	\$21,090		48.2%	81	211
Snowflake USD	Navajo	1,081	\$39	\$41,706	\$35,803	16.5%	\$44,135	\$39,792	105.8%	82	89
Mammoth-San Manuel USD	Pinal	168	\$244	\$40,917	\$43,710	-6.4%	\$52,641	\$46,322	128.7%	83	80
Camp Verde USD	Yavapai	124	\$323	\$40,039	\$47,473	-15.7%	\$24,961	\$47,370	62.3%	84	76
Heber-Overgaard USD	Navajo	162	\$245	\$39,754	\$36,984	7.5%	\$39,257	\$26,898	98.8%	85	84
Holbrook USD	Navajo	134	\$294	\$39,400	\$36,030	9.4%	\$46,201	\$48,421	117.3%	86	87
Buckeye ESD	Maricopa	197	\$194	\$38,166	\$28,586	33.5%	\$29,907	\$9,518	78.4%	87	95
Clarkdale-Jerome ESD	Yavapai	186	\$201	\$37,396	\$53,416	-30.0%	\$48,887	\$41,084	130.7%	88	72
Santa Cruz Valley USD	Santa Cruz	138	\$268	\$37,050	\$36,407	1.8%	\$31,315	\$42,082	84.5%	89	86
Pima USD	Graham	151	\$238	\$35,979	\$35,870	0.3%	\$45,231	\$36,826	125.7%	90	88
Avondale ESD	Maricopa	174	\$205	\$35,731	\$35,702	0.1%	\$28,699	\$45,827	80.3%	91	90
Western Maricopa Education Center	Maricopa	149	\$225	\$33,556	\$18,317	83.2%	\$28,244	\$13,561	84.2%	92	114
Willcox USD	Cochise	98	\$338	\$33,121	\$30,663	8.0%	\$28,420	\$23,116	85.8%	93	93
Isaac ESD	Maricopa	113	\$290	\$32,803	\$41,372	-20.7%	\$28,840	\$47,255	87.9%	94	81
Nogales USD	Santa Cruz	131	\$243	\$31,877	\$51,189	-37.7%	\$31,977	\$35,821	100.3%	95	73
Bagdad USD	Yavapai	241	\$125	\$30,195	\$27,183	11.1%	\$16,548	\$16,949	54.8%	96	97
Thatcher USD	Graham	109	\$277	\$30,162	\$29,235	3.2%	\$4,362	\$11,185	14.5%	97	94
Tombstone USD	Cochise	102	\$289	\$29,474	\$21,500	37.1%	\$53,352	\$26,761	181.0%	98	109
Page USD	Coconino	93	\$297	\$27,651	\$35,250	-21.6%	\$17,695	\$21,608	64.0%	99	91
St. David USD	Cochise	81	\$326	\$26,377	\$23,311	13.2%	\$22,719	\$16,027	86.1%	100	103
Mayer USD	Yavapai	104	\$241	\$25,026	\$22,108	13.2%	\$14,819	\$14,420	59.2%	101	107
Saddle Mountain USD	Maricopa	124	\$200	\$24,762	\$32,923	-24.8%	\$17,964	\$29,587	72.5%	102	92
Murphy ESD	Maricopa	76	\$323	\$24,539	\$15,450	58.8%	\$60,430	\$25,555	246.3%	103	119
Patagonia UHSD	Santa Cruz	263	\$79	\$20,796	\$22,128	-6.0%	\$29,709	\$13,984	142.9%	104	106
Bisbee USD	Cochise	93	\$212	\$19,692	\$22,647	-13.0%	\$42,192	\$27,650	214.3%	105	104
Sonoita ESD	Santa Cruz	88	\$219	\$19,273	\$16,450	17.2%	\$28,778	\$19,053	149.3%	106	117
Tolleson ESD	Maricopa	77	\$231	\$17,764	\$22,048	-19.4%	\$27,841	\$18,259	156.7%	107	108
Morenci USD	Greenlee	60	\$293	\$17,593	\$27,150	-35.2%	\$17,593	\$51,542	100.0%	108	98
Baboquivari USD	Pima	93	\$186	\$17,313	\$28,464	-39.2%	\$4,235	\$9,770	24.5%	109	96
Beaver Creek ESD	Yavapai	66	\$260	\$17,138	\$15,005	14.2%	\$25,690	\$13,151	149.9%	110	120
Altar Valley ESD	Pima	57	\$282	\$16,083	\$25,657	-37.3%	\$23,199	\$26,931	144.2%	111	99
Red Rock ESD	Pinal	23	\$666	\$15,328	\$14,545	5.4%	\$15,185	\$13,502	99.1%	112	121
Douglas USD	Cochise	72	\$211	\$15,222	\$15,755	-3.4%	\$12,237	\$12,441	80.4%	113	118
Ray USD	Pinal	65	\$229	\$14,870	\$12,525	18.7%	\$10,534	\$12,674	70.8%	114	124
Parker USD	La Paz	46	\$323	\$14,843	\$16,555	-10.3%	\$5,367	\$12,986	36.2%	115	116
Palo Verde ESD	Maricopa	209	\$69	\$14,369	\$7,556	90.2%	\$18,573	\$16,617	129.3%	116	138
Ajo USD	Pima	42	\$317	\$13,300	\$20,970	-36.6%	\$12,736	\$6,839	95.8%	117	110

BY SCHOOL DISTRICT

		Number		2018	2017		2018	2017			
		of	Average per	Dollars	Dollars		Dollars	Dollars	% of \$	2018	2017
District Name	County	Donors	Donors	Recieved	Recieved	% Change	Spent	Spent	Spent	Rank	Rank
Union ESD	Maricopa	74	\$173	\$12,801	\$18,789	-31.9%	\$7,879	\$26,875	61.6%	118	112
Miami USD	Gila	50	\$253	\$12,640	\$18,775	-32.7%	\$15,675	\$16,756	124.0%	119	113
Bullhead City School District	Mohave	51	\$231	\$11,772	\$23,826	-50.6%	\$4,689	\$17,138	39.8%	120	102
Globe USD	Gila	73	\$160	\$11,676	\$14,239	-18.0%	\$12,957	\$23,981	111.0%	121	122
Somerton ESD	Yuma	63	\$178	\$11,232	\$10,012	12.2%	\$7,432	\$8,266	66.2%	122	128
Palominas ESD	Cochise	50	\$221	\$11,045	\$20,747	-46.8%	\$35,723	\$15,035	323.4%	123	111
Eloy ESD	Pinal	41	\$251	\$10,299	\$7,749	32.9%	\$3,249	\$5,044	31.5%	124	137
Gadsden ESD	Yuma	39	\$262	\$10,199	\$23,879	-57.3%	\$182	\$6,349	1.8%	125	101
Mohave Valley ESD	Mohave	43	\$234	\$10,052	\$11,160	-9.9%	\$3,013	\$2,404	30.0%	126	125
San Simon USD	Cochise	29	\$334	\$9,700	\$7,300	32.9%	\$5,215	\$7,300	53.8%	127	143
Sacaton ESD	Pinal	51	\$184	\$9,377	\$9,889	-5.2%	\$11,178	\$9,889	119.2%	128	129
Pearce ESD	Cochise	34	\$269	\$9,150	\$8,222	11.3%	\$1,865	\$10,018	20.4%	129	135
Maine Consolidated School District	Coconino	33	\$264	\$8,710	\$6,185	40.8%	\$9,371	\$5,530	107.6%	130	146
Alpine ESD	Apache	28	\$303	\$8,480	\$8,404	0.9%	\$11,312	\$5,695	133.4%	131	133
Concho ESD	Apache	40	\$212	\$8,470	\$10,432	-18.8%	\$8,002	\$10,785	94.5%	132	127
Canon ESD	Yavapai	13	\$625	\$8,125	\$7,331	10.8%	\$9,896	\$6,670	121.8%	133	142
Coolidge USD	Pinal	28	\$289	\$8,100	\$8,520	-4.9%	\$5,055	\$17,408	62.4%	134	132
Topock ESD	Mohave	25	\$323	\$8,071		100.0%	\$2,078		25.7%	135	211
Hyder ESD	Yuma	19	\$424	\$8,050	\$6,000	34.2%	\$10,580	\$4,128	131.4%	136	147
Young ESD	Gila	27	\$294	\$7,950	\$8,000	-0.6%	\$9,630	\$9,443	121.1%	137	136
Duncan USD	Greenlee	24	\$322	\$7,739	\$10,706	-27.7%	\$13,391	\$7,728	173.0%	138	126
Grand Canyon USD	Coconino	23	\$322	\$7,400	\$3,600	105.6%	\$13,070	\$1,135	176.6%	139	161
Mary C. O'Brien Accommodation District	Pinal	21	\$352	\$7,385	\$8,297	-11.0%	\$7,077	\$9,698	95.8%	140	134
Patagonia ESD	Santa Cruz	153	\$48	\$7,366	\$5,789	27.2%	\$5,843	\$2,000	79.3%	141	150
Littlefield USD	Mohave	22	\$317	\$6,970	\$7,469	-6.7%	\$3,740	\$6,878	53.7%	142	140
Superior USD	Pinal	23	\$302	\$6,950	\$5,850	18.8%	\$5 <i>,</i> 850	\$5,250	84.2%	143	148
Tonto Basin ESD	Gila	27	\$232	\$6,275	\$7,472	-16.0%	\$4,760	\$7,248	75.9%	144	139
Ash Fork Joint USD	Yavapai	21	\$284	\$5,961	\$6,750	-11.7%	\$11,762	\$5,942	197.3%	145	144
Maricopa County Regional District	Maricopa	26	\$229	\$5,950	\$2,451	142.8%	\$0	\$0	0.0%	146	170
Antelope UHSD	Yuma	21	\$278	\$5,840	\$7,400	-21.1%	\$5,840	\$7,400	100.0%	147	141
Valley UHSD	Cochise	23	\$252	\$5,805	\$9,098	-36.2%	\$5 <i>,</i> 805	\$9,098	100.0%	148	130
Santa Cruz Valley UHSD	Pinal	78	\$62	\$4,815	\$5,615	-14.2%	\$5,188	\$3,828	107.8%	149	151
Fredonia-Moccasin USD	Coconino	23	\$208	\$4,791	\$4,495	6.6%	\$5,920	\$4,907	123.6%	150	157
Bonita ESD	Graham	15	\$313	\$4,700	\$3,700	27.0%	\$4,248	\$4,037	90.4%	151	160
Aguila ESD	Maricopa	15	\$310	\$4,644	\$2,000	132.2%	\$4,782	\$2,064	103.0%	152	175
Skull Valley ESD	Yavapai	14	\$329	\$4,600	\$3,450	33.3%	\$2,073	\$2,414	45.1%	153	162
Riverside ESD	Maricopa	25	\$171	\$4,271	\$6,325	-32.5%	\$2,086	\$5,525	48.8%	154	145
Yarnell ESD	Yavapai	13	\$328	\$4,263	\$5,800	-26.5%	\$3,445	\$4,382	80.8%	155	149
Mountain Insitute Joint Technical Education District	Yavapai	14	\$297	\$4,164	\$4,670	-10.8%	\$0	\$1,030	0.0%	156	155
Congress ESD	Yavapai	17	\$243	\$4,125	\$5,473	-24.6%	\$3,495	\$5,430	84.7%	157	152

Arizona Department of Revenue

BY SCHOOL DISTRICT

		Number		2018	2017		2018	2017			
		of	Average per	Dollars	Dollars		Dollars	Dollars	% of \$	2018	2017
District Name	County	Donors	Donors	Recieved	Recieved	% Change	Spent	Spent	Spent	Rank	Rank
Coconino County Regional Accommodation SD	Coconino	13	\$308	\$4,000	\$1,400	185.7%	\$995	\$1,395	24.9%	158	186
Solomon ESD	Graham	13	\$300	\$3,905	\$5,040	-22.5%	\$2,002	\$5,532	51.3%	159	153
Mohawk Valley ESD	Yuma	12	\$325	\$3,900	\$4,600	-15.2%	\$1,257	\$2,817	32.2%	160	156
Fort Huachuca Accommodation District	Cochise	13	\$292	\$3,800	\$4,000	-5.0%	\$1,876	\$4,262	49.4%	161	158
Ash Creek ESD	Cochise	11	\$327	\$3,600	\$1,000	260.0%	\$873	\$3,077	24.3%	162	194
Pomerene ESD	Cochise	9	\$367	\$3,300	\$1,370	140.9%	\$3,418	\$3,662	103.6%	163	187
Vernon ESD	Apache	10	\$316	\$3,157	\$2,322	36.0%	\$1,095	\$0	34.7%	164	171
Bicentennial UHSD	La Paz	11	\$286	\$3,150	\$3,845	-18.1%	\$3,150	\$3,570	100.0%	165	159
Kayenta USD	Navajo	17	\$182	\$3,100	\$4,700	-34.0%	\$727	\$0	23.4%	166	154
Mobile ESD	Maricopa	7	\$400	\$2,800	\$1,875	49.3%	\$686	\$1,418	24.5%	167	179
Picacho ESD	Pinal	10	\$265	\$2,650	\$1,900	39.5%	\$773	\$1,080	29.2%	168	177
Naco ESD	Cochise	8	\$311	\$2,490	\$2,574	-3.3%	\$2,482	\$2,574	99.7%	169	169
Valley Academy for Career and Techology Education	Yavapai	9	\$267	\$2,400		100.0%	\$1,094		45.6%	170	211
Kirkland ESD	Yavapai	10	\$229	\$2,287	\$3,407	-32.9%	\$2,962	\$8,419	129.5%	171	164
Western Arizona Vocational Education	Mohave	7	\$314	\$2,200	\$2,150	2.3%	\$1,264	\$0	57.5%	172	173
Hayden-Winkelman USD	Gila	10	\$220	\$2,200	\$1,700	29.4%	\$1,400	\$1,000	63.6%	172	183
McNary ESD	Apache	7	\$300	\$2,100	\$1,900	10.5%	\$3,014	\$3,374	143.5%	174	177
Seligman USD	Yavapai	2	\$1,010	\$2,020	\$2,800	-27.9%	\$3,707	\$943	183.5%	175	167
Dan Hinton Accommodation District	Graham	7	\$278	\$1,945	\$2,090	-6.9%	\$2,649	\$3,140	136.2%	176	174
Hillside ESD	Yavapai	7	\$277	\$1,940	\$2,000	-3.0%	\$244	\$911	12.6%	177	175
Chinle USD	Apache	6	\$323	\$1,938	\$796	143.5%	\$175	\$0	9.0%	178	202
Yavapai Accommodation School District #99	Yavapai	7	\$273	\$1,909	\$1,686	13.2%	\$3,708	\$3,571	194.2%	179	184
Bowie USD	Cochise	6	\$317	\$1,900	\$600	216.7%	\$0	\$0	0.0%	180	203
Quartzsite ESD	La Paz	8	\$235	\$1,882	\$1,260	49.4%	\$1,109	\$430	59.0%	181	189
Colorado City USD	Mohave	7	\$257	\$1,800	\$3,177	-43.3%	\$4,432	\$4,033	246.2%	182	165
Santa Cruz ESD	Santa Cruz	6	\$300	\$1,800	\$600	200.0%	\$1,829	\$0	101.6%	182	203
Wellton ESD	Yuma	8	\$225	\$1,800	\$1,260	42.9%	\$5 <i>,</i> 557	\$3,950	308.7%	182	189
McNeal ESD	Cochise	5	\$330	\$1,650	\$2,600	-36.5%	\$2,186	\$1,431	132.5%	185	168
Double Adobe ESD	Cochise	5	\$320	\$1,600	\$2,200	-27.3%	\$0	\$0	0.0%	186	172
Sanders USD	Apache	5	\$320	\$1,600	\$2,900	-44.8%	\$1,105	\$380	69.1%	186	166
Sentinel ESD	Maricopa	4	\$350	\$1,400	\$1,800	-22.2%	\$1,400	\$3,095	100.0%	188	181
Cochise ESD	Cochise	7	\$200	\$1,400	\$1,800	-22.2%	\$2,057	\$660	147.0%	188	181
Blue ESD	Greenlee	4	\$350	\$1,400	\$400	250.0%	\$2,924	\$0	208.8%	188	209
Arlington ESD	Maricopa	32	\$43	\$1,368	\$8,885	-84.6%	\$1,368	\$8,639	100.0%	191	131
Salome Consolidated ESD	La Paz	5	\$240	\$1,200	\$500	140.0%	\$1,200	\$0	100.0%	192	208
Cedar USD	Navajo	3	\$333	\$1,000	\$800	25.0%	\$0	\$0	0.0%	193	199
Stanfield ESD	Pinal	4	\$238	\$950	\$1,200	-20.8%	\$0	\$0	0.0%	194	192
Crown King ESD	Yavapai	3	\$300	\$900	\$600	50.0%	\$410	\$1,212	45.5%	195	203
Central Arizona Valley Institute of Technology	Pinal	3	\$250	\$750	\$1,025	-26.8%	\$2,665	\$0	355.4%	196	193
Hackberry School District	Mohave	2	\$366	\$732	\$1,000	-26.8%	\$732	\$1,000	100.0%	197	194

Arizona Department of Revenue

	SCHO	ICTD	
- В Ү	SCHU	 IN I K	н н
	20110	10111	· • ·

		Number		2018	2017		2018	2017			
		of	Average per	Dollars	Dollars		Dollars	Dollars	% of \$	2018	2017
District Name	County	Donors	Donors	Recieved	Recieved	% Change	Spent	Spent	Spent	Rank	Rank
Red Mesa USD	Apache	6	\$100	\$600	\$0	100.0%	\$600	\$0	100.0%	198	211
Coconino Association for Vocation Industry and Technology	Coconino	1	\$400	\$400	\$1,000	-60.0%	\$1,000	\$0	250.1%	199	194
San Fernando ESD	Pima	1	\$400	\$400		100.0%	\$0		0.0%	199	211
Paloma School District	Maricopa	2	\$200	\$400	\$1,210	-66.9%	\$4,784	\$2,543	1196.1%	199	191
Apache ESD	Cochise	2	\$125	\$250	\$600	-58.3%	\$2,722	\$878	1088.7%	202	203
Peach Springs USD	Mohave	1	\$200	\$200	\$244	-18.0%	\$200	\$0	100.0%	203	210
Bouse ESD	La Paz	1	\$50	\$50	\$1,850	-97.3%	\$50	\$0	100.0%	204	180
Pine Strawberry ESD	Gila		\$0		\$22,325	-100.0%		\$46,899	0.0%	205	105
Window Rock USD	Apache		\$0		\$1,500	-100.0%		\$0	0.0%	205	185
Pinon USD	Navajo		\$0		\$600	-100.0%		\$600	0.0%	205	203
Morristown ESD	Maricopa		\$0		\$16,880	-100.0%		\$0	0.0%	205	115
Pima Accommodation District	Pima		\$0		\$0	0.0%		\$0	0.0%	205	211
Tuba City USD	Coconino		\$0		\$3,450	-100.0%		\$0	0.0%	205	162
Gila Bend USD	Maricopa		\$0		\$13,460	-100.0%		\$218,560	0.0%	205	123
Yucca ESD	Mohave	0	\$0	\$0	\$0	0.0%	\$0	\$0	0.0%	205	211
Gila County Regional District	Gila		\$0		\$0	0.0%		\$0	0.0%	205	211
Eagle ESD	Greenlee	0	\$0	\$0	\$0	0.0%	\$0	\$0	0.0%	205	211
Fort Thomas USD	Graham		\$0		\$1,000	-100.0%		\$0	0.0%	205	194
Toltec ESD	Pinal		\$0			0.0%			0.0%	205	211
Valentine ESD	Mohave		\$0			0.0%			0.0%	205	211
Whiteriver USD	Navajo		\$0		\$0	0.0%		\$0	0.0%	205	211
Owens ESD	Mohave	0	\$0	\$0	\$800	-100.0%	\$317	\$0	0.0%	205	199
Joseph City USD	Navajo		\$0		\$0	0.0%			0.0%	205	211
Elfrida ESD	Cochise		\$0		\$1,296	-100.0%		\$3,041	0.0%	205	188
Ganado USD	Apache	0	\$0	\$0	\$800	-100.0%	\$0	\$0	0.0%	205	199
San Carlos USD	Gila	0	\$0	\$0	\$0	0.0%	\$0	\$0	0.0%	205	211
Wenden ESD	La Paz		\$0		\$900	-100.0%		\$913	0.0%	205	198
Greenlee County Accommodation District	Greenlee	0	\$0	\$0	\$0	0.0%	\$0	\$0	0.0%	205	211
Grand Total		257,737	\$179	\$46,119,581	\$47,202,559	-2.3%	\$44,746,992	\$44,606,856	97.0%		

Note: School districts with no county listed have facilities in multiple counties.

				2018	2017						
		Sum of	Average	Dollars	Dollars	%	2018 Dollars	2017 Dollars	% of \$	2018	2017
Charter Holder	County	Donors	Per Donor	Received	Received	Change	Spent	Spent	Spent	Rank	Rank
Paragon Management	Maricopa	1,299	\$473	\$614,941	\$484,033	27.0%	\$808,842	\$498,877	131.5%		1
Heritage Academy	Maricopa	650	\$393	\$255,234	\$218,061	17.0%	\$255,234	\$218,061	100.0%	2	3
Keystone Montessori Charter School	Maricopa	186	\$1,368	\$254,463	\$273,811	-7.1%	\$254,463	\$273,811	100.0%	3	2
Horizon Community Learning Center Secondary	Maricopa	1,767	\$137	\$241,218	\$190,159	26.9%	\$338,664	\$307,475	140.4%	4	5
Scottsdale Preparatory Academy	Maricopa	445	\$410	\$182,284	\$210,193	-13.3%	\$495,397	\$509,785	271.8%	5	4
Hermosa Montessori Charter School	Pima	241	\$724	\$174,457	\$166,089	5.0%	\$174,457	\$166,089	100.0%	6	7
Archway Classical Academy Scottsdale	Maricopa	432	\$392	\$169,128	\$99,272	70.4%	\$180,298	\$103,101	106.6%	7	25
Chandler Preparatory Academy	Maricopa	377	\$444	\$167,282	\$170,068	-1.6%	\$476,242	\$564,117	284.7%	8	6
American Leadership Academy	Maricopa	564	\$296	\$167,076	\$76,191	119.3%	\$167,076	\$76,192	100.0%	9	48
Horizon Community Learning Center Elementary	Maricopa	1,750	\$80	\$139,258	\$83,078	67.6%	\$132,436	\$157,778	95.1%	10	42
Villa Montessori Charter School	Maricopa	422	\$318	\$134,038	\$104,481	28.3%	\$134,038	\$130,984	100.0%	11	20
Heritage Academy Queen Creek	Maricopa	405	\$331	\$133,932	\$97,842	36.9%	\$133,932	\$97,842	100.0%	12	28
Leman Academy of Excellence Inc		422	\$313	\$131,974	\$87,256	51.2%	\$94,417	\$59,273	71.5%	13	36
Veritas Preparatory Academy	Maricopa	338	\$381	\$128,872	\$136,219	-5.4%	\$353,868	\$331,782	274.6%	14	10
Tempe Preparatory Academy	Maricopa	382	\$329	\$125,620	\$125,154	0.4%	\$125,620	\$125,154	100.0%	15	12
San Tan Montessori School	Maricopa	288	\$400	\$115,135	\$99,098	16.2%	\$115,135	\$99,098	100.0%	16	26
Anthem Preparatory Academy	Maricopa	237	\$485	\$114,892	\$128,607	-10.7%	\$280,754	\$248,534	244.4%	17	11
Glendale Preparatory Academy	Maricopa	265	\$427	\$113,131	\$121,271	-6.7%	\$315,670	\$336,114	279.0%	18	13
Arizona School For The Arts	Maricopa	440	\$255	\$112,064	\$154,413	-27.4%	\$112,068	\$154,414	100.0%	19	8
Basis School - Tucson Primary	Pima	428	\$257	\$110,054	\$103,665	6.2%	\$715,486	\$205,350	650.1%	20	21
Trivium Preparatory Academy	Maricopa	253	\$429	\$108,429	\$108,220	0.2%	\$403,267	\$322,921	371.9%	21	18
Academy of Mathematics and Science	Pima	332	\$325	\$107,833	\$87,236	23.6%	\$83,326	\$70,952	77.3%	22	37
Archway Classical Academy Veritas	Maricopa	268	\$386	\$103,382	\$95,150	8.7%	\$210,653	\$168,176	203.8%	23	30
Eduprize Schools, LLC	Maricopa	404	\$254	\$102,747	\$108,621	-5.4%	\$531,523	\$509,895	517.3%	24	17
Benjamin Franklin Charter School	Maricopa	291	\$352	\$102,332	\$85,497	19.7%	\$90,560	\$59,010	88.5%	25	39
Odyssey Preparatory Academy, The	Maricopa	509	\$200	\$101,786	\$93,936	8.4%	\$101,786	\$93,936	100.0%	26	32
Archway Classical Academy North Phoenix	Maricopa	253	\$400	\$101,143	\$140,813	-28.2%	\$176,330	\$155,544	174.3%	27	9
Desert Heights Charter Schools	Maricopa	472	\$211	\$99,412	\$76,212	30.4%	\$99,412	\$76,212	100.0%	28	47
Northland Preparatory Academy	Coconino	335	\$289	\$96,707	\$115,903	-16.6%	\$96,707	\$115,903	100.0%	29	15
City Center for Collaborative Learning	Pima	490	\$197	\$96,451	\$115,432	-16.4%	\$105,087	\$98,895	100.0%	30	16
Khalsa Montessori Elementary Schools	Maricopa	211	\$452	\$95,460	\$85,794	11.3%	\$67,329	\$69,182	70.5%	31	38
Archway Classical Academy Chandler	Maricopa	236	\$400	\$94,493	\$103,027	-8.3%	\$125,722	\$111,948	133.0%	32	22
Archway Classical Academy Clininici	Maricopa	230	\$438	\$92,400	\$97,586	-5.3%	\$85,690	\$111,836	92.7%	33	29
Kingman Academy of Learning	Mohave	312	\$290	\$90,422	\$94,049	-3.9%	\$200,355	\$123,076	221.6%	34	31
Noah Webster Basic School-Mesa	Maricopa	412	\$216	\$89,054	\$106,574	-16.4%	\$89,054	\$106,574	100.0%	35	19
Archway Classical Academy Lincoln	Maricopa	196	\$425	\$83,310	\$52,670	58.2%	\$87,581	\$55,417	105.1%	36	66
Arete Prepatory Academy	Maricopa	178	\$462	\$82,232	\$93,126	-11.7%	\$288,447	\$313,358	350.8%	37	33
Basis School - Tucson North	Pima	317	\$255	\$80,943	\$102,785	-21.3%	\$270,320	\$140,764	334.0%	38	23
Basis School - Scottsdale	Maricopa	255	\$315	\$80,277	\$46,319	73.3%	\$572,650	\$382,892		39	75
Basis School - Flagstaff	Coconino	267	\$295	\$78,811	\$75,505	4.4%	\$299,058	\$132,227	379.5%		49
Basis School - Oro Valley	Pima	207	\$338	\$76,352	\$84,884	-10.1%	\$534,033	\$120,262			45
Archway Classical Academy Cicero	Maricopa	178	\$426	\$75,773	\$82,685	-10.1%	\$157,774				41
Arizona Agribusiness & Equine Center, Inc.	Maricopa	252	\$426	\$74,258	\$85,084	-8.4%	\$137,774				44
Cicero Preparatory Academy	Maricopa	174	\$295	\$73,373	\$80,848	-12.7%	\$79,470				40
Math and Science Success Academy	Pima	343	\$422	\$72,303	\$56,302	-9.2%	\$210,544 \$66,517	\$259,710	92.0%		43 62
Academy of Tucson, Inc.	Pima	566	\$211 \$127	\$72,303	\$102,441	-29.8%	\$71,898				24
Academy of Tucson, inc. Arizona Department of Revenue	гша	000	\$127	869'1 / ځ	¢102,441	-23.0%	\$11,698	102,441 ډ		46 ge 25	24

				2018	2017						
		Sum of	Average	Dollars	Dollars	%	2018 Dollars	2017 Dollars	% of \$	2018	2017
harter Holder	County	Donors	Per Donor	Received	Received	Change	Spent	Spent	Spent	Rank	Rank
Basis School - Peoria	Maricopa	255	\$278	\$70,831	\$69,859	1.4%	\$323,987	\$217,201	457.4%	47	50
University Public Schools - ASU Prep Academy - Polytechnic	Maricopa	154	\$457	\$70,421	\$60,770	15.9%	\$60,845	\$53,495	86.4%	48	56
Archway Classical Academy Arete	Maricopa	134	\$479	\$64,181	\$60,631	5.9%	\$123,449	\$67,926	192.3%	49	57
Khalsa Family Services	Pima	347	\$181	\$62,739	\$98,804	-36.5%	\$116,388	\$156,377	185.5%	50	27
Archway Classical Academy Trivium West	Maricopa	149	\$420	\$62,600	\$65,579	-4.5%	\$63,358	\$45,271	101.2%	51	52
Little Lamb Community School	Maricopa	244	\$254	\$62,093	\$76,310	-18.6%	\$62,093	\$76,310	100.0%	52	46
Skyview School, Inc.	Yavapai	200	\$310	\$61,950	\$20,910	196.3%	\$78,055	\$31,623	126.0%	53	115
Basis School - Prescott	Yavapai	195	\$318	\$61,943	\$55,167	12.3%	\$350,923	\$88,397	566.5%	54	63
Flagstaff Junior Academy	Coconino	280	\$217	\$60,640	\$50,909	19.1%	\$111,553	\$80,506	184.0%	55	69
North Phoenix Preparatory Academy	Maricopa	134	\$451	\$60,397	\$65,307	-7.5%	\$211,040	\$200,012	349.4%	56	53
Tucson Country Day School	Pima	229	\$246	\$56,323	\$69,425	-18.9%	\$69,274	\$69,425	123.0%	57	53
Lincoln Preparatory Academy	Maricopa	135	\$411	\$55,487	\$43,605	27.2%	\$166,661	\$116,647	300.4%	58	78
Benchmark School, Inc.	Maricopa	206	\$265	\$54,623	\$93,024	-41.3%	\$73,466	\$103,840	134.5%	59	34
Ridgeline Academy, A Challenge Foundation Academy	Maricopa	162	\$330	\$53,421	\$31,122	71.7%	\$53,421	\$31,122	100.0%	60	98
Valley of the Sun Waldorf Education Association-Desert Marigold School	Maricopa	211	\$247	\$52,101	\$87,365	-40.4%	\$52,101	\$87,365	100.0%	61	35
Florence Crittenton Services of Arizona	Maricopa	168	\$308	\$51,699	\$52,091	-0.8%	\$54,489	\$25,990	105.4%	62	67
Legacy Traditional School - Northwest Tucson	Pima	183	\$272	\$49,741	\$44,047	12.9%	\$49,741	\$44,046	100.0%	63	77
Flagstaff Arts and Leadership Academy	Coconino	189	\$263	\$49,705	\$48,774	1.9%	\$49,705	\$48,774	100.0%	64	72
Challenge School, Inc.	Maricopa	369	\$133	\$49,170	\$54,763	-10.2%	\$49,170	\$54,763	100.0%	65	64
Allen-Cochran Enterprises, Inc.	Maricopa	191	\$255	\$48,759	\$59,705	-18.3%	\$52,270	\$61,129	107.2%	66	58
Daisy Education - Sonoran Science Academy, Tucson	Pima	158	\$308	\$48,645	\$34,994	39.0%	\$48,645	\$34,994	100.0%	67	91
Archway Classical Academy Trivium	Maricopa	102	\$475	\$48,439	\$43,448	11.5%	\$82,094	\$66,390	169.5%	68	79
Edkey - Pathfinder Academy		178	\$266	\$47,310	\$40,415	17.1%	\$31,131	\$41,220	65.8%	69	83
Basis School - Chandler	Maricopa	160	\$291	\$46,606	\$62,265	-25.1%	\$362,464	\$265,234	777.7%	70	54
Maryvale Preparatory Academy	Maricopa	145	\$304	\$44,056	\$34,854	26.4%	\$128,284	\$66,116	291.2%	71	93
University Public Schools - ASU Prep Academy - Phoenix		189	\$230	\$43,458	\$34,994	24.2%	\$23,671	\$12,091	54.5%	72	91
Sedona Charter School	Yavapai	162	\$267	\$43,305		100.0%	\$44,000		101.6%	73	354
Leading Edge Academy	Maricopa	146	\$286	\$41,703	\$45,241	-7.8%	\$37,267	\$28,910	89.4%	74	76
Mountain School, Inc.	Coconino	132	\$307	\$40,589	\$41,300	-1.7%	\$40,589	\$39,628	100.0%	75	82
Arizona Montessori Charter School at Anthem	Maricopa	182	\$215	\$39,182	\$17,605	122.6%	\$35,663	\$14,012	91.0%	76	121
Sage Academy	Maricopa	168	\$231	\$38,760	\$47,143	-17.8%	\$2,821	\$6,739	7.3%	77	73
Accelerated Elementary and Secondary Schools	Pima	78	\$493	\$38,461	\$48,851	-21.3%	\$53,522	\$71,825	139.2%	78	71
Academy of Math and Science, Inc.	Maricopa	225	\$167	\$37,519	\$27,457	36.6%	\$23,794	\$19,179	63.4%	79	102
Legacy Traditional School - Surprise	Maricopa	160	\$231	\$36,989	\$57,710	-35.9%	\$36,989	\$57,710	100.0%	80	59
Choice Academies	Maricopa	169	\$218	\$36,834	\$35,515	3.7%	\$44,484	\$47,813	120.8%	81	88
Daisy Education - Sonoran Science Academy		134	\$272	\$36,479	\$46,890	\$0	\$36,479	\$46,890	\$1	82	74
Legacy Traditional Charter School - Chandler	Maricopa	123	\$296	\$36,369	\$33,803	7.6%	\$36,369	\$33,803	100.0%	83	94
Academy of Mathematics and Science South	Maricopa	385	\$94	\$36,305	\$23,157	56.8%	\$33,468	\$18,986	92.2%	84	110
Basis School - Phoenix	Maricopa	129	\$272	\$35,071	\$56,980	-38.5%	\$238,249	\$215,653	679.3%	85	60
Noah Webster Basic School-Pima	Maricopa	188	\$185	\$34,843	\$39,445	-11.7%	\$34,843	\$39,445	100.0%	86	84
Franklin Phonetic Primary School, Inc.		115	\$302	\$34,700	\$12,250	183.3%	\$35,305		101.7%		142
Vista College Preparatory, Inc.	Maricopa	105	\$321	\$33,700	\$33,150	1.7%	\$33,700				96
Montessori Education Centre Charter School	Maricopa	124	\$266	\$33,030	\$35,247	-6.3%	\$30,406		92.1%	89	89
Basis School - Chandler Primary North Campus	Maricopa	111	\$295	\$32,746	\$6,731	386.5%	\$472,385		1442.6%	90	17
Rosefield Charter Elementary School	Maricopa	300	\$109	\$32,559	\$27,073	20.3%	\$18,071		55.5%		104
Rosenera enarter Elementary School											

				2018	2017						
		Sum of	Average	Dollars	Dollars	%	2018 Dollars	2017 Dollars		2018	
Charter Holder	County	Donors	Per Donor	Received	Received	Change	Spent	Spent	Spent	Rank	Rank
Imagine Middle at East Mesa	Maricopa	68	\$478	\$32,507	\$26,792	21.3%	\$28,823	\$24,958	88.7%		105
Basis School - Scottsdale Primary	Maricopa	118	\$272	\$32,133	\$21,695	48.1%	\$673,840	\$141,175	2097.0%	94	111
James Madison Preparatory School	Maricopa	42	\$763	\$32,049	\$52,889	-39.4%	\$32,049	\$29,100	100.0%	95	65
Basis School - Ahwatukee	Maricopa	127	\$248	\$31,497	\$12,668	148.6%	\$178,349	\$136,535	566.2%	96	139
Reid Traditional Schools' Valley Academy	Maricopa	93	\$337	\$31,356	\$39,041	-19.7%	\$31,356	\$39,041	100.0%	97	85
Arizona Autism Charter School, Inc.	Maricopa	88	\$356	\$31,308	\$25,350	23.5%	\$20,750	\$25,350	66.3%	98	107
Scottsdale Country Day School	Maricopa	94	\$332	\$31,230	\$41,400	-24.6%	\$40,491	\$48,049	129.7%	99	81
Bright Beginnings School	Maricopa	94	\$331	\$31,155	\$31,641	-1.5%	\$15,913	\$14,248	51.1%		97
Mohave Accelerated Learning Center	Mohave	111	\$277	\$30,768	\$16,132	90.7%	\$16,897	\$11,081	54.9%		126
Montessori Day Public Schools Chartered	Maricopa	127	\$237	\$30,150	\$33,410	-9.8%	\$35,389	\$23,468	117.4%	102	95
Basis School - Chandler Primary South Campus	Maricopa	96	\$308	\$29,573	\$49,369	-40.1%	\$522,288	\$62,384	1766.1%	103	70
Create Academy	Maricopa	77	\$379	\$29,171	\$3,000	872.4%	\$12,382	\$3,000	42.4%	104	224
Candeo Schools	Maricopa	102	\$284	\$28,991	\$15,097	92.0%	\$40,012	\$15,097	138.0%	105	129
Basis School - Mesa	Maricopa	120	\$241	\$28,915	\$35,999	-19.7%	\$322,338	\$85,163	1114.8%	106	87
Legacy Traditional School - Gilbert	Maricopa	124	\$228	\$28,212	\$27,431	2.8%	\$28,212	\$25,503	100.0%	107	103
Cambridge Academy East, Inc	Maricopa	105	\$268	\$28,118	\$26,346	6.7%	\$28,118	\$26,339	100.0%	108	106
Legacy Traditional School - Glendale	Maricopa	113	\$241	\$27,234	\$21,257	28.1%	\$27,234	\$18,839	100.0%	109	113
Foothills Academy	Maricopa	75	\$361	\$27,100	\$7,980	239.6%	\$27,100	\$7,980	100.0%	110	17:
Basis School - Phoenix Central	Maricopa	97	\$273	\$26,445	\$56,810	-53.5%	\$475,515	\$119,088	1798.1%	111	61
Pine Forest Education Association	Coconino	84	\$310	\$26,006		100.0%	\$26,006		100.0%	112	354
Teleos Preparatory Academy	Maricopa	52	\$488	\$25,357	\$119,660	-78.8%	\$26,145	\$9,006	103.1%	113	14
Success School	Maricopa	95	\$249	\$23,664		100.0%	\$23,664		100.0%	114	354
Basis Charter Schools	Maricopa	81	\$278	\$22,558		\$1	\$472,493		\$21	115	354
Montessori Schoolhouse of Tucson, Inc.	Pima	90	\$249	\$22,400	\$24,190	-7.4%	\$22,859	\$22,823	102.1%	116	109
Legacy Traditional Charter School - Queen Creek	Maricopa	82	\$254	\$20,827	\$16,749	24.3%	\$20,827	\$16,059	100.0%	117	125
Legacy Traditional School - Avondale	Maricopa	71	\$279	\$19,812	\$20,554	-3.6%	\$19,812	\$19,563	100.0%	118	116
Challenger Basic School, Inc.	Maricopa	74	\$260	\$19,234	\$13,775	39.6%	\$21,107	\$14,546	109.7%	119	136
Basis School - Goodyear	Maricopa	94	\$196	\$18,380	\$35,084	-47.6%	\$19,179	\$17,094	104.3%	120	90
Ball Charter Schools - Val Vista	Maricopa	68	\$267	\$18,140	\$14,140	28.3%	\$18,140	\$14,140	100.0%	121	133
American Leadership Academy South	Maricopa	66	\$273	\$18,034	\$100	17934.0%	\$18,034	\$100	100.0%	122	349
Freedom Academy, Inc	Maricopa	70	\$256	\$17,900	\$36,502	-51.0%	\$17,900	\$215,778	100.0%	123	86
Edkey - Sequoia Pathway Academy	Maricopa	99	\$177	\$17,565	\$12,882	36.4%	\$9,606	\$13,794	54.7%	124	138
Basis School - Scottsdale Primary - West Campus	Maricopa	51	\$338	\$17,250		\$1	\$222,837		\$13	125	354
Legacy Traditional Charter School - Peoria	Maricopa	54	\$319	\$17,222	\$8,660	98.9%	\$17,222	\$8,142	100.0%	126	165
Empower College Prep	Maricopa	128	\$131	\$16,762	\$31,083	-46.1%	\$16,762	\$31,083	100.0%	127	99
Edkey - Sequoia Ranch School	Maricopa	52	\$313	\$16,300	\$21,300	-23.5%	\$1,768	\$116	10.8%	128	112
Legacy Traditional Charter School - Maricopa	Pinal	54	\$302	\$16,293	\$17,294	-5.8%	\$16,293	\$17,294	100.0%	129	122
Reid Traditional Schools' Painted Rock Academy	Maricopa	53	\$301	\$15,946	\$13,968	14.2%	\$15,946	\$13,968	100.0%	130	135
Edison Project	Maricopa	95	\$165	\$15,715		\$1	\$8,619		\$1	131	354
Mountain Oak Charter School, Inc.	Yavapai	56	\$276	\$15,453	\$18,854	-18.0%	\$17,519	\$19,444	113.4%	132	117
Satori, Inc.	Pima	51	\$297	\$15,172	\$28,440	-46.7%	\$32,147	\$39,147	211.9%	133	100
Presidio School - Tucson	Pima	69	\$218	\$15,060	\$9 <i>,</i> 635	56.3%	\$15,060	\$9,635	100.0%	134	157
Tucson International Academy, Inc.	Pima	77	\$188	\$14,475	\$61,090	-76.3%	\$24,092	\$46,726	166.4%	135	5
Ball Charter Schools - Dobson	Maricopa	75	\$193	\$14,444	\$12,212	18.3%	\$14,444		100.0%	136	143
Legacy Traditional Charter School - N Chandler	Maricopa	46	\$310	\$14,257	\$12,434	14.7%	\$14,257	\$12,201	100.0%	137	141
Arizona Community Development Corporation	Pima	51	\$275	\$14,045	\$15,200	-7.6%	\$14,045	\$15,200	100.0%	138	128

		Sum of	Average	2018 Dollars	2017 Dollars	%	2018 Dollare	2017 Dollars	% of \$	2018	2017
Charter Holder	County		Per Donor	Received	Received	Change	Spent	Spent	Spent	Rank	Rank
Mary Ellen Halvorson Education Foundation - Tri-City College Prep High School	Yavapai	73	\$191	\$13,973	\$21,150	-33.9%	\$18,583	\$26,325	133.0%		11
	Santa Cruz	49	\$281	\$13,745	\$12,525	9.7%	\$13,745	\$14,464	100.0%		14
Santa Cruz Valley Opportunities in Education	Maricopa	49	\$277	\$13,743	\$12,323	-25.2%	\$13,743	\$28,179	156.7%		14
Mesa Arts Academy	Yavapai	49	\$310	\$13,343	\$18,152	-25.2%	\$21,282	\$28,179	67.5%		13
American Heritage Academy CAFA - Learning Foundation and Performing Arts Gilbert	Maricopa	43	\$272	\$13,343	\$14,962	-10.8%	\$9,012	\$17,152	100.0%		14
	Coconino	37	\$335		\$12,000		\$12,800		127.6%		14
Flagstaff Montessori, LLC The Grande Innovation Academy	Pinal	41	\$299	\$12,404 \$12,273	\$17,239	-28.1% 131.6%	\$15,827	\$15,684 \$5,300	127.6%		12
Ball Charter Schools - Hearn	Maricopa	41	\$255	\$12,273	\$11,685	4.9%	\$12,273	\$11,685	100.0%		14
Haven Montessori Children's House	Coconino	27	\$449	\$12,233	\$17,665	-31.3%	\$15,696	\$20,873	129.4%		14
		41	\$449	\$12,135	\$6,275	-51.5%	\$15,696	\$20,873	94.6%		12
Edkey - Arizona Conservatory for Arts & Academics	Maricopa	34							100.0%		18
Happy Valley School, Inc	Maricopa		\$334	\$11,354	\$9,994	13.6%	\$11,354	\$9,994			
Nosotros Academy	Pima	39	\$290	\$11,300	\$9,625	17.4%	\$11,300	\$9,625	100.0%		15
Country Gardens Charter Schools	Maricopa	43	\$256	\$11,000	\$11,970	-8.1%	\$11,000	\$11,970	100.0%		14
Leading Edge Academy Queen Creek	Maricopa	52	\$210	\$10,920	\$8,732	25.1%	\$4,753	\$3,875	43.5%		16
Basis School - Peoria Primary	Maricopa	75	\$143	\$10,721	\$7,115	50.7%	\$457,711	\$38,036			17
Legacy Traditional Charter School - Casa Grande	Pinal	31	\$324	\$10,055	\$6,571	53.0%	\$10,055	\$6,571	100.0%	154	17
Paramount Education Studies	Maricopa	39	\$257	\$10,026	\$11,235	-10.8%	\$10,026	\$11,235	100.0%		14
Metropolitan Arts Institute	Maricopa	61	\$156	\$9,535	\$17,225	-44.6%	\$7,426	\$15,747	77.9%		124
Mexicayotl Academy, Inc.		48	\$199	\$9,528	\$9,759	-2.4%	\$4,621	\$9,427	48.5%		15
Espiritu Community Development Corporation	Maricopa	13	\$725	\$9,427	\$1,900	396.2%	\$9,427	\$1,900	100.0%		24
Telesis Center for Learning	Mohave	38	\$246	\$9,364	\$10,465	-10.5%	\$9,364	\$10,465	100.0%		153
Edge School, The	Pima	32	\$292	\$9,352	\$14,078	-33.6%	\$15,529	\$16,359	166.1%		134
Stepping Stones Academy	Maricopa	28	\$325	\$9,094	\$11,200	-18.8%	\$9,094	\$11,200	100.0%		149
EAGLE College Prep Maryvale, LLC	Maricopa	387	\$23	\$8,958	\$2,813	218.5%	\$8,958	\$2,813	100.0%		229
Kaizen Education Foundation - Mission Heights Preparatory High School	Pinal	26	\$343	\$8,924	\$1,600	457.8%	\$4,000	\$0	44.8%		25
New World Educational Center	Maricopa	14	\$632	\$8,851	\$4,654	90.2%	\$8,851	\$16,119	100.0%	164	19
Imagine Preparatory Surprise	Maricopa	32	\$272	\$8,715	\$4,852	79.6%	\$8,715	\$4,852	100.0%	165	19
Madison Highland Prep	Maricopa	23	\$374	\$8,600	\$7,100	21.1%	\$8,600	\$7,100	100.0%		17-
Basis School - Phoenix South	Maricopa	74	\$116	\$8,581	\$13,600	-36.9%	\$60,230	\$5,179	701.9%		13
The Charter Foundation, Inc.		33	\$257	\$8,483	\$8,763	-3.2%	\$7,500	\$7,678	88.4%	168	16
New School for the Arts	Maricopa	30	\$282	\$8,450	\$10,900	-22.5%	\$8,450	\$10,900	100.0%	169	15
Basis School - Oro Valley Primary	Pima	43	\$193	\$8,305	\$82,885	-90.0%	\$156,308	\$134,857	1882.1%	170	4
Legacy Traditional Charter School - Laveen	Maricopa	36	\$230	\$8,282	\$3,854	114.9%	\$8,282	\$3,704	100.0%	171	20
Great Expectations Academy	Pima	24	\$335	\$8,044	\$6,500	23.8%	\$8,044	\$6,500	100.0%	172	18
Casa Academy	Maricopa	23	\$343	\$7,900	\$3,300	139.4%	\$4,334	\$363	54.9%	173	21
Desert Sky Community School	Pima	23	\$342	\$7,871	\$3,925	100.5%	\$3,892	\$3,197	49.5%	174	20
Imagine Middle at Surprise	Maricopa	28	\$275	\$7,705	\$11,023	-30.1%	\$7,705	\$11,023	100.0%	175	150
Highland Free School	Pima	29	\$262	\$7,600	\$8,111	-6.3%	\$7,600	\$8,111	100.0%	176	168
Imagine Preparatory Superstition	Maricopa	31	\$245	\$7,580	\$4,185	81.1%	\$7,580	\$4,185	100.0%	177	203
Basis School - Goodyear Primary	Maricopa	37	\$201	\$7,442	\$900	726.9%	\$348,341	\$45,435	4680.7%	178	299
Young Scholar's Academy Charter School	Mohave	17	\$438	\$7,442	\$5,299	40.4%	\$7,145	\$2,395	96.0%	178	189
Bell Canyon Charter School, Inc.	Maricopa	23	\$321	\$7,390	\$6,505	13.6%	\$4,476	\$10,168	60.6%	180	17
Mingus Springs Charter School	Yavapai	15	\$489	\$7,330	\$8,325	-12.0%	\$7,330	\$7,770			16
Compass Points International	Yavapai	24	\$304	\$7,300	\$5,570	31.1%	\$7,300	\$5,570	100.0%		18
Painted Pony Ranch Charter School	Yavapai	23	\$312	\$7,180	\$9,840	-27.0%	\$1,219	\$2,965	17.0%		15
Mohave Accelerated Elementary School	Mohave	25	\$284	\$7,107	\$5,463	30.1%	\$3,557	\$9,813	50.1%		18

		Sum of	Average	2018 Dollars	2017 Dollars	%	2018 Dollars	2017 Dollars	% of \$	2018	2017
Charter Holder	County		Per Donor	Received	Received	Change	Spent	Spent	Spent	Rank	Rank
Fountain Hills Charter School	Maricopa	20	\$337	\$6,731	\$5,669	18.7%	\$6,731	\$5,669	100.0%	185	18
	Pinal	20	\$286	\$6,582	\$6,670	-1.3%	\$7,382		112.2%	185	10
Leading Edge Academy Maricopa	Pina	23	\$269	\$6,450	\$11,650	-44.6%	\$6,450	\$6,670 \$11,650	100.0%		17
Blue Adobe Project		24									
Center for Academic Success	Cochise	11	\$287 \$567	\$6,324	\$4,400 \$7,801	43.7% -20.0%	\$8,659 \$3,050	\$1,894 \$4,054	136.9% 48.9%	188 189	19 17
Friendly House Academia del Pueblo	Maricopa		•	\$6,238							27
CAFA - Learning Foundation Performing Arts School	Maricopa	15 13	\$400 \$436	\$6,000	\$1,200	400.0% -35.0%	\$6,000	\$1,200	100.0% 39.9%	190 191	16
East Mesa Charter Elementary School	Maricopa		•	\$5,671	\$8,731		\$2,262	\$2,895			
PORTABLE PRACTICAL EDUCATIONAL PREPARATION and INC. (PPEP and INC.)	N 4 - 11 - 1 - 1	28	\$201	\$5,625	\$3,269	72.1%	\$3,445	\$11,248	61.2%	192	21
Concordia Charter School, Inc.	Maricopa	18	\$301	\$5,415	\$4,228	28.1%	\$5,415	\$4,228	100.0%	193	19
Acorn Montessori Charter School	Yavapai	19	\$284	\$5,400	\$3,245	66.4%	\$5,400	\$3,245	100.0%	194	22
Heritage Elementary School	Maricopa	17	\$312	\$5,300	\$8,015	-33.9%	\$5,300	\$8,015	100.0%	195	17
Imagine Avondale Elementary	Maricopa	22	\$237	\$5,217	\$2,050	154.5%	\$5,217	\$2,050	100.0%	196	24
Arizona Call-A-Teen Youth Resources	Maricopa	11	\$464	\$5,108	\$3,830	33.4%	\$2,389	\$1,797	46.8%	197	20
Research Based Education - Paulden Community School	Maricopa	12	\$407	\$4,883	\$3,122	56.4%	\$1,734	\$1,932	35.5%	198	22
American Leadership Academy North	Maricopa	12	\$392	\$4,698	\$25,115	-81.3%	\$4,698	\$25,115	100.0%	199	10
Arizona Language Preparatory	Maricopa	12	\$386	\$4,630	\$10,600	-56.3%	\$0	\$6,675	0.0%	200	15
Kaizen Education Foundation - Havasu Preparatory Academy	Mohave	15	\$307	\$4,600	\$3,980	15.6%	\$5,300	\$0	115.2%	201	20
Midtown Primary School	Maricopa	15	\$298	\$4,475	\$2,347	90.7%	\$10,232	\$15,015	228.6%	202	24
Morrison Education Group, Inc.	Maricopa	12	\$367	\$4,403	\$2,650	66.2%	\$4,403	\$2,650	100.0%	203	23
Kaizen Education Foundation - Gilbert Arts Public Charter Academy	Maricopa	20	\$210	\$4,190	\$5,695	-26.4%	\$400	\$0	9.5%	204	18
A Center for Creative Education	Yavapai	15	\$277	\$4,150		100.0%	\$2,309		55.6%	205	35
Pointe Educational Services	Maricopa	18	\$225	\$4,050	\$9,374	-56.8%	\$4,050	\$9,374	100.0%	206	160
Edkey - Sequoia Choice Schools		12	\$333	\$4,000	\$1,400	185.7%	\$4,101	\$2,695	102.5%	207	26
Step Up Schools	Maricopa	12	\$323	\$3,880	\$3,776	2.8%	\$4,883	\$4,904	125.9%	208	20
University Public Schools - ASU Preparatory Academy Digital	Maricopa	21	\$183	\$3,840	\$1,527	151.5%	\$4,171	\$0	108.6%	209	26
Cochise Community Development Corporation	Cochise	9	\$413	\$3,717	\$3,632	2.3%	\$900	\$1,200	24.2%	210	21
American Charter Schools Foundation d.b.a South Ridge High School	Maricopa	12	\$294	\$3,532	\$2,600	35.8%	\$0	\$0	0.0%	211	23
Peak School, The	Coconino	9	\$389	\$3,500	\$1,350	159.3%	\$2,509	\$1,350	71.7%	212	26
Ha:San Education Services	Pima	10	\$350	\$3,500	\$200	1650.0%	\$3,500	\$200	100.0%	212	33
Maricopa Community College District - Gateway Early College HS	Maricopa	12	\$283	\$3,400	\$1,800	88.9%	\$1,647	\$1,123	48.4%	214	25
Blueprint Education	Maricopa	10	\$340	\$3,400	\$3,200	6.3%	\$2,000	\$0	58.8%	214	22
Collaborative Pathways, Inc.	Pima	11	\$309	\$3,395	\$9,140	-62.9%	\$3,395	\$9,140	100.0%	216	16
Harvest Power Community Development Group, Inc		7	\$481	\$3,370	\$4,080	-17.4%	\$3,370	\$4,080	100.0%	217	20
Masada Charter School	Mohave	15	\$222	\$3,331	\$18,446	-81.9%	\$11,113	\$9,253	333.6%	218	11
Crown Charter School, Inc.	Maricopa	16	\$206	\$3,300	\$2,850	15.8%	\$3,300	\$2,850	100.0%	219	22
Camino Montessori	Pinal	10	\$330	\$3,300	\$4,050	-18.5%	\$2,073	\$2,016	62.8%	219	20
Western School of Science and Technology - A Challenge Foundation AC	Maricopa	6	\$536	\$3,215	\$4,582	-29.8%	\$3,215	\$4,582	100.0%	221	196
Legacy Education Group	Maricopa	10	\$320	\$3,200	\$1,000	220.0%	\$37	\$0	1.2%	222	280
Pensar Academy	Maricopa	13	\$245	\$3,180	\$600	430.0%	\$3,180	\$600	100.0%	223	310
Twenty First Century Charter School - Bennett Academy	Maricopa	21	\$150	\$3,152		100.0%	\$3,152		100.0%		354
CPLC Community Schools-Toltecali High School	Pima	10	\$311	\$3,109	\$2,746	13.2%	\$3,109	\$2,746			232
Liberty Traditional Charter School		10	\$258	\$3,100	\$2,700	14.8%	\$3,100	\$2,700	100.0%	226	23
Akimel O'Otham Pee Posh Charter School	Pinal	11	\$280	\$3,075	\$400	668.8%	\$3,075	\$400		227	32
University Public Schools - ASU Preparatory Academy	Maricopa	7	\$435	\$3,048	\$1,041	192.8%	\$3,075	\$400 \$0	3.8%		28
Edkey - Sequoia Village School	Navajo	12	\$254	\$3,048	\$1,041	-7.8%	\$868	\$2,168	28.5%		20
CAFA - Learning Foundation and Performing Arts Alta Mesa	Maricopa	9	\$333		\$3,300	-7.8%					
Arizona Department of Revenue	мапсора	9	\$225	\$3,000	şz,700	11.1%	\$3,000	\$2,700		ge 29	234

				2018	2017						
		Sum of	Average	Dollars	Dollars	%	2018 Dollars	2017 Dollars	% of \$	2018	2017
Charter Holder	County	Donors	Per Donor	Received	Received	Change	Spent	Spent	Spent	Rank	Rank
Estrella Educational Foundation	Maricopa	9	\$333	\$3,000	\$2,825	6.2%	\$3,000	\$2,825	100.0%	230	228
Cornerstone Charter School	Maricopa	8	\$375	\$3,000	\$4,400	-31.8%	\$1,874	\$5,609	62.5%	230	19
Kaizen Education Foundation - Liberty Arts Academy	Maricopa	10	\$287	\$2,870	\$8,310	-65.5%	\$6,271	\$0	218.5%	233	167
Calibre Academy	Maricopa	13	\$216	\$2,810	\$3,475	-19.1%	\$5,455	\$5,719	194.1%		
Patagonia Montessori Elementary School	Santa Cruz	10	\$275	\$2,750	\$2,850	-3.5%	\$2,750	\$2,850	100.0%		
Destiny School, Inc.	Gila	9	\$303	\$2,730	\$4,987	-45.3%	\$2,730	\$4,310	100.0%		
Academy with Community Partners Inc	Maricopa	17	\$160	\$2,716	\$1,800	50.9%	\$2,716	\$1,800	100.0%		25
StrengthBuilding Partners	Pima	8	\$338	\$2,700	\$1,900	42.1%	\$2,247	\$753	83.2%	238	
West Gilbert Charter Elementary School	Maricopa	12	\$223	\$2,672	\$5,786	-53.8%	\$1,246	\$2,250	46.6%		
Daisy Education - Sonoran Science Academy, Peoria	Maricopa	7	\$374	\$2,621	\$8,100	-67.6%	\$2,621	\$8,100	100.0%		
Fit Kids - Champion Schools	Maricopa	7	\$371	\$2,600	\$1,200	116.7%	\$2,600	\$1,200	100.0%		
Kaizen Educaton Foundation - Discover U Elementary	Maricopa	12	\$213	\$2,560	\$3,633	-29.5%	\$639	\$0	25.0%		
Gem Charter School	Maricopa	19	\$132	\$2,500	\$1,320	89.4%	\$4,385	\$1,919	175.4%		
American Charter Schools Foundation d.b.a Alta Vista High School	Pima	9	\$267	\$2,402	\$1,821	31.9%	\$0	\$0	0.0%		
Imagine Desert West Middle	Maricopa	6	\$400	\$2,400	\$2,800	-14.3%	\$2,400	\$2,800	100.0%		
Phoenix School of Academic Excellence	Maricopa	9	\$264	\$2,380	\$1,285	85.2%	\$13,203	\$13,123	554.7%		
Portable Practical Education Preparation, Arizona Virtual Academy	Maricopa	8	\$288	\$2,300	<i>\</i> 1)200	100.0%	\$2,156	<i>\</i> 20 <u>1</u> 20	93.7%		354
Montessori House	Maricopa	12	\$189	\$2,270	\$2,702	-16.0%	\$6,030	\$4,448	265.6%		
Science Technology Engineering and Math Arizona	Pima	6	\$367	\$2,200	<i>72,702</i>	\$1	\$0,050	φ - ,-+ο	\$0		
Daisy Education - Sonoran Science Academy, Phoenix	Maricopa	5	\$434	\$2,200	\$5,178	-58.1%	\$2,171	\$5,178	100.0%		
Imagine Avondale Middle	Maricopa	22	\$99	\$2,168	\$1,345	61.2%	\$2,168	\$1,345	100.0%		27:
Edkey - Sequoia Charter School	Maricopa	8	\$270	\$2,159	\$2,626	-17.8%	\$2,152	\$597	99.7%		
SySTEM Schools	Maricopa	7	\$300	\$2,100	\$4,850	-56.7%	\$2,100	\$4,850	100.0%		
Aprender Tucson	Pima	, 7	\$300	\$2,100	\$4,200	-50.0%	\$2,100	\$4,200	100.0%		
Prescott Valley Charter School	Yavapai	5	\$410	\$2,050	\$1,300	57.7%	\$2,100	\$5,320	100.0%		
Highland Prep	Maricopa	6	\$333	\$2,000	\$1,300	0.0%	\$2,000	\$2,000	100.0%		
Tucson Youth Development - ACE Charter High School	Pima	8	\$250	\$2,000	\$2,000	135.3%	\$2,000	\$2,000	100.0%		
Kaizen Education Foundation - Vista Grove Preparatory Academy Elementary	Maricopa	8	\$250	\$2,000	\$1,600	25.0%	\$2,000	\$2,130	0.0%		
Milestones Charter School	Maricopa	6	\$333	\$2,000	\$1,000	-42.8%	\$2,000	\$3,145	100.0%		
AZ Compass Schools	Maricopa	6	\$333	\$2,000	\$1,000	91.8%	\$1,918	\$1,000	100.0%		
Open Doors Community School	Pima	5	\$380	\$1,918	\$6,730	-71.8%	\$1,918		75.2%		176
	Mohave	8	\$237	\$1,900	\$0,730	89.3%	\$1,428	\$4,182 \$1,000	100.0%		
Academy of Building Industries	Pinal	6	\$237	\$1,895	\$1,000	45.2%	\$1,895		0.0%		
Imagine Preparatory Coolidge East Valley Academy	Maricopa	6	\$300	\$1,800	\$1,240	-41.9%	\$1,800	\$1,240 \$3,100	100.0%		
Victory Collegiate Academy Corporation	Maricopa	5	\$360	\$1,800	\$3,100	-41.9%	\$1,800	\$1,380	100.0%		268
	Pima	5	\$340	\$1,800	\$1,380	30.4%	\$1,800	\$1,380	100.0%		
Southgate Academy The French American Academy of Arizona		5	\$320	\$1,600	\$1,500	\$1	\$1,700	\$1,500	\$0		354
	Maricopa	4			ćo		-	¢0			354
Legacy Traditional School - Phoenix	Maricopa	-	\$400	\$1,600	\$0	100.0%	\$1,600	\$0	100.0%		
Accelerated Learning Center, Inc.	Maricopa	5	\$320	\$1,600	\$1,350	18.5%	\$9,215	\$3,898	575.9%		269
All Aboard Charter School	Maricopa	4	\$400	\$1,600	\$1,600	0.0%	\$0	\$488	0.0%		256
Acclaim Charter School	Maricopa	5	\$318	\$1,590	\$1,600	-0.6%	\$1,590	\$2,845	100.0%		
PLC Charter Schools	Maricopa	6	\$258	\$1,550	\$1,417	9.4%	\$1,550	\$1,500	100.0%		
Institute for Transformative Education	Pima	8	\$186	\$1,490	\$3,575	-58.3%	\$1,490	\$978			
Rising Schools	Pima	5	\$295	\$1,475	\$3,800	-61.2%	\$1,475	\$3,141	100.0%		
Edkey - Redwood Academy	Maricopa	6	\$237	\$1,422	\$1,960		\$1,363	\$1,440	95.9%		
Triumphant Learning Center Arizona Department of Revenue	Graham	6	\$235	\$1,412		100.0%	\$0		0.0%	276 ge 30	354

				2018	2017						
		Sum of	Average	Dollars	Dollars	%		2017 Dollars		2018	
Charter Holder	County	Donors	Per Donor	Received	Received	Change	Spent	Spent	Spent	Rank	Rank
Juniper Tree Academy	Yuma	4	\$350	\$1,400	\$976	43.4%	\$890	\$1,207	63.6%		
Edkey - Sequoia School for the Deaf and Hard of Hearing		5	\$280	\$1,400	\$1,640	\$0	\$2,188	\$146	\$2		
PACE Preparatory Academy	Yavapai	4	\$350	\$1,400	\$400	250.0%	\$1,178	\$158	84.2%	277	32
Camelback Education	Maricopa	6	\$233	\$1,400	\$2,200	-36.4%	\$1,400	\$2,200	100.0%	277	24
American Charter Schools Foundation d.b.a Crestview College Preparatory	Maricopa	5	\$280	\$1,400	\$400	250.0%	\$0	\$0	0.0%	277	32
EAGLE College Prep Harmony	Maricopa	44	\$31	\$1,366	\$2,859	-52.2%	\$966	\$2,859	70.7%	282	
Vector School District - Vector Prep and Arts Academy	Maricopa	7	\$195	\$1,365	\$200	582.5%	\$1,365	\$200	100.0%	283	33
Challenge Foundation Academies of Arizona, Inc.	Maricopa	4	\$328	\$1,312	\$600	118.7%	\$1,312	\$600	100.0%	284	31
Incito Schools	Maricopa	5	\$250	\$1,250		100.0%	\$150		12.0%	285	35
Phoenix Education Management	Maricopa	5	\$249	\$1,243	\$1,750	-29.0%	\$1,855	\$1,787	149.2%	286	25
Phoenix Advantage Charter School	Maricopa	4	\$300	\$1,200	\$1,600	-25.0%	\$1,200	\$1,600	100.0%	287	25
Salt River Pima-Maricopa Community Schools	Maricopa	5	\$240	\$1,200	\$950	26.3%	\$0	\$950	0.0%	287	29
AZ-Tec High School	Yuma	3	\$400	\$1,200	\$1,200	0.0%	\$710	\$0	59.2%	287	27
Happy Valley School East	Pinal	3	\$400	\$1,200	\$800	50.0%	\$1,200	\$800	100.0%	287	30
American Charter Schools Foundation d.b.a Apache Trail High School	Maricopa	3	\$400	\$1,200	\$1,600	-25.0%	\$0	\$0	0.0%	287	
Pathfinder Charter School Foundation	Maricopa	3	\$371	\$1,114	\$800	39.3%	\$0	\$2,214	0.0%		
Cholla Academy	Maricopa	4	\$275	\$1,100	\$0	100.0%	\$1,100	\$0	100.0%		
American Charter Schools Foundation (Sun Valley High School)	Maricopa	4	\$275	\$1,100	\$1,050	4.8%	\$1,008	\$0	91.6%		
Career Success Schools	Maricopa	5	\$214	\$1,071	\$905	18.3%	\$1,226	\$1,436	114.4%		
Cortez Park Charter Middle School	Maricopa	3	\$333	\$1,000	\$950	5.3%	\$0	\$533	0.0%		
West Gilbert Charter Middle School	Maricopa	3	\$333	\$1,000	\$1,300	-23.1%	\$806	\$1,938	80.6%		
Ethos Academy-A Challenge Foundation Academy	Maricopa	3	\$333	\$1,000	\$700	42.9%	\$1,000	\$700	100.0%		
Legacy Traditional School - East Mesa	Maricopa	8	\$109	\$871	\$0	100.0%	\$871	\$0 \$0	100.0%		
Eastpointe High School	Pima	4	\$213	\$851	\$1,000	-14.9%	\$851	\$1,000	100.0%		
	Maricopa	3	\$267	\$800	\$600	33.3%	\$800	\$600	100.0%		31
Imagine Elementary at Tempe	•	2		\$800		-20.0%	\$800	\$000	0.0%		
American Charter Schools Foundation d.b.a Desert Hills High School	Maricopa		\$400		\$1,000						
West Valley Arts and Technology Academy	Maricopa	2	\$400 \$267	\$800 \$800	\$400	100.0%	\$800 \$800	\$400	100.0%		32
Imagine Charter Elementary at Desert West	Maricopa	3			\$2,400	-66.7%		\$2,400	100.0%		
Academy Del Sol, Inc	Pima	2	\$400	\$800	\$400	100.0%	\$800	\$400	100.0%		
South Valley Academy, Inc.	Maricopa	4	\$195	\$780	\$840	-7.1%	\$780	\$840	100.0%		
CPLC Community Schools-Hiaki High School	Pima	2	\$350	\$700	\$1,776	-60.6%	\$700	\$1,776	100.0%		
Maricopa Community College District - Phoenix College Preparatory Academy	Maricopa	3	\$208	\$625	\$1,475	-57.6%	\$0	\$420	0.0%		
American Charter Schools Foundation d.b.a South Pointe High School	Maricopa	2	\$305	\$610	\$315	93.7%	\$0	\$0	0.0%		
Excalibur Charter School	Maricopa	3	\$200	\$600		100.0%	\$600		100.0%		
Shelby School, The	Gila	2	\$300	\$600	\$800	-25.0%	\$0	\$0	0.0%		
Deer Valley Charter Schools	Maricopa	3	\$200	\$600	\$0	100.0%	\$885	\$383	147.5%		
Carpe Diem Collegiate High School	Yuma	2	\$300	\$600	\$400	50.0%	\$0	\$0	0.0%		
American Virtual Academy	Maricopa	2	\$300	\$600	\$700	-14.3%	\$474	\$700	79.0%	310	30
Integrity Education Incorporated	Maricopa	2	\$300	\$600	\$300	100.0%	\$600	\$300	100.0%	310	33
Kaizen Education Foundation - El Dorado High School	Maricopa	2	\$300	\$600	\$600	0.0%	\$600	\$0	100.0%		
Discovery Plus Academy	Graham	2	\$300	\$600	\$1,200	-50.0%	\$822	\$2,391			27
South Phoenix Academy, Inc.	Maricopa	2	\$299	\$597	\$200	198.5%	\$597	\$200	99.9%	318	33
New Horizon School for the Performing Arts	Maricopa	2	\$275	\$550	\$400	37.5%	\$550	\$400	100.0%	319	32
Skyline Gila River Schools	Maricopa	4	\$135	\$540	\$600	-10.0%	\$540	\$600	100.0%	320	31
Yuma Private Industry Council	Yuma	1	\$410	\$410	\$818	-49.9%	\$415	\$1,058	101.2%	321	30
Pan-American Elementary Charter	Maricopa	1	\$400	\$400	\$1	39900.0%	\$400	\$400	100.0%	322	35

				2018	2017						
		Sum of	Average	Dollars	Dollars	%	2018 Dollars	2017 Dollars	% of \$	2018	2017
Charter Holder	County	Donors	Per Donor	Received	Received	Change	Spent	Spent	Spent	Rank	Rank
Kaizen Education Foundation - South Pointe Elementary School	Maricopa	2	\$200	\$400	\$500	-20.0%	\$1,368	\$0	342.0%	322	320
Ed Ahead, Inc.	Pima	1	\$400	\$400	\$1,600	-75.0%	\$400	\$1,600	100.0%	322	256
EduPreneurship	Maricopa	2	\$200	\$400	\$600	-33.3%	\$2,459	\$2,208	614.8%	322	310
Industry and Technology	(blank)	1	\$400	\$400	\$1,000	-\$1	\$1,000	\$0	\$3	322	286
Kaizen Education Foundation - Maya High School	Maricopa	2	\$200	\$400	\$0	100.0%	\$0	\$0	0.0%	322	354
Premier Charter High School	Maricopa	1	\$400	\$400	\$600	-33.3%	\$400	\$600	100.0%	322	310
Omega Alpha Academy	Cochise	1	\$400	\$400	\$0	100.0%	\$130	\$0	32.5%	322	
Career Development, Inc.	Navajo	1	\$400	\$400	\$700	-42.9%	\$400	\$385	100.0%	322	
Hirsch Academy A Challenge Foundation Academy	Maricopa	1	\$300	\$300	\$100	200.0%	\$0	\$100	0.0%	331	349
Skyline Schools, Inc.	Maricopa	1	\$282	\$282	\$320	-11.9%	\$282	\$320	100.0%	332	336
Kaizen Education Foundation - Summit High School	Maricopa	1		\$200	\$600	-66.7%	\$0	\$0	0.0%	333	
Farm at Mission Montessori Academy, The	Maricopa	1	•	\$200	\$0	100.0%	\$200	\$0	100.0%	333	
Kaizen Education Foundation - Skyview High School	Pima	1		\$200	\$200	0.0%	\$0	\$0	0.0%	333	
Arizona Connections Academy Charter School	Maricopa	1	\$200	\$200	\$1,300	-84.6%	\$200	\$1,300	100.0%	333	
George Gervin Youth Center, Inc	Maricopa	1		\$200	+_/	100.0%	\$200	+_,	100.0%	333	
Pima County	Pima	1		\$150	\$200	-25.0%	\$150	\$200	100.0%	338	
Pillar Charter School	Maricopa	1	\$50	\$50	\$165	-69.7%	\$0	\$0	0.0%	339	
Imagine Superstition Middle	Maricopa	2		\$30	\$0	100.0%	\$30	\$0	100.0%	340	
Kaizen Education Foundation - Tempe Accelerated High School	Maricopa	1	\$10	\$10	\$40	-75.0%	\$0	\$0	0.0%	341	
American Charter Schools Foundation d.b.a Peoria Accelerated High School	Maricopa	0	•	\$0	\$902	-100.0%	\$0	\$0	0.0%	342	
Employ-Ability Unlimited	Maricopa	0	\$0	ŲÇ	Ş30Z	0.0%	ŲÇ	ŲÇ	0.0%	342	
Arizona Academy of Science and Technology, Inc.	Maricopa	0		\$0	\$2,800	-100.0%	\$0	\$2,800	0.0%	342	
Phoenix Collegiate Academy High LLC	Maricopa	0	\$0	ŲŲ	92,000	0.0%	ŲÇ	<i>\$2,000</i>	0.0%	342	
Canyon Rose Academy	Pima	0		\$0	\$0	0.0%	\$0	\$0	0.0%	342	
Park View School	Yavapai	0	\$0	Ç	\$3,725	-100.0%	ŲÇ	\$3,725	0.0%	342	
Sonoran Desert School	Maricopa		\$0		\$400	-100.0%		\$400	0.0%	342	
	Pima	0		\$0	\$400	0.0%	\$0	\$400	0.0%	342	
Lifelong Learning Research Institute	Pima	0	\$0	ŞU	ŞU	0.0%	ŞU	ŞU	0.0%	342	
Pima Prevention Partnership - Performing Arts High School Painted Desert Demonstration Projects, Inc.	Coconino		\$0 \$0		\$2,048	-100.0%		\$3,608	0.0%	342	
		0		\$0			¢Ο				
Avondale Learning dba Precision Academy	Maricopa	0		\$0 \$0	\$0 \$0	0.0%	\$0	\$0	0.0%	342	
International Commerce Secondary Schools	Maricopa	0		ŞU	•	0.0%	\$0	\$0	0.0%	342	
Carden of Tucson	Pima		\$0		\$15,004	-100.0%		\$11,298	0.0%	342	
Vision Charter School	Pima		\$0		\$0	0.0%		\$0	0.0%	342	
Pima Prevention Partnership - Pima Partnership Academy	Pima	0	\$0 \$0	\$0		0.0% \$0	\$0		0.0% \$0		
Think Through Academy	Maricopa	0		\$0 \$0	ćo	\$0 \$0	\$0	ćo	\$0 \$0	342	
Southern Arizona Community Academy	N 4 - 11 - 1 - 1	0		ŞU	\$0		\$1,505	\$0		342	
Leading Edge Academy San Tan	Maricopa		\$0		\$200	-100.0%		\$200	0.0%	342	
StarShine Academy	Maricopa	<u>^</u>	\$0	<u> </u>	\$548	-100.0%	40	\$548	0.0%	342	
American Charter Schools Foundation d.b.a Estrella High School	Maricopa	0		\$0	\$500	-100.0%	\$0	\$0	0.0%	342	
AIBT Non-Profit Charter High School Phoenix	Maricopa	-	\$0	<i>م</i> 4	\$0	0.0%	~*	\$0	0.0%		
Intelli-School - Paradise Valley	Maricopa	0		\$0	\$200		\$0	\$0	0.0%		
Pima Prevention Partnership - Pima Partnership School	Pima		\$0			0.0%			0.0%		
Pathways In Education-Arizona, Inc.	Maricopa		\$0			0.0%	4-		0.0%		
AIBT Non-Profit Charter High School, Inc.	Maricopa	0		\$0		0.0%	\$0		0.0%		
Shonto Governing Board of Education	Navajo		\$0		,	0.0%	,	,	0.0%		
Pima Rose Academy Arizona Department of Revenue	Pima	0	\$0	\$0	\$0	0.0%	\$0	\$0	0.0%	342 ge 32	354

Charter County Denots Per Donor Received Charter Spent Spent <th></th> <th></th> <th></th> <th></th> <th>2018</th> <th>2017</th> <th></th> <th></th> <th></th> <th></th> <th></th> <th></th>					2018	2017						
Open Synap Academy Prin S0 U.W. U.W. Linstatte Chartine Shoh Marcopa 0.0 50 50.0			Sum of	Average	Dollars	Dollars	%	2018 Dollars	2017 Dollars	% of \$	2018	2017
elastatic charter schoolsMarcopa05	r Holder	County	Donors	Per Donor	Received	Received	Change	Spent	Spent	Spent	Rank	Rank
Educational impact Prima 0 0 0.00% 0.00% 0.00% 0.00% Anvantuse Forchills Prop Entry Collage High School (Marky) 0 50 500 500 500 500 500 500 500 0.00% Anvantuse Forchills Prop Entry Collage High School Marcopa 0 50 500 500 500 500 0.00% 522 0.00% EAGLE South Mountain Charer Marcopa 0 50 500 500 500 500 0.00% 500	t Springs Academy	Pima		\$0			0.0%			0.0%	342	354
Imagine Camelhack MiddleMarcopaOS0	tute Charter Schools	Maricopa	0	\$0	\$0	\$0	0.0%	\$0	\$1,170	0.0%	342	354
Alwanicke Foothik keys Larky Callege High School (blank) 0 50	tional Impact	Pima		\$0			0.0%			0.0%	342	354
Altwanukse Fondhills Prog Eurly Collega High School (blank) 0 S0	ne Camelback Middle	Maricopa	0	\$0	\$0	\$400	-100.0%	\$0	\$0	0.0%	342	324
LAGE South Mountain Charter Marcapa 50 527,814 400% 527,814 0.0% Innovative Human Corporation - Intelli-School Marcapa 0 50 50 0.0% 50	tukee Foothills Prep Early College High School	(blank)	0	\$0	\$0	\$0	\$0	\$0	\$0	\$0	342	354
EAGLE South Mountein Charter Maricopa 50 527.814 40.0% 527.814 40.0% Immovable Munitario Education Organism Maricopa 0 50 50 0.0% 50 50 0.0% 50 50 0.0% 50 50 0.0% 50 50 0.0% 50 50 0.0% 50 50 0.0% 50 5	t Rose Academy	Pima	0	\$0	\$0	\$0	0.0%	\$0	\$0	0.0%	342	354
SC energe Corporation - Inelli-School Maricopa 0 S0 S0 0.0% S0 S0.0 0.00% S0 S1.00 100.0% S0 S1.00 100.0% S1.00 100.0% S0 S1.00 100.0% S0 S0.0 S0 S1.00 100.0% S0 S0.0 S0 S1.00 100.0% S0 S0.0 S0 S0.0 S0 S0.0 S0	•	Maricopa		\$0		\$27,814	-100.0%	· · ·	\$27,814	0.0%	342	
SC. eners Corporation - Intellishood Maricopa 0 S0 S0 0.05 S0 0.05 Kateen Education Foundation Maricopa 0 S0 S0 S0 0.05 S0 0.05 Lames Sandoval Preparatory Academy Middle School Maricopa 0 S0 S0 S0 0.005 S0 0.005 Lames Sandoval Preparatory Migh School Yanapal S0 S	ative Humanities Education Corporation	Pima		\$0		\$923	-100.0%		\$923	0.0%	342	296
Idea Enducation Foundation Varia Grove Preparatory Academy Middle School Maricopa 0 50 000% Lames Sandoval Preparatory High School Maricopa 0 50 50 0.00% 50 0.00% 50 0.00% 50 0.00% 50 0.00% 50 0.00% 50 0.00% 50 0.00% 50 0.00% 50 0.00% 50 0.00% 50 0.00% 50 51.00 100.00% 50 51.00 100.00% 50 51.00 100.00% 50 51.00 100.00% 50 51.00 100.00% 50 50 0.00% 50 50 0.00% 50 50 0.00% 50 50 0.00% 50 50 0.00% 50 50 0.00% 50 0.00% 50 0.00%		Maricopa	0	\$0	\$0		0.0%	\$0		0.0%	342	
Isiber Induration foundation Maricopa 0 50 50 50 50 50 50 50 50 50 50 50 50 50 50 50 00% La Tierra Community School Yarapai S0 S0 0.05% S0 0.05% S0 0.05% S0 0.05% 0.05% Indiract Education Casa Grande Pinal S0 S0 0.05% S0 0.05% S120 0.05% Imagine Coolidge Elementary Pinal S0 S0 S0 0.05% S1200 0.05% Moricopa O S0 S0 S0 S0 S0 S1,00 0.00% Moricopa O S0 S0 S0 S0 S0 S0 0.05% Maricopa S0 S0 S0 S0 S0 S0 0.05% S0 0.05% Maricopa S0 S0 S0 S0 S0 S0 S0 0.05% <td>•</td> <td></td> <td>0</td> <td></td> <td>\$0</td> <td></td> <td></td> <td></td> <td></td> <td></td> <td></td> <td></td>	•		0		\$0							
James Sandoval Preparatory High School Maricopa S0 S00 H00.0% S0 S00.0% La Tierra Community School Maricopa S0 S5.20 H00.0% S0 S0 B00.0% S0 S0 B00.0% S0 B00 B00.0% S0 B00 B00.0% S00 B00 B00 B00 B00 B00.0% S00 B00.0% S00 B00.0% S00 B00.0% S00 B00.0% S00	, , ,	•	0	•	•						342	
In Terrs Community School Yayapi S0 S5,200 -100.0% S7,949 0.0% Educational Options Foundation Maricopa 0 S0 S0 0.0% S0 S0 0.0% <td< td=""><td></td><td>· · ·</td><td></td><td></td><td></td><td>•</td><td></td><td></td><td></td><td></td><td>342</td><td></td></td<>		· · ·				•					342	
Educational Options Foundation Maricopa 0 50 50 0.0% 50 0.0% Imagine Caolidge Elementary Pinal 0 50 500 0.0% 50 0.0% 50 0.0% 50 0.0% 50 0.0% 50 500 0.0% 50 51.00 0.0% 51.00 0.0% 51.00 0.0% 51.00 0.0% 51.00 0.0% 51.00 0.0% 51.00 0.0% 50 53.701 10.0% 53.701 0.0% 50 50.0 0.0% 50 50.0 0.0% 50 50.0 0.0% 50 50.0 0.0% 50 50.0 0.0% 50 50.0 0.0% 50 50.0 0.0% 50 50.0 0.0% 50 50.0 50 50 50.0 50 50 50.0 50 50.0 50 50.0 50 50.0 50 50.0 50.0 50.0 50.0 50.0 50.0 50.0		· · ·		•	φõ			φ¢			342	
Pinale Education - Case Grande Pinal S0 S1,000 S0 S0 S1,000 S0 S0 S1,000 S0	•		0		\$0			\$0				
Imagine Coolidge Elementary Pinal 0 S0 S00 S00 </td <td></td> <td>•</td> <td>0</td> <td></td> <td>ŶŬ</td> <td></td> <td></td> <td>ŲŲ</td> <td></td> <td></td> <td></td> <td></td>		•	0		ŶŬ			ŲŲ				
American Basic Schools Maricopa 0 50 \$1,600 100.0% \$0 \$1,600 0.0% Montessoni Academy, Inc. Maricopa 0 \$0 \$0.0% 0.0% 0.0% 0.0% 0.0% 0.0% 0.0% 0.0% 50 \$0.3701 10.00% \$0.0% 50 \$0.00% \$0 0.00% \$0 0.00% \$0 0.00% \$0 0.00% \$0 0.00% \$0 0.00% \$0 0.00% \$0 0.00% \$0 0.0% \$0 \$0 \$0			0		ŚŊ	•		ŚO			342	
Maricopa \$0 U 0.0% EAGLE College Prep Maga, LLC Maricopa 0 \$0 \$0 \$1,00.0% \$1,769 \$3,701 0.0% Prinancle Education - Kino Santa Cruz \$0 \$0 \$0 0.0% \$0 0.0% \$0 \$0 0.0% \$0 \$0 0.0% \$0 \$0 \$0 0.0% \$0				1.5								
EAGLE College Prep Mesa, LLC Maricopa 0 \$0 \$1 7.79 \$1,769 \$1,779 \$1,00% \$1,779 \$1,00% \$1,779 \$1,00% \$1,779 \$1,00% \$1,772 \$0,0% \$1,772 \$0,0% \$1,772 \$0,0% \$1,772 \$0,0% \$1,772 \$0,0% \$1,772 \$0,0% \$1,772 \$0,0% \$1,772 \$0,0% \$1,772 \$0,0% \$1,772 \$0,0% \$1,772 \$0,0% \$1,772 \$0,0% \$1,000 \$1,00,0% \$1,00,0% \$1,00,0% \$1,00,0% \$1,00,0% \$1,00,0% \$1,00,0% \$1,00,0%			0		ŲÇ	\$1,000		Ç	\$1,000		342	
American Charter Schools Foundation (West Phoenix High School) Maricopa 0 \$0 <t< td=""><td></td><td>· ·</td><td>0</td><td>•</td><td>¢η</td><td>¢2 701</td><td></td><td>¢1 760</td><td>¢2 701</td><td></td><td>342</td><td></td></t<>		· ·	0	•	¢η	¢2 701		¢1 760	¢2 701		342	
Pinnacle Education - Kino Santa Cruz S0 D.0% S0 0.0% Mountain Rose Academy, Inc. Pina 0 S0 S0 0.0% S0 0.0% Bradley Academy of Excellence Maricopa 0 S0 S0 S0 0.0% S0 S0 <td></td> <td>· · ·</td> <td></td> <td></td> <td></td> <td></td> <td></td> <td></td> <td></td> <td></td> <td>342</td> <td></td>		· · ·									342	
Mountain Rose Academy, Inc. Pima 0 \$0 \$0 \$0 \$0 \$0 \$0 \$0 Bradley Academy of Excellence Maricopa \$0 \$0 \$0 \$0.0%			0	1.5	ŞU			ŞU				
Bradley Academy of Excellence Maricopa \$0 0.0% 0.0% North Star Charter School Inc. Maricopa 0 \$0 \$1,168 -100.0% \$0 \$1,572 0.0% Painted Desert Montessori, LLC Arizona \$0			0		ćo			ćo				
North Star Charter School Inc. Maricopa 0 \$0 \$1,168 -100.0% \$0 \$1,1572 0.0% Espiritu Schools Maricopa 0 \$0 \$0 \$0 0.0% \$0 \$0 \$0 \$0 \$0 \$0 \$0 \$0 \$0 \$0 \$0 \$0 \$0 \$0 \$0 \$0 \$0 \$0	P		0	•	ŞU	ŞU		Ş0	ŞU		342	
Espiritu Schools Maricopa 0 \$0 \$0 \$0 \$0 \$0 \$0 \$0 \$0 Painted Desert Montessori, LLC Arizona \$0			0	•	ćo	ć1 1 CO		ćo	64 570		342	
Painted Desert Montessori, LLC Arizona \$0		· · ·		•	•						342	
Liberty High School Gila 0 \$0 \$0 \$20 -100.0% \$0 \$0 0.0% Phoenix Collegiate Academy Elementary, LLC Maricopa \$0 .0.0%			0		\$0	\$0		\$0	Ş0		342	
Phoenix Collegiate Academy Elementary, LLC Maricopa \$0 0.0% 0.0% Pinnacle Education - Tempe Maricopa \$0 \$0 0.0% 50 0.0% 0.0% Pinnacle Education - Tempe Maricopa \$0 \$0 \$0.0% \$0.0% \$0.0% \$0.0% Pinnacle Education - Tempe Maricopa \$0 \$0.0%					40	4000		40	40			
Pinnacle Education - Tempe Maricopa \$0			0		\$0	\$200		Ş0	Ş0		342	
Phoenix Collegiate Academy, Inc. Maricopa \$0 \$51,395 -100.0% \$51,395 0.0% GAR - Student Choice High School Maricopa \$0 -0.0% 0.0% Pima Prevention Partnership Maricopa \$0 -0.0% 0.0% Genesis Program, Inc. Maricopa \$0 \$15,040 -100.0% \$6,822 0.0% Prescott Preparatory Academy Yavapai 0 \$0 \$0 \$100.0% \$0 \$100.0% \$0 0.0% \$0 0.0% \$0 \$0 0.0% \$0 \$0 \$0 \$0 \$0 \$0		•									342	
GAR - Student Choice High School Maricopa \$0 0.0% 0.0% Pima Prevention Partnership Maricopa \$0 0.0% 0.0% Genesis Program, Inc. Maricopa \$0 \$15,040 -100.0% \$6,822 0.0% Prescott Preparatory Academy Yavapai 0 \$0 \$100 -100.0% \$0 \$100 0.0% Imagine Charter Elementary at Camelback Maricopa 0 \$0 \$400 -100.0% \$0 \$595 0.0% Self Development Academy-Phoenix Maricopa 0 \$0 \$1,870 -100.0% \$0 \$50 0.0% Ombudsman Educational Services 0 \$0 \$0 \$1,870 -100.0% \$2,092 \$2,214 0.0% Victory High School Maricopa 0 \$0 <td></td> <td>· · ·</td> <td></td> <td>•</td> <td></td> <td></td> <td></td> <td></td> <td></td> <td></td> <td>342</td> <td></td>		· · ·		•							342	
Pima Prevention PartnershipMaricopa\$0.0.0%.0.0%.0.0%Genesis Program, Inc.Maricopa\$0\$0\$15,040.100.0%\$6,822.0.0%Prescott Preparatory AcademyYavapai0\$0\$0\$100.100.0%\$00\$100.0.0%Imagine Charter Elementary at CamelbackMaricopa0\$0\$0\$400.100.0%\$0\$5950.0%Self Development Academy-PhoenixMaricopa0\$0 <td< td=""><td></td><td>· · ·</td><td></td><td>•</td><td></td><td>\$51,395</td><td></td><td></td><td>\$51,395</td><td></td><td>342</td><td></td></td<>		· · ·		•		\$51,395			\$51,395		342	
Genesis Program, Inc. Maricopa \$0 \$15,040 -100.0% \$6,822 0.0% Prescott Preparatory Academy Yavapai 0 \$0 \$0 \$100 \$00 \$00 \$00 Imagine Charter Elementary at Camelback Maricopa 0 \$0 \$00 <		Maricopa		•							342	
Prescott Preparatory Academy Yavapai 0 \$0 \$100 \$100.0% \$0 \$100.0% \$0 \$100.0% \$0 \$100.0% \$0 \$100.0% \$0 \$100.0% \$0 \$100.0% \$0 \$100.0% \$0 \$100.0% \$0 \$100.0% \$0 \$505 0.0% Self Development Academy-Phoenix Maricopa \$0 \$0 \$0 \$0 \$0 \$0 \$0 \$1,870 0.0% \$1,870 0.0% \$0	•	Maricopa		•							342	
Imagine Charter Elementary at Camelback Maricopa 0 \$0 \$400 -100.0% \$0 \$595 0.0% Self Development Academy-Phoenix Maricopa \$0 \$0 \$1,870 -100.0% \$0 \$1,870 0.0% Ombudsman Educational Services 0 \$0	is Program, Inc.	Maricopa		•							342	
Self Development Academy-PhoenixMaricopa\$0\$1,870-100.0%\$1,8700.0%Ombudsman Educational Services0\$0\$0\$0\$0\$0\$0\$0\$0\$0Victory High SchoolMaricopa0\$0\$0\$0\$400-100.0%\$2,092\$2,2140.0%\$0Portable Practical Education PreparationMaricopa0\$0\$0\$0\$0\$0\$0\$0\$0Synergy Public School, Inc.Maricopa\$0 <td< td=""><td>ott Preparatory Academy</td><td>Yavapai</td><td>-</td><td>1.5</td><td>\$0</td><td>•</td><td></td><td></td><td></td><td>0.0%</td><td>342</td><td></td></td<>	ott Preparatory Academy	Yavapai	-	1.5	\$0	•				0.0%	342	
Ombudsman Educational Services0\$	ne Charter Elementary at Camelback	Maricopa	0	1.5	\$0	\$400	-100.0%	\$0	\$595	0.0%	342	324
Victory High SchoolMaricopa0\$0\$0\$400-100.0%\$2,092\$2,2140.0%Portable Practical Education PreparationMaricopa0\$0<	evelopment Academy-Phoenix	Maricopa		\$0		\$1,870	-100.0%		\$1,870	0.0%	342	
Portable Practical Education PreparationMaricopa0\$0\$0\$0\$0\$0\$0Synergy Public School, Inc.Maricopa\$0	dsman Educational Services		0	\$0	\$0	\$0	0.0%	\$0	\$0	0.0%	342	354
Synergy Public School, Inc.Maricopa\$00.0%0.0%Academy of Excellence, Inc.Maricopa\$0\$2,050-100.0%\$2,0500.0%Vista Charter SchoolMaricopa0\$0\$0\$0\$0\$0\$0\$0Life Skills Center of ArizonaMaricopa\$0\$0\$0\$0\$0\$0\$0\$0\$0Desert Star Community SchoolYavapai\$0\$0\$9,450-100.0%\$17,0540.0%PLC Arts Academy at ScottsdaleMaricopa\$0\$5,375-100.0%\$14,0850.0%	y High School	Maricopa	0	\$0	\$0	\$400	-100.0%	\$2,092	\$2,214	0.0%	342	324
Academy of Excellence, Inc.Maricopa\$0\$2,050-100.0%\$2,0500.0%Vista Charter SchoolMaricopa0\$0 <td>ble Practical Education Preparation</td> <td>Maricopa</td> <td>0</td> <td>\$0</td> <td>\$0</td> <td></td> <td>\$0</td> <td>\$0</td> <td></td> <td>\$0</td> <td>342</td> <td>354</td>	ble Practical Education Preparation	Maricopa	0	\$0	\$0		\$0	\$0		\$0	342	354
Vista Charter SchoolMaricopa0\$0\$0\$0\$0\$0\$00.0%Life Skills Center of ArizonaMaricopa\$0 <td>gy Public School, Inc.</td> <td>Maricopa</td> <td></td> <td>\$0</td> <td></td> <td></td> <td>0.0%</td> <td></td> <td></td> <td>0.0%</td> <td>342</td> <td>354</td>	gy Public School, Inc.	Maricopa		\$0			0.0%			0.0%	342	354
Life Skills Center of ArizonaMaricopa\$0\$0\$0\$0\$0\$0Desert Star Community SchoolYavapai\$0\$9,450-100.0%\$17,0540.0%PLC Arts Academy at ScottsdaleMaricopa\$0\$5,375-100.0%\$14,0850.0%	my of Excellence, Inc.	Maricopa		\$0		\$2,050	-100.0%		\$2,050	0.0%	342	242
Desert Star Community School Yavapai \$0 \$9,450 -100.0% \$17,054 0.0% PLC Arts Academy at Scottsdale Maricopa \$0 \$5,375 -100.0% \$14,085 0.0%	Charter School	Maricopa	0	\$0	\$0	\$0	0.0%	\$0	\$0	0.0%	342	354
PLC Arts Academy at Scottsdale Maricopa \$0 \$5,375 -100.0% \$14,085 0.0%	ills Center of Arizona	Maricopa		\$0		\$0	0.0%		\$0	0.0%	342	354
	t Star Community School	Yavapai		\$0		\$9,450	-100.0%		\$17,054	0.0%	342	159
	rts Academy at Scottsdale	Maricopa		\$0		\$5,375	-100.0%		\$14,085	0.0%	342	. 187
PAS Charter School, Intelli-School S0 S0 S400 -100.0% S0	harter School, Intelli-School	Maricopa	0	\$0	\$0	\$400	-100.0%	\$0	\$0	0.0%	342	324

				2018	2017						
		Sum of	Average	Dollars	Dollars	%	2018 Dollars	2017 Dollars	% of \$	2018	2017
Charter Holder	County	Donors	Per Donor	Received	Received	Change	Spent	Spent	Spent	Rank	Rank
Kaizen Education Foundation - South Pointe Junior High School	Maricopa	0	\$0	\$0	\$0	0.0%	\$0	\$0	0.0%	342	354
Kaizen Education Foundation - Advance U	Maricopa	0	\$0	\$0	\$500	-100.0%	\$0	\$0	0.0%	342	320
Humanities and Sciences Academy of the United States, Inc.	Maricopa	0	\$0	\$0	\$0	0.0%	\$0	\$0	0.0%	342	354
New School for the Arts Middle School	Maricopa	0	\$0	\$0	\$800	-100.0%	\$0	\$800	0.0%	342	303
Tucson Preparatory School	Pima		\$0			0.0%			0.0%	342	354
RSD Charter School	Maricopa	0	\$0	\$0		0.0%	\$0		0.0%	342	354
Graysmark Schools Corporation	Pima		\$0			0.0%			0.0%	342	354
Pathways KM Charter Schools	Yavapai		\$0		\$0	0.0%		\$0	0.0%	342	354
Griffin Foundation,Inc. The	Pima	0	\$0	\$0	\$500	-100.0%	\$0	\$500	0.0%	342	320
Pinnacle Education - WMCB	Maricopa		\$0		\$0	0.0%		\$0	0.0%	342	354
Self Development Charter School	Maricopa		\$0		\$15,935	-100.0%		\$15,935	0.0%	342	127
Grand Total		34,692	\$286	\$9,928,869	\$9,766,389	\$0	\$20,380,961	\$14,123,684	205%		

Note: Charter holders with no county listed have facilities in multiple counties.