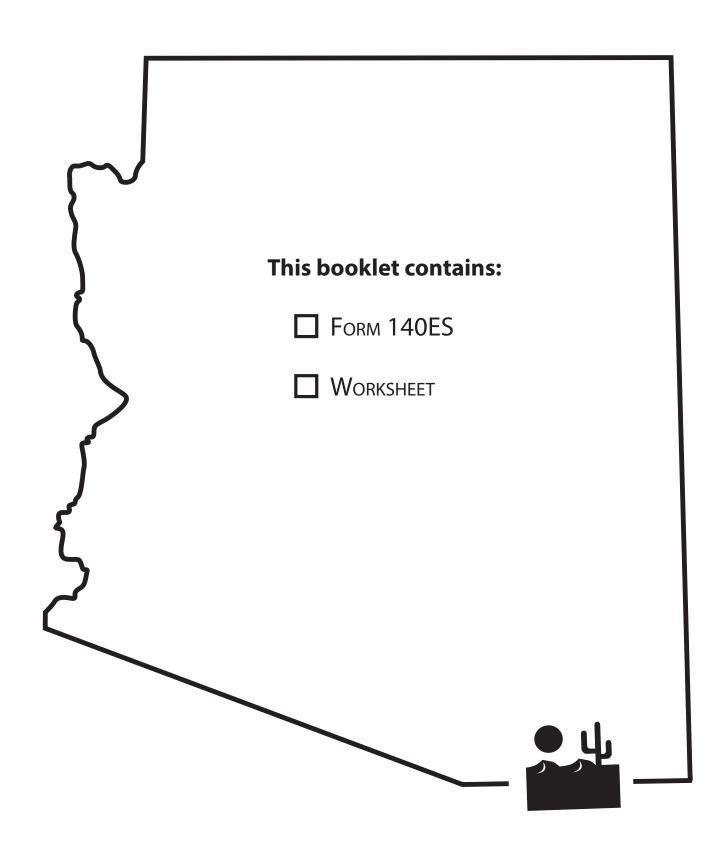
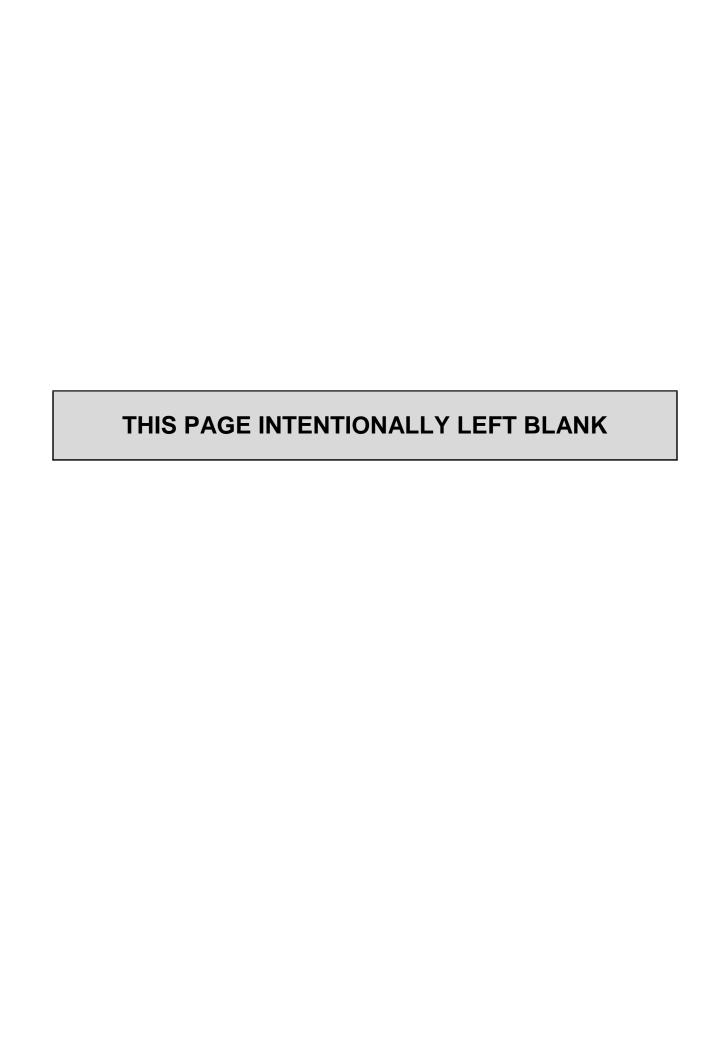


Arizona Booklet 140ES

Individual Estimated Tax Payment





2023 Individual Estimated Income Tax Payment

For information or help, call one of the numbers listed:

Phoenix (602) 255-3381 From area codes 520 and 928, toll-free (800) 352-4090

Tax forms, instructions, and other tax information

If you need tax forms, instructions, and other tax information, go to the department's website at **www.azdor.gov**.

Income Tax Procedures and Rulings

These instructions may refer to the department's income tax procedures and rulings for more information. To view or print these, go to our website select *Reports, Statistics and Legal Research* from the main menu then click on *Legal Research* and select a *Document Type* and *Category* from the drop down menus.

Publications

To view or print the department's publications, go to our website and click on *Reports, Statistics and Legal Research* from the main menu then click on *Publications* in the left-hand column.

Who Should Use Form 140ES

All of the following taxpayers should use Arizona Form 140ES:

- an individual mailing a voluntary or mandatory estimated payment,
- a partnership mailing a voluntary estimated payment on behalf of its nonresident individual partners participating in the filing of a composite return, and
- an S corporation mailing a voluntary estimated payment on behalf of its nonresident individual shareholders participating in the filing of a composite return.

NOTE: If you are making an estimated payment using www.AZTaxes.gov, do **not** mail this form to the department. We will apply the payment to your account.

General Information

- Enter your name, Social Security Number (SSN), or individual taxpayer identification number (ITIN) issued by the Internal Revenue Service and your current address. If you are married making a joint estimated payment, enter your SSNs or ITINs in the same order as your first names and in the same order as they will be shown on your joint Arizona income tax return.
- If you have a **foreign address**, enter the information in the following order: city, province or state, and country. Follow the country's practice for entering the postal code. Do not abbreviate the country name.
- For partnership or S Corporation making a voluntary estimated income tax payment for its nonresident partners or for shareholders participating in the filing of a composite income tax return, enter its employer identification number (EIN) in the area designated for an individual's SSN.

Also, check the box on the form to indicate the payment is made on behalf of a nonresident composite return (Arizona Form 140NR).

- Complete Form 140ES using black ink.
- Once you make an estimated payment, you must file a tax return for that year in order to claim the estimated payment.
- You must round each estimated payment to whole dollars (no cents).
- Check only one box for the quarter for which this payment is made. Do not select more than one quarter. You must submit a separate form for each quarter for which a payment is made.
- Use Tax Table X or Y (in the 2022 tax instruction booklet) to help estimate this year's tax liability. Figure this tax on your total annual income.

Required Payments

Arizona requires certain individuals to make estimated income tax payments.

You must make during 2023 if:	You must make Arizona estimated income tax payments during 2023 if:					
Your filing status is:	AND Your Arizona gross income for 2022 was greater than:	AND Your Arizona gross income for 2023 exceeds:				
Single	\$75,000	\$75,000				
Married filing Joint	\$150,000	\$150,000				
Married filing single	\$75,000	\$75,000				
Head of Household	\$75,000	\$75,000				

If you met the income threshold for 2022, you must make estimated payments during 2023 unless you are sure you will not meet the threshold for 2023. For more information, see the department's publication, Pub. 012, *Arizona Individual Estimated Income Tax Payments*.

The department will charge you a penalty if you fail to make any required estimated payment. Use Arizona Form 221, *Underpayment of Estimated Tax by Individuals*, to figure the amount of this penalty.

The penalty is equal to the interest that would accrue on the underpayment. The penalty cannot be more than 10% of the underpayment.

What is Arizona Gross Income for the Purpose of Estimated Income Tax Payments?

If you are a **full-year resident**, your Arizona gross income is your federal adjusted gross income.

If you are a **part-year resident**, your Arizona gross income is that part of your federal adjusted gross income that you must report to Arizona.

If you are a **nonresident**, your Arizona gross income is that part of your federal adjusted gross income derived from Arizona sources.

How Much Should My Estimated Payments Total?

If you have to make estimated payments, your payments, when added to your Arizona withholding, must total either 90% of the tax due for 2023, or 100% of the tax due for 2022.

You can use your 2022 tax to figure the amount of payments that you must make during 2023 only if you were required to file and did file a 2022 Arizona income tax return.

Worksheet for Computing Estimated Payments for Individuals

Use the worksheet on page 2 of this form to calculate your required estimated tax payments. Follow the instructions on the worksheet to complete Steps 1 through 5.

For nonresident composite return payments, see the department's ruling, ITR 16-2, *Composite Individual Income Tax Returns*, for amounts to enter on the worksheet.

NOTE: Deductions (Line 15) - If you plan to itemize deductions for tax year 2023 enter the estimated total of your itemized deductions on line 15 of the worksheet. If you do not plan to itemize deductions, enter your total allowable 2022 standard deduction on line 15. To determine the allowable standard deduction amount for your filing status, see the instructions for your 2022 Arizona income tax form.

Other Exemptions (Line 16) - Enter the allowable 2022 Other Exemption amount. To determine the allowable Other Exemption amount for your filing status, see the instructions for your 2022 Arizona income tax form.

Credits (Line 20) – Enter the estimated amount of credits you will be claiming on your 2023 income tax return, including the Dependent Tax Credit. See the 2022 Form 140, Form 140NR, or Form 140PY and related instructions for the types of credits allowed. Do not include any income tax withholding on line 20.

When Should I Make My Estimated Payments?

For the most part, you must make your payments in four equal installments.

NOTE: If the due date falls on a Saturday, Sunday, or legal holiday, you may pay by midnight on the next business day following that day.

Calendar yea	Calendar year filers - estimated payment due dates:				
Payment 1	April 15, 2023. Because April 15, 2023 falls on a federal holiday, you have until April 18, 2023 to make payment 1.				
Payment 2	June 15, 2023				
Payment 3	September 15, 2023				
Payment 4	January 15, 2024. Because January 15, 2024 is a holiday, you have until Tuesday, January 16, 2024 to make payment 4.				

If you are a fiscal year filer, the payments are due on the 15th day of the fourth, sixth, and ninth months of the current fiscal year and the first month of the next fiscal year.

If any of the following applies (1 through 3), you do not have to make your payments in four equal installments.

1. **File and pay by February 1, 2024.** If you file your 2023 Arizona return by February 1, 2024 and pay in full the amount stated on the return as payable, you do not have to make the **fourth** estimated tax payment.

Fiscal year filers must file and pay by the last day of the month following the close of the fiscal year.

2. **Farmer or fisherman.** If you report as a farmer or fisherman for federal purposes, you only have to make one installment for a taxable year. The due date for this installment for a 2023 calendar year filer is January 16, 2024.

The due date for a fiscal year filer is the 15th day of the first month after the end of a fiscal year.

There is no requirement to make this payment if you file your 2023 Arizona return on or before March 1, 2024 and pay in full the amount stated on the return as payable.

Fiscal year filers must file and pay on or before the first day of the third month after the end of the fiscal year.

3. **Nonresident alien.** If you are an individual who elects to be treated as a nonresident alien on the federal income tax return, you may make three estimated payments.

The due dates for these installments are June 15, 2023, September 15, 2023, and January 16, 2024. The first installment must equal 50% of your total required payments.

Voluntary Payments

An individual who does not have to make 2023 Arizona estimated income tax payments may choose to make them. Taxpayers who make such an election may choose one of the following methods to make their payments.

Method 1: If you file federal estimated tax, you can file Form 140ES at the same time.

The amount that you remit with Form 140ES should be 10%, 15%, or 20% of the amount that you paid on the federal **Form 1040-ES.**

Method 2: You may file installments using Form 140ES.

If you are a calendar year filer making voluntary estimated payments, see the table under *When Should I Make My Estimated Payments?* for the due dates of these payments.

If you are a fiscal year filer making voluntary estimated payments, the payments are due on the 15th day of the fourth, sixth and ninth months of the current fiscal year, and the first month of the next fiscal year.

The sum of the amounts remitted should equal your estimated end-of-tax-year liability.

Method 3: You may file an *Individual Estimated Income Tax Payment*, Form 140ES, with a single, lump-sum payment before January 16, 2024.

The payment should reflect your estimated end-of-tax-year liability.

Completing Lines 1 and 2

Line 1

Enter the amount of your payment. Round your payment to the nearest whole dollar (no cents). Your payment is the amount you figured using the worksheet for computing estimated payments.

Line 2

Check the box for the quarter for which this payment is made.

Sending Your Payment

Individuals may make estimated payments by check, electronic check, money order, or credit card.

Partnerships or S corporations making estimated payments on behalf of nonresidents participating in the filing of a composite return **must** make those payments by check or money order.

Check or money order

Make your check payable to Arizona Department of Revenue and include your SSN (or the partnership or S corporation's EIN) and tax year on the check.

If you are making a payment on behalf of a nonresident composite return, write "Composite 140NR" on the check.

Include your check with the completed Form 140ES and mail to:

Arizona Department of Revenue

PO Box 29085

Phoenix, AZ 85038-9085

The department cannot accept checks or money orders in foreign currency. You must make payment in U.S. dollars.

Electronic payment from your checking or savings account

NOTE: You may not make an electronic payment from your checking or savings account if the payment will ultimately be coming from a foreign account. In this case, you must pay by check or money order.

You can pay your 2023 estimated tax with an electronic payment from your checking or savings account. There is no fee to use this method. To make an electronic payment, go to www.AZTaxes.gov and click on the "Make a Payment" link.

The "E-Check" option in the "Payment Method" drop-down box will debit the amount from the checking or savings account that you specify. If you make an electronic payment from your checking or savings account, you will receive a confirmation number. Please keep this confirmation number as proof of payment.

NOTE: If you are paying by electronic check, **do not** use Form 140ES. We will apply your estimated tax payment to your account. You must claim the estimated payment on your original return when you file.


Credit card payment

You can pay your 2023 estimated tax through a third-party service provider using your Visa, MasterCard, Discover, or American Express credit card. Go to www.AZTaxes.gov, click on the "Make a Payment" link and choose the credit card option.


This will take you to a third party vendor site (provider). The provider will charge you a convenience fee based on the amount of your tax payment. If you complete the credit card transaction, you will receive a confirmation number. Please keep this confirmation number as proof of payment.

NOTE: If you are paying by credit card, **do not** use Form 140ES. We will apply your estimated tax payment to your account. You must claim the estimated payment on your original return when you file.

Record of Estimated Income Tax Payments					
	Date Made	Amount			
1. Amount of 2022 overpayment applied to 2023 estimated tax		.00			
2. Payment 1		.00			
3. Payment 2		.00			
4. Payment 3		.00			
5. Payment 4		.00			
	Total:	.00			



THE FORM.		140ES Individual Estimated Income Tax Payment			FOR CALENDAR YEAR 2023				
This actimated payment is for tax year anding December 21, 2022, or for tax year anding 1 M. M. D.							M.D. D. 2 O V V.		
2 Your First Name and Middle Initial Last Name Your Social							Your Social Security Number		
	1						Enter		
ANY ITEMS	_	Spous	e's First Name and Middle Initial	(if filing joint)	Last Name		your SSN(s).	Spouse's Social Security No.	
₹N	1	Currer	nt Home Address - number and s	street, rural route		Apt. No.		Phone (with area code)	
Ë,	2			,		'	94		
DO NOT STAPLE	_	City, To	own or Post Office	State	ZIP Code		REVENUE USE ON	LY. DO NOT MARK IN THIS AREA.	
OT S	3								
ž		Che	ck if this payment is on bel	nalf of a Nonresident Co	omposite retu	rn - 140NR			
۵	CTO	• 1	DO NOT USE THIS FORM T	O MAKE DELINQUENT I	NCOME TAX F	PAYMENTS.			
	ST0		Use this form only for mailing						
	1	Paym	nent: You must round your e	stimated payment to a wh	ole dollar (no	cents).	81 PM	80 RCVD	
		Enter	the amount of payment end	losed	5	00			
	2								
			ot select more than one quart			each quart	<i>er</i> for which a pay	ment is made.	
		Pavm	nent for calendar year filers	are due as follows:					
	ĺ	П	1st Quarter – January to March		3.				
			Because April 15, 2023 falls on a Sa	aturday and April 17, 2023 is a fed	deral holiday, you l	nave until Tueso	day, April 18, 2023 to m	ake this payment.	
			2nd Quarter – April to June [Oue date is June 15, 2023.					
			3rd Quarter – July to September	er Due date is September	15, 2023.				
			4th Quarter – October to Decer	mber Due date is January	15, 2024.				
			Because Monday, January 15, 2024	is a holiday, you have until Tues	day, January 16, 20	024 to make this	s payment.		
		Payment for fiscal year filers are due as follows:							
			1st Quarter – 15th day of the fo	ourth month of the current fis	cal year.				
		П	2nd Quarter – 15th day of the sixth month of the current fiscal year.						
		_	3rd Quarter – 15th day of the ninth month of the current fiscal year.						
		旹							
	Į	ш	4th Quarter – 15th day of the first month of the next fiscal year.						
			If any of the due dates fall on a Saturday, Sunday, or legal holiday, you may make the required payment for that quarter by midnight on the next business day following that day.						
			If you are mailing this payment:						
			To ensure proper application of this payment, be sure that you:						
			✓ Complete and submit this form in its entirety. Do not cut this page in half.						
			✓ Make your check or money order payable to Arizona Department of Revenue.						
			✓ Write your SSN, "Tax Year 2023" and "140ES" on your payment.						
			√ If payment is made on behalf of a Nonresident Composite return, write "Composite 140NR", "Tax Year 2023" and the entity's EIN on your payment. "Tax Year 2023" and the entity EIN on your payment. "Tax Year 2023" and the entity EIN on your payment. "Tax Year 2023" and the entity EIN on your payment. "Tax Year 2023" and the entity EIN on your payment. "Tax Year 2023" and the entity EIN on your payment. "Tax Year 2023" and the entity EIN on your payment. "Tax Year 2023" and the entity EIN on your payment. "Tax Year 2023" and the entity EIN on your payment. "Tax Year 2023" and the entity EIN on your payment. "Tax Year 2023" and the entity EIN on your payment. "Tax Year 2023" and the entity EIN on your payment. "Tax Year 2023" and the entity EIN on your payment. "Tax Year 2023" and the entity EIN on your payment. "Tax Year 2023" and the entity EIN on your payment. "Tax Year 2023" and the entity EIN on your payment.						
			✓ Include your payment with this form.						
			✓ Mail to Arizona Department of Revenue, PO Box 29085, Phoenix, AZ 85038-9085.						
			Be sure to review your estimated income and adjust your payments as necessary during the year.						
		г	If you are making an electronic payment						
			You can make this estimated payment by eCheck or credit card! American Express ♦ Visa ♦ Discover Card ♦ MasterCard www.AZTaxes.gov						
			-	ck on "Make a Payment" : not mail this form. We w	and select "14	OES" as the			



Worksheet for Computing Estimated Payments for Individuals

For use with Arizona Form 140ES

Ste	Estimated Arizona Taxable Income			
1	Use the estimated tax worksheet attached to IRS Form 1040ES and enter here the amount	unt		
	shown as income on your federal worksheet		1	00
Ste	ep 2 Additions			
Belo	w are common items of income that are not taxable under the Internal Revenue Code but	are taxable unde	r Arizona Revised Statutes	-
	nate amounts and enter in the spaces provided:			
2	Non-Arizona municipal interest	2	00	
3				
	federal return)		00	
4	Other additions to income		00	100
5	Total additions to income: Add lines 2 through 4			00
6	Add line 1 and line 5		6	00
Ste	Subtractions (See instructions for the amount to enter on line	e 7)		
Belo	w are common items (8 through12) not subject to tax in Arizona but taxable under the Intel	rnal Revenue Co	de.	
Estir	nate amounts and enter in the spaces provided:			
7	If you elect to report small business income on Form 140-SBI, enter the amount of small			
	business income from Schedules B, C, D, E, F and 4797 related to small business incom	ne 7	00	
8	Amounts received as annuities from certain federal, Arizona state, or local government			
	retirement and disability funds (up to \$2,500) that are subject to federal tax	8	00	
9	Interest income on obligations of the United States (e.g. U.S. savings bonds,			
	treasury bills, etc.)	9	00	
10	Benefits, annuities, and pensions for retired/retainer pay of the uniformed services that a	re		
	subject to federal tax	10	00	
11	U.S. Social Security benefits or Railroad Retirement Act benefits			
	included as income on federal return	11	00	
12	Other exempt income	12	00	
13	Total subtractions: Add lines 7 through 12		13	00
14	Subtract line 13 from line 6		14	00
Ste	p 4 Deductions and Exemptions			
	• • •			
13	If you plan to itemize deductions, enter the estimated total of your deductions. If you do not plan to itemize deductions, see the instructions for the allowable 2022 standard			
	deduction including the allowable increase for the charitable contributions	15	00	
16	Other Exemptions: Enter your allowable 2022 exemption amounts		00	
17				00
	Subtract line 17 from line 14			00
10	Oublide III II I		10	100
Ste	ep 5 Estimated Arizona Income Tax			
19	Using Tax Table X or Y, use the amount on line 18 to calculate your			
	Arizona estimated tax liability. Enter your estimated tax liability here		19	00
20	Credits. (see instructions): Do not include income tax withholding on this line		20	00
21	Subtract line 20 from line 19. Enter the difference. If line 20 is more than line 19, enter "	0".		
	• If line 21 is "0", STOP. Based on amounts entered on lines 1 through 20, you do not	need to make 20)23	
	estimated payments.			
	• If there is an amount on line 21, complete lines 22 through 26 to calculate your require	d estimated tax		
	payment(s)			00
22	Enter 90% (.90) of line 21	22	00	
23	Enter the preceding year's Arizona tax liability if you were required to file			
	and did file a return for the preceding year, otherwise skip this line	23	00	
24	If you entered an amount on line 23, enter the smaller of line 22 or line 23.			
	Otherwise, enter the amount from line 22			00
25	Total Arizona income tax expected to be withheld (include all employment and pensions)			00
26	Subtract line 25 from line 24, and base estimated payments on this amount			00
27		-		
	that you are applying to this installment) here and on your 140ES		27	00

QUICK AND EASY ACCESS TO TAX HELP AND FORMS



PERSONAL COMPUTER

Access all the information you need online at www.azdor.gov, including:

- Forms and Instructions
- Publications
- Tax Rulings and Procedures
- Other General Tax Information

Did You Know?

When you use tax software all the hard work is done for you! The software:

- · Calculates Tax
- Does the Math
- · Selects Forms and Schedules
- Makes Complex Returns Simple
- · Checks for Errors Before You File
- E-Files the IRS and AZ Returns at the same time
- · Gives Proof of E-Filing
- Free E-File available for those who qualify

Before using paper, E-File and select the Direct Deposit option for a faster refund!

Reasonable accommodations for any person with a disability can be made.



PHONE

WALK-IN SERVICE

You may get forms and information at our Phoenix and Tucson offices. To continue to protect the health and safety of our customers ADOR's in-person lobby services are by appointment only.

Visit azdor.gov for taxpayer support services that may be accessed by phone or computer.

We have offices at the following locations:

Phoenix

1600 West Monroe Street Phoenix, AZ 85007

Tucson

400 West Congress Street Tucson, AZ 85701

Forms Only:

Mesa

55 North Center Street Mesa, AZ 85201